SUMMARY OF CHANGES TO LAND TITLE PRACTICE MANUAL PUBLISHED 21 JUNE 2021

	_				
Part	Para	Summary			
Cover Pages	-	Update copyright statement and references			
Cover Pages	Introduction	Update clause (e) fees to remove reference to regulated and update reference to Human Rights Act 2019			
0	0200	Amend reference to regulated fees to fees prescribed by		Amend reference to regulated fees to fees prescribed by legislation	
0	0550	Amend reference to ROP 13 to Form W2F152			
0	0570	Update text to reflect powers of the Registrar of Water Allocations			
0	8000	Update list of related legislation to remove Integrated Planning Act and insert Planning Act			
0	8100 8200 8300 (new)	Include new parts relating to references to registrar of titles and registrar of water allocations under relevant legislation			
1	1000	Amend paragraph relating to application of Land Title Act to Water Act and delete part relating to reference to Chief executive and include cross reference to legislation in introduction			
1	2040	Amend text to delete reference to fees under Land Title Regulation			
1	2050	In paragraph relating to transfers to the State, delete references to fees under Regulations			
1	2230	Change regulated fee to prescribed fee			
1	2240	Change regulated fee to prescribed fee			
1	2470	In paragraph referring to exemption from lodgement fees, amend text to delete reference to Land Title Regulation			
1	8000	Amend to include updated cross reference for fees			
1	9000	Delete reference to Part 48 - State Leasehold			
2	1000	Amend paragraph relating to application of Land Title Act to Water Act and delete part relating to reference to Chief executive and include cross reference to legislation in introduction			
2	8000	Amend to include updated cross reference for fees			
2	9000	Delete reference to Part 48 - State Leasehold			
3	1000	Amend paragraph relating to application of Land Title Act to Water Act and delete part relating to reference to Chief executive and include cross reference to legislation in introduction			
3	8000	Amend to include updated cross reference for fees			
4	1000	Amend paragraph relating to application of Land Title Act to Water Act and delete part relating to reference to Chief executive and include cross reference to legislation in introduction			
4	8000	Amend to include updated cross reference for fees			
4	9000	Delete reference to Part 48 - State Leasehold			
5/5A/6	1000	Amend paragraph relating to application of Land Title Act to Water Act and delete part relating to reference to Chief executive and include cross reference to legislation in introduction			
5/5A/6	8000	Amend to include updated cross reference for fees			

Part	Para	Summary		
7	1000	Amend paragraph relating to application of Land Title Act to Water Act and include cross reference to legislation in introduction		
7	2036	Amend reference to ROP 13 to Form W2F152		
7	2110	Amend text at end of part to delete reference to fees under Regulations		
7 8	8000	Amend to include updated cross reference for fees		
8	1000	Amend paragraph relating to application of Land Title Act to Water Act and delete part relating to reference to Chief executive and include cross reference to legislation in introduction		
8	8000	Amend to include updated cross reference for fees		
9	1000 (new)	Include legislation section which provides cross reference to information in the introduction		
9	8000	Amend to include updated cross reference for fees		
10	1000 (new)	Include legislation section which provides cross reference to information in the introduction		
10	8000	Amend to include updated cross reference for fees		
11	1000	Amend paragraph relating to application of Land Title Act to Water Act and delete part relating to reference to Chief executive and include cross reference to legislation in introduction		
11	8000	Amend to include updated cross reference for fees		
12	1000	Amend paragraph relating to application of Land Title Act to Water Act and delete part relating to reference to Chief executive and include cross reference to legislation in introduction		
12	8000	Amend to include updated cross reference for fees		
13	1000	Amend paragraph relating to application of Land Title Act to Water Act and delete part relating to reference to Chief executive and include cross reference to legislation in introduction		
13	2110	Amend reference to Minister to chief executive		
13	2160	Delete paragraph regarding the requirement for Minister's consent as there is no requirement under the Land Act for this consent		
13	8000	Amend to include updated cross reference for fees		
13	9000	Delete reference to Part 48 - State Leasehold		
14	1000	Amend paragraph relating to application of Land Title Act to Water Act and delete part relating to reference to Chief executive and include cross reference to legislation in introduction		
14	2320	Update text in last paragraph to delete reference to fees under Regulations		
14	2600	Update text in second last paragraph to show prescribed fee instead of regulated fee		
14	8000	Amend to include updated cross reference for fees		
14	9000	Delete reference to Part 48 - State Leasehold		
15	1000 (new)	Include new section for legislation that provides a cross reference to legislation in introduction		
15	8000	Amend to include updated cross reference for fees and update wording to refer to Titles Registry		

Part	Para	Summary		
16	0050	Amend last paragraph to refer to prescribed fees		
16	1000	Amend paragraph relating to application of Land Title Act to		
		Water Act and update paragraph relating to reference to		
		Land Act and include information providing cross reference		
	2222	to legislation in introduction		
16	8000	Amend to include updated cross reference for fees and update wording to refer to Titles Registry		
18	1000	Amend paragraph relating to application of Land Title Act to		
		Water Act and include information about a cross reference		
		to legislation in introduction		
21	1000 (new)	Include new section for legislation that provides a cross		
		reference to legislation in introduction		
21	2190	Amend reference to Minister to chief executive		
21	8000	Amend to include updated cross reference for fees		
23	1000	Amend paragraph relating to application of Land Title Act to		
		Water Act and include information about a cross reference		
	0000	to legislation in introduction		
23	8000	Amend to include updated cross reference for fees		
24	1000	Amend paragraph relating to application of Land Title Act to		
		Water Act and delete part relating to reference to Chief		
		executive and include cross reference to legislation in		
29	1000	introduction		
29	1000	Amend legislation section to cross reference to information about legislation in the introduction		
29	8000	Amend to include updated cross reference for fees		
30	1000	Amend paragraph relating to application of Land Title Act to		
30	1000	Water Act and delete part relating to reference to Chief		
		executive and include cross reference to legislation in		
		introduction		
30	8000	Amend to include updated cross reference for fees		
31	1000 (new)	Include new section for legislation that provides a cross		
	,	reference to legislation in introduction		
31	8000	Amend to include updated cross reference for fees		
32	1000 (new)	Include new section for legislation that provides a cross		
	,	reference to legislation in introduction		
32	8000	Amend to include updated cross reference for fees		
33	1000 (new)	Include new section for legislation that provides a cross		
	,	reference to legislation in introduction		
33	8000	Amend to include updated cross reference for fees		
34	1000 (new)	Include new section for legislation that provides a cross		
		reference to legislation in introduction		
34	8000	Amend to include updated cross reference for fees		
36	1000	Amend to include cross reference to legislation in		
		introduction		
36	8000	Amend to include updated cross reference for fees		
37	1000	Amend to include cross reference to legislation in		
	0000	introduction		
37	8000	Amend to include updated cross reference for fees		
39	1000 (new)	Include new section for legislation that provides a cross reference to legislation in introduction		
39	8000	Amend to include updated cross reference for fees and		
		update wording to refer to Titles Registry		

Part	Para	Summary		
40	1000 (new)	Include new section for legislation that provides a cross reference to legislation in introduction		
40	8000	Amend to include updated cross reference for fees and update wording to refer to Titles Registry		
45	1000 (new)	Include new section for legislation that provides a cross reference to legislation in introduction		
45	2340	Amend references throughout from regulated fees to prescribed fees		
45	2400	Amend reference from regulated fee to prescribed fee		
45	8000	Amend to include updated cross reference for fees and update wording to refer to Titles Registry		
49	1000	Amend paragraph relating to application of Land Title Act to Water Act and include cross reference to legislation in introduction		
49	2010	Review wording to remove reference to fees under the Regulation		
49	8000	Amend to include updated cross reference for fees and update wording to refer to Titles Registry		
50	1000	Amend paragraph relating to application of Land Title Act to Water Act and include cross reference to legislation in introduction		
50	8000	Review wording to remove reference to fees under the Regulations		
51	1000	Amend paragraph relating to application of Land Title Act to Water Act and include cross reference to legislation in introduction		
51	8000	Amend to include updated cross reference for fees		
52	0000	Include text to clarify that the types of administrative advices set out in part 52 is not definitive and to confirm meaning of administrative advice under the legislation		
52	0150	Include information regarding removal of Heritage Site Notice		
52	0211 (new)	Insertion of section regarding declared area and management plan notices under section 19K Vegetation Management Act 1999.		
52	0280	Insert sub-heading and text regarding disclaimed property subject to notice of intention to exercise power of sale		
52	0280	Include text to clarify that the types of ANMs that may be recorded includes but is not limited to those set out in this part		
52	1000	Amend paragraph relating to application of Land Title Act to Water Act and include cross reference to legislation in introduction		
52	2000	Update list of Administrative Advice Types to reflect other amendments to part 52		
52	2010	Update text to clarify which Administrative Advices can be deposited by non-government entities		
52	8000	Amend to include updated cross reference for fees		
59	1000	Amend paragraph relating to application of Land Title Act to Water Act and delete part relating to reference to Chief executive and include cross reference to legislation in introduction		

Part	Para	Summary
59	2000	Update text to delete reference to the Land Title Regulation in the first sentence
59	2040	Remove reference to Land Title Regulation in first sentence and reword sentence requiring party and witness to initial alterations.
60	Legislation	Amend paragraph relating to application of Land Title Act to Water Act and delete part relating to reference to Chief executive and include cross reference to legislation in introduction
60	0030	Amend the last paragraph by deleting references to the regulations and replace with reference to applicable Acts
60	0030	Amend: "The regulated fee for a certified copy is payable" to "The prescribed fee for a certified copy is payable."
60	0040	Amend by deleting references to the regulations
60	0150	Update text to remove reference to Land Title Regulation and include appropriate reference to legislation for fees
60	0892	Update text in the examples to remove references to fees under Regulations and include appropriate reference to legislation for fees
60	0892	Include text relevant to exemption from lodgement fees under the Water Act 2000
60	0892	At example D remove reference to fee under the Land Title Regulation
60	0895	Amend reference to regulated fees to prescribed fees
60	1030	Update email address under heading Sensitive or Confidential Information
60	8000 (new)	Insertion of new section providing general information on Fees

Land Title Practice Manual (Queensland)

The Bookmarks (displayed on the left hand side in Adobe Reader) which are used to navigate to the different parts of the Manual are not initially displayed and may not be fully functional in the default Chrome PDF viewer and default Microsoft

for Google Chrome - adjust the Chrome settings to automatically open online PDF files with a default PDF viewer

To ensure that the Bookmarks can be viewed and are fully functioning, the following options are available:

• download the PDF file and open it with Adobe Reader or another suitable PDF viewer; or

Note for Google Chrome and Microsoft Edge Users:

which displays bookmarks; or

use Internet Explorer to access the Manual online.

Edge PDF viewer.

Prepared by:
Registrar of Titles and Registrar of Water Allocations
Department of Resources
© State of Queensland (Department of Resources) 2009-20201

This document has been prepared with all due diligence and care, based on the best available information at the time of publication. The department holds no responsibility for any errors or omissions within this document. Any decisions made by other parties based on this document are solely the responsibility of those parties. Information contained in this document is from a number of sources and, as such, does not necessarily represent government or departmental policy.

July 2009 ISBN 9311662181312

Table of contents

Introduction to the Titles Registry	[0-0000]
Part 1—Transfer	[1-0000]
Part 2—Mortgage (National Mortgage Form)	[2-0000]
Part 3—Release of Mortgage	[3-0000]
Part 4—Request to Record Death	[4-0000]
Part 5, 5A, 6—Transmission Applications	[5-0000]
Part 7—Lease	[7-0000]
Part 8—Surrender of Lease	[8-0000]
Part 9—¹Easement	[9-0000]
Part 10—¹Surrender of Easement	[10-0000]
Part 11—Caveat	[11-0000]
Part 12—Request to Register Writ of Execution	[12-0000]
Part 13—Amendment of Lease, Easement, Mortgage, Covenant, Profit a prendre or Building	
Management Statement	[13-0000]
Part 14—General Request	[14-0000]
Part 15—²Request for Amalgamation	[15-0000]
Part 16—Request to Register Power of Attorney or Revocation of Power of Attorney	[16-0000]
Part 18—General Consent	[18-0000]
Part 20—Schedule, Enlarged Panel, Additional Page, Declaration or Standard Terms Document	[20-0000]
Part 21—¹Plans and Associated Documents	[21-0000]
Part 23—2Priority Notice, Extension of Priority Notice and Withdrawal of Priority Notice	[23-0000]
Part 24—Property Information (Transfer) and Property Information (Transmission Application)	[24-0000]
Part 25—¹Foreign Ownership Information	[25-0000]
Part 29—¹Profit a prendre	[29-0000]
Part 30—Mortgage Priority	[30-0000]
Part 31—¹Covenants	[31-0000]
Part 32—¹Building Management Statements	[32-0000]
Part 33—¹Release of Covenant/Profit a prendre	[33-0000]
Part 34—¹Extinguishment of Building Management Statements	[34-0000]
Part 36—¹Carbon Abatement Interest	[36-0000]
Part 37—¹Surrender of Carbon Abatement Interest	[37-0000]
Part 39—1,2High-density Development Easement	[39-0000]
Part 40—1,2Surrender of High-density Development Easement	[40-0000]
Part 45—1, 2Community Title Schemes	[45-0000]
Part 49— ^{2, 3} Water Allocations	[49-0000]
Part 50—Corporations and Companies	[50-0000]
Part 51—Trusts	[51-0000]
Part 52—Administrative Advices	[52-0000]
Part 59—Forms	[59-0000]
Part 60—Miscellaneous	[60-0000]
Part 61—Witnessing and Execution of Instruments or Documents	[61-0000]
Part 62—eConveyancing	[62-0000]

Note¹—This part does not apply to water allocations.

Note²—This part does not apply to State land.

Note³—This part does not apply to freehold land.

Introduction

The Land Title Practice Manual provides information and guidance to industry practitioners conducting business with the Titles Registry (also known as the Land Registry and the Titles Office).

Section 9A of the *Land Title Act 1994* gives statutory recognition to the Land Title Practice Manual.

The manual is divided into parts, which are generally numbered according to the relevant registry form. For example, part 18 relates to *Form 18—General consent*.

However, the following parts are not numbered according to a registry form:

- Part 2 Mortgage (National Mortgage Form);
- Part 23 Priority Notice Form, Extension of Priority Notice Form and Withdrawal of Priority Notice Form; and
- the parts numbered 45 and onwards which deal with particular subject areas which impact on a broad range of forms and titling transactions.

Each part that deals with a registry form is divided into the following sections:

- (a) general law—relevant principles of law applicable to the titling transaction(s) contemplated by the form
- (b) practice—requirements for lodgement of the form
- (c) form—general requirements for the form and attachments, an itemised guide for completion of the form and some example(s)
- (d) case law—some relevant references
- (e) fees—references to regulated prescribed fees for lodgement of the form
- (f) cross referencing and further reading.

References to statutes, rules and regulations are Queensland-specific unless stated otherwise. Statutes and regulations are those in force at the time of the manual's publication.

The examples throughout the manual are by way of illustration only, and names are fictitious. Any similarity to the name of any person (living or dead) is purely coincidental.

The department Titles Registry is committed to respecting, protecting and promoting human rights. Under the *Human Rights Act 2019*, the department Titles Registry has an obligation to act and make decisions in a way that is compatible with human rights and, when making a decision, to give proper consideration to human rights. To the extent an act or decision under this document may engage human rights under the Human Rights Act, regard will be had to that Act in undertaking the act or making the decision.

Introduction to the Land and Water Allocation Registries

Table of Contents

The Land Registry	
¹ Early History of Titling in Queensland	[0000-0]
¹What is Land?	
How is Land Identified?	
¹ Location	[0-0020]
¹ Description	[0-0030]
¹The Present System – Survey Plans	[0-0040]
¹ Land Boundaries Prior to Survey Plans	
¹ System of Plan Records	
¹Who Deals With Land?	[0-0070]
¹ How is Land Held?	[0-0080]
¹Land Tenures	[0-0090]
¹ Non-Freehold Land	[0-0100]
1'Unallocated State Land'	[0-0110]
¹ State Leasehold	[0-0120]
¹ Freeholding Tenure	[0-0130]
¹ Freehold Land	[0-0140]
¹ Native Title	[0-0150]
¹ How is Land Administered?	[0-0170]
¹ Torrens Title System	[0-0180]
¹ The Principles of the Torrens System	[0-0190]
¹ Freehold Land Register and Indefeasible Title	[0-0200]
¹ Transferring and Creating Interests	[0-0220]
¹ Indefeasibility	[0-0230]
¹ Exceptions to Indefeasibility	[0-0240]
The Titles Office	-
A Brief History	
¹1861	[0-0250]
11884	[0-0260]
¹ 1887	[0-0270]
11988	[0-0280]
¹ 1990	[0-0290]
¹ 1994	[0-0300]
¹ 1995	[0-0310]
¹ 1996	[0-0320]
11998	[0-0325]
12019	[0-0327]
Historical Land Register	[0-0330]
The Automated Titles System	[0-0340]
¹ Conversion of Title References in the Automated Titles System	[0-0350]
¹ Conveyancing in Queensland	[0-0370]
Later Developments	
¹ Home Units	[0-0380]
¹ Building Units	[0-0390]
¹ Group Titles	[0-0400]
¹ Combination of Building Units and Group Titles Legislation	[0-0410]
¹ Body Corporate and Community Management Act 1997	[0-0411]
The Water Allocation Registry	
Establishment of the Water Allocation Register	[0-0500]
What is a Water Allocation?	[0-0510]
Comparison of the Land Registry and the Water Allocation Registry	
How is a Water Allocation identified?	[0-0530]
Allocation Types	[0-0540]
Resource Operations Licence or ROL (including Private ROL or Water Agreement)	[0-0550]
Non Resource Operations Licence or NRL	
How is the Water Registry Register administered?	
Legislation	
Reference to the registrar of titles in the Land Title Act 1994	
Reference to the registrar of titles in the Land Act 1994	
Reference to the registrar of water allocations in the Water Act 2000	

Cross References and Further Reading	[0-9000]
	I
Notes in text	[0-9050]

Introduction to the Land and Water Allocation Registries

The Land Registry

¹Early History of Titling in Queensland

[0-0000]

To establish ownership of land in Australia, it is necessary to have some form of proof of ownership which is recognised by law. The systems adopted in the past to provide evidence of ownership were based on the method known and accepted at the time.

When Australia was first settled, the English method of recording land dealings was adopted. This method was contained in the *Registration of Deeds Act 1843*. Land under this Act is referred to as 'Old System' land.

Under this system, land was granted to a subject of the Crown by issue of a deed of grant to the 'grantee'. This was the only deed ever issued for the land and it was written on long lasting parchment. When the original grantee sold the land, he/she had his/her solicitor draw up the lengthy and costly deed of conveyance necessary to legally transfer the land to the purchaser. This, together with the deed of grant, was given to the purchaser, who was required to keep them safe, as they were his/her 'title' of ownership.

No copy of the deed was maintained in a government register. It was up to the owner to prove ownership.

All land in Queensland identified as previously being under the *Registration of Deeds Act 1843* has now been brought under the *Land Title Act 1994*.

Queensland became a state in its own right in 1859 by separating from New South Wales. By the creation of the State, the Crown in the right of the State of Queensland owned all the land in the State except that which had previously been granted to individuals. Where a grant had taken place, an estate in fee simple (freehold title) was conveyed to the grantee. That is, the Crown passed outright ownership to the individual and, in legal terms, the land had been alienated from the Crown, subject to any stated reservations.

A separate title issued for each owner when the land was brought under the provisions of the *Real Property Act 1861*, now the *Land Title Act 1994*, under the Torrens System of registration.

¹What is Land?

[0-0010]

The legal definition of 'land' in the Macquarie Dictionary is:

'Land is any part of the earth's surface which can be owned as property, and everything annexed to it, whether by nature or by the hand of man.'

For the purposes of land ownership, 'land' can include earth, water and airspace.

Land forms the basis of most economic, social and environmental development in a region, State or country. As a precious and limited resource, it provides society with most of our material needs such as food, water, minerals and recreation, and is administered by governments all over the world in two basic ways:

- (1) by recording ownership and interests in land; and
- (2) for future planning in land use, i.e. ensuring a balanced approach to development which takes into account economic, social and environmental issues.

From a titling perspective, land may be described as a particular piece or part of the surface of the earth (including what is above and below the surface), contained within defined boundaries or limits.

A home or business unit that comprises:

- part of a building, commonly known as a 'building unit'; or
- part of a building and part of adjacent land, commonly known as a 'group title unit',

is also referred to as land (see [0-0390] to [0-0410] for further information regarding building and group title units).

How is Land Identified?

¹Location [0-0020]

To enable equitable administration, parcels of land have always been allocated a unique description, i.e. no two parcels have the same description.

At the time of European settlement all land was considered vacant Crown land (now 'unallocated State land'). Queensland was divided into parishes. Parishes were divided into portions. Portions were divided into subdivisions ('subs'). Subdivisions were divided into resubdivisions ('resubs') and so on.

Therefore, a particular parcel of land could be described as, e.g. 'Resub 3 of Sub 2 of Portion 1 in the Parish of Enoggera, County of Stanley'. Parcels of land in towns were sometimes described differently as 'subs of allotments of Section ..., Town of ...'.

In 1965, because many of these descriptions had become extremely lengthy and complex, a new method of uniquely identifying land was devised. From that time on, all freehold land was identified as a lot on a survey plan, e.g. 'Lot 3 on Registered Plan (RP) 102396'.

In 1985, the Lot on Plan method of identifying land was adopted for land administered by the State.

All land, except for unallocated State land that has not been surveyed, now has a Lot on Plan description.

¹Description [0-0030]

Over the years, land has basically been described by two methods, i.e. by its dimensions or by the extent of the boundaries of the parcel of land.

¹The Present System – Survey Plans

[0-0040]

Boundaries of parcels of land are defined by 'survey plans'.

A survey plan shows:

- the description of lot/s, bearings (angles measured in relation to true North), distances and area of the land described on the plan; and
- location in relation to other land boundaries.

It may also show:

- natural monuments or features, such as a lake, stream or cliff; and
- artificial monuments, such as a survey peg, fence or building.

Plans of survey enable the development of land to proceed in an orderly manner. They provide an effective base for those engaged in property related professions to accurately identify the extent, location and value of individual pieces or parcels of land.

¹Land Boundaries Prior to Survey Plans

[0-0050]

Under the 'Old System' (i.e. under the *Registration of Deeds Act 1843*, prior to the Torrens System), plans of survey did not exist. A reference to the boundaries of a property was made by a metes and bounds description (a series of compass bearings and distances from and to an identified reference point).

¹System of Plan Records

[0-0060]

The system of recording Cadastral (survey plan) details is maintained. These records enable a client to establish the legal land description and location of a parcel of land and provide references to individual plans of subdivision.

¹Who Deals With Land?

[0-0070]

Land can be dealt with by a wide variety of individuals, bodies, corporations, etc, but those who usually deal with land do so in the capacity of one of the following categories:

- natural person;
- company;
- trustee;
- personal representative;
- attorney; or
- legal representative.

¹How is Land Held?

[0-0080]

Land can be held in any one of the following ways:

• Sole tenancy – by one person or corporate body.

- Joint tenancy by two or more persons without each having a separate or distinct title or share and there is a right of survivorship i.e. on the death of a joint tenant the interest of the deceased vests in the surviving joint tenant/s.
- Tenancy in common by two or more people in shares determined by the tenants. On the death of any of them, their interest passes in accordance with their will or the laws of intestacy. Transfers of part shares are possible under a tenancy in common.

¹Land Tenures

[0-0090]

Land tenure is the means of identifying who has the right to use and occupy land in accordance with the varying degrees of ownership.

Security of tenure is a term which is commonly used to differentiate between the 'value' of certain tenures. For example, freehold is considered a more 'secure' and valuable tenure than State leasehold.

The following is a brief description of the various tenure types.

¹Non-Freehold Land

[0-0100]

Apart from freehold titles, the remainder of Queensland is State land administered by the administering Department of the *Land Act 1994*. The Land Act is an Act consolidating all previous Acts relating to the administration, alienation, leasing and occupation of non-freehold land.

Non-freehold land is land that has not been freeholded and includes:

- (1) all land in Queensland, including land below the high-water mark (in the sense that while the Land Act generally applies to non-freehold land, most freehold land contains a reservation to the State for minerals); and
- (2) all other unallocated State land.

1'Unallocated State Land'

[0-0110]

A separate Act of Parliament in England gave Queensland letters patent and in that Act, the borders between Queensland and New South Wales, South Australia and the Northern Territory were established. Islands off the coast are generally considered part of the State.

'Unallocated State land' means all land in Queensland that is not:

- (a) Freehold land or land contracted to be granted in fee simple by the State.
- (b) A road or reserve, including national parks, conservation parks, State forests and timber reserves. A reserve contains land required for a community purpose and includes:
 - beach protection areas;
 - cemeteries;
 - parks;
 - racecourses;

- showgrounds; and
- public amenities.

These are the more familiar public purposes and are indicative of purposes for the benefit of members of the community.

(c) Subject to a lease, licence or permit issued by the State.

Many government departments have the authority to deal with State land and, by specific Acts of Parliament, are able to deal with land by issuing a lease or licence over that land. Where a lease or licence has been issued, by the issuance of that lease or licence the land in question is then no longer unallocated State land for the purpose of the Land Act.

Every parcel of unallocated State land has a title reference in the Automated Titles System commencing at 47000000. The details of each parcel are entered against the respective title.

Where State land is not required for public purposes, either now or in the future, the land can be offered to the public in a number of ways, by offer, auction, tender or ballot. It is necessary to establish the area and the means of making the land available. Having these choices, a tenure is decided. Tenures vary from occupation through leases for a term or in perpetuity (forever) (see ¶[0-0120]) to a freeholding tenure (see ¶[0-0130]). Some land is sold outright (see ¶[0-0140]).

¹State Leasehold [0-0120]

Apart from the leases or licences issued by other government departments, all State land is controlled by the *Land Act 1994*, and the administering Department issues a number of types of leases and licences under that Act.

In all such tenures, the State gives the lessee exclusive use of the leased land and the lessee is able to use the land within the conditions imposed. The lessee has basically the same ability to deal with leasehold land as he/she has for freehold land, including the right to raise money by mortgage, to sell the lease, to sublease and to enter into an arrangement which can be registered as a charge over the lease, such as an easement.

¹Freeholding Tenure

[0-0130]

A freeholding tenure is a lease which has been issued by the State that will convert to freehold tenure once all conditions of the lease have been complied with and the money owing on the purchase has been paid. Following these prerequisites, a deed of grant will issue.

¹Freehold Land [0-0140]

Outright freehold title is where the land has been alienated from the State and the ownership rests with the individual owner for an estate in fee simple. This simply means that the State has no right or claim to the land and, should the State require the land, it must acquire it from the owner either by negotiation or by resumption and payment of compensation. However, with very few exceptions, all minerals and petroleum are reserved to the State. These reservations were extended to include quarry material as from 31 December 1991.

Freehold land is held by way of an indefeasible title recorded in the Freehold Land Register (see ¶[0-0200]).

A deed of grant issues when the land is alienated from the State, the particulars of which are recorded in the Freehold Land Register to create an indefeasible title.

¹Native Title [0-0150]

In the 1992 *Mabo* case (*Mabo v Queensland* (*No. 2*) (1992) 107 ALR 1), the High Court of Australia recognised the existence of indigenous title to land. In doing so, it brought Australian law into line with the law in some other countries in this regard (e.g. Canada, New Zealand and the USA).

Native title is not 'land rights legislation'. It is a form of proprietary rights governed by the laws and customs of indigenous peoples. The significance of the *Mabo* decision is that native title is now legally recognised.

The High Court *Mabo* decision defines native title as follows:

'The rights and interests possessed under traditional laws acknowledged, and the traditional customs observed, by Aboriginal and Torres Strait Islander peoples.'

The details and mechanisms to establish the extent of native title and how it can be claimed became law in Queensland and the Commonwealth in December 1993 (*Native Title Act 1993* (Cth)).

¹How is Land Administered?

[0-0170]

When a parcel of land is alienated (i.e., no longer held by the State), it is converted to freehold and ownership is granted in fee simple or reserved for public purposes with specified reservations to the State.

The lease or title that issues for each parcel contains the Lot on Plan description and is part of the Land Registry. It is given a title identifier reference for identification which consists of eight digits.

All transactions or dealings with the land are recorded on the relevant title.

¹Torrens Title System

[0-0180]

The Torrens Title System is the system of land administration which applies in Queensland.

The main architect of the land titling system which now bears his name was Robert Richard Torrens, who was born in Cork in 1814 and educated in Dublin. He arrived in South Australia in 1840 and was appointed Collector of Customs. In 1852, he became Registrar General and pursued, amongst others, the reform of the land title registration system.

Despite bitter opposition, the *Real Property Act 1858* (SA) was proclaimed in South Australia. Queensland was the first State to follow the lead of South Australia in introducing the Torrens System by the proclamation of the *Real Property Act 1861*.

The Torrens System was probably based on an amalgam of concepts from the English *Merchant Shipping Act 1854*, registration systems in the Hanseatic towns (a group of towns in Northern Germany) and the report of English Royal Commissioners of 1857.

¹The Principles of the Torrens System

[0-0190]

The main concern that prompted Torrens to devise the System was the need to ensure that a person purchasing land would be able to acquire a secure title to that land in a process that facilitated land dealings for the community. The Torrens System, through the provisions of the *Land Title Act 1994* in Queensland, ensures that the interests of registered owners, and other registered proprietors, of land are protected.

This system was implemented in Queensland with the proclamation of the *Real Property Act* 1861. Under the Torrens System, the State guarantees title to land on registration of instruments.

The Torrens System basically enables transactions over land to be recorded in a government managed register. However, it is important to note that the system is 'title by registration', and not 'registration of title'. That is, you must register your interest to have legal title.

A record of the indefeasible title is held by the Registrar of Titles in the Land Registry by way of the computerised Automated Titles System.

A register of State leasehold tenures parallels the Freehold Land Register to the degree possible. A procedure of issuing lease tenure documents was discontinued from 8 March 2000.

¹Freehold Land Register and Indefeasible Title

[0-0200]

The Registrar must record in the Freehold Land Register details of every lot and of every interest in a lot (ss. 27 and 28 of the *Land Title Act 1994*). Upon the recording of particulars of a lot in the Freehold Land Register, an indefeasible title for that lot is created (s. 37 of the Land Title Act). The Registrar must register instruments which comply with the Land Title Act and, upon doing so, such instruments form part of the Register (ss. 30 and 31 of the Land Title Act). The indefeasible title of a lot is the current particulars for the lot within the Freehold Land Register (s. 38 of the Land Title Act).

Upon payment of the fees prescribed by regulation Titles Registry fees, any person may search and obtain a copy of:

- the indefeasible title of a lot;
- a registered instrument;
- a lodged instrument which has not been registered, provided the instrument has not been withdrawn on the basis that it should not have been lodged (s. 159(2) of the Land Title Act); or
- other information kept under the Land Title Act,

(s. 35 of the Land Title Act).

[0-0210] deleted

¹Transferring and Creating Interests

[0-0220]

It is the act of registration which transfers or creates interests in lots. Until that time, an instrument does not transfer or create an interest in a lot at law (s. 181 of the *Land Title Act 1994*). Upon registration of an instrument that by its terms transfers or creates an interest in a lot, the interest is transferred or created and vests in the person identified in the instrument as the person entitled to the interest (s. 182 of the Land Title Act). Upon lodging an executed instrument and any other required documents and otherwise complying with the Land Title Act,

a person to whom an interest is to be transferred or in whom an interest has been created has a right to have the instrument registered (s. 183 of the Land Title Act).

The Registrar registers an instrument by recording its details in the Register (s. 173 of the Land Title Act). It is from then that the instrument is taken to be registered. However, the instrument forms part of the Register from the time when it was lodged (ss. 174 and 175 of the Land Title Act). Instruments have priority according to when each of them was lodged, not according to when they were executed (ss. 177 and 178 of the Land Title Act).

¹Indefeasibility [0-0230]

Notwithstanding actual or constructive notice of an unregistered interest affecting a lot, the registered proprietor of an interest holds that interest subject only to other registered interests and free from all other non-registered interests (ss. 184(1) and 184(2)(a) of the Land Title Act). Accordingly, a registered proprietor is only liable for a proceeding for possession of the lot or an interest in the lot if such proceeding is brought by the registered proprietor of an interest affecting the lot (s. 184(2)(b) of the Land Title Act). As a result of ss. 184(1) and (2) of the Land Title Act, a registered proprietor has indefeasibility of title.

¹Exceptions to Indefeasibility

[0-0240]

There are, however, some exceptions to indefeasibility. These exceptions can be found in ss. 184(3)(b) and 185 of the Land Title Act.

In certain circumstances where an exception to indefeasibility applies, the Registrar may correct the indefeasible title (s. 186(1) of the Land Title Act). The person affected by the correction may apply to the Supreme Court within one month after receiving notice of the correction for an order that the correction be amended or set aside (ss. 186(2) and (3) of the Land Title Act). Pursuant to s. 187 of the Land Title Act, the Supreme Court may make any orders which it considers just.

The Titles Office

A Brief History

¹1861 [0-0250]

Proclamation of the *Real Property Act 1861* (now repealed) on 7 August 1861 marked the introduction to Queensland of the Torrens System of registering interests in land. Freehold land granted by the Crown prior to that time was dealt with under the 'Old System' of titling under the *Registration of Deeds Act 1843*. Unlike other States, all identified 'Old System land' in Queensland has now been converted to Torrens Title.

The most relevant element of the Torrens System is that purchasers and other parties acquiring interests in land 'gain their interest on registration', as opposed to simply registering an interest they have already acquired. In other words, at law, until an interest is registered by the Registrar of Titles, there is no legal interest.

11884 [0-0260]

Administration of the Titles Office (and associated responsibilities and authority) was moved to the Registrar of Titles by the *Registrar of Titles Act 1884* (now repealed).

¹1887 [0-0270]

Semi-autonomous district Registries, centred at Townsville (Northern District) and Rockhampton (Central District), each under the control of a Deputy Registrar of Titles, were authorised by the *Real Property (Local Registries) Act 1887* (now repealed). Brisbane remained as the Registry for the Southern District.

¹1988 [0-0280]

It was recognised that a freehold title Land Information System was unique and provided industry important information about a natural resource. As a result, the Titles Office changed from a sub-department of Justice to the Department of Freehold Land Titles in July of this year.

¹1990 [0-0290]

On 7 December 1989, Cabinet decided to amalgamate portfolios with similar responsibilities. As a result of this decision, the Department of Freehold Land Titles was amalgamated with the Departments of Land Management, Geographic Information and the Valuer-General to form the Department of Lands early in 1990.

¹1994 [0-0300]

On 24 April 1994 the *Land Title Act 1994* was proclaimed. This Act provided for the implementation of a computerised register (the Automated Titles System (or 'ATS' as it is known) to replace the existing paper-based Register.

Another major change resulting from that Act was the abolition of the automatic issue of Certificates of Title. Owners of land could apply for a Certificate of Title (by lodging a Form 19 – Application for Title) providing the consent of any mortgagee was provided. All Certificates of Title (whether they existed prior to or were issued after 24 April 1994) were still valid and needed to be deposited for cancellation with any further dealings.

With ATS, registration of ownership of interests are recorded on the indefeasible title (i.e. the computer file held in ATS). ATS was first introduced in Rockhampton on 26 April 1994. Townsville and Brisbane followed soon after on 9 and 30 May 1994 respectively.

The Land Title Act 1994 repealed all of the previous Real Property Acts.

¹1995 [0-0310]

The project of converting all current title information (from 2.6 million paper titles) to computer data in ATS was completed (in just 18 months).

¹1996 [0-0320]

In February 1996, new departments were formed and as a result land titling became part of the Department of Natural Resources (since renamed).

11998 [0-0325]

Early in 1998 the Titles Registry adopted the use of imaging technology for the examination and registration of documents. The imaging of all documents lodged for registration eliminated the need for the physical movement of the paper throughout the state to the offices where registration could be affected. This has enabled a document lodged in any office to be examined and registered in any of the registration offices. It has also assisted in reducing the time taken for a document to be registered.

¹2019 [0-0327]

On 1 October 2019 paper Certificates of Title were discontinued.

From this date Certificates of Title were no longer issued and there was no longer a requirement to deposit or dispense with the production of a previously issued Certificate of Title with any further dealings.

Historical Land Register [0-0330]

Parcels of land that were not unallocated State land had a title on which ownership and other detail were contained. A search of an historical title is available by obtaining a print of the digital image.

Titles were produced in original form (Titles Office copy of the Register) and in duplicate (the client's copy), and are held over:

- freehold land (deed of grant or Certificate of Title);
- State leasehold (leases, licences and permits); and
- other tenures, such as Queensland Housing Commission leases.

Over time, these titles have been produced in a variety of ways.

Freehold titles (D/G or C/T) were either in a bound book format or a loose leaf format.

Registrations made on titles stored in bound book format were endorsements made by affixing a stamp and hand writing the details. Registrations appeared in chronological order.

Registrations on titles stored in loose leaf format were made by typing the latest details and ruling through superseded endorsements.

Deeds of grant and Certificates of Title provide the following information:

- reference to the title or deed by Volume and Folio;
- estate or interest held (e.g. fee simple, life estate, estate in remainder);
- the legal description of the land (identified by a Lot on Plan description and including location by County and Parish);
- chronological record of ownership based on time of lodgement of instruments (names and tenancy of registered proprietor/s); and
- chronological record of various transactions affecting the land, based on time of lodgement of instruments (e.g. mortgages and easements).

Further to these details:

- deeds of grant contain details of Crown rights, such as mineral rights; and
- State leases include details of lease conditions.

The Automated Titles System

[0-0340]

The Automated Titles System (ATS) is the electronic registries for:

- freehold land;
- State land under the *Land Act 1994*;
- water allocations; and
- powers of attorney.

It also hold records for land that was formerly in registers held by other authorities and includes:

- land leased from the Department of Housing;
- land owned by Queensland Rail;
- land known as National Park, Conservation Park, Forest Reserve and State Forest, Timber Reserve;
- land owned by the Port of Brisbane Authority, Townsville Port Authority, Cairns Port Authority and Ports Corporation of Queensland;
- land identified as industrial land;
- land owned by the Commonwealth;
- land owned by Sunwater; and
- access rights under the Sugar Industry Act 1999.

ATS not only creates legal electronic registers, but automates, through computerisation, the registration process, which provides significant benefits for the community and the real property industry.

ATS provides the capability for searching the registers from a client's own office environment and allows registration service times and resource efficiencies superior to a manual environment.

ATS enables all titling functions to be provided from any location using one register for the entire State.

ATS provides a level of security that is not possible in a paper based environment. The registers are fully backed up to electronic media and stored offsite for recovery purposes in the event of a disaster. Data recovery can occur within a short time frame, which would minimise the impact on the business if such an event occurred.

¹Conversion of Title References in the Automated Titles System

[0-0350]

The method of converting an existing Volume and Folio reference to an ATS title identifier is as follows:

- (1) prefix the four Volume digits with the code digit:
 - 1 for Brisbane;

- 2 for Townsville; and
- 3 for Rockhampton;
- (2) combine (1) with the Folio digits (must be three digits, if not, prefix with 0); ie:

```
code digit + 4 digits VOL + 3 digits FOL = 8 DIGITS
```

eg:

VOL 1234 FOL 56 = 11234056

VOL N1234 FOL 56 = 21234056

VOL C1234 FOL 56 = 31234056

¹Conveyancing in Queensland

[0-0370]

The conveyancing industry prepares and lodges the necessary documentation in the Titles Registry to record real property transactions. When all legislative and practice requirements have been satisfied, the interest is registered. Registration updates the register by including the details of the transactions and guarantees title under the *Land Title Act 1994*.

When a house property or a home site is bought, the purchaser owns everything within the boundaries of the property. However, when a unit is bought the purchaser owns the dwelling area itself, but only shares ownership of the common areas like corridors, stairways, gardens, driveways and car parking areas. The commonly owned property is administered, managed and controlled by the body corporate (a body made up of registered owners). This also applies to group titles, which can include land outside buildings.

Later Developments

¹Home Units [0-0380]

The post-war growth in demand for accommodation posed a new problem for the real property industry. At that time it was not possible to obtain a separate Certificate of Title for a home unit, and developers of these buildings could only give a purchaser a long term lease. This created difficulties for intending purchasers obtaining finance for purchase.

¹Building Units [0-0390]

In 1965, Queensland adopted legislation, the *Building Units Titles Act 1965*, which provided for a multi-storied building to be subdivided floor by floor and further subdivided within those floors, and for Certificates of Title to issue for the lots created. The Certificates of Title had exactly the same standing as those for other land, and dealings with them are registered in the same way.

¹Group Titles [0-0400]

The *Group Titles Act 1973* allowed an area of land to be subdivided and occupied as a group project. That is, all the areas within the boundaries of the subdivision are privately owned including roads, footpaths, parks, playground or other recreation or service areas. Areas used by all owners are referred to as 'common property'. The owners of individual lots within the group subdivision share both ownership in the common area as tenants in common and the maintenance obligations.

¹Combination of Building Units and Group Titles Legislation

[0-0410]

The Building Units and Group Titles Act 1980 amalgamated the Building Units Titles Act 1965 and the Group Titles Act 1973 into one piece of legislation. Interests in building units titles and group titles follow the Torrens System of registration and may be dealt with in the same manner as 'traditional' land (that is, they may be transferred, leased or mortgaged).

¹Body Corporate and Community Management Act 1997

[0-0411]

The Body Corporate and Community Management Act 1997 supersedes the Building Units and Group Titles Act 1980 and provides flexible and contemporary arrangements for community title schemes over freehold land. The Act provides for the creation of a community titles scheme and incorporates a comprehensive management and dispute resolution structure.

The Water Allocation Registry

Establishment of the Water Allocation Register

[0-0500]

The *Water Act 2000* among things, provided for the creation of a new right called a 'water allocation' and for their administration through the establishment of the Water Allocation Register (WAR). The WAR is maintained in the Automated Title System (ATS) and allows central recording of ownership, and interests and dealings in, water allocations. It is modelled on, but maintained separately from the Land Registry. A Registrar of Water Allocations is appointed to administer the WAR.

What is a Water Allocation?

[0-0510]

The *Water Act 2000* provides the legislative framework for a comprehensive planning process which better defines the availability and security of water. As part of this process, an existing entitlement may continue or be converted to a water allocation.

Water allocations are an entitlement created under the *Water Act 2000*. Water allocations once created and recorded in WAR are assets that are owned separately to land. They may be owned by non-landholders and traded. This is in contrast to both water licences and interim water allocations that generally attach to land and are not recorded in WAR.

It is important to note that the water allocation title is not indefeasible. It is also of particular relevance to legal practitioners that a water allocation is personal property, not real property, thus affecting the formulation of a Last Will & Testament, and subsequently the preparation of a Transmission by Death.

Comparison of the Land Registry and the Water Allocation Registry [0-0520]

The *Water Act 2000*, with the exception of those dealings and interests referred to in s. 150(1)(e) of the Water Act, allows for an interest or dealing that may be registered under the *Land Title Act 1994*, to be registered for a water allocation. As such, interests in water allocations may be dealt with in the same manner as 'traditional' land (that is, they may be transferred, leased or mortgaged etc).

Most dealings to be registered under the Water Act are dealt with similarly to instruments under the Land Title Act, in that they are lodged, attract similar fees, and are registered in ATS.

All dealings under the Water Act require a title reference at lodgement.

Water allocations are dealt with by any individual or entity that can deal with land (see ¶[0-0070]).

Tenancies used to describe ownership of land apply to water allocations (see ¶[0-0080]).

Some dealings (other than mortgages and related dealings) with water allocations require the deposit of a 'Dealing Certificate' or a 'Notice to the Registrar' to signify compliance with requirements relating to the 'resource related elements' of the water allocation.

A subdivision of a water allocation does not involve a Survey Plan, rather it is a request to create two or more smaller water allocations, the sum of which equals the total of the previous water allocation. Dealings affecting the new water allocations cannot be lodged before the subdivision has registered.

For further information see part 49 – Water Allocations.

How is a Water Allocation identified?

[0-0530]

To enable a water allocation to be given a unique lot/plan identifier it was necessary to provide water allocations with a plan number. As it is not possible to physically survey a water allocation it was determined that with the implementation of each new water scheme all the allocations within that scheme would be allocated a common administrative plan number. The associated water allocations become 'lots' on that plan.

The plan prefix for an administrative plan is always 'AP'. As an example, for the Fitzroy scheme the plan number is AP6829, for all allocations (or 'lots'). Therefore, water allocation 40 in the Fitzroy Scheme would be described as Lot 40 on AP6829 (or 'WA on Plan' or 'Water Allocation on Plan').

Although a water allocation is described in the same manner as a lot of land, the plan is an administrative plan as mentioned earlier, and does not represent a defined physical location, or show any dimensions. Maps of the various scheme areas have been captured in ATS as the relevant administrative plan.

To facilitate the management of the 'resource related elements' of the water allocation by the administering Department, water allocations also bear additional identifiers (where applicable) of:

- the 'zone' where the water is actually drawn from,
- the name of the 'scheme area', and
- an identifier of the Resource Operations area and/or Licensee.

Allocation Types

[0-0540]

There are two types of water allocation, which differ in the way the Department manages the 'resource related elements':

- Resource Operations Licence or ROL (including Private ROL or Water Agreement)
- Non Resource Operations Licence or NRL.

Resource Operations Licence or ROL (including Private ROL or Water Agreement)

[0-0550]

A water catchment or water supply area that has been the subject of a Water Management Plan (WAMP) becomes an area that is the subject of a Resource Operations Licence.

The Licence holder is responsible for managing the day to day supply, or taking, of water to or by holders of water allocations. The ability to manage supply is assured by the requirement for transfers of a water allocation (and some other dealings) to be accompanied by a Notice to the Registrar of the Existence of a Water Supply Contract (ROP 13Form W2F152).

Non Resource Operations Licence or NRL

[0-0560]

A water allocation in these schemes is not subject to the same control by a Resource Operations Licence holder, and so has additional requirements relating to the circumstances under which water may be taken.

An example of these additional requirements is a condition specified in the water allocation that water is not taken unless the river is flowing at a specified rate, at the time and place where the water is to be taken.

There may also be a requirement for equipment used to take such water to have a sealed meter installed, which could be subject to inspection by authorised officers of the relevant area of the administering Department.

Transfers of these water allocations (and some other dealings) are to be accompanied by a Dealing Certificate issued by Water Management and Use area.

How is the Water Registryer administered?

[0-0570]

The management of 'resource related elements' and issue of either Dealing Certificates or Notices to the Registrar are dealt with by the relevant area of the administering Department. All matters relating to lodgement and registration of instruments under the *Water Act 2000* are dealt with by authorised Titles Registry staff.

The management of 'resource related elements' and issue of either Dealing Certificates or Notices to the Registrar are dealt with by the relevant area of the administering Department. All matters relating to lodgement and registration of instruments are dealt with by Titles Registry staff under the authority of the Registrar of Water Allocations, a position that is currently held by the Registrar of Titles.

[0-0800] deleted

Legislation

[0-8000]

The Acts or parts of Acts administered in the titling function are:

- the Land Title Act 1994
- the Land Act 1994
- the Building Units and Group Titles Act 1980
- the Body Corporate and Community Management Act 1997
- the Foreign Ownership of Land Register Act 1988

- the *Aboriginal Land Act 1991*
- the Torres Strait Islander Land Act 1991.

Registration of all dealings with freehold and State tenure titles is in accordance with these Acts and other legislation which impacts.

Some of the other Acts which impact on the titling function are as follows:

- the Trusts Act 1973
- the *Property Law Act 1974*
- the Surveyors Act 2003
- the *Public Trustee Act 1978*
- the Coastal Protection and Management Act 1995
- the Survey and Mapping Infrastructure Act 2003
- the *Integrated Planning Act 1997 Planning Act 2016*
- the Water Act 2000.

Reference to the registrar of titles in the Land Title Act 1994

[0-8100]

The functions of the registrar of titles under the Land Title Act relating to the keeping of registers are carried out by the titles registry operator under delegation pursuant to s. 9(1)(b) of that Act.

Reference to the registrar of titles in the Land Act 1994

[0-8200]

The functions of the registrar of titles under the Land Act relating to the keeping of registers are carried out by the titles registry operator under delegation pursuant to s. 393AA(1)(b) of that Act.

Reference to the registrar of water allocations in the *Water Act* 2000

[0-8300]

The functions of the registrar of water allocations under the Water Act related to the keeping of the water allocations register are carried out by the titles registry operator under delegation pursuant to s. 169A(1)(b) of that Act.

Cross References and Further Reading

[0-9000]

Nil.

Notes in text [0-9050]

Note ¹ – This numbered section is not applicable to water allocations or the Water Allocations Register.

Part 1 – Transfer

Table of Contents

Legislation	General Law	[1-0000]
**Reference to the Chief Executive in the Land Act 1994 Reference to the registrar of titles in the Water Act 2000 Practice Transfer of Fee Simple, a State Lease or Licence, or a Water Allocation General	Legislation	[1-1000]
Land Title Act 1994 and Land Act 1994 and reference to the registrar of water allocations in the Water ACT 2000 Practice Transfer of Fee Simple, a State Lease or Licence, or a Water Allocation General [1-2000] Item 1 The Interest being Transferred. [1-2010] Item 2 Lot on Plan Description. [1-2020] Item 3 Transfero. [1-2030] Item 4 Consideration [1-2040] Item 5 Transferee [1-2050] Item 6 Execution [1-2060] Item 6 Execution [1-2060] Item 6 Execution [1-2060] Property Information (Transfer) [1-2060] Transfer go Wernship Information [1-2090] "Transfer of Freehold or Non Freehold Land with the Benefit of a Road Licence [1-2080] Transfer for Hortgagee [1-2090] "Transfer Pursuant to Part 19 of the Property Law Act 1974 [1-2080] Transfer Pursuant to Part VIII no rVIIIAB of the Family Law Act 1975 (Cth) [1-2110] Transfer form the Returned & Services League of Australia (Queensland Branch) [1-2150] Transfer form the Returned & Services League of Australia (Queensland Branch) [1-2160] "Transfer by Westpac Banking Corporation (in connection with certain mortgages formerly held by the Defence Service Homes Corporation) [1-2170] Prior to 28 February 1989 [1-2190] "Transfer for All Part of the Land [1-2170] Prior to 28 February 1989 [1-2190] "Transfer of a Share or Part of an Interest in a Lot or State Tenure [1-2200] Transfer of a Share or Part of an Interest in a Lot or State Tenure [1-2200] Transfer for by Mougage Pursuant to a Interest in 2000 [1-230] Transfer by Water (All Part of the Land [1-2300] Transfer for be Companis in Common [1-2400] Transfer for a Share or Part of an Interest in a Lot or State Tenure [1-2200] Transfer for a Share or Part of an Interest in a Lot or State Tenure [1-2200] Transfer for be Company under s. 59 of the Land Title Act 1994 and s. 322A of the Land Act 1994 and s. 322A of the Land Act 1994 and s. 322A of the Land Act 1994 and s. 325 and the Land Act 1994 and s. 325 and s.	^{2, 3} Application of the <i>Land Title Act 1994</i> to the <i>Water Act 2000</i>	
Practice Transfer of Fee Simple, a State Lease or Licence, or a Water Allocation 1-2000 Item 1 The Interest being Transfered		
Transfer of Fee Simple, a State Lease or Licence, or a Water Allocation 1-2001		
Transfer of Fee Simple, a State Lease or Licence, or a Water Allocation 1-2000 Item 1 The Interest being Transferred		
Ceneral 1-2000 Item 2 Lot on Plan Description. 1-2010 Item 2 Lot on Plan Description. 1-2010 Item 4 Consideration 1-2020 Item 3 Transferor. 1-2030 Item 4 Consideration 1-2040 Item 5 Transferee. 1-2050 Item 6 Execution 1-2060 Property Information (Transfer) 1-2060 Property Information (Transfer) 1-2060 Transfer of Freehold or Non Freehold Land with the Benefit of a Road Licence. 1-2090 Transfer of Freehold or Non Freehold Land with the Benefit of a Road Licence. 1-2090 Transfer Pursuant to Part 19 of the <i>Property Law Act 1974</i> 1-2100 Transfer Pursuant to an Order under the Family Law Act 1975 (Cth) 1-2110 Transfer Pursuant to Part Villa or Villa Bot in Family Law Act 1975 (Cth) 1-2115 Transfer pursuant to Part Villa Or Villa Bot the Family Law Act 1975 (Cth) 1-2115 Transfer from the Returned & Services League of Australia (Queensland Branch) 1-2100 1-2		
Item 1 The Interest being Transferred. 1-2010 Item 2 Lot on Plan Description. 1-2020 Item 3 Transferor 1-2030 Item 4 Consideration. 1-2040 Item 5 Transfere. 1-2050 Item 6 Execution 1-2060 Lodgement of Transfere 1-2060 Lodgement of Transfer 1-2070 Property Information (Transfer) 1-2080 Foreign Ownership Information 1-2080 Foreign Ownership Information 1-2080 Transfer of Freehold or Non Freehold Land with the Benefit of a Road Licence 1-2095 Transfer for Mortgagee 1-2095 Transfer for Breshold or Non Freehold Land with the Benefit of a Road Licence 1-2095 Transfer pursuant to Part 19 of the Property Law Act 1974 1-2105 Transfer Pursuant to Part 19 of the Property Law Act 1975 (Cth) 1-2115 Transfer Pursuant to Part 19 of the Property Law Act 1975 (Cth) 1-2115 Transfer from the Returned & Services League of Australia (Queensland Branch) 1-2115 Transfer from the Returned & Services League of Australia (Queensland Branch) 1-2115 Transfer from the Returned & Services League of Australia (Queensland Branch) 1-21160 Transfer from the Returned & Services League of Australia (Queensland Branch) 1-21160 Transfer by Westpae Banking Corporation (in connection with certain mortgages formerly held by the Defence Service Homes Corporation) 1-2160 Transfer by Westpae Banking Corporation (in connection with certain mortgages formerly held by the Defence Service Homes Corporation) 1-2170 Prior to 28 February 1989 1-2170 Prior to 28 February 1989 1-2170 Transfer of Part of the Land 1-2200 Transfer of Share or Part of an Interest in a Lot or State Tenure 1-2300 Severing a Joint Tenancy under Principles of Common Law 1-2200 Transfer of Share or Part of an Interest in a Lot or State Tenure 1-2300 Transfer of Share or Part of an In		[1-2000]
Item 2 Lot on Plan Description. 1-2020 Item 4 Consideration 1-2040 Item 5 Transfere 1-2050 Item 6 Execution 1-2060 Property Information (Transfer) 1-2080 Property Information (Transfer) 1-2080 Foreign Ownership Information 1-2090 Transfer of Freehold or Non Freehold Land with the Benefit of a Road Licence. 1-2095 Transfer Pursuant to Part 19 of the Property Law Act 1974 1-2001 Transfer Pursuant to an Order under the Family Law Act 1975 (Cth) 1-2110 Transfer Pursuant to an Order under the Family Law Act 1975 (Cth) 1-2115 Transfer Pursuant to an Order under the Family Law Act 1975 (Cth) 1-2115 Transfer From the Returned & Services League of Australia (Queensland Branch) 1-2120 Transfer from the Returned & Services League of Australia (Queensland Branch) 1-2150 Transfer by Westpace Banking Corporation (in connection with certain mortgages formerly held by the Defence Service Homes Corporation) 1-2160 Transfer by Westpace Banking Corporation (in connection with certain mortgages formerly held by the Defence Service Homes Corporation) 1-2160 Transfer of Part of the Land 1-2230 Transfer Involving Tenants in Common 1-2240 Transfer of Ashare or Part of an Interest in a Lot or State Tenure 1-2270 Item 1 Interest Being Transferred 1-2280 Severing a Joint Tenancy under s. 59 of the Land Title Act 1994 and s. 322A of the Land Act 1994 1-2300 Severing a Joint Tenancy under Principles of Common Law 1-2300 Transfer by Way of Giff for for a Nominal Consideration 1-2300 Transfer by Way of Giff for for a Nominal Consideration 1-2300 Transfer by Exposing Power of Sale 1-2300 Transfer by Receiver Appointed by a Mortgage Pursuant to s. 99(7) of the Property Law Act 1974 1-2335 Transfer by Resource Operations Licence Holder Exercising Power of Sale 1-2370		
Item 4 Consideration 1-2040 Item 5 Transferee 1-2050 Item 6 Execution 1-2060 Item 6 Execution 1-2060 Item 6 Execution 1-2060 Lodgement of Transfer 1-2070 Property Information (Transfer) 1-2080 Foreign Ownership Information 1-2090 Foreign Ownership Information 1-2090 "Transfer of Freehold or Non Freehold Land with the Benefit of a Road Licence. 1-2090 "Transfer to Mortgagee 1-2000 "Transfer Pursuant to Part 19 of the <i>Property Law Act</i> 1974 1-2105 Transfer Pursuant to Part 19 of the <i>Property Law Act</i> 1975 (Cth) 1-2110 Transfer Pursuant to Part VIIIA or VIIIA o	Item 2 Lot on Plan Description	[1-2020]
Item 5 Transferee 1,2050 Item 6 Execution 1,2060 Lodgement of Transfer 1,2070 Property Information (Transfer) 1,2070 Property Information (Transfer) 1,2080 Foreign Ownership Information 1,2080 Foreign Ownership Information 1,2080 Transfer of Freehold or Non Freehold Land with the Benefit of a Road Licence 1,2095 Transfer Dursuant to Part 919 of the Property Law Act 1974 1,2100 Transfer Pursuant to an Order under the Family Law Act 1975 (Cth) 1,2110 Transfer Pursuant to Part VIIIA or VIIIAB of the Family Law Act 1975 (Cth) 1,2110 Transfer Fursuant to Part VIIIA or VIIIAB of the Family Law Act 1975 (Cth) 1,2110 Transfer Form the Returned & Services League of Australia (Queensland Branch) 1,2110 Transfer to or from Masonic Lodge 1,2140 Transfer by the Queensland Housing Commission 1,2160 Transfer by the Defence Service Homes Corporation (in connection with certain mortgages formerly held by the Defence Service Homes Corporation) 1,2170 Prior to 28 February 1989 1,2180 After 28 February 1989 1,2180 Transfer of Part of the Land 1,2230 Transfer Involving Tenants in Common 1,2240 Transfer of a Share or Part of an Interest in a Lot or State Tenure 1,2270 Item 1 Interest Being Transferred 1,2280 Item 2 Lot on Plan Description 1,2280 Severing a Joint Tenancy under s. 59 of the Land Title Act 1994 and s. 322A of the Land Act 1994 1,2300 Severing a Joint Tenancy under Principles of Common Law 1,2300 Transfer by Way of Gift or for a Nominal Consideration 1,2300 Transfer by Way of Gift or for a Nominal Consideration 1,2300 Transfer by Way of Gift or for Share Pursuant to s. 99(7) of the Property Law Act 1974 1,2330 Transfer by Mortgage Exercising Power of Sale 1,2350 Transfer by Mortgage Exercising Power of Sale 1,2350 Transfer by Mortgage Exercising Power of Sale 1,2350 Transfer by Rescoule Appointed by a Mortgages for the Property Law Act 1974 1,2350 Transfer by Rescou		
Item 6 Execution 1,2060 Lodgement of Transfer 1,2070 Property Information (Transfer) 1,2080 Projectly Information (Transfer) 1,2080 Foreign Ownership Information 1,2090 Transfer of Freehold or Non Freehold Land with the Benefit of a Road Licence 1,2095 Transfer of Freehold or Non Freehold Land with the Benefit of a Road Licence 1,2095 Transfer Pursuant to Part 19 of the <i>Property Law Act 1974</i> 1,2105 Transfer Pursuant to Part 19 of the <i>Property Law Act 1975</i> (Cth) 1,2110 Transfer Pursuant to Part VIII or VIII Law Act 1976 (Cth) 1,2115 Transfer Fursuant to Part VIII or VIII Law Act 1976 (Cth) 1,2115 Transfer from the Returned & Services League of Australia (Queensland Branch) 1,2102 Transfer to or from Masonic Lodge 1,2140 **Transfer by Westpace Banking Corporation (in connection with certain mortgages formetry 1,2170 Prior to 28 February 1989 1,2190 **Transfer by Westpace Banking Corporation (in connection with certain mortgages formetry 1,2170 Prior to 28 February 1989 1,2190 **Transfer of Part of the Land 1,2300 **Transfer of Part of the Land 1,2300 **Transfer of Part of the Land 1,2300 **Transfer of Part of the Interest in a Lot or State Tenure 1,2270 Item 1 Interest Being Transferred 1,2280 Item 2 Lot on Plan Description 1,2280 Severing a Joint Tenancy under Principles of Common Law 1,2305 Transfer with an Internediate Purchaser 1,2300 **Transfer with an Intermediate Purchaser 1,2300 Transfer by Equitable Mortgage Pursuant to s. 99(7) of the <i>Property Law Act 1974</i> 1,2305 Transfer by Equitable Mortgage Pursuant to s. 99(7) of the <i>Property Law Act 1974</i> 1,2305 Transfer by Equitable Mortgage Pursuant to s. 99(7) of the <i>Property Law Act 1974</i> 1,2305 Transfer by Equitable Mortgage Pursuant to s. 99(7) of the <i>Property Law Act 1974</i> 1,2305 Transfer by Equitable Mortgage Pursuant to s. 99(7) of the <i>Property Law Act 1974</i> 1,2335 Transfer by Resource Operat		
Lodgement of Transfer 1-2070 Properly Information (Transfer) 1-2080 Foreign Ownership Information 1-2080 Foreign Ownership Information 1-2090 *Transfer of Freehold or Non Freehold Land with the Benefit of a Road Licence 1-2095 *Transfer of Mortgagee 1-2100 Transfer Pursuant to an Order under the *Family Law Act 1974 1-2100 Transfer Pursuant to an Order under the *Family Law Act 1975 (Cth) 1-2110 Transfer Pursuant to an Order under the *Family Law Act 1975 (Cth) 1-2110 Transfer Pursuant to Part VIIIA or VIIIAB of the *Family Law Act 1975 (Cth) 1-2110 Transfer Brussant to Lodge 1-2100 Transfer to or from Masonic Lodge 1-2100 **Transfer by the Queensland Housing Commission 1-2160 **2*Transfer by the Separate Banking Corporation (in connection with certain mortgages formerly held by the Defence Service Homes Corporation) 1-2160 **1-2*Transfer by the Defence Service Homes Corporation (in connection with certain mortgages formerly held by the Defence Service Homes Corporation) 1-2160 **1-2*Transfer of Part of the Land 1-2180 **1-1-2*Transfer of Part of the Land 1-2180 **1-1-2*Transfer of Part of the Land 1-2180 **1-1-2*Transfer of Part of the Land 1-2200 **1-1-2*Transfer Involving Tennants in Common 1-2201 **1-2-1-2*Transfer Involving Tennants in Common 1-2200 **1-2-2*Transfer Involving Tennants in Common 1-2200 **Severing a Joint Tennacy under Principles of Common Law 1-2300 **Severing a Joint Tennacy under Principles of Common Law 1-2300 **Severing a Joint Tennacy under Principles of Common Law 1-2300 **Transfer with an Intermediate Purchaser 1-2300 **Severing a Joint Tennacy under Principles of Common Law 1-2300 **Transfer by May of Gift or for a Nominal Consideration 1-2300 **Transfer by Equilable Mortgage Pursuant to s. 99(7) of the *Property Law Act 1974 1-2301 **Transfer by Equilable Mortgage Pursuant to s. 99(7) of the *Property Law Act 1974 1-2301 **Transfer by Resource Operations Licence Holder Exercising Power of Sale		
Property Information (Transfer) 1-2080 Foreign Ownership Information 1-2090 Transfer of Freehold or Non Freehold Land with the Benefit of a Road Licence 1-2095 Transfer of Mortgagee 1-2100 Transfer Pursuant to Part 19 of the <i>Property Law Act 1974</i> 1-2105 Transfer Pursuant to an Order under the <i>Family Law Act 1975</i> (Cth) 1-2110 Transfer Pursuant to Part VIII or VIIIAB of the <i>Family Law Act 1975</i> (Cth) 1-2115 Transfer Fursuant to Part VIII or VIIIAB of the <i>Family Law Act 1975</i> (Cth) 1-2115 Transfer from the Returned & Services League of Australia (Queensland Branch) 1-2120 Transfer to or from Masonic Lodge 1-2140 1-21 Transfer by the Queensland Housing Commission 1-2160 1-21 Transfer by Westpace Banking Corporation (in connection with certain mortgages formerly held by the Defence Service Homes Corporation of the Connection with certain mortgages formerly held by the Defence Service Homes Corporation of the Connection with certain mortgages formerly held by the Defence Service Homes Corporation of the Connection with certain mortgages formerly held by the Defence Service Homes Corporation of the Connection with certain mortgages formerly held by the Defence Service Homes Corporation of the Connection with certain mortgages formerly held by the Defence Service Homes Corporation of the Connection of th		
Foreign Ownership Information 1-2090 *Transfer of Freehold or Non Freehold Land with the Benefit of a Road Licence 1-2095 *Transfer for Mortgagee 1-2090 *Transfer Pursuant to Part 19 of the *Property Lew Act 1974 1-2105 Transfer Pursuant to an Order under the *Family Lew Act 1975 (Cth) 1-2110 Transfer Pursuant to Part VIIIA or VIIIAB of the *Family Lew Act 1975 (Cth) 1-2110 Transfer Form the Returned & Services League of Australia (Queensland Branch) 1-2110 Transfer from the Returned & Services League of Australia (Queensland Branch) 1-2120 Transfer to or from Masonic Lodge 1-2140 *Transfer by the Queensland Housing Commission 1-2160 *Transfer by the Defence Service Homes Corporation (in connection with certain mortgages formerly held by the Defence Service Homes Corporation) 1-2170 *Prior to 28 February 1989 1-2180 *Transfer of Part of the Land 1-2300 *Transfer of Part of the Land 1-2300 *Transfer of Part of the Land 1-2300 *Transfer of a Share or Part of an Interest in a Lot or State Tenure 1-2270 Item 1 Interest Being Transferred 1-2280 Item 2 Lot on Plan Description 1-2290 Severing a Joint Tenancy under s. 59 of the Land Title Act 1994 and s. 322A of the Land Act 1994 1-2300 Severing a Joint Tenancy under Principles of Common Law 1-2300 Transfer by Way of Gift or for a Nominal Consideration 1-2300 Transfer by Way of Gift or for a Nominal Consideration 1-2300 Transfer by Equitable Mortgagee Pursuant to s. 99(7) of the *Property Law Act 1974 1-2333 Transfer by Equitable Mortgagee Pursuant to s. 99(7) of the *Property Law Act 1974 1-2333 Transfer by Equitable Mortgagee Pursuant to s. 199(7) of the *Property Law Act 1974 1-2335 Transfer by Resource Operations Licence Holder Exercising Power of Sale 1-2360 **Transfer by Resource Operations Licence Holder Exercising Power of Sale 1-2360 Transfer for Trustee with Trust Document or Form 20 - Trust Details Form Deposited 1-2360 Tran		
Transfer of Freehold or Non Freehold Land with the Benefit of a Road Licence. 1.2095 Transfer Pursuant to Part 19 of the Property Law Act 1974. 1.2105 Transfer Pursuant to Part 19 of the Property Law Act 1975 (Cth). 1.2110 Transfer Pursuant to Part VIIIA or VIIIAB of the Family Law Act 1975 (Cth). 1.2110 Transfer Form the Returned & Services League of Australia (Queensland Branch). 1.2120 Transfer to or from Masonic Lodge. 1.2140 Transfer by the Queensland Housing Commission. 1.2160 Transfer by the Queensland Housing Commission. 1.2160 Transfer by Westpace Banking Corporation (in connection with certain mortgages formerly held by the Defence Service Homes Corporation) 1.2170 Prior to 28 February 1989. 1.2180 After 28 February 1989. 1.2180 After 28 February 1989. 1.2290 Transfer of Part of the Land. 1.2230 Transfer for Part of the Land. 1.2230 Transfer of a Share or Part of an Interest in a Lot or State Tenure. 1.2270 Item 1 Interest Being Transferred 1.2280 Item 2 Lot on Plan Description 1.2290 Severing a Joint Tenancy under s. 59 of the Land Title Act 1994 and s. 322A of the Land Act 1994. 1.2300 Severing a Joint Tenancy under Principles of Common Law. 1.2300 Transfer with an Intermediate Purchaser 1.2320 Example Form 1 - Intermediate Purchaser 1.2330 Transfer by Equitable Mortgagee Pursuant to s. 99(7) of the Property Law Act 1974 1.2335 Transfer by Bernard Common Law 1.2306 Transfer by Bernard Common Law 1.2306 Transfer by Bernard Common Law 1.2306 Transfer by Bernard Common Law 1.2300 Transfer by Bernard Common Law 1.2300 Transfer by Bernard Common Law 1.2300 Transfer by May of Gift or for a Nominal Consideration 1.2300 Transfer by May of Side Deceased 1.2300 Transfer by Bernard Common Law 1.2300 Transfer of Wall 1.2300 Transfer of Wall 1.2300 Transfer of Side Bernard Common Law 1.2300 Transfer of Side Bernard Common Law 1.2300 Trans		
Transfer to Mortgagee 1,2-2100 Transfer Pursuant to Part 19 of the Property Law Act 1974 1,2-2105 Transfer Pursuant to Part 19 of the Property Law Act 1975 (Cth) 1,2-2110 Transfer Pursuant to Part VIIIA or VIIIAB of the Family Law Act 1975 (Cth) 1,2-2110 Transfer Form the Returned & Services League of Australia (Queensland Branch) 1,2-2120 Transfer from the Returned & Services League of Australia (Queensland Branch) 1,2-2120 Transfer to or from Masonic Lodge 1,2-2140 1-2 Transfer by Westpac Banking Corporation (in connection with certain mortgages formerly held by the Defence Service Homes Corporation) 1,2-2160 1-2 Transfer by the Defence Service Homes Corporation 1,2-2100 After 28 February 1989 1,2-2180 After 28 February 1989 1,2-2180 After 28 February 1989 1,2-2190 1-2 Transfer of Abare or Part of an Interest in a Lot or State Tenure 1,2-2240 Transfer of Share or Part of an Interest in a Lot or State Tenure 1,2-2240 Transfer of Share or Part of an Interest in a Lot or State Tenure 1,2-2290 Severing a Joint Tenancy under s. 59 of the Land Title Act 1994 and s. 322A of the Land Act 1994 1,2-2300 Severing a Joint Tenancy under Principles of Common Law 1,2-2301 Transfer by Way of Gift or for a Nominal Consideration 1,2-2310 Transfer by Way of Gift or for a Nominal Consideration 1,2-2310 Transfer by Equitable Mortgagee Pursuant to s. 99(7) of the Property Law Act 1974 1,2-235 Transfer by Hortgagee Exercising Power of Sale 1,2-235 General 1,2-230 After the American 1,2-230 Transfer by Mortgagee Exercising Power of Sale 1,2-235 Where Land has been Disclaimed 1,2-235 Where Land has been Disclaimed 1,2-235 Where Land has been Disclaimed 1,2-235 Transfer by Resource Operations Licence Holder Exercising Power of Sale 1,2-236 Appointment of New Trustees 1,2-240 Appointment of New Trustees 1,2-240 Appointment of New Trustees 1,2-240 Appointment of New Trustees 1,2-2	¹ Transfer of Freehold or Non Freehold Land with the Benefit of a Road Licence	[1-2095]
Transfer Pursuant to Part 19 of the <i>Property Law Act</i> 1974 [1-2105] Transfer Pursuant to an Order under the <i>Family Law Act</i> 1975 (Cth) [1-2110] Transfer Pursuant to Part VIIIA or VIIIAB of the <i>Family Law Act</i> 1975 (Cth) [1-2115] Transfer from the Returned & Services League of Australia (Queensland Branch) [1-2140] 1-Transfer bother of the Masonic Lodge [1-2140] 1-Transfer by the Queensland Housing Commission [1-2160] 1-Transfer by Westpae Banking Corporation (in connection with certain mortgages formerly held by the Defence Service Homes Corporation) [1-2170] Prior to 28 February 1989 [1-2190] 1-Transfer of Part of the Land [1-2200] 1-Transfer of Part of the Land [1-2200] 1-Transfer of Part of the Land [1-2200] 1-Transfer of Part of an Interest in a Lot or State Tenure [1-2270] Item 1 Interest Being Transferred [1-2280] Item 2 Lot on Plan Description [1-2280] Severing a Joint Tenancy under s. 59 of the <i>Land Tille Act</i> 1994 and s. 322A of the <i>Land Act</i> 1994 [1-2300] Severing a Joint Tenancy under Principles of Common Law [1-2300] Severing a Joint Tenancy under Principles of Common Law [1-2300] Transfer with an Intermediate Purchaser [1-2300] Example Form 1 – Intermediate Purchaser [1-2300] Transfer by Equitable Mortgagee Pursuant to s. 99(7) of the <i>Property Law Act</i> 1974 [1-2330] Transfer by Equitable Mortgagee Pursuant to s. 99(7) of the <i>Property Law Act</i> 1974 [1-2330] Transfer by Equitable Mortgagee Pursuant to s. 99(7) of the Property Card Act 1974 [1-2330] Transfer by Equitable Mortgagee Pursuant to s. 99(7) of the Property Card Act 1974 [1-2330] Transfer by Equitable Mortgagee Pursuant to s. 99(7) of the Property Card Act 1974 [1-2330] Transfer by Equitable Mortgagee Pursuant to s. 99(7) of the Property Card Act 1974 [1-2330] Transfer by Equitable Mortgagee Pursuant to s. 99(7) of the Property of Sale [1-2370] 1-27 rensfer by Equitable Mortgagee Pursuant to s. 99(7) of the Property of Sale [1-2370] 1-27 rensfer by Representative [1-2370] 1-27 rensfer by Representative [1-2370] 1-27 rensfer by Represe		
Transfer Pursuant to an Order under the Family Law Act 1975 (Cth)	Transfer Pursuant to Part 19 of the Property Law Act 1974	[1-2105]
Transfer from the Returned & Services League of Australia (Queensland Branch)	Transfer Pursuant to an Order under the Family Law Act 1975 (Cth)	[1-2110]
Transfer to or from Masonic Lodge [1-2140] 1-Transfer by the Queensland Housing Commission		
1.2Transfer by the Queensland Housing Commission. [1-2160] 1.2Transfer by Westpac Banking Corporation (in connection with certain mortgages formerly held by the Defence Service Homes Corporation) [1-2170] Prior to 28 February 1989. [1-2180] After 28 February 1989. [1-2190] 1.2Transfer of Part of the Land [1-2230] 2Transfer of Part of the Land [1-2230] 2Transfer involving Tenants in Common. [1-2240] 1.2Transfer of a Share or Part of an Interest in a Lot or State Tenure. [1-2270] Item 1 Interest Being Transferred [1-2280] Item 2 Lot on Plan Description. [1-2280] Severing a Joint Tenancy under s. 59 of the Land Title Act 1994 and s. 322A of the Land Act 1994 Severing a Joint Tenancy under Principles of Common Law. [1-2305] Transfer by Way of Gift or for a Nominal Consideration [1-2310] Example Form 1 – Intermediate Purchaser [1-2320] Example Form 1 – Intermediate Purchaser. [1-2330] Transfer by Bequitable Mortgagee Pursuant to s. 99(7) of the Property Law Act 1974 [1-2333] Transfer by Mortgagee Exercising Power of Sale General [1-2340] General [1-2350] General [1-2350] 1.3 State Lease. [1-2355] More than One Mortgagee . [1-2355] More than One Mortgagee . [1-2355] More than One Mortgage . [1-2370] 1.2 Power of Sale by Defence Service Homes Corporation [1-2377] Transfer by Resource Operations Licence Holder Exercising Power of Sale. [1-2377] Transfer by Resource Operations Licence Holder Exercising Power of Sale. [1-2377] Transfer by Resource Operations Licence Holder Exercising Power of Sale. [1-2377] Transfer to Trustee with Schedule of Trusts in a Form 20 — Trust Details Form Deposited . [1-2377] Transfer to Trustee with Schedule of Trusts in a Form 20 — Trust Details Form [1-2380] Transfer to Trustee with Schedule of Trusts in a Form 20 — Trust Details Form [1-2380] Transfer to Trustee with Schedule of Trusts in a Form 20 — Trust Details Form [1-2380] Transfer to Trustee so if New Trustees. [1-2400] Appointment of New Trustees. [1-2400] Appointment of New Trustees. [1-2400] Transfer of Life Interest [1-2400] T		
1.2Transfer by Westpac Banking Corporation (in connection with certain mortgages formerly held by the Defence Service Homes Corporation) [1-2170] Prior to 28 February 1989 [1-2180] After 28 February 1989 [1-2180] After 28 February 1989 [1-2180] 1.2Transfer Involving Tenants in Common [1-2240] Transfer Involving Tenants in Common [1-2240] Transfer of a Share or Part of an Interest in a Lot or State Tenure [1-2270] Item 1 Interest Being Transferred [1-2280] Item 2 Lot on Plan Description [1-2280] Severing a Joint Tenancy under s. 59 of the Land Title Act 1994 and s. 322A of the Land Act 1994 [1-2300] Severing a Joint Tenancy under Principles of Common Law [1-2300] Severing a Joint Tenancy under Principles of Common Law [1-2300] Transfer by Way of Gift or for a Nominal Consideration [1-2300] 2 Transfer with an Intermediate Purchaser [1-2300] Example Form 1 – Intermediate Purchaser [1-2330] Transfer by Equitable Mortgagee Pursuant to s. 99(7) of the Property Law Act 1974 [1-2335] Transfer by Guitable Mortgagee Pursuant to s. 99(7) of the Property Law Act 1974 [1-2335] Transfer by Guitable Mortgagee Pursuant to s. 99(7) of the Property Law Act 1974 [1-2335] Transfer by Equitable Mortgagee Pursuant to s. 99(7) of the Property Law Act 1974 [1-2335] Transfer by Exercising Power of Sale General [1-2340] 2 Freehold and Water Allocation [1-2350] 1-3 State Lease [1-2360] Where Mortgagor is Deceased [1-2376] Where Han One Mortgagee [1-2380] Where Mortgagor is Deceased [1-2376] 1-27 Power of Sale by Defence Service Homes Corporation [1-2376] 1-27 Power of Sale by Defence Service Homes Corporation [1-2376] 1-27 Power of Sale by Defence Service Homes Corporation [1-2376] 1-2376] 1-27 Power of Sale by Defence Service Homes Corporation [1-2376] 1-2376] 1-2470 1-2500 1-27 Power of Sale by Defence Service Homes Corporation [1-2376] 1-2376] 1-2470 1-2480 1-2470 1-2480 1-2470 1-2480 1-2470 1-2480 1-2470 1-2480 1-2470 1-2480 1-2470 1-2480 1-2470 1-2480 1-2470 1-2480 1-2470 1-2480 1-2470 1-2480 1-2470 1-2480 1-2480 1-2470 1-2480 1-247		
held by the Defence Service Homes Corporation 1.2170 Prior to 28 February 1989 1.2180 After 28 February 1989 1.2180 After 28 February 1989 1.2190 1.217ransfer of Part of the Land 1.2230 1.217ransfer of Part of the Land 1.2240 Transfer of a Share or Part of an Interest in a Lot or State Tenure 1.2270 Item 1 Interest Being Transferred 1.2280 Item 2 Lot on Plan Description 1.2280 Item 2 Lot on Plan Description 1.2290 Severing a Joint Tenancy under s. 59 of the Land Title Act 1994 and s. 322A of the Land Act 1994 Severing a Joint Tenancy under Principles of Common Law 1.2305 Transfer by Way of Gift or for a Nominial Consideration 1.2310 Stample Form 1 - Intermediate Purchaser 1.2320 Example Form 1 - Intermediate Purchaser 1.2330 Transfer by Equitable Mortgagee Pursuant to s. 99(7) of the Property Law Act 1974 1.2335 Transfer by Mortgagee Exercising Power of Sale 1.2350 General 1.2350 General 1.2350 3.35tate Lease 1.2350 1.35tate Lease 1.2350 1.47ransfer by Resource Operations 1.2370 1.27bower of Sale by Defence Service Homes Corporation 1.2370 1.27ransfer by Resource Operations Licence Holder Exercising Power of Sale 1.2371 Transfer by Resource Operations Licence Holder Exercising Power of Sale 1.2371 Transfer to Trustee with Schedule of Trusts in a Form 20 – Trust Details Form 1.2380 Transfer to Trustee with Trust Document or Form 20 – Trust Details Form 1.2380 Transfer to Trustee with Schedule of Trusts in a Form 20 – Trust Details Form 1.2380 Transfer to Trustee with Schedule of Trusts in a Form 20 – Trust Details Form 1.2380 Transfer to Trustee with Schedule of Trusts in a Form 20 – Trust Details Form 1.2400 Appointment of New Trustees 1.2420 Instrument Required 1.2430 Transfer of Life Interest 1.2440 Transfer of Life Interest 1.2440 Transfer of Lease of Freehold 1.2470 Transfer of Lease of Waler Allocati		[1-2160]
Prior to 28 February 1989. [1-2180] After 28 February 1989. [1-2190] 1-2 Transfer of Part of the Land [1-2230] 2-1 Transfer of Part of the Land [1-2240] 1-2 Transfer of a Share or Part of an Interest in a Lot or State Tenure [1-2240] Item 2 Lot on Plan Description [1-2280] Item 2 Lot on Plan Description [1-2280] Item 3 Lot on Plan Description [1-2280] Severing a Joint Tenancy under s. 59 of the Land Title Act 1994 and s. 322A of the Land Act 1994 1-2300] Severing a Joint Tenancy under Principles of Common Law [1-2305] Transfer by Way of Gift or for a Nominal Consideration [1-2310] 2-1 Transfer with an Intermediate Purchaser [1-2320] Example Form 1 - Intermediate Purchaser [1-2330] Transfer by Equitable Mortgagee Pursuant to s. 99(7) of the Property Law Act 1974 [1-2335] Transfer by Mortgagee Exercising Power of Sale [1-2340] General [1-2340] 2-1 Freehold and Water Allocation [1-2355] More than One Mortgagee [1-2355] More than One Mortgagee [1-2355] Where Mortgagor is Deceased [1-2370] 1-2 Power of Sale by Defence Service Homes Corporation [1-2376] 1-2 Transfer by Resource Operations Licence Holder Exercising Power of Sale [1-2377] 1-2 Transfer by Resource Operations Licence Holder Exercising Power of Sale [1-2377] Transfer by a Resource Operation [1-2378] 1-2 Transfer by a Resource Operation [1-2378] 1-2 Transfer by Resource Operations Licence Holder Exercising Power of Sale [1-2377] 1-2 Transfer by Resource Operations Licence Holder Exercising Power of Sale [1-2377] 1-2 Transfer by Resource Operations Licence Holder Exercising Power of Sale [1-2377] 1-2 Transfer by Resource Operations Licence Holder Exercising Power of Sale [1-2377] 1-2 Transfer by Resource Operations Licence Holder Exercising Power of Sale [1-2378] 1-2 Transfer by Resource Operations Licence Holder Exercising Power of Sale [1-2377] 1-2 Transfer by Resource		[1 2170]
After 28 February 1989. [1-2190] 1-2 Transfer of Part of the Land		
1.2Transfer of Part of the Land	After 28 February 1989	[1-2190]
2*Transfer Involving Tenants in Common [1-2240] Transfer of a Share or Part of an Interest in a Lot or State Tenure [1-2270] Item 1 Lot on Plan Description [1-2290] Severing a Joint Tenancy under s. 59 of the Land Title Act 1994 and s. 322A of the Land Act 1994 [1-2300] Severing a Joint Tenancy under Principles of Common Law [1-2300] Transfer by Way of Gift or for a Nominal Consideration [1-2310] 2*Transfer with an Intermediate Purchaser [1-2320] Example Form 1 – Intermediate Purchaser [1-2330] Transfer by Equitable Mortgagee Pursuant to s. 99(7) of the Property Law Act 1974 [1-2330] Transfer by Mortgagee Exercising Power of Sale [1-2340] General [1-2340] 2*Freehold and Water Allocation [1-2350] 1-3*State Lease [1-2355] More than One Mortgagee [1-2350] 1-3*Power of Sale by Defence Service Homes Corporation [1-2375] Where Land has been Disclaimed [1-2376] 1-2*Pransfer by Resource Operations Licence Holder Exercising Power of Sale [1-2377] 1-2*rransfer by a Receiver Appointed by a Mortgagee for the Property of an Individual [1-2377] 1*ransfer to Trustee with Schedule of Trusts in a Form 20 – Trust Details Form Deposit		
Item 1 Interest Being Transferred [1-2280] Item 2 Lot on Plan Description		
Item 2 Lot on Plan Description. [1-2290] Severing a Joint Tenancy under s. 59 of the Land Title Act 1994 and s. 322A of the Land Act 1994	Transfer of a Share or Part of an Interest in a Lot or State Tenure	[1-2270]
Severing a Joint Tenancy under s. 59 of the Land Title Act 1994 and s. 322A of the Land Act 1994 1994 Severing a Joint Tenancy under Principles of Common Law [1-2305] Transfer by Way of Gift or for a Nominal Consideration [1-2310] Transfer with an Intermediate Purchaser [1-2330] Example Form 1 – Intermediate Purchaser [1-2330] Transfer by Equitable Mortgagee Pursuant to s. 99(7) of the Property Law Act 1974 [1-2335] Transfer by Mortgagee Exercising Power of Sale General [1-2340] Freehold and Water Allocation [1-2359] 1-3 State Lease [1-2359] 1-3 State Lease [1-2360] Where Mortgagor is Deceased 1-2370] 1-2 Power of Sale by Defence Service Homes Corporation [1-2375] Where Land has been Disclaimed 1-2375] Where Land has been Disclaimed 1-2377] Transfer by a Receiver Appointed by a Mortgagee for the Property of an Individual 1-2379] Transfer to Trustee with Schedule of Trusts in a Form 20 – Trust Details Form 1-2380] Recording New Trustees 1-2400] Appointment of New Trustees 1-2400] Appointment of New Trustees 1-2400] Instrument Required 1-2450] Transfer to Trustee 1-2450] Transfer to Trustee 1-2450] Transfer to Trustee 1-2450] Transfer to Trustee 1-2450] 1-2777 Transfer to Hequired 1-2450] 1-2777 Transfer to Hequired 1-2450] 1-2450] Transfer to Trustee 1-2450] 1-2465] 1-2777 Transfer to He State 1-2465] 1-2777 Transfer to He State 1-2460] 1-2460] Transfer to He State 1-2470] Transfer to He State 1-2480] 1-2777 Transfer of Lease of Freehold 2-3 Transfer of Lease of Freehold 2-3 Transfer of Lease of Water Allocation 1-3 Transfer of a Sublease of a State Lease 1-3 Transfer of a Trustee Lease		
1994	Item 2 Lot on Plan Description	[1-2290]
Severing a Joint Tenancy under Principles of Common Law. [1-2305] Transfer by Way of Gift or for a Nominal Consideration [1-2310] ² Transfer with an Intermediate Purchaser [1-2320] Example Form 1 – Intermediate Purchaser [1-2330] Transfer by Equitable Mortgagee Pursuant to s. 99(7) of the <i>Property Law Act 1974</i> [1-2335] Transfer by Hortgagee Exercising Power of Sale General [1-2340] ² Freehold and Water Allocation [1-2350] ^{1,3} State Lease [1-2355] More than One Mortgagee [1-2360] Where Mortgagor is Deceased [1-2370] ^{1,2} Power of Sale by Defence Service Homes Corporation [1-2375] Where Land has been Disclaimed [1-2376] ^{1,2} Transfer by Resource Operations Licence Holder Exercising Power of Sale [1-2377] Transfer by a Receiver Appointed by a Mortgagee for the Property of an Individual [1-2379] Transfer to Trustee with Schedule of Trusts in a Form 20 – Trust Details Form [1-2380] Transfer to Trustee with Trust Document or Form 20 – Trust Details Form [1-2380] Recording New Trustees [1-2400] Appointment of New Trustees [1-2400] Appointment of New Trustees [1-2425] Death of Sole Trustee [1-2450] Transfer of Life Interest [1-2440] Transfer pursuant to the Rules of Intestacy [1-2465] ^{1,2} Transfer to Hestate [1-2480] Transfer to Trustee [1-2480] Transfer to Trustee [1-2480] Transfer of Lease of Freehold ^{2,3} Transfer of Lease of Sublease of a State Lease ^{1,3} Transfer of a Truste Lease		[4 0000]
Transfer by Way of Gift or for a Nominal Consideration [1-2310] ² Transfer with an Intermediate Purchaser [1-2320] Example Form 1 – Intermediate Purchaser. [1-2320] Transfer by Equitable Mortgagee Pursuant to s. 99(7) of the <i>Property Law Act</i> 1974 [1-2335] Transfer by Mortgagee Exercising Power of Sale General [1-2340] ² Freehold and Water Allocation [1-2355] More than One Mortgagee [1-2355] More than One Mortgagee [1-2356] Where Mortgagor is Deceased [1-2370] 1-2*Power of Sale by Defence Service Homes Corporation [1-2376] Where Land has been Disclaimed [1-2376] 1-2*Transfer by Resource Operations Licence Holder Exercising Power of Sale [1-2377] Transfer by a Receiver Appointed by a Mortgagee for the Property of an Individual [1-2379] Transfer to Trustee with Schedule of Trusts in a Form 20 – Trust Details Form [1-2380] Transfer to Trustee with Trust Document or Form 20 – Trust Details Form Deposited [1-2390] Recording New Trustees [1-2420] Appointment of New Trustees [1-2420] Instrument Required [1-2425] Death of Sole Trustee [1-2420] Transfer of Life Interest [1-2440] Transfer of Sole Trustee [1-2440] Transfer for Forms of Will [1-2465] Transfer to Trustee of Water Allocation [1-2470] Transfer of a Lease of Freehold [1-2470] Transfer of a Sublease of a State Lease [1-2470] 1-3*Transfer of a Trustee Lease		
2Transfer with an Intermediate Purchaser [1-2320] Example Form 1 – Intermediate Purchaser [1-2330] Transfer by Equitable Mortgagee Pursuant to s. 99(7) of the <i>Property Law Act 1974</i> . [1-2335] Transfer by Mortgagee Exercising Power of Sale [1-2340] General [1-2340] ²Freehold and Water Allocation [1-2355] More than One Mortgagee [1-2355] More than One Mortgagee [1-2360] Where Mortgagor is Deceased [1-2370] ¹²Power of Sale by Defence Service Homes Corporation [1-2370] ¹²Power of Sale by Defence Service Homes Corporation [1-2376] ¹²Transfer by Resource Operations Licence Holder Exercising Power of Sale [1-2377] Transfer by Resource Operations Licence Holder Exercising Power of Sale [1-2377] Transfer to Yustee with Schedule of Trusts in a Form 20 – Trust Details Form [1-2377] Transfer to Trustee with Trust Document or Form 20 – Trust Details Form Deposited [1-2380] Transfer to Trustee with Trust Document or Form 20 – Trust Details Form Deposited [1-2390] Recording New Trustees [1-2400] Appointment of New Trustees [1-2420] Instrument Required [1-2425] Death of Sole Trustee		
Example Form 1 – Intermediate Purchaser. [1-2330] Transfer by Equitable Mortgagee Pursuant to s. 99(7) of the <i>Property Law Act</i> 1974. [1-2335] Transfer by Mortgagee Exercising Power of Sale General [1-2340] 2 Freehold and Water Allocation [1-2350] 1.3 State Lease [1-2350] More than One Mortgagee [1-2350] Where Mortgagor is Deceased [1-2370] 1.2 Power of Sale by Defence Service Homes Corporation [1-2375] Where Land has been Disclaimed [1-2377] Transfer by Resource Operations Licence Holder Exercising Power of Sale [1-2377] Transfer by a Receiver Appointed by a Mortgagee for the Property of an Individual [1-2379] Transfer to Trustee with Schedule of Trusts in a Form 20 – Trust Details Form [1-2380] Transfer to Trustee with Trust Document or Form 20 – Trust Details Form Deposited [1-2390] Recording New Trustees. [1-2400] Appointment of New Trustees. [1-2400] Appointment of New Trustees [1-2420] Instrument Required [1-2425] Death of Sole Trustee [1-2440] Transfer of Life Interest [1-2440] Transfer of Pursuant to the Rules of Intestacy [1-2460] Transfer Pursuant to the Rules of Intestacy [1-2460] Transfer for Lease of Freehold 2.3 Transfer of Lease of Freehold 1.3 Transfer of a Sublease of a State Lease 1.4 Transfer of a Trustee Lease 1.5 Transfer of a Trustee Lease 1.6 Transfer of a Trustee Lease	² Transfer with an Intermediate Purchaser	[1-2320]
Transfer by Equitable Mortgagee Pursuant to s. 99(7) of the <i>Property Law Act 1974</i>	Example Form 1 – Intermediate Purchaser.	[1-2330]
Transfer by Mortgagee Exercising Power of Sale General [1-2340] ² Freehold and Water Allocation [1-2350] ^{1,3} State Lease [1-2355] More than One Mortgagee [1-2360] Where Mortgagor is Deceased [1-2370] ^{1,2} Power of Sale by Defence Service Homes Corporation [1-2375] Where Land has been Disclaimed [1-2376] ^{1,2} Transfer by Resource Operations Licence Holder Exercising Power of Sale [1-2377] Transfer by a Receiver Appointed by a Mortgagee for the Property of an Individual [1-2379] Transfer to Trustee with Schedule of Trusts in a Form 20 – Trust Details Form [1-2380] Transfer to Trustee with Trust Document or Form 20 – Trust Details Form Deposited [1-2390] Recording New Trustees [1-2400] Appointment of New Trustees [1-2420] Instrument Required [1-2425] Death of Sole Trustee [1-2430] ^{1,2} Transfer of Life Interest [1-2440] Transfer by Personal Representative [1-2450] Transfer in Terms of Will [1-2460] Transfer of Lease of Freehold ^{1,2} Transfer of Lease of Freehold ^{1,2} Transfer of Lease of Freehold ^{1,3} Transfer of a Sublease of a State Lease ^{1,3} Transfer of a Trustee Lease	Transfer by Equitable Mortgagee Pursuant to s. 99(7) of the Property Law Act 1974	[1-2335]
2Freehold and Water Allocation [1-2350] 1.3State Lease [1-2355] More than One Mortgagee [1-2360] Where Mortgagor is Deceased [1-2370] 1.2Power of Sale by Defence Service Homes Corporation [1-2375] Where Land has been Disclaimed [1-2376] 1.2Transfer by Resource Operations Licence Holder Exercising Power of Sale [1-2377] Transfer by a Receiver Appointed by a Mortgagee for the Property of an Individual [1-2379] Transfer to Trustee with Schedule of Trusts in a Form 20 – Trust Details Form [1-2380] Transfer to Trustee with Trust Document or Form 20 – Trust Details Form Deposited [1-2390] Recording New Trustees [1-2490] Appointment of New Trustees [1-2420] Instrument Required [1-2420] Instrument Required [1-2425] Death of Sole Trustee [1-2430] 1.2Transfer of Life Interest [1-2440] Transfer personal Representative [1-2440] Transfer in Terms of Will [1-2450] Transfer Pursuant to the Rules of Intestacy [1-2460] 1.2Transfer of Lease of Freehold [1-2470] Transfer of Lease of Freehold [1-2470]	Transfer by Mortgagee Exercising Power of Sale	
1.3State Lease [1-2355] More than One Mortgagee [1-2360] Where Mortgagor is Deceased [1-2370] 1.2Power of Sale by Defence Service Homes Corporation [1-2375] Where Land has been Disclaimed [1-2376] 1.2Transfer by Resource Operations Licence Holder Exercising Power of Sale [1-2377] Transfer by a Receiver Appointed by a Mortgagee for the Property of an Individual [1-2379] Transfer to Trustee with Schedule of Trusts in a Form 20 – Trust Details Form [1-2380] Transfer to Trustee with Trust Document or Form 20 – Trust Details Form Deposited [1-2390] Recording New Trustees [1-2400] Appointment of New Trustees [1-2440] Instrument Required [1-2425] Death of Sole Trustee [1-2425] Death of Sole Trustee [1-2430] 1.2Transfer by Personal Representative [1-2440] Transfer In Terms of Will [1-2450] Transfer Pursuant to the Rules of Intestacy [1-2465] 1.2Transfer to the State [1-2470] Transfer of a Lease of Freehold 2.3Transfer of Lease of Water Allocation 1.3Transfer of a Sublease of a State Lease 1.3Transfer of a Trustee Lease	General	[1-2340]
More than One Mortgagee		
Where Mortgagor is Deceased		
1,2Power of Sale by Defence Service Homes Corporation		
Where Land has been Disclaimed	Where Mongagor is Deceased	[1-2370]
1.2Transfer by Resource Operations Licence Holder Exercising Power of Sale		
Transfer by a Receiver Appointed by a Mortgagee for the Property of an Individual [1-2379] Transfer to Trustee with Schedule of Trusts in a Form 20 – Trust Details Form [1-2380] Transfer to Trustee with Trust Document or Form 20 – Trust Details Form Deposited [1-2390] Recording New Trustees. [1-2400] Appointment of New Trustees. [1-2420] Instrument Required [1-2425] Death of Sole Trustee [1-2425] Death of Sole Trustee [1-2430] 1,2 Transfer of Life Interest [1-2440] Transfer by Personal Representative [1-2450] Transfer in Terms of Will [1-2460] Transfer Pursuant to the Rules of Intestacy [1-2465] 1,2 Transfer to the State [1-2470] Transfer of a Lease [1-2480] 1,2 Transfer of a Lease [1-2480] 1,3 Transfer of Lease of Freehold 2,3 Transfer of Lease of Sublease of a State Lease 1,3 Transfer of a Trustee Lease	1,2Transfer by Resource Operations Licence Holder Exercising Power of Sale	[1-2377]
Transfer to Trustee with Schedule of Trusts in a Form 20 - Trust Details Form		
Transfer to Trustee with Trust Document or Form 20 – Trust Details Form Deposited [1-2390] Recording New Trustees [1-2400] Appointment of New Trustees [1-2420] Instrument Required [1-2425] Death of Sole Trustee [1-2430] 1,2Transfer of Life Interest [1-2440] Transfer by Personal Representative [1-2450] Transfer in Terms of Will [1-2460] Transfer Pursuant to the Rules of Intestacy [1-2465] 1,2Transfer to the State [1-2470] Transfer of a Lease [1-2470] Transfer of a Lease of Freehold 2,3Transfer of Lease of Water Allocation 1,3Transfer of a Sublease of a State Lease 1,3Transfer of a Trustee Lease		
Appointment of New Trustees		
Instrument Required [1-2425] Death of Sole Trustee [1-2430] 1-2 Transfer of Life Interest [1-2440] Transfer by Personal Representative [1-2450] Transfer in Terms of Will [1-2460] Transfer Pursuant to the Rules of Intestacy [1-2465] 1-2 Transfer to the State [1-2470] Transfer of a Lease [1-2480] 1-2 Transfer of Lease of Freehold 2-3 Transfer of Lease of Water Allocation 1-3 Transfer of a Sublease of a State Lease 1-3 Transfer of a Trustee Lease 1-3 Transfer of a Tr	Recording New Trustees.	[1-2400]
Death of Sole Trustee		
1. 2Transfer of Life Interest [1-2440] Transfer by Personal Representative [1-2450] Transfer in Terms of Will [1-2460] Transfer Pursuant to the Rules of Intestacy [1-2465] 1. 2Transfer to the State [1-2470] Transfer of a Lease [1-2480] 1. 2Transfer of Lease of Freehold [1-2480] 2. 3Transfer of Lease of Water Allocation [1-2480] 1. 3Transfer of a Sublease of a State Lease [1-2480]		
Transfer by Personal Representative [1-2450] Transfer in Terms of Will [1-2460] Transfer Pursuant to the Rules of Intestacy [1-2465] 1,2 Transfer to the State [1-2470] Transfer of a Lease [1-2480] 1,2 Transfer of Lease of Freehold 2,3 Transfer of Lease of Water Allocation 1,3 Transfer of a Sublease of a State Lease 1,3 Transfer of a Trustee Lease	Death of Sole Trustee	[1-2430]
Transfer in Terms of Will	Transfer by Parsonal Parsonatetive	[1-2440]
Transfer Pursuant to the Rules of Intestacy		
1.2Transfer to the State [1-2470] Transfer of a Lease [1-2480] 1.2Transfer of Lease of Freehold 2.3Transfer of Lease of Water Allocation 1.3Transfer of a Sublease of a State Lease 1.3Transfer of a Trustee Lease		
Transfer of a Lease		
1, 2Transfer of Lease of Freehold 2, 3Transfer of Lease of Water Allocation 1, 3Transfer of a Sublease of a State Lease 1, 3Transfer of a Trustee Lease	Transfer of a Lease	[1-2480]
^{2, 3} Transfer of Lease of Water Allocation ^{1, 3} Transfer of a Sublease of a State Lease ^{1, 3} Transfer of a Trustee Lease		
^{1, 3} Transfer of a Trustee Lease		
^{1,3} Transfer of a Trustee Lease Transfer of Mortgage[1-2490]		
ranster of Mortgage[1-2490]	', oTransfer of a Trustee Lease	
	ranster of Mortgage	[1-2490]

Confirmation of Identity of Mortgagor by Mortgage Transferee	. [1-2495]
Section 94 of the Property Law Act 1974	. [1-2500]
¹ Transfer by a Local Government under Chapter 4 Part 12 Division 3 of the Local Government	
Regulation 2012	. [1-2520]
Transfer under Writ or Warrant of Execution	
Priorities	
1, 2Transfer of Crown Reservation	. [1-2550]
² Transfer to a Local Government as trustee – s. 116 of the <i>Trusts Act 1973</i>	. [1-2570]
1, 2Transfer to a Local Government other than as trustee – s. 117 of the Trusts Act 1973	
^{1, 2} Transfer of a Lot Outside the Scheme to the Body Corporate for Additional Common Property in	
a Community Titles Scheme	[1-2590]
^{1, 2} Transfer of the whole of a Lot Within the Scheme to the Body Corporate for Additional Common	
Property in a Community Titles Scheme	. [1-2600]
^{1, 2} Transfer of part of the Common Property in a Subsidiary Scheme to a Higher Scheme in a	
Layered Arrangement	. [1-2610]
1, 2 Transfer of a Lot Created from Common Property in a Community Titles Scheme	. [1-2620]
^{1, 2} Transfer of a Lot in a Subsidiary Scheme for Common Property of a Higher Scheme in a	
Layered Arrangement	. [1-2630]
Forms	•
General Guide to Completion of Forms	[1-4000]
Guide to Completion of Form 1	[1-4010]
eConveyancing	. [1-5000]
Electronic Conveyancing and Electronic Conveyancing Document	. [1-5010]
Scope Restrictions	
Prescribed Requirements – Form 1 (electronic)	. [1-5200]
Attachments – Form 1 (electronic)	. [1-5300]
^{1, 2} Transfer to a Local Government other than as trustee	. [1-5310]
Transfer to more than 4 Trustees	
Execution and Certification	. [1-5400]
Electronic Form	. [1-5600]
Approved Electronic Form	. [1-5610]
Electronic Form Examples	. [1-5620]
Electronic Form Notes for Completion	. [1-5700]
Fees	. [1-8000j
Cross References and Further Reading	. [1-9000]
Notes in text	. [1-9050]

Part 1 - Transfer

General Law [1-0000]

A transfer is the passage of a right from one person or corporation to another by virtue of an act done by the transferor with that intention, as in the case of a conveyance or an assignment by way of sale or gift or by operation of law.

- ^{1, 2}The transfer of an interest in land effected under the *Land Title Act 1994* has the result that the person or corporation registered as the owner of that interest has title to it and the title has the protection of indefeasibility given under the Land Title Act.
- ^{2,3}The registration of a transfer for an interest in a water allocation to the extent provided for in s. 173(1)(e) of the *Water Act 2000* has the same effect as a transfer of an interest in a lot under s. 62 of the Land Title Act. However, on registration of the transfer there are no provisions for the protection of indefeasibility of title.
- ^{1,3}A lease, licence or sublease may be transferred under s. 322 of the *Land Act 1994* only to a person if the person is eligible and only if the chief executive has given written approval to the transfer. However, on registration of the transfer there are no provisions for the protection of indefeasibility of title.
- ^{1,3}Under s. 322AA of the Land Act, the chief executive may grant exemption from the approval requirement.
- ^{1,3}Under s. 142 of the Land Act, a minor may not apply for, buy or hold land.

Legislation [1-1000]

^{2,3}Application of the Land Title Act 1994 to the Water Act 2000

<u>Under the provisions of the Water Act</u>, an interest or dealing may be registered in a way mentioned in the Land Title Act, subject to some exceptions.

A relevant interest or dealing may be registered in a way mentioned in the Land Title Act:

- (a) as if a reference to the freehold land register is a reference to the water allocations register; and
- (b) as if a reference to freehold land or land is a reference to a water allocation; and
- (c) as if a reference to a lot is a reference to a water allocation; and
- (d) with any other necessary changes.

^{2,3}Application of the Land Title Act 1994 to the Water Act 2000

Under the provisions of the Water Act, the Land Title Act applies to the registration of an interest or dealings for a water allocation on the water allocations register subject to some exceptions.

A relevant interest or dealing may be registered in a way mentioned in the Land Title Act and the Registrar of Water Allocations may exercise a power or perform an obligation of the Registrar of Titles under the Land Title Act:

Updated: <u>31 May21 June</u> 2021 1-1

- (a) as if a reference to the Registrar of Titles were a reference to the Registrar of Water Allocations and
- (b) as if a reference to the freehold land register were a reference to the water allocations register; and
- (c) as if a reference to freehold land or land were a reference to a water allocation; and
- (d) as if a reference to a lot were a reference to a water allocation; and
- (e) with any other necessary changes.

1,3 Reference to the Chief Executive in the Land Act 1994

The functions of the Chief Executive under the Land Act relating to the keeping of registers are carried out by the Registrar of Titles under delegation given under s. 393 of that Act.

Reference to the registrar of titles in the Land Title Act 1994 and Land Act 1994 and reference to the registrar of water allocations in the Water Act 2000

Refer to [0-8100] and [0-8200] and [0-8300].

Practice

Transfer of Fee Simple, a State Lease or Licence, or a Water Allocation

General [1-2000]

The following is a general guide to completing a Form 1 – Transfer under the *Land Title Act* 1994, *Land Act* 1994 and *Water Act* 2000 to enable the transfer of fee simple, a State lease or licence, or a water allocation. However, there are situations where this guide will not be applicable. Those situations, where some aspect of the transfer is required to be completed differently, are set out at [1-2100] to [1-2630].

Please note: All transfers must have a duty notation even if no transfer duty is payable

Item 1 The Interest being Transferred

[1-2010]

Generally, the interest being transferred is the fee simple, a State lease or licence, or a water allocation. Different interests may be transferred using a single form, provided that the interests are either all of a primary nature or all of a secondary nature (see part [59-2020]). However, the details relevant to each interest (e.g. the consideration) must be clearly set out in the transfer.

Item 2 Lot on Plan Description

[1-2020]

1, 2 Freehold Description

The description of the relevant lot/s should always read 'Lot [no.] on [plan reference]'. Plan references must contain the appropriate prefix (e.g. 'SP' for a survey plan, 'RP' for a registered plan, 'BUP' for a building units plan, 'GTP' for a group titles plan or the relevant letters for crown plans). The area of the lot/s is not shown.

e.g. Lot on Plan Description

Title reference

Lot 27 on RP 204939

11223078

Updated: 31 May21 June 2021

^{2, 3}Water Allocation Description

A water allocation should be identified as 'Water Allocation', 'Allocation' or 'WA'. All plans referring to water allocations are administrative plans. Administrative plan is abbreviated to AP as the prefix of the plan identifier.

e.g. Lot on Plan Description

Title reference

WA 27 on AP 7900

46012345

^{1, 3}State Tenure Description

The description of the relevant State lease or licence should always read 'Lot [no.] on [plan reference]'. Plan references must contain the appropriate prefix (e.g. 'CP' for a crown plan).

e.g. Lot on Plan Description

Title reference

Lot 27 on CP LIV1234

40567123

Item 3 Transferor [1-2030]

The full name of the transferor/s must be inserted.

If the transferors are two or more individuals as joint tenants or tenants in common, the tenancy should **not** be shown.

If the transferor is a body corporate constituted under the *Body Corporate and Community Management Act 1997*, then the following words are inserted 'Body Corporate for [name of scheme] community titles scheme [scheme number] e.g. 'Body corporate for Seaview community titles scheme 1234'.

If a transferor holds the property as trustee or personal representative, then this must be stated, e.g. '[name of transferor] as Trustee' or '[name of transferor] as personal representative'.

If a registered owner or holder of an interest holding with another, either as joint tenants or as tenants in common, appears to transfer his/her interest to the other, it will be accepted that the transferee and the remaining tenant in common or joint tenant (as the case may be) are one and the same person. This will be assumed unless a declaration or solicitor's letter identifies the transferee as a different person. The substance of the transferee's statutory declaration or solicitor's letter should be along the following lines:

Declaration

'I, John Anthony Smith, of [address] do solemnly and sincerely declare as follows:

- (1) I am the transferee from Patricia Mary Smith of a half share in [full description] contained in title reference 16543002.
- (2) I am the son of John Anthony Smith, the remaining [registered owner, or holder of an interest e.g. lessee] of the above [lot or other interest e.g. State lease] and I am not one and the same person as he.'

Solicitor's Letter

'I am the solicitor for John Anthony Smith, the transferee from Patricia Mary Smith of a half share in [full description] contained in title reference 16543002. My client is the son of John Anthony Smith, the remaining [registered owner or holder of an interest e.g. lessee] of the above [lot or other interest e.g. State lease], not one and the same person

as him. Please register both names on the title as [registered owners or holders of an interest e.g. lessee].'

If a transferor is registered as an owner of a lot or holder of an interest in a name that has subsequently been changed either by marriage, deed poll, change of name (e.g. change of name issued by the Registrar of Births Deaths and Marriages) or change of name of a company then the name should be shown as [changed name] formerly [registered name]. Relevant documentary evidence e.g. a copy of the marriage certificate issued from the registry of births, deaths and marriages in the relevant jurisdiction or search from Australian Securities & Investments Commission National Names Index showing the previous names must be deposited with the Form 1. See part [60-1030] for more information about depositing supporting documentation. In the case of a natural person, a statutory declaration setting out the facts of the change of name must also be deposited. However, this practice must not be used where the transfer is for the purpose of s. 358 of the Land Act. **Note**: If the transferor is only transferring part of the interest held and are to remain on title as a registered owner or holder of an interest, a Form 14 – Request to Change Name should be deposited prior to registration of the Form 1 – Transfer.

Unless prior written approval has been received from the Titles Registry, where multiple titles (not being titles for a share of the one lot) are involved in a single transaction, each of these titles must be held in the same name such that the registered proprietor is consistent as transferor for each lot. For example, if Party A owns one lot on one title and Party B owns another lot on another title and they are transferring to a mutual transferee, separate forms are required for each lot. See also [51-2115].

Item 4 Consideration [1-2040]

The consideration is the full amount paid or the terms agreed by the transferee and the transferor for the transfer of the interest.

^{1, 2}For a transfer of the fee simple (other than to the Commonwealth of Australia) an additional fee is payable if the monetary consideration exceeds the amount specified in the Schedule of Fees <u>under the applicable legislation</u> (Refer to the Titles Fee Calculator available online). or see the current Land Title Regulation).

Monetary Consideration

Monetary consideration must be shown in Australian dollars and can be expressed in words or figures.

Monetary consideration must be shown inclusive of the amount of any Goods and Services Tax (GST) payable.

Non-Monetary Consideration

If the basis of the transfer is other than monetary, this should be fully expressed, e.g. 'pursuant to the terms of will dated [date] deposited with instrument No [number] or document No [number]' or 'pursuant to deed of retirement and appointment dated [date]'.

Where a transfer is pursuant to a gift or a nominal consideration, words which express the nature of the transaction must appear in Item 4, for example:

- 'By way of gift'; or
- 'The natural love and affection borne by the transferor for the transferee'.

Updated: 31 May21 June 2021

If the basis of the transfer appears to be in the nature of a gift, and the transfer is executed under an enduring power of attorney, and that power of attorney does not authorise the attorney to make a gift, the attorney may only make a gift of value and in circumstances which satisfy s. 88(1) of the *Powers of Attorney Act 1998*. For the transfer to be registered, a statutory declaration by the attorney stating the facts which satisfy s. 88(1) and appropriate evidence to support the declaration must be deposited.

Reference to the terms of an agreement

The consideration may be expressed in part as being, e.g. 'pursuant to an agreement dated [date]' or 'pursuant to the terms of a contract of sale dated [date]' however, the consideration must be fully set out by including the monetary amount or other value exchanged.

^{1,2}Where the consideration in a transfer of the fee simple makes reference to the terms of an agreement, deed etc., a copy of the agreement or deed must be deposited to assess any additional lodgement fees based on the consideration.

For information about options for the deposit of evidence, refer to [60-1030].

Transfers pursuant to oral agreements

In general terms, an interest in land, which is to be **effective at law, must be created in writing**. Exceptions to this requirement appear in s. 10(2) of the *Property Law Act 1974*. A transfer may be executed pursuant to an oral agreement; however, the transfer is then the contract in writing signed by the parties and is also the document that transfers the interest in the land (s. 11 of the Property Law Act). Such a transfer is acceptable for registration without further evidence provided the full terms of the oral agreement are set out, e.g. 'pursuant to an oral agreement which includes the payment of \$...' or 'pursuant to an oral agreement to exchange the within land for Lot 123 on Registered Plan 456789'.

Item 5 Transferee [1-2050]

The full name/s of the transferee/s must be inserted. While full names must be inserted, if a person's true and correct legal name includes an initial, e.g., John J Brown, where the 'J' does not represent a given name, this is acceptable. Written confirmation from a solicitor acting for the person or from the person concerned should be deposited explaining that this is the true and correct legal name of the transferee. This requirement also applies where a person does not have a surname.

²If the transferee is a minor their date of birth must be shown.

If there are two or more transferees, the tenancy pursuant to which those transferees hold their interest must be stated. The transferees will be either joint tenants or tenants in common or trustees. If they are tenants in common, the interests held by the transferees must be specified in fractions, e.g., ½ and ¾ if the whole of the fee simple is being transferred or ¼ and ¼ if a half interest in the fee simple is being transferred.

²Section 56(2) of the Land Title Act provides direction for the Registrar to register transferees as tenants in common, where a transfer to co-owners does not show whether the co-owners are to hold as tenants in common or as joint tenants. However, this provision will be relied upon only after written confirmation has been received from the transferees or the solicitor for the transferees stating the tenancy was intentionally not shown with the expectation the transferees were to be registered as tenants in common.

The Registrar will not record in a register a transferee who is deceased, except where:

• the words 'since deceased' are included after the name of the transferee; and

Updated: <u>31 May21 June</u> 2021 1-5

1-6

• the transfer is accompanied by either a transmission application in that deceased transferee's estate or, if a joint tenant, a request to record death.

If the transferee is a corporation registered by the Australian Securities and Investment Commission, either the Australian Company Number or the Australian Registered Body Number must be shown in Item 5. Foreign corporations not registered as such in Australia must establish the jurisdiction of their incorporation by production of suitable evidence from the jurisdiction, e.g., copy of certificate of incorporation together with a qualified translation (if required). For information about options for the deposit of supporting documentation see [60-1030].

A corporation may hold property as joint tenants with an individual or another corporation (s. 34(1) of the Property Law Act). However, trustee/s of a trust cannot be joint tenants with another entity.

If the transferee is an incorporated association under the *Associations Incorporation Act 1981*, a certified copy of the certificate of incorporation must be deposited with the transfer. See [51-0370] for additional information relating to incorporated associations. For information about options for the deposit of supporting documentation see [60-1030].

Example of Item 5 where the transferees hold as joint tenants:

5.	Transferee	Given names	Surname/Company Name and Number	(include tenancy if more than one)
		Terrence James	BROWN	as joint tenants
		Maureen Frances	BROWN	

In the example below, the first two parties are holding as tenants in common with the other parties but between themselves are holding their interest as joint tenants.

5.	Transferee	Given names	Surname/Company Name and Number	(include tenancy if more than one)
		Terrence James	BROWN and	as joint tenants
		Maureen Frances	BROWN	inter se
		Michael Andrew	BROWN	
		Peter John	BROWN	as tenants in common in the interests of 3/9.
		Bernard Edward	BROWN	2/9, 2/9 and 2/9 respectively

If the transferee is a body corporate constituted under the Body Corporate and Community Management Act, then the following words must be inserted: 'Body Corporate for [name of the Body Corporate] community titles scheme [scheme number]' e.g., 'Body corporate for Seaview community titles scheme 1234'.

A transfer to the State does not attract a lodgement fee. Refer to the current Land Title Regulation, Land Regulation or Water Regulation for further information.

Item 6 Execution [1-2060]

The transferor and transferee sign the transfer at Item 6 where indicated on the Form 1. Separate executions are required for each transferor and transferee, in the presence of a qualified witness as defined under Schedule 1 of the Land Title Act or s. 73 of the Land Regulation. Form 1 requires the completion of a separate witnessing provision for each signature which is required to be witnessed, even though signatures were made in front of the same witness. (For further information, see part 61, esp. [61-1000], [61-2000] and [61-3000]).

Updated: 31 May21 June 2021

A Form 1 – Transfer must be signed by:

- the transferor, the transferor's registered attorney or another suitably authorised officer or person;
- the transferee, the transferee's registered attorney, the transferee's lawyer or another suitably authorised officer or person.

²There is no authority for a minor (a person who has not yet reached 18 years of age) to execute a transfer as transferor. Accordingly, a transfer by a minor, either as a sole transferor or as one of several transferors is not acceptable unless a Court Order authorises a person to execute the transfer on behalf of the minor (s. 136 of the Land Title Act).

²The Registrar will accept execution by or for a minor as transferee in the following ways:

- by a person authorised by Court Order to execute the transfer on behalf of the minor;
- By the minor if the transfer is accompanied by a letter from a solicitor, instructed and employed independently of any other party to the transfer. The letter must state that the solicitor is satisfied the minor understands the nature and effect of the transfer and the minor is entering into the transaction freely and voluntarily;
- by a solicitor acting for the minor.

The above list does not necessarily include all methods of execution permitted by law. The normal witnessing requirements for an individual or a solicitor apply to this type of execution.

For further information about executions see part 61, esp. [61-3000].

Lodgement of Transfer

[1-2070]

Please note: All transfers must have a duty notation even if no transfer duty is payable

The following should be deposited with the Form 1 – Transfer:

- ^{1, 2}For a fee simple title:
- (1) a Form 24 Property Information (Transfer); and
- (2) a Form 25 Foreign Ownership Information (if applicable).
- ^{2, 3}For a water allocation title:
- (1) a Form 24 Property Information (Transfer); and
- (2) a Form W2F152 Notice to registrar of water allocations of existence of supply contract (for water allocations managed under a Resource Operations Licence); or
- (3) a Water Allocation Dealing Certificate for Notice of Proposed Transfer of Unsupplemented Water Allocation (for water allocations not managed under a Resource Operations Licence); and
- (4) a Form W2F164 Acknowledgement notice for water allocation to which a distribution operations licence applies (for water allocations subject to a Distribution Operations Licence).

1-7

^{1, 3}For a State Lease or licence:

- (1) the chief executive's written approval and any additional documentation or requirements mentioned in the written approval e.g. declarations, rental clearance certificates or a copy of the contract (must be lodged within 6 months of approval), unless an exemption under s. 322AB of the *Land Act 1994* has been recorded on the State Lease. It should be noted that the exemption does not apply to transfers by mortgagees in possession and transfers by mortgagees exercising power of sale; and
- (2) a Form 24 Property Information (Transfer); and
- (3) a Form 25 Foreign Ownership Information (if applicable).

Property Information (Transfer)

[1-2080]

A transfer of fee simple, transfer of a lease under the *South Bank Corporation Act 1989*, transfer of a State lease or licence or a transfer of a water allocation must be accompanied by a completed Form 24 – Property Information (Transfer).

For further information relating to Form 24, see part 24.

Foreign Ownership Information

[1-2090]

If the transferee/purchaser is a foreign person (foreign individual, foreign corporation or trustee of a foreign trust) as defined in the *Foreign Ownership of Land Register Act 1988* (and the *Duties Act 2001*), then a Form 25 must be completed and attached to the Form 24.

For further information relating to Form 25, see part 25.

¹Transfer of Freehold or Non Freehold Land with the Benefit of a Road Licence

[1-2095]

Section 104(c)(i) of the *Land Act 1994* requires that, if the person holding a road licence transfers the land with the benefit of the road licence, the person must also transfer the road licence to the new registered owner of the land or to the new lessee of a State lease. Alternatively, s. 104(c)(ii) of the Land Act allows the person selling the land to surrender the road licence at the time the sale is settled. The chief executive's approval to the transfer of the road licence, and any additional documentation or requirements mentioned in the chief executive's approval, e.g. declarations, rental clearance certificates or a copy of the contract must be deposited with the transfer of the road licence.

Under section 322(2) of the Land Act, chief executive approval is not required in relation to the transfer of a road licence over a temporarily closed road where:

- The Transferor is transferring freehold land and a road licence (over a temporarily closed road) that are both the subject of a covenant binding them in the same ownership under s. 373A(5)(c) of the Land Act; and
- Both the road licence and the freehold land are being transferred to the same transferee; and
- Where the transferee is an individual the transferee is an adult.

However, the following must be deposited with the Transfer of the road licence:

- a Rental Position Report showing that all charges owing to the State on the road licence have been paid before the transfer is lodged; and
- a declaration by the Transferee stating that the Transferee is aware of the conditions of the road licence.

²Transfer to Mortgagee

[1-2100]

If a mortgagee of a lot becomes the registered owner of that lot, s. 63(2) of the *Land Title Act* 1994 requires that the mortgagee be recorded as the registered owner free from the mortgage. The mortgage is then cancelled as the interests are merged upon registration of the transfer.

However, under s. 63(3) of the Land Title Act, the Registrar will not cancel the mortgage if requested by the mortgagee by way of:

- including in Item 5 of the Form 1 the statement: 'do not cancel Mortgage No. [number] (s. 63(3) of the Land Title Act)'; or
- a letter from the mortgagee or solicitor for the mortgagee deposited with the transfer asking that the mortgage not be cancelled.

Transfer Pursuant to Part 19 of the Property Law Act 1974

[1-2105]

A de facto couple may settle ownership of property pursuant to part 19 of the Property Law Act. Under part 19 they may enter a recognised agreement or apply to the Court for an order to be made.

Where a transfer is made pursuant to part 19 of the Property Law Act a copy of the agreement or Court order must be deposited. For information about options for deposit of supporting evidence see [60-1030].

Item 4 of the transfer must be completed to indicate that the transfer is pursuant to part 19 of the Property Law Act and include details that clearly identify the agreement or order e.g. the date the agreement or order was made.

A duty notation is required and lodgement fees are applicable.

Transfer Pursuant to an Order under the Family Law Act 1975 (Cth)

[1-2110]

Where a transfer is pursuant to terms of an order made under the Family Law Act (Cth) (the Act) this must be stated clearly in Item 4 including when the order is made, for example:

Pursuant to an order dated [date] made under the provisions of the Family Law Act 1975.

The transfer is registrable without deposit of the order provided:

- the transferee is one of the registered owners or holders of the interest and will be recorded in the same capacity (e.g. personal capacity); and
- both registered owners or holders sign the transfer.

In cases where the transfer is in favour of the female spouse and her surname as the transferee differs from that shown on the title, her execution, as one of the transferors and the transferee (if applicable), must be in her legal name at the date of execution. A statutory declaration setting out the circumstances and evidence to establish her identity must be deposited with the transfer, e.g. a copy of her former marriage certificate if she has adopted her maiden name and/or her current marriage certificate if she has remarried. A marriage certificate must be issued from the appropriate registry of births, deaths and marriages in the state or territory in Australia or overseas jurisdiction.

However, if the transferee named in Item 5 is:

- a party other than one of the transferors; or
- one of the transferors and another party;

a copy of the sealed order must be produced to establish that it allows the lot or interest to be transferred to the persons shown. If the transfer does not comply with the terms of the court order, it must be amended accordingly.

If one of the transferors has signed the transfer and the other refuses, the Registrar of the Court may sign the transfer on behalf of the other person under seal, with the designation 'Registrar' printed below the signature or a full attestation identifying the signatory and the authority to sign. A copy of the sealed order must be deposited with the transfer.

Under s. 90(1)(a) of the Act, a dealing lodged for the purposes of or in accordance with an order made under the provisions of the Act does not attract registry fees. If the court order also directs that other instruments be registered and the lodger seeks exemption from lodgement fees, a copy of the sealed court order must be deposited to authenticate that the instruments or documents were included in the Court's order.

For information about options for the deposit of supporting documentation see [60-1030].

Transfer Pursuant to Part VIIIA or VIIIAB of the Family Law Act 1975 (Cth)

[1-2115]

Part VIIIA of the Family Law Act (the Act) provides for parties to enter into a financial agreement before marriage, during marriage or after dissolution of a marriage. Part VIIIAB of the Act provides for de facto parties to enter into a financial agreement before, during or after breakdown of a de facto relationship.

Where a transfer is pursuant to a financial agreement made under the provisions of Parts VIIIA or VIIIAB of the Act, Item 4 of the Form 1 must clearly state this and show the date of the agreement. The transfer or any other instrument (e.g. release of mortgage) executed by a person for the purpose of, or in accordance with a financial agreement, are exempt from the payment of registry lodgement fees (s. 90L or s. 90WA of the Act). The transfer must have a Queensland duty notation.

A complete copy of the signed agreement must be deposited with the instrument. If the lot or interest the subject of the transfer is not identified in the agreement by a real property description, supporting evidence, by way of a statutory declaration that identifies the lot or interest, must also be deposited.

For information about options for deposit of supporting evidence see [60-1030].

Transfer from the Returned & Services League of Australia (Queensland Branch)

[1-2120]

When land or an interest is sold by the 'Trustees of the Returned & Services League of Australia (Queensland Branch) [name of district branch/sub-branch, as the case may be] District Branch/Sub-Branch [as the case may be]', a certificate from the League's State Secretary under seal, giving the full names of the current trustees of the district branch or sub-branch is required.

The transfer need only be signed by a majority of the trustees (s. 5 of the *Returned & Services League of Australia (Queensland Branch) Act 1956*).

Updated: <u>31 May21 June</u> 2021 1-10

[1-2130] deleted

Transfer to or from Masonic Lodge

[1-2140]

Section 4 of the *United Grand Lodge of Antient Free and Accepted Masons of Queensland Trustees Act 1942* provides that upon the passing of a resolution by any lodge adopting the Act, all land or interests held by the lodge vest in the 'Trustees of the [name of the lodge] Lodge of Antient Free and Accepted Masons of Queensland', who have been appointed by such lodge.

Section 8 provides that an authorised representative of the grand lodge must maintain, in duplicate, a register of current trustees. Section 12 states that a certificate as to present trustees given by an authorised representative or acting authorised representative under the seal of the grand lodge is sufficient evidence.

Section 6 provides that execution by the majority of the current trustees is sufficient to pass a legal estate.

Amendments to the Act in 1967 inserted s. 3A, which makes provision for the vesting of property of the grand lodge held for charitable purposes in the 'Board of Benevolence and of Aged Masons, Widows and Orphans' Fund'. Such vesting does not prejudice the rights of any existing encumbrance. No lodgement fee is payable on any instrument which evidences vesting in the Board.

[1-2150] deleted

Definitions

'the Board' means the Board of Benevolence and of Aged Masons, Widows and Orphans' Fund.

'the Trustees' means the trustees of the United Grand Lodge of Antient and Accepted Masons of Queensland.

^{1, 2}Transfer by the Queensland Housing Commission

[1-2160]

The Queensland Housing Commission has a practice of lodging a transfer only on completion of the contract of sale. In such a situation, there may be one or more assignments of the contract. Where there is an assignment, the deed of assignment and the contract of sale are lodged with the transfer as evidence of the assignment.

The following procedures are to be adopted when a contract of sale has been completed:

- (a) The lodgement of a Form 1 Transfer in favour of the purchaser, with the original contract and any assignments.
- (b) Where a contract of sale has been entered into and one of the purchasers dies before completion of the contract, then upon completion, a Form 1 Transfer to the surviving purchaser should be lodged for registration. This should be accompanied by the original contract and any assignment and the appropriate evidence supporting recording of the death.
- (c) Where a contract of sale has been entered into and both purchasers die before completion and the contract is completed by the personal representative, a Form 1 Transfer to Trustees (personal representative/s) should be lodged for registration. Item 4 of the Transfer should refer to 'the trusts contained in the will of [name of deceased] deceased'. This must be accompanied by the original contract and any assignments and the appropriate evidence supporting recording of the death.

^{1, 2}Transfer by Westpac Banking Corporation (in connection with certain mortgages formerly held by the Defence Service Homes Corporation) [1-2170]

Certain assets of the Defence Service Homes Corporation, including mortgages, were vested in Westpac Banking Corporation on 28 February 1989 pursuant to the *Defence Service Homes Act* 1918 (Cth).

As a result of this vesting, Westpac Banking Corporation may lodge a transfer only on completion of the contract of sale. In such a situation, there may be one or more assignments of the contract. Where there is an assignment, the deed of assignment and the contract of sale are lodged with the transfer as evidence of the assignment.

The following procedures are to be adopted where a contract has been completed:

Prior to 28 February 1989 [1-2180]

- (a) The lodgement of a Form 1 Transfer in favour of the purchaser, with the original contract and any assignments.
- (b) Where a contract of sale has been entered into and one of the purchasers dies before completion of the contract, then, upon completion, a Form 1 Transfer to the surviving purchaser should be lodged for registration. This should be accompanied by the original contract and any assignment and the appropriate evidence supporting the recording of the death.
- (c) Where a contract of sale has been entered into and both the purchasers die before completion of the contract and the contract is completed by the personal representative, a Form 1 Transfer to Trustees (personal representative/s) should be lodged for registration. Item 4 of the Transfer should refer to 'the trusts contained in the will of [name of deceased] deceased'. This must be accompanied by the original contract and any assignments and the appropriate evidence supporting the recording of the death.

After 28 February 1989 [1-2190]

- (a) The lodgement of a Form 1 Transfer in favour of the purchaser, accompanied by the original contract.
- (b) Where a contract of sale has been entered into and:
 - (i) one of the purchasers has died after that date and the death has not been recorded by Westpac Banking Corporation (the Bank not having the capacity to record the death), a Form 1 Transfer to all the purchasers under the contract, accompanied by the original contract and a Form 4 Request to Record Death should be lodged for registration;
 - (ii) both of the purchasers have died after that date and the deaths have not been recorded by Westpac Banking Corporation (the Bank not having the capacity to record the death), a Form 1 Transfer to all the purchasers under the contract, accompanied by the original contract, a Form 4 Request to Record Death of the first deceased and a Form 5, 5A or 6 Transmission Application (to the personal representative or devisee/legatee of the second deceased) should be lodged for registration.

The following items should be completed as below where there is a transfer by Westpac Banking Corporation.

Item 3 Transfer

'Westpac Banking Corporation, successor to Defence Service Homes Corporation by virtue of s. 6B of the Defence Service Homes Act 1918.'

[1-2200] to [1-2220] deleted

1, 2Transfer of Part of the Land

[1-2230]

A transfer of one of the lots in a title will operate to create separate indefeasible titles, e.g. where two lots with separate surveyed areas are contained on one indefeasible title, and one lot is sold. Item 2 must be completed to indicate that only part of the indefeasible title is being transferred. See example below. The registered owner may execute a transfer of that lot to a purchaser. The regulated prescribed fee for the creation of an indefeasible title is payable on the transfer. An internal dealing is used to create indefeasible titles for the subject lot and each remaining lot in the title (s. 41 of the Land Title Act 1994).

2. Lot on Plan Description

Title reference

Lot 13 in SP114549

Updated: 31 May21 June 2021

Part of 11234067

The following applies where one of the lots is being transferred:

- the local government consent may be required if the plan for the lots being separated contains any conditions requiring both lots to be contained in a single indefeasible title;
- any registered local government agreements requiring lots to be held in the same ownership must be dealt with;
- the lot being dealt with must not be part of more than one indefeasible title in different ownerships; and
- the lot being dealt with must have a separate surveyed area.

²Transfer Involving Tenants in Common

[1-2240]

A separate title may be created for each tenant in common if the <u>regulated prescribed</u> fee is paid when the transfer is lodged

[1-2250] and [1-2260] deleted

Transfer of a Share or Part of an Interest in a Lot or State Tenure

[1-2270]

Such transfers are completed as set out in [1-2000] to [1-2090] with the variations set out below.

Where part of the interest is being transferred, the part of the interest must be disclosed as a fraction. This is not to be confused with the transfer of a part of a lot or State tenure. Transfer of part of the interest in a lot or State tenure can occur in many circumstances, e.g. where one person owns the whole interest and transfers a quarter of it to another. The transferees will then hold as tenants in common with $\frac{3}{4}$ and $\frac{1}{4}$ shares respectively.

It should be noted that such a transfer operates to transfer the share of the interest shown in item 1, in the lot shown in item 2, to the transferee/s shown in item 5. To clarify, the share to be transferred to the transferee **must be expressed as a fraction of the whole** and not as a fraction of the share held by the transferor.

Note: Joint tenants wishing to transfer to a lesser or greater number of joint tenants, should always do so by a Form 1 – Transfer in which all join in, e.g. if A, B and C are joint tenants and

1-13

C wishes to transfer his or her interest to A and B, a transfer is required from A, B and C to A and B pursuant to the consideration paid to C by A and B.

Note: If a sole proprietor wishes to transfer half of the fee simple (their share) to another party and be recorded as **joint tenants**, the transfer when prepared must be of the whole of the fee simple from the existing sole proprietor as transferor to the transferees as joint tenants, one of whom will be the current sole proprietor.

Note: If an existing tenant in common wishes to transfer their share to another party who is to hold the interest with the other current tenant in common as **joint tenants**, the transfer when prepared must be of the whole of the fee simple from both of the existing tenants in common as transferors to the transferees as joint tenants one of whom will be a current tenant in common.

Item 1 Interest Being Transferred

[1-2280]

For example:

1. Interest being transferred

'1/4 interest in fee simple'

Item 2 Lot on Plan Description

[1-2290]

The description of the lot or State tenure is completed in the same manner as a transfer of the whole of an interest. For example:

2. Lot on Plan Description

Title reference

Lot 13 in BUP4549

11234067

Severing a Joint Tenancy under s. 59 of the *Land Title Act 1994* and s. 322A of the *Land Act* [1-2300]

Under the provisions of s. 59 of the Land Title Act and s. 322A of the Land Act a joint tenant of a freehold lot, a State tenure (lease, licence or sublease) or a water allocation may **unilaterally** sever the joint tenancy **so far as relates to their interest**, by lodging for registration a transfer in favour of himself/herself and satisfying the Registrar of Titles that the registered owner has given, or made a reasonable attempt to give each other joint tenant the following:

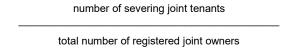
- a) a copy of the transfer. A Form 20 declaration must be deposited with the transfer by the severing joint tenant or their solicitor declaring that a copy of the transfer has been given to the other joint tenant by hand, mail, courier or other reliable means, or detailing the attempts made to give a copy; or
- b) if the transfer is an electronic conveyancing document—written notice of the registered owner's intention to sever the joint tenancy.

On registration of the transfer, **that** registered owner or holder of an interest in a State tenure or water allocation becomes entitled as tenant in common with the other registered owners or holders (s. 59(3) the Land Title Act or s. 322A(5) of the Land Act) in a share proportionate to the number of joint tenants before severance.

That is, s. 59 of the Land Title Act or s. 322A of the Land Act provides a mechanism for a joint registered owner or holder to terminate the right of survivorship of other registered owners or holders while still retaining their interest in the property. Section 59(1) of the Land Title Act or s. 322A(2) of the Land Act is not applicable where all registered owners or holders execute the transfer or where one of the registered owners or holders transfers their interest to a third party.

A transfer pursuant to s. 59 of the Land Title Act or s. 322A of the Land Act must be prepared in favour of the severing joint tenant only. Item 4 must state that the transfer is 'a severance of the joint tenancy under the provisions of s. 59 of the Land Title Act 1994' or 'a severance of the joint tenancy under the provisions of s. 322A of the Land Act 1994'.

The share being transferred must be proportionate to the total number of joint tenants i.e. the share in Item 1 would be:



(e.g. where A and B are joint tenants and A intends to sever the joint tenancy, the share would be ½. Where A, B and C are joint tenants and A severs the joint tenancy with B and C, the share being transferred would be ⅓).

Where there are more than two joint tenants and only one severing tenant, the interest held by the others would be retained jointly. If more than one joint tenant is severing, those severing may choose to hold their shares as joint tenants *inter se*.

^{1,2}Separate indefeasible titles will only be created when new title fees are paid on the transfer or a request for separate indefeasible titles is lodged and fees paid.

Severing a Joint Tenancy under Principles of Common Law

[1-2305]

Alienation

A registered proprietor of fee simple, water allocation or a holder of an interest in a State tenure may at common law, sever a joint tenancy by alienation of their interest i.e. transferring their interest to a third party. There is no requirement for the severing joint tenant to give notice of the transfer to the other joint tenants.

^{1,2}Separate indefeasible titles will only be created when new title fees are paid on the transfer or a request for separate indefeasible titles is lodged and fees paid.

Transfer to a third party

On registration of a transfer that alienates a joint tenant's interest to a third party, the transferee becomes entitled to an interest as tenant in common of a share proportionate to the number of joint tenants prior to severance, e.g. where A and B are joint tenants and A transfers their interest to X, the joint tenancy is terminated and B and X will become entitled as tenants in common in equal shares.

Where there are two or more remaining joint tenants, the remaining joint tenants would hold their interest as joint tenants *inter se*, e.g. where A, B and C are joint tenants and A transfers their interest to X, the result will be that X will hold a one third share as tenant in common with B and C who will continue to hold the other two thirds share as joint tenants inter se.

Transfer to a co-owner

A transfer to sever a joint tenancy need not be to a 'stranger' to the joint tenancy. Where there are more than two joint tenants, one joint tenant may, at common law' sever the joint tenancy by transferring their interest to a co-owner. The transferee would be entitled to a share as tenant in common of a share proportionate to the number of joint tenants prior to severance while still holding as a joint tenant inter se with the remaining joint tenants.

For example, where A, B and C are joint tenants and A transfers their interest to B, the transfer will effect a severance with regard to A's interest. B will take that one-third interest as a

separate share. B will continue to hold the other two third share jointly with C because the transfer by A has not affected that two-third share.

Mutual Agreement

All joint tenants may mutually agree to sever a joint tenancy. Once all tenants have mutually agreed to sever a joint tenancy, each will be entitled to an equal share of the original jointly held interest.

For example, where A and B are joint tenants and both agree to sever the joint tenancy, A and B will be entitled to hold as tenants in common in equal shares.

To record a mutually agreed severance, <u>all</u> joint tenants must enter into a transfer to themselves as tenants in common in equal shares and state clearly in the consideration that the transfer was either:

- pursuant to a mutually agreed severance; or
- pursuant to a desire by all the parties to change the tenancy to tenants in common.

Transfer by Way of Gift or for a Nominal Consideration

[1-2310]

See [1-2040]

²Transfer with an Intermediate Purchaser

[1-2320]

A transfer with an intermediate purchaser occurs when the purchaser under the contract of sale sells their interest to another, the final purchaser. On completion of the contract, the final purchaser is entitled to receive a transfer executed by the registered owner. In this situation, there will not be two transfer documents, one from the registered owner to the intermediate purchaser and one from the intermediate purchaser to the final purchaser; there will only be one transfer, from the registered owner to the final purchaser. In the absence of special conditions, a purchaser cannot be compelled to receive two transfer documents (*Daamen v W & T Investments Pty Ltd (No. 2)* [1974] Qd R 400).

On completion, a transfer will be lodged which names the registered owner as transferor and the final purchaser as transferee. The existence of the intermediate purchaser is noted at Item 4, the consideration panel. The intermediate purchaser is not a transferor (*Re Pellick's Transfer* [1986] Q Conv R 54-226).

Example Form 1 - Intermediate Purchaser

[1-2330]

Item 3 Transferor

First Home Estates Pty Ltd ACN 445 667 221

Item 4 Consideration

The sum of \$350,000 paid to First Home Estates Pty Ltd by John East and Eileen May East and the sum of \$500,000 paid to John East and Eileen May East by Michael James Smith and Jacqueline Theresa Smith.

Updated: <u>31 May21 June</u> 2021 1-16

Item 6 Execution

None o Excouncil	23/10/93	A Ham (Director) Common Seal L Bacon (Secretary)
Witnessing Officer (signature, full name & qualification)	Execution Date	Transferor's Signature
IA Lee Ian Alistair Lee Lawyer	23/10/93	Michael James Smith
Witnessing Officer (signature, full name & qualification)	Execution Date	Transferee's Signature
IA Lee Ian Alistair Lee Lawyer	23/10/93	Jacqueline Theresa Smith
Witnessing Officer (signature, full name & qualification)	Execution Date	Transferee's Signature

The example above states the consideration paid by the intermediate purchasers, the Easts, to the registered owner and the consideration paid by the final purchasers, the Smiths, to the intermediate purchasers.

The consent of the intermediate purchasers to the transfer is **not** required.

^{1, 2}Only the last amount of consideration is taken into account for the purpose of assessing additional fees.

Duty must be noted for each consideration shown in Item 4. The Office of State Revenue preferred method is to complete a single stamp with the details of duty for the second consideration and add only the transaction number of the first consideration. The Registrar will also accept a stamp for each transaction provided all information in the stamps is clear and other information on the form is not obliterated.

The maximum number of intermediate purchaser transactions allowable is two.

Transfer by Equitable Mortgagee Pursuant to s. 99(7) of the *Property Law Act 1974* [1-2335]

The following are the requirements to give effect to a court order, made under the provisions of s. 99(7) of the Property Law Act, which creates and vests a legal estate in an equitable mortgagee to enable the mortgagee to carry out a sale as if the mortgage was a legal mortgage:

A transfer completed as set out in [1-2000] to [1-2090] with the following variation at Item 3:

Item 3 Transferor

'[name of equitable mortgagee/chargee] in accordance with Court Order dated [date] pursuant to s. 99(7) of the Property Law Act 1974'

A copy of the court order must be deposited with the transfer (see [60-1030]).

In this section equitable mortgagee includes equitable chargee.

Transfer by Mortgagee Exercising Power of Sale

General [1-2340]

A transfer by a mortgagee exercising a power of sale occurs where the mortgagor has defaulted under the mortgage, e.g. by failing to repay principal and interest as specified in the mortgage. The mortgagee is entitled to sell the lot or State tenure to recover the debt.

A mortgagee exercising power of sale cannot sell to themselves.

A Form 3 – Release must not be lodged to discharge the mortgage which provides the authority for the power of sale.

The transfer is completed as set out in [1-2000] to [1-2090] with the following variation at Item 3:

Item 3 Transferor

Big Bank of Australia Ltd A.C.N. 987654321 exercising power of sale under Mortgage No [number]

The following must be deposited with the transfer:

²Freehold and Water Allocation

[1-2350]

- (1) a Form 20 Declaration (statutory) by the mortgagee as to the facts of the default and the service of any notice of such default upon the mortgagor as required and in the manner provided under ss. 84 and 347 of the *Property Law Act 1974*; and
- (2) a copy of the notice served upon the mortgagor.

A person authorised by the mortgagee may make the statutory declaration that default has occurred and the notice of demand was served. The declaration must be made under the *Oaths Act* 1867 or the equivalent legislation of the state or country where it is made and should specify:

- a property description that corresponds with the transfer and title;
- the authority of the declarant to make the declaration;
- that default has occurred and has continued for the period of 30 days from the service of notice:
- that notice of demand has been served in accordance with the provisions of the Property Law Act:
- the method and date of the service of notice of demand; and
- that default has continued to the date of the sale or up to the date of the transfer.

Section 347 of the Property Law Act does not apply:

- to notices served in proceedings in court;
- where the person serving the notice prevents its receipt by the person on whom the notice is intended to be served; or
- if a contrary method of service of a notice is provided in the instrument or agreement or by the Property Law Act.

Separate declarations by the mortgagee as to the facts of the default and by the person who served the notice of demand as to the facts of the service of the notice may be deposited with the transfer.

Where a mortgagee exercising a power of sale sells to a trustee, a Form 1 – Transfer to Trustees should be used (see [1-2380], [1-2390] and [1-2425]).

Updated: 31 May21 June 2021 1-18

If the mortgage is over several parcels of land that the mortgagee sells by separate transfers, a declaration of default and a copy of the notice of demand must be deposited with the first transfer lodged for registration. Each subsequent transfer then only requires a declaration as to continuing default to be deposited and the reference to the dealing number that the evidence of default was deposited with included in item 3 of the transfer, e.g. 'evidence of default deposited with instrument [number]'.

1,3State Lease [1-2355]

A mortgagee is entitled to sell a State lease in terms of s. 345 of the *Land Act 1994* if the lessee is in default under a registered mortgage.

The transferee must be a person qualified to hold a lease under the Land Act.

Chief executive approval to the transfer and any additional documentation or declarations required as a condition of the consent must be deposited with the transfer, e.g. declarations, rental clearance certificates or a copy of the contract of sale (must be lodged within 6 months of approval). Notwithstanding the recording of an exemption pursuant to s. 322AB, the requirement for written approval still applies to transfers by mortgagee exercising power of sale. (Note – The declarations by the mortgagee as to the facts of the default and by the person who served the notice of demand as to the facts of the service of the notice are not required to be deposited with the transfer.)

More than One Mortgagee

[1-2360]

If power of sale is being exercised under a mortgage with more than one mortgagee, declarations of default are required from all mortgagees.

If the lot or State lease is subject to two mortgages and a power of sale is exercised under the second mortgage, a release of the first mortgage is required if the purchasers are not taking their interest subject to the first mortgage.

Where Mortgagor is Deceased

[1-2370]

If the mortgagor is deceased at or before the time of default under the mortgage, the mortgagee can still exercise the power of sale without transmission of the estate of the mortgagor being entered on the register.

Section 347(2A) of the *Property Law Act 1974* requires the mortgagee to serve the relevant notices under the Act on the personal representative of the deceased. If there is no personal representative, service must be in the manner:

- provided in the mortgage (s. 347(6) of the Property Law Act); or
- directed by a court order (s. 347(3) of the Property Law Act).

Similarly, if two joint tenants are mortgagors and one dies at or before the time of default, the notices are served on the surviving joint tenant. The mortgagee exercising power of sale must produce with the transfer evidence of the death of the other joint tenant. It is not necessary that the death of the joint tenant be recorded in the register first.

^{1, 2}Power of Sale by Defence Service Homes Corporation

[1-2375]

Under the *Defence Service Homes Act 1918* (Cth), if a mortgagor or the mortgagor's spouse (if they are joint owners and borrowers) becomes bankrupt or incurs a judgment debt, the Secretary to the department administering the Defence Service Homes Corporation may approve the

Updated: <u>31 May21 June</u> 2021 1-19

exercise by Westpac Banking Corporation of its power of sale in relation to the estate or interest of both of them.

There are three requirements for such a transfer to be registrable:

- (1) The description of the transferor on the Form 1 Transfer (Item 3) must be 'Westpac Banking Corporation ACN 007 457 141 as mortgagee exercising power of sale under Mortgage No. [number] pursuant to the provisions of s. 45A of the Defence Service Homes Act 1918'.
- (2) The interest being transferred (Item 1) must be an estate in fee simple or water allocation.
- (3) A statutory declaration must be lodged by an officer of Westpac Banking Corporation, annexing a copy of the sequestration order and identifying the person named therein as being the registered proprietor of the land. If the land is owned by joint tenants, the declaration must also state that the other registered proprietor is the bankrupt's spouse.

Where Land has been Disclaimed

[1-2376]

Section 84A of the *Property Law Act 1974* (PLA) allows mortgagees to exercise the power of sale over land which has been disclaimed by either trustees in bankruptcy or liquidators of a company.

Subject to the respective governing legislation, trustees in bankruptcy and liquidators have authority to disclaim property. The bankruptcy trustee or liquidator is required to notify the Registrar of Titles of the disclaimer. This notification is recorded on the relevant title/s as an administrative advice under the code ANM.

If the mortgagee of disclaimed property wishes to exercise their power of sale, there are two different processes. The process used is dependent on the date on which the disclaimer of the property was made under the *Bankruptcy Act 1996* (Cth) or took effect under the *Corporations Act 2001* (Cth).

Prior to 25 May 2020 – the mortgagee is required to apply to the court for an appropriate order under s. 133(9) of the Bankruptcy Act or s. 568F of the Corporations Act. A copy of such order must be deposited with a transfer by mortgagee authorised by the order.

On or after 25 May 2020 - amendments to the PLA allow for a mortgagee to exercise their power of sale over a disclaimed property, provided a notice in the approved form (PLA Form 17 – Notice of intention to exercise power of sale in relation to disclaimed property) is given to the Registrar of Titles and to each person who has an interest in the disclaimed property.

The correct method for giving notice to the Registrar pursuant to s. 84A(4)(b) of the PLA is to deposit a Form 14 General Request with a completed PLA Form 17 – Notice of intention to exercise power of sale in relation to disclaimed property (the Notice).

The mortgagee can exercise their power of sale once:

- the disclaimer has previously been recorded on title as an ANM; and
- the Notice under s. 84A(4)(b) is recorded on title as an ANM; and
- other requirements under s. 84A of the PLA are complied with.

The Form 1 will be prepared in the same manner as other Transfers by Mortgagee exercising power of sale. However, unlike other Transfers by Mortgagee exercising power of sale, there is

no requirement for the deposit of the usual supporting documentation (e.g. a statutory declaration by the mortgagee setting out the facts of the default and a copy of the notice served upon the mortgagor).

Transfers by a Mortgagee exercising power of sale over disclaimed property must be accompanied by a statutory declaration providing confirmation that notice under s. 84A(4) of the PLA has been given to all persons, who to the knowledge of the mortgagee, have an interest in the property. The declaration must also confirm the date of service of the last notice. This date is important as the mortgagee must wait 30 days after this date before they can exercise the power of sale (s. 84A(5) PLA).

^{1,2}Transfer by Resource Operations Licence Holder Exercising Power of Sale

[1-2377]

Sections 166(1)(b) and 166(2) of the *Water Act 2000* authorises a holder of a resource operations licence (ROL), despite any registered interest, to exercise power of sale over a water allocation, if the supply contract gives the ROL holder power to sell the water allocation.

Section 166(2) of the Water Act provides that the holder of a ROL may only exercise a power of sale in accordance with the supply contract.

The transfer is completed as set out in [1-2000] to [1-2090] with the following variation at Item 3:

Item 3 Transferor

[name of resource operations licence holder] as resource operations licence holder exercising power of sale under a supply contract dated [date of contract] pursuant to s. 166(1) (b) of the Water Act 2000.

The following must be deposited with the transfer:

- (1) a Statutory Declaration by an authorised officer of the resource operations licence holder stating:
 - (a) the facts of the default; and
 - (b) the exercise of power of sale was in accordance with clause/s [relevant clause/s number/s] of the supply contract; and
 - (c) all persons with a registered interest in the water allocation were given not less than 30 business days notice of the proposed exercise of the power.
- (2) a copy of the supply contract; and
- (3) a copy of the notice/s served on the holder/s of registered interests.

The purchaser of the allocation under the above section takes the allocation free of all interests.

Transfer by a Receiver Appointed by a Mortgagee for the Property of an Individual

[1-2379]

Where a receiver or receiver and manager is appointed by the mortgagee to sell the property as an agent for the mortgagor who is an individual, the transfer is completed as set out in [1-2000] to [1-2090] with the following variation at Item 3:

Item 3 Transferor

[name of registered owner(s)] [Receiver or Receiver and Manager] appointed to sell the property pursuant to clause [clause number in the mortgage (and the deed of appointment if this is where the receiver's power is stated to sell the property)]

Copies of the relevant document(s) evidencing the appointment must be deposited with the transfer. For information about depositing supporting documentation see [60-1030].

Evidence of default is not required to be deposited.

The execution of the receiver or receiver and manager must be completed as set out in [61-3070].

Where a transfer executed by a receiver (or receiver and manager) is lodged to effect the sale of a lot or an interest, the mortgage under which the receiver is acting is not cancelled. The mortgage may only be removed by a release, which must be lodged to follow the transfer. Any other mortgages are not cancelled on registration of the transfer and can only be removed by the registration of releases.

For information about a receiver appointed for the property of a corporation see [50-2030].

Transfer to Trustee with Schedule of Trusts in a Form 20 – Trust Details Form

[1-2380]

Form 1 is used to record a transfer to a trustee. The transfer is completed as set out in [1-2000] to [1-2090] and the words 'as trustee' must be inserted after the transferee's name in Item 5.

For example:

5.	Transferee	Given names	Surname/Company Name and Number	(include tenancy if more than one)
		Mary	SMITH	as trustee

An original Form 20 – Trust Details Form detailing the schedule of trusts (in item 2) must be annexed to the transfer (refer to [51-4100]). All of the beneficiaries must be identified and if a beneficiary is a minor, the date of birth must be shown.

No further reference should be made to identify the trust on the transfer by name and date, except when the same trustee is acquiring shares in the lot or interest under more than one trust.

For further information see part 51 – Trusts.

Transfer to Trustee with Trust Document or Form 20 – Trust Details Form Deposited [1-2390]

Form 1 is used to record a transfer to a trustee. The transfer is completed as set out in [1-2000] to [1-2090] and the words 'as trustee' must be inserted after the transferee's name in Item 5.

There are three options:

(1) an original Form 20 – Trust Details Form must be deposited (refer to [51-4100]); or

- (2) all document(s) that create the trust including any variation (for example, deed of retirement and appointment, deed of removal and appointment or variation of trust etc) must be deposited with the transfer; or
- in Item 5, all dealings with which the document(s) that create the trust (including any variation) were *deposited* must be referred to. The words 'under instrument' are misleading and must not be used. Rather the words must refer to the prior *deposit* of all relevant trust documents with other dealings (either example 1 or 2 may be used). Please note that it is not acceptable to refer to a Form 20 Trust Details Form previously deposited with another instrument or document. A newly completed original Form 20 Trust Details Form must be deposited with each transfer.

Example 1.

5.	Transferee	Given names	Surname/Company Name and Number	`		
		Mary	SMITH		Deed of trust deposited with 712223335 and deed of retirement and appointment deposited with 721114444	
		John	SMITH	as trustee		
Exam	ple 2.					
5.	Transferee	Given names	Surname/Company Name and Number	`		
		Mary	SMITH		Trust documents deposited with 712223335 and 721114444	
		John	SMITH	as trustee	7 12220000 and 721114444	

Where a transfer to trustee or recording new trustee is registered on title, the endorsement will identify, for each interest or share, the dealing number where the trust was first registered on the title for that interest or share.

For more information see part [51-2022], [51-2040], [51-2043] and [51-2050].

Recording New Trustees

[1-2400]

Form 1 is used to record a transfer from a trustee to a new trustee under the same trust, for example pursuant to a deed of retirement and appointment, (whether or not the first trustee is recorded on the register as holding the property in trust).

Appointment of New Trustees

[1-2420]

Subject to the *Land Title Act 1994* and the *Land Act 1994*, trust property vests in new trustees immediately when they are appointed (s. 15(1) of the *Trusts Act 1973*). This may occur on the retirement, discharge or death of a registered trustee. It may also occur on the death of a sole trustee, however, notification of his/her appointment must also be given to the Public Trustee (s. 16(2) (a) of the Trusts Act).

New trustees may execute and lodge a Form 1 – Transfer with the Registrar to have their appointment recorded in the register (s. 15(3) of the Trusts Act).

In instances where a retiring, discharged or deceased trustee is unwilling or unable to act, either the continuing trustee/s or the new trustee/s (acting under s. 12(6) of the Trusts Act) may execute the transfer as the transferor. To record their appointment as trustees, in instances where the trust is not disclosed on the title, new trustees must simultaneously declare the existence of the trust.

For further information see part 51 – Trusts

Instrument Required [1-2425]

A Form 1 – Transfer is required that shows:

- (1) The retired/discharged/deceased trustee and any continuing trustees (as applicable) as transferor in Item 3.
- (2) Words to the effect of 'As a consequence of the retirement/discharge/death of [name of registered trustee] who held the lot or interest in trust and the appointment of [names of new trustees] in accordance with the Trusts Act 1973' in Item 4. If the trust is not already recorded on title and it is intended that the trust be disclosed, Item 4 should also include words to the effect of 'and to declare the trust in accordance with s. 109 of the Land Title Act 1994' or 'and to declare the trust in accordance with s. 374A of the Land Act 1994'.
- (3) '[names of new trustee] as trustee' in Item 5. This will include any continuing trustee, as applicable.

Documentation to be deposited with the Form 1 – Transfer to record new trustee is:

- (1) Either:
 - (a) an original Form 20 Trust Details Form (refer to [51-4100]) and if applicable evidence of the death of the registered proprietor/holder/trustee (e.g. certificate of death or grant of representation); or
 - (b) the following:
 - (i) evidence of the retirement/discharge/death of the registered proprietor/holder/trustee (e.g. a deed of retirement/discharge or the certificate of death or grant of representation);
 - (ii) a copy of the original instrument of appointment of new trustees (not required if the new trustee is the Public Trustee); and
 - (iii) a copy of the original trust instrument (not required if a copy of the original trust instrument has been previously deposited or reference made to the instrument it was deposited with) or partnership evidence.

A duty notation is required.

For information about depositing supporting documentation see [60-1030].

Death of Sole Trustee [1-2430]

On the death of a sole trustee, whether or not the trust is recorded on the title, the trust property vests in the Public Trustee. The trust property remains vested in the Public Trustee unless new trustees are appointed and the Public Trustee is notified (s. 16(2)(a) of the *Trusts Act 1973*).

If the sole trustee has died and the Public Trustee is not appointed as the new trustee or the Public Trustee makes the appointment of new trustees, the following documentation is required to be deposited:

- (a) either the original will or grant of representation (Note An original will deposited with a transfer is not retained in the registry. For further information (see [5-2130] and [60-1030]); and
- (b) a copy of the notice to the Public Trustee.

For further information see part 51 – Trusts.

^{1, 2}Transfer of Life Interest

[1-2440]

The transfer of a life interest is completed as set out in [1-2000] to [1-2090] with the variations as set out in the following example:

Item 1 Interest being transferred

Life estate

Under the *Trusts Act 1973*, a life tenancy is regarded as 'trust property'. The creation of a separate indefeasible title for an interest for life is not permitted.

The life estate is recorded by way of a transfer to the life tenant stated in Item 5 without reference to the trust.

The land remains in the name of the registered owner and reference to the creation of the life estate by the transfer will appear in the Easements, Encumbrances and Interests section of the title.

Transfer by Personal Representative

[1-2450]

A transfer by a personal representative is completed as set out in [1-2000] to [1-2090] with variations as set out in the following example:

Item 1 Interest being transferred

For example, Fee simple/State lease/Water allocation/Mortgage No [number]/Lease No [number]/Profit a Prendre No [number] [whichever is applicable]

Item 3 Transferor

The transferor is specified as being the personal representative, for example:

'William Alexander Doe as personal representative'.

Item 4 Consideration

The consideration may be one of the following:

- (1) 'the terms of the will of [name of deceased] deceased'; or
- (2) 'pursuant to the rules of intestacy'; or
- a monetary consideration, in which case the amount of consideration must be specified.

Transfer in Terms of Will [1-2460]

In view of the provisions of s. 15 of the *Succession Act 1981*, in the case of deaths occurring on or after 1 January 1982 and prior to 1 April 2006, a supplementary statutory declaration by a deceased's husband/wife that the marriage between the deceased and the husband/wife has not

been dissolved or annulled, is to be lodged with the transfer. This applies only where the transfer is pursuant to a disposition in a will or a codicil in favour of the deceased's husband/wife. If the divorce or annulment occurred on or after 1 April 2006 and the will contained a contrary intention to s. 15(1) of the Succession Act, the divorce or annulment would not affect the disposition in the will.

Section 33B of the Succession Act does not allow for the beneficial disposition of property unless the beneficiary survives the testator for 30 days, unless there is contrary provision in the will. In view of this section a transfer pursuant to a will should not be executed within that time.

For deaths prior to 1 April 2006, under s. 15 of the Succession Act as in force at the date of death, dispositions (gifts) of property (other than a charge or direction for the payments of debts or remuneration) to a witness to the execution of the will, their spouse or persons claiming under the witness or spouse are null and void. Therefore, a statutory declaration is required from the beneficiary/transferee stating that neither they nor a spouse of theirs was a witness to the will, if such be the case.

Section 11 of the Succession Act applies to deaths on or after 1 April 2006. This section does not void the beneficial disposition to the spouse of a witness. It does void a beneficial disposition to a witness in circumstances other than mentioned in s. 11(3) of the Succession Act. Therefore a statutory declaration is required from the beneficiary/transferee stating that they were not a witness to the will, if such be the case.

For deaths on or after 1 April 2006, where a beneficial disposition has been made to a witness and one of the circumstances referred to in s. 11(3) of the Succession Act applies, the Registrar would require evidence of the particular circumstance.

²In the case of a transfer by a personal representative under a will which makes provision for a life estate, the following conditions apply:

- Under the *Trusts Act 1973*, a life tenancy is regarded as 'trust property'. The creation of a separate indefeasible title for an interest for life is not permitted.
- An interest for life created by a devise in a will which is the subject of a Form 5 or 5A –
 Transmission Application will be registered in the name of the applicant as personal
 representative.
- If the personal representative intends to transfer the lot for a monetary consideration to a third party, the personal representative must take account of the life estate.
- If the transfer is made pursuant to the terms of the will to the devisee, then evidence is required that the life tenant has died, or relinquishes all rights, or that the life estate has been terminated by a provision of the will (e.g. marriage).
- In such cases one of the following must be deposited with the transfer:
 - (a) a copy of the death certificate; or
 - (b) a declaration setting out the details of the relinquishment with the original document attached; or
 - (c) a declaration referring to the provisions in the will and attaching evidence.

If the will makes reference to a trust, partnership or contract of sale, the personal representative (once recorded on the title by a transmission by death without any limitation as to the other equity referred to in the will (see [5-2190]), should resolve these issues by the appropriate Form 1 – Transfer.

The court has the power to appoint a statutory trustee for the purpose of selling property pursuant to s. 38 of the *Property Law Act 1974* (see further part 51 – Trusts, esp. [51-0170]).

Where property of the deceased was owned in common with others under a partnership, any transfer by a personal representative must also be executed by the surviving partners.

If a will does not clearly indicate the tenancy of the beneficiaries, the beneficiaries will take the estate as either joint tenants or tenants in common depending on circumstances (see part 5 – Transmission Application [5-2160]).

Transfer Pursuant to the Rules of Intestacy

[1-2465]

Where a sole owner or tenant in common has died intestate and the lot or interest is required to be transferred to those entitled to the estate, the lot or interest must first be transmitted to the deceased's personal representative (see part 5 – Transmission Application, esp. [5-2060] and [5-2110]).

A transfer pursuant to the Rules of Intestacy to those entitled to the deceased's estate is then lodged for registration.

Sections 35, 36, 36A and 37 together with schedule 2 of the Succession Act set out who would be entitled to a share of the deceased's estate.

The personal representative of the intestate's estate is to deposit a statutory declaration with the transfer setting out all persons who would be entitled to a share of the estate and their relationship to the deceased.

Where the death occurs on or after 1 May 1998 and part 1 of Schedule 2 of the Succession Act applies, the personal representative should include, in the personal representative's declaration, the basis upon which the entitlement to the lot or interest in question was arrived at.

For example:

One spouse and two children survived the deceased and the residuary estate did not exceed \$150,000. In this case the spouse alone is entitled to the lot or interest in question as transferee.

NB - For deaths between 1 May 1998 and 31 March 2003:

The existence or non-existence of a de-facto spouse as defined by s. 5 of the Succession Act, as in force at the date of death of the deceased, must also be included in the declaration by the personal representative.

NB - For deaths on or after 1 April 2003:

The existence or non-existence of one or more spouses as defined by s. 5AA of the Succession Act must also be included in the declaration by the personal representative.

^{1, 2}Transfer to the State [1-2470]

These actions were previously referred to as transfers or surrenders to 'the Crown'. Current legislation relevant to these actions (i.e. the *Land Title Act 1994* and the *Land Act 1994*) no longer refer to 'the Crown'. 'The State' has been substituted for 'the Crown'. Section 36 of the *Acts Interpretation Act 1954* states that; when used in an Act, 'the State' means the State of Queensland. 'The State' or 'the State of Queensland' is now the appropriate terminology. In addition, land that was previously referred to as 'vacant Crown land' is now 'unallocated State land'.

Section 48 of the Land Title Act states that 'the State may, under this Act, acquire, hold and deal with lots'.

Transfers of freehold lots to 'the State' (i.e. the State of Queensland) can be for any of three types of action. The three types of transfer and their effects are as follows:

- (1) 'The State' acquires the fee simple title to the land (i.e. the land remains as freehold). In these cases, the title remains in the Freehold Land Register and the State is registered in the Freehold Land Register as owner.
 - Such transfers are acquisitions in accordance with s. 48 of the Land Title Act and reflect a change of ownership of the indefeasible title (the freehold) to the State. The land can then be dealt with by the State under s. 48.
- (2) The owner temporarily surrenders the land to 'the State' to allow action under s. 358 of the Land Act. The existing title is cancelled in the Freehold Land Register. A new indefeasible title will be created when a deed of grant issues on completion of the s. 358 action.
 - A Form 24 Property Information (Transfer) is not required to be deposited with a transfer pursuant to s. 358 of the Land Act.
- (3) The owner totally surrenders the land to 'the State'. On registration of the transfer, the land becomes 'unallocated State land'. The title is fully cancelled by the transfer as the land is no longer freehold.

A transfer of absolute surrender to the State does not require the deposit of a Form 24 – Property Information (Transfer).

On registration of an absolute surrender to the State under s. 55 or s. 327 of the Land Act, all interests are extinguished from the day the surrender is registered (s. 331(2) of the Land Act). However, a public utility easement may still continue over the resulting unallocated State land with the Minister's written approval (s. 372(2) of the Land Act).

Transfers referred to in (2) and (3) above either partially or fully cancel the existing indefeasible title and the subject land is no longer a part of the Freehold Land Register until or unless a deed of grant over it is issued in the future. If an existing title is only partially cancelled, an indefeasible title for the balance must be created (see s. 41 of the Land Title Act).

Under s. 426 of the *Duties Act 2001* the State is not liable to pay duty, however all transfers to the State must be properly stamped. In effect the transfer must bear a notation by either the Office of State Revenue or an authorised registered self-assessor.

All transfers to the State are exempt from lodgement fees. (see the current Land Title Regulation).

Recording the State on Title

An interest transferred to the State will be recorded in a register as:

- The State of Queensland followed by the name of the department representing the State in brackets; or
- The State of Queensland followed by the name of the department representing the State in brackets and a reference to the relevant Act under which the department administers the interest.

'The State of Queensland (represented by [name of department])' or 'The State of Queensland (represented by [name of department] — [name of Act])'. This information should be provided in the transfer or other form.

An example of the State recorded on an ATS title is as follows:

REGISTERED OWNER
THE STATE OF QUEENSLAND
(REPRESENTED BY DEPARTMENT OF HEALTH)

For information about dealing with or disposing of an interest held by the State see [60-1040].

Transfer of a Lease

[1-2480]

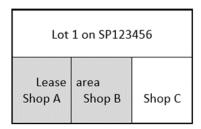
General

An assignment of lease may be registered by lodging a Form 1 – Transfer

The whole of the leased area for the residue of the term must be transferred.

A lessee cannot transfer an interest in only part of the leased area to another. Refer to examples 1 and 2 below for a more detailed explanation.

Example 1



- Lease 712345678 is registered over the area of Shop A and Shop B contained within Lot 1 on SP123456.
- Any transfer of an interest in Lease 712345678 cannot be for only part of the leased area (e.g. Shop A only) any transfer must be for the entire leased area (Shops A and B).

Example 2



- Lease 782258258 is registered over an area that straddles Lots 1 and 2 on SP123456 on Title Reference 11223078.
- Any transfer of an interest in Lease 782258258 cannot be for only part of the leased area (e.g. the area contained within Lot 1 on SP123456 only) any transfer must be for the entire leased area.

1-29

The following options are available where there is a desire to only deal with part of the leased area of a registered lease:

- A lessee may sub-lease part of the leased area to another (e.g. in example 1 a sub-lease of Shop A); or
- A lessee may surrender the relevant part of the leased area followed by a new lease for the surrendered area (e.g. in example 1 a partial surrender of Lease 712345678 so far as relates to Shop A followed by a new lease for Shop A).

While it is a requirement that any transfer must be for the whole of the leased area; because of the nature of a lease the Registrar will not enquire as to whether all of the lots in the registered lease are included in a lodged transfer of a lease.

Even though the lessor and lessee may covenant that no transfer of the lease can be made without the consent of the lessor, the Registrar is not obliged to and will not examine the covenants in the lease.

A transfer of a lease must have a duty notation and lodgement fees are applicable. A transfer of a lease other than one under the *South Bank Corporation Act 1989* does not attract any additional fees in respect of the consideration.

²If the term of a lease is to expire on the death of the lessee, the lessor must consent to any transfer of the lease, as the term of the lease will be affected by the transfer.

A transfer of a lease executed after the initial term of the lease has expired cannot be registered unless the term is first extended by a Form 13 – Amendment of Lease. This will allow the transfer to proceed. Without it the document should be fully withdrawn. Alternatively, a new lease may be lodged to evidence the exercise of the option and a transfer of the new lease lodged.

²A transfer of lease may be capable of registration even if lodged after the initial term has expired. For further information see [7-2190].

A Form 25 – Foreign Ownership Information will be required where the new lessee is a foreign person (foreign individual, foreign corporation or trustee of a foreign trust) as defined in the *Foreign Ownership of Land Register Act 1988* (and the *Duties Act 2001*) and the term of the lease exceeds 25 years (inclusive of further term/s available under any option/s).

A transfer of a lease is completed as set out in [1-2000] to [1-2090] with the following variations:

Item 1 Interest being transferred

The lease number must be specified, for example:

Lease No. [number]

Item 6 Transfer/Execution

Delete the second, third and fourth sentences set out in Item 6 of the Form 1 – Transfer.

1, 2Transfer of Lease of Freehold

Prior to the *Land Title Act 1994*, the lessee's instrument of title was his/her registered copy of the lease and any dealings with the lessee's interest (e.g. transfers, mortgages, etc.) were registered on presentation of a copy of the lease alone. These transactions were marked on an

Updated: <u>31 May21 June</u> 2021 1-30

original registered lease held in the register and not on the indefeasible title to the lot. It is prudent to search both the indefeasible title and the registered original lease if it was registered before the commencement of the Land Title Act, for any notations of dealings in respect of a lease.

^{2, 3}Transfer of Lease of Water Allocation

A consent where given by the lessor in order to register a transfer of a lease of a water allocation, may be only given by the deposit of a Form 18 – General Consent.

^{1, 3}Transfer of a Sublease of a State Lease

A transfer of a Sublease of a State Lease is subject to the same requirements as a transfer of a State Lease, being chief executive approval to the transfer, and any additional documentation or requirements mentioned in the chief executive approval, e.g. declarations, a rental clearance certificate and a copy of the contract of sale. The written approval and additional documentation is not required where an exemption has been recorded pursuant to s. 322AB of the *Land Act* 1994.

1,3Transfer of a Trustee Lease

Section 58 of the *Land Act 1994* allows for the transfer of a trustee lease if it is accompanied by the written approval of the chief executive and the trustee. A Form 18 – General Consent is the appropriate form for the written approval. The chief executive's approval is not required if the trustee has a written authority under section 64 of the Land Act or the lease is a trustee lease (State or statutory body) (section 58(2) of the Land Act). Where the Minister has dispensed with the need to obtain the Minister's or chief executive's approval under section 64(1) of the Land Act a copy of the written authority must be deposited.

Transfer of Mortgage

[1-2490]

A transfer of mortgage may occur where a mortgagee elects to transfer its interest in the mortgage to another mortgagee. Given the nature of a mortgage, when a transfer of mortgage is lodged the Registrar will not enquire as to whether all the mortgage lots or interests are included in the transfer. The transfer is completed as set out in [1-2000] to [1-2090] with the following variations:

Item 1 Interest being transferred

Mortgage No. [number]

More than one mortgage may be included in a transfer of mortgage, provided the parties are the same. However, a lodgement fee is payable for each mortgage being transferred.

Item 4 Consideration

If the consideration is monetary, it must be expressed in Australian currency, but does not attract an additional fee.

Item 6 Transfer/Execution

Delete the second, third and fourth sentences set out in Item 6 of the Form 1 – Transfer.

A transfer of a mortgage must have a duty notation and lodgement fees are applicable.

Confirmation of Identity of Mortgagor by Mortgage Transferee

[1-2495]

Section 11B of the *Land Title Act 1994* and s. 288B of the *Land Act 1994* place an onus on **all** mortgage transferees to confirm the identity of mortgagors prior to lodging a transfer of mortgage for registration.

For any transfer of mortgage lodged for registration, a mortgage transferee must first verify the identity of the mortgagor in the same way an original mortgagee is required to identify a mortgagor under the practice guidelines for s. 11A of the Land Title Act and s. 288A of the Land Act. A mortgage transferee also has the same record keeping obligations as an original mortgagee. Relevant practice guidelines are set out in Part 2 – Mortgage (National Mortgage Form), esp. [2-2005].

Alternatively, if the original mortgagee has complied with s. 11A of the Land Title Act or s. 288A of the Land Act and transfers to the mortgage transferee copies of identification documents or the record kept under s. 11A(4) of the Land Title Act or s. 288A(4) of the Land Act regarding the steps taken to identify the mortgagor, this satisfies the practice guidelines for confirmation of identity under ss. 11B(2) and (3) of the Land Title Act or ss. 288B(2) and (3) of the Land Act.

Section 94 of the *Property Law Act 1974*

[1-2500]

Another way in which a mortgage may be transferred is in accordance with s. 94(1) of the Property Law Act. This enables a mortgagor to require the mortgagee, instead of discharging the mortgage, to transfer the mortgage to any third person that the mortgagor directs. A Form 1 – Transfer is the applicable form and the consideration should be worded along the lines of 'in consideration of a request by the mortgagor made under s. 94(1) of the Property Law Act 1974'.

[1-2510] deleted

¹Transfer by a Local Government under Chapter 4 Part 12 Division 3 of the Local Government Regulation 2012

[1-2520]

A transfer of a lot, or a lease under the *Land Act 1994* by a local government is completed as set out in [1-2000] to [1-2090] with the following variations:

Item 3 Transferor

The words 'pursuant to Chapter 4 Part 12 Division 3 of the Local Government Regulation 2012' must follow the name of the local government. For example:

'[name of the local government] pursuant to Chapter 4 Part 12 Division 3 of the Local Government Regulation 2012'.

Item 4 Consideration

Insert the amount paid.

Alternatively, the following may be adopted:

Item 3 Transferor

State the name of the local government.

Item 4 Consideration

Insert the amount paid and refer to the authorising statutory provision. For example:

'[amount paid] and pursuant to Chapter 4 Part 12 Division 3 of the Local Government Regulation 2012'.

Lodgement fees are payable and a duty notation is required.

²If there is only one indefeasible title for the lot or lots being transferred, no new indefeasible title will be created. However, if the lot or lots being transferred are owned by tenants in common with separate titles, or do not constitute all lots in an existing indefeasible title, a new indefeasible title must be requested and applicable fees paid.

Where the land is taken to have been sold at auction to the local government (s. 143(4) of the Local Government Regulation 2012), an application by the local government to be recorded as registered owner of the land, or holder of the lease under the Land Act can be made. See [14-2410].

See also [61-3210] and [61-3220].

Transfer under Writ or Warrant of Execution

[1-2530]

A transfer under a writ or a warrant of execution is completed as set out in [1-2000] to [1-2090] with the variation that the writ of execution number must be inserted, for example:

Item 3 Transferor

Sheriff exercising power of sale under Writ of Execution No [number].

or

The Sheriff or other officer of the applicable court.

A transfer under a writ of execution occurs where a writ of execution has been registered and the enforcement debtor has not satisfied the debt. The Sheriff, Registrar or other authorised officer of the court may then sell the lot or interest.

These transfers must be made under a registered writ of execution, and must be executed under the seal of the court and the designation of the signatory shown. They require a duty notation and lodgement fees are payable.

If the interest being sold is the interest of a joint tenant, the joint tenancy is severed and a tenancy in common is created. ²However, a separate indefeasible title is not created unless it is required as evidenced by payment of the relevant fee by the transferee.

The transfer is registered subject to registered encumbrances, liens and interests notified on the register.

²In the case of freehold land and water allocations the transfer is also registered subject to all equitable mortgages and liens notified by any caveat lodged prior to registration of the writ of execution (s. 120(2) of the *Land Title Act 1994*).

If a lot or an interest sold by the Sheriff is subject to a mortgage and the purchaser pays out the mortgagee, the correct order of lodgement is:

(1) the transfer under the writ of execution (subject to the mortgage); and

(2) the Form 3 – Release of Mortgage.

^{1,2}However, a lot that is subject to a mortgage pursuant to the *Defence Service Homes Act* 1918 (Cth) may not be sold in satisfaction of an unsecured judgement debt without the approval of the Secretary of the Department of Veterans' Affairs (s. 45A of the Defence Service Homes Act (Cth)). The approval of the Secretary of the Department of Veterans' Affairs must be deposited with the Form 1 – Transfer executed by an authorised Court Officer.

Priorities [1-2540]

A writ of execution has a currency of six months from lodgement and binds the lot or lease under the *Land Act 1994* when executed and put into force (s. 117(b) of the Land Title Act and s. 387(b) of the Land Act). This six month binding period can be extended by an order of the court and must be notified to the Registrar by way of a Form 14 – General Request (s. 117(b) of the Land Title Act) and s. 387(b) of the Land Act.

A registered writ of execution binds purchasers, lessees, mortgagees and creditors of the lot or lease under the Land Act if the writ is executed (i.e. the lot or lease under the Land Act is seized and sold by the appropriate court officer) during the binding period of six months from its lodgement or any extension allowed by the court and notified to the Registrar.

Any instrument or document other than those by purchasers, mortgagees, lessees and creditors that are lodged after the writ and during the binding period of six months from lodgement and any extended time allowed by the court and notified to the Registrar may be registered.

If a lot or lease under the Land Act is sold by a court officer under a registered writ or warrant, the authorised officer is empowered to execute a transfer to the purchaser in Form 1 under the seal of the court, provided the official designation is shown adjacent to the officer's signature.

If a transfer to a purchaser from the court is lodged subsequent to a transfer by the debtor in the above circumstances, registration in the name of the purchaser from the court will proceed.

The binding effect of a writ that is not executed (i.e. the lot or lease under the Land Act is not seized and sold by the appropriate court officer) during the binding period ceases immediately on expiration of the six months or extended period. Any person, including purchasers, lessees, mortgagees and equitable mortgagees may request the cancellation of the writ in a Form 14 – Request to Cancel a Writ or Warrant of Execution, provided evidence that the writ was not executed is deposited. The evidence may be a certificate of search issued by the relevant court registry stating that the writ was not executed. This applies even if the writ is again lodged on the day after the binding period expired (*Hoy v AAA Home Loans Pty Ltd* [1985] VR 281).

A transfer executed and lodged by the Sheriff after the expiration of the six month binding period will be registered if there is no competing instrument or document, on the assumption that the time was extended. No further investigation will be made, as failure to notify the Registrar does not invalidate the transfer.

²A sale by a Sheriff of land registered under the Torrens System is not invalid merely because it takes place before the writ of execution was entered in the register (*Ex parte Bank of Australasia; Re Registrar General and Master of Titles* [1865] 1 QSCR 126).

If a transfer of a lot or lease under the Land Act from the enforcement debtor is lodged but unregistered at the date of lodgement of the writ of execution, the transfer is entitled to registration. The writ of execution will be requisitioned to be withdrawn as the enforcement debtor no longer has an interest capable of being transferred under the writ of execution.

A writ of execution must not be registered if it is lodged after:

Updated: <u>31 May21 June</u> 2021 1-34

- (a) 12 months from the date of issue of the writ of execution by the court; or
- (b) 12 months and any extension of the period allowed by the court and established by production of the court order.

^{1, 2}Transfer of Crown Reservation

[1-2550]

Transfers of crown reservations fall into two categories:

- (1) Land which at the time of vesting in, or acquisition by, the Commonwealth of Australia by compulsory process was not subject to the *Land Title Act 1994*. In this situation:
 - (a) Where a transfer of the fee simple is to the State of Queensland from the Commonwealth, it is effected by a surrender and Form 1 Transfer of the whole of the estate or interest of the Commonwealth. There is no need for a further transfer of the reservations. Such a transfer is not liable to transfer duty or lodgement fees.
 - (b) Where such land is transferred to a person or corporation, a Form 1 Transfer of the fee simple to the transferee is required in which the reservations are reserved to the Commonwealth. These would be recited after the operative clause (in Item 4) and would entail the use of a Form 20 Enlarged Panel for this purpose. In Item 4 would then appear 'See Annexure A', and the Form 20 would be identified as that annexure. At some later date these reservations would be transferred to the State by a Form 14 General Request. No transfer duty is payable on this request.
- (2) Land which at the time of vesting in, or acquisition by, the Commonwealth of Australia by compulsory process, was subject to the Land Title Act and is being transferred:
 - (a) To the State of Queensland in fee simple. This requires a Form 1 Transfer followed by an Indenture, lodged with a Form 14 General Request, between the Commonwealth and the State in which the Commonwealth transfers those reservations to the State. Note that the reservations are not recited in the transfer as in the example in 1(b) above. No transfer duty is payable.
 - (b) To a person or corporation. This is achieved through a Form 1 Transfer. The reservations are reserved to the Commonwealth by the use of a Form 20 Enlarged Panel, followed by an Indenture, lodged with a Form 14 General Request, between the Commonwealth and the State whereby the reservations are transferred to the State.

[1-2560] deleted

²Transfer to a Local Government as trustee – s. 116 of the *Trusts Act* 1973

Any transfer in favour of a local government for a public, charitable, recreation or other leisuretime purpose must be in trust.

The transfer is effected by a Form 1 – Transfer, accompanied by a Form 24 – Property Information (Transfer).

The completion of the Form 1 – Transfer requires the following information:

- an appropriate consideration that reflects the circumstances must appear in Item 4 (¹however, the consideration must make no reference to a condition of approval of a plan of subdivision);
- the local government as trustee must be shown in Item 5;
- the local government as transferee must execute in Item 6;
- a schedule of trusts in an original Form 20 Trust Details Form may be incorporated in the Transfer (see [51-4100]);
- where there is a trust document, either the trust document or an original Form 20 Trust Details Form (see [51-2040, [51-2043] and [51-4100]).

^{1,2}A transfer of a lot that appears to be an access restriction strip on a plan of subdivision approved under the *Integrated Planning Act 1997* or the *Sustainable Planning Act 2009* or the *Planning Act 2016* requires the lodgement of a statutory declaration by the registered owner to the effect that the transfer of the lot to the local government as trustee for access restriction purposes was not a condition of the relevant development approval and that the consideration shown in the transfer is a negotiated purchase price (s. 3.5.32 and Chapter 5 Part 5 of the Integrated Planning Act or s. 347 of the Sustainable Planning Act or s. 66 of the Planning Act). To clarify, the consideration must not refer to an access restriction strip.

If the land is affected by a mortgage or lease, documentation should be lodged to precede the Form 1 – Transfer to remove them to the extent they relate to the parcel of land in the transfer.

¹However, land transferred to a local government as trustee may be subject to easements, and these need not be surrendered.

A duty notation and lodgement fees are applicable.

^{1, 2}Transfer to a Local Government other than as trustee – s. 117 of the *Trusts Act 1973*

If a lot is transferred to a local government as sole transferee other than as trustee, s. 117 of the Trusts Act requires the transferor/s to provide a statutory declaration that the land is not being transferred to the local government as sole trustee.

The Registrar will not register any plan of subdivision if it is apparent that the local government has included a transfer of land as a condition to its approval of the plan.

In addition to the general practice requirements that apply to a Form 1 – Transfer, please note the following specific practice requirements that apply to a Transfer to a local government other than as trustee:

- Item 4 Consideration this item must be expanded to include the true details of the consideration. The consideration must not be expressed as 'a condition of approval for subdivision' or 'an approved condition on the plan';
- evidence to be deposited with Transfer a Form 20 Declaration made under the *Oaths Acts 1867* stating that the land is not being transferred to the local government as sole trustee from:
 - when there is only **one** transferor:
 - the transferor; or

- if the declaration cannot be provided because of the death or incapacity of the transferor the delegate of the transferee;
- when there are **two or more** transferors:
 - each transferor; or
 - if a declaration cannot be provided because of the death or incapacity of any of the transferors:
 - each other transferor that is available and competent; or
 - if no other transferor is available and competent to make the declaration the delegate of the transferee; and
- a Form 24 Property Information (Transfer) must accompany the Transfer.

If the lot is to be public use land, the following procedure must be followed:

- (a) the subject lot must be identified by describing the nature of the use (i.e., 'park') on the face of the plan (see [21-2280]); and
- (b) the Form 1 Transfer must be withdrawn.

Lodgement fees are payable and a duty notation is required.

^{1, 2}Transfer of a Lot Outside the Scheme to the Body Corporate for Additional Common Property in a Community Titles Scheme

[1-2590]

When a lot outside of a Community Titles Scheme is to be added to the Community Titles Scheme and then converted to common property for that scheme the following documents may be required to be lodged for registration in the order listed:

- (a) a transfer of the lot to the body corporate;
- (b) a new CMS to bring the lot into the scheme;
- (c) a survey plan, signed by the body corporate, converting the lot into common property;
- (d) a new CMS incorporating the additional common property.

Alternatively, it is acceptable to achieve this outcome by only lodging one new CMS for registration. In this instance Item 6 of the Request (Form 14) to accompany the new CMS must include a detailed explanation of addition of the subject lot to the scheme and its subsequent conversion to additional common property for the scheme. (See [45-2540] for additional information).

^{1, 2}Transfer of the whole of a Lot Within the Scheme to the Body Corporate for Additional Common Property in a Community Titles Scheme

[1-2600]

If a lot in a scheme is to become additional common property of the scheme the following documents may be required to be lodged for registration in the order listed:

(a) a transfer of the lot to the body corporate;

- (b) a survey plan, signed by the body corporate, converting the lot into common property;
- (c) a new CMS incorporating the additional common property. (See [45-2540] for additional information).

1, 2 Transfer of part of the Common Property in a Subsidiary Scheme to a Higher Scheme in a Layered Arrangement [1-2610]

If additional common property is to be created for a higher scheme from the common property of a subsidiary scheme the following documents are required to be lodged for registration in the order listed:

- (a) a survey plan subdividing the area of common property of the subsidiary scheme that is to become common property of the principal scheme into a lot;
- (b) a transfer of the subject lot to the body corporate for the principal scheme. A certificate under the relevant Regulation Module is also required from the body corporate for the subsidiary scheme;
- (c) a new CMS for the subsidiary scheme excising the lot from the subsidiary scheme;
- (d) a new CMS for the principal scheme adding the lot to the principal scheme;
- (e) a survey plan, signed by the body corporate for the principal scheme, converting the lot into common property;
- (f) a new CMS for the principal scheme incorporating the lot as additional common property.

Alternatively, it is acceptable to achieve this outcome by one new CMS for the principal scheme together with the plans and transfer and new CMS for the subsidiary scheme. In these instances Item 6 of the Request (Form 14) to accompany the new CMS for the principal scheme must include a detailed explanation of adding the subject lot to the scheme and its conversion into additional common property.

1, 2 Transfer of a Lot Created from Common Property in a Community Titles Scheme [1-2620]

If additional lot/s are to be created from common property in a community titles scheme and transferred from the Body Corporate to new owner/s the following documents are to be lodged for registration in the order listed:

- (a) a survey plan, signed by the body corporate, subdividing the common property and defining the new lot/s;
- (b) a transfer from the body corporate to the intended owner(s) of the lot/s. A certificate under the relevant Regulation Module is also required;
- (c) a new CMS for the scheme.

In addition, a statement, under the Body Corporate seal, is required confirming that the provisions of s. 96 of the *Body Corporate and Community Management Act 1997* have not been contravened.

Updated: <u>31 May21 June</u> 2021 1-38

^{1, 2}Transfer of a Lot in a Subsidiary Scheme for Common Property of a Higher Scheme in a Layered Arrangement [1-2630]

If a lot in a subsidiary scheme is to become additional common property for the principal scheme in a layered arrangement the following documents are required to be lodged in the order listed:

- (a) a transfer of the subject lot to the body corporate for the principal scheme;
- (b) a new CMS for the subsidiary scheme excising the lot from the subsidiary scheme;
- (c) a new CMS for the principal scheme adding the lot to the principal scheme;
- (d) a survey plan, signed by the body corporate for the principal scheme, converting the lot into common property;
- (e) a new CMS for the principal scheme incorporating the lot as additional common property.

Alternatively, it is acceptable to achieve this outcome by one new CMS for the principal scheme together with the plan and transfer and new CMS for the subsidiary scheme. In these instances Item 6 of the Request (Form 14) to accompany the new CMS for the principal scheme must include a detailed explanation of the inclusion of the subject lot into the scheme and its subsequent conversion into additional common property.

Forms

General Guide to Completion of Forms

[1-4000]

For general requirements for completion of forms see part 59 – Forms.

Land Title Act 1994, Land Act 1994 and Water Act 2000

Dealing Number

Duty Imprint



OFFICE USE ONLY

Privacy Statement

Collection of information from this form is authorised by legislation and is used to maintain publicly searchable records. For more information see the Department's website.

Print one-sided only

Interest being transferred (if shares show as a fraction) Lodger (Name, address, E-mail & phone number) Lodger Code FEE SIMPLE SMYTHE & CO. SOLICITORS 490 **45 ADELAIDE STREET** BRISBANE QLD 4000 Note: A Form 24 - Property Information (Transfer) must be attached to this Form where interest being transferred is "fee simple" (Land Title Act 1994), "State mail@smytheco.com.au (07) 3227 9850 leasehold" (Land Act 1994) or "Water Allocation" (Water Act 2000) Lot on Plan Description **Title Reference** LOT 16 ON RP99999 12345678

3. Transferor

JOHN ANTHONY SMITH and PATRICIA MARY SMITH

4. Consideration

\$400,000.00

5. Transferee Given names Surname/Company name and number (include tenancy if more than one)
TERENCE JAMES BROWN AS JOINT TENANTS
MAUREEN BROWN

6. Transfer/Execution The Transferor transfers to the Transferee the estate and interest described in item 1 for the consideration and in the case of monetary consideration acknowledges receipt thereof. The Transferor declares that the information contained in items 3 to 6 on the attached Form 24 is true and correct. The Transferee states the information contained in items 1, 2, 4 to 6(h) on the attached Form 24 is true and correct. Where a solicitor signs on behalf of the Transferee the information in items 1, 2, 4 to 6(h) on the Form 24 is based on information supplied by the Transferee.

NOTE: Witnessing officer must be aware of their obligations under section 162 of the Land Title Act 1994.

Separate executions are required for each transferor and transferee. Signatories are to provide to the witness, evidence that they are the person entitled to sign the instrument (including proof of identity).

N I South **NELLIE ISABELLA SOUTH** J A Smith JUSTICE OF THE PEACE (QUALIFIED) #23456..... 15/10/2017 Witnessing Officer (signature, full name & qualification) **Execution Date Transferor's Signature** N I South **NELLIE ISABELLA SOUTH** P M Smith JUSTICE OF THE PEACE (QUALIFIED) #23456..... 15/10/2017 Witnessing Officer (signature, full name & qualification) **Execution Date Transferor's Signature** I M Law IAN MAURICE LAW 11/11/2017 Witnessing Officer (signature, full name & qualification) **Execution Date** Transferee's or Solicitor's Signature Witnessing Officer (signature, full name & qualification) **Execution Date** Transferee's or Solicitor's Signature

(Witnessing officer must be in accordance with Schedule 1 of the Land Title Act 1994 eg Legal Practitioner, JP, C Dec)

*Note: A Solicitor is required to print full name if signing on behalf of the Transferee and no witness is required in this instance

Guide to Completion of Form 1

[1-4010]

See [1-2000] ff for a full guide to the completion of Form 1.

eConveyancing

[1-5000]

Electronic Conveyancing and Electronic Conveyancing Document [1-5010]

Electronic Conveyancing (or eConveyancing) is the term used to refer to the electronic preparation, lodgement, processing and registration of instruments and other documents (Electronic Conveyancing Documents) for the purposes of the *Land Title Act 1994*, *Land Act 1994* and other titling legislation. It is an alternative to the traditional 'paper based' conveyancing system which involves the manual completion, execution and lodgement of paper forms either at a Titles Registry lodgement office, by post or through eLodgement.

An Electronic Conveyancing Document is a document under the Electronic Conveyancing National Law (Queensland) (the ECNL) that is lodged electronically through an Electronic Lodgment Network (see s. 14B of the *Land Title Act 1994* and s. 7 of the ECNL).

For more information, refer to Part 62 – eConveyancing.

The terms Electronic Conveyancing and eConveyancing are used interchangeably in this Part and throughout the Land Title Practice Manual.

Scope Restrictions

[1-5100]

Refer to the <u>Titles Registry Electronic Conveyancing web page</u> for the list of transactions currently available through eConveyancing.

Prescribed Requirements – Form 1 (electronic)

[1-5200]

Under the Participation Rules (Queensland) a Prescribed Requirement is a published requirement of the Registrar that Subscribers to an Electronic Lodgment Network are required to comply with.

Currently there are no Prescribed Requirements for a Form 1 (electronic).

Attachments – Form 1 (electronic)

[1-5300]

An attachment cannot be included with a Form 1 (electronic) unless:

- it is in the circumstances detailed in this section (e.g. a Transfer to more than 4 trustees of the same trust); and
- the attachment only includes the stated evidence required in those circumstances (e.g. evidence that the trust is a charitable trust or evidence of a written certificate from the Minister approving the larger number of trustees).

Attachments must be uploaded in portable document format (PDF). For information regarding uploading attachments, refer to the relevant Electronic Lodgment Network Operator.

Transfer to trustee – Form 20 – Trust Details Form (electronic) not an attachment

If one or more of the transferees will be recorded as a trustee, a Form 20 – Trust Details Form (electronic) must be completed for each trust (see Part 51 esp. [51-5000]).

The Form 20 – Trust Details Form (electronic) is not an attachment. It cannot be provided as an attachment or as a separate dealing.

The Subscriber will enter the information required for the Form 20 – Trust Details Form (electronic) in the relevant fields within the Electronic Lodgment Network Operator interface and the rendered form will be included as part of the Form 1 (electronic) dealing (see page 3 of Electronic Form Example 2 in [1-5620]).

Note: the Form 20 – Trust Details Form (electronic) does not form part of the freehold land register (s. 110(4) of the *Land Title Act 1994*).

^{1, 2}Transfer to a Local Government other than as trustee

[1-5310]

If a lot is transferred to a local government as sole transferee other than as trustee, s. 117 of the *Trusts Act 1973* requires the transferor/s to provide a statutory declaration that the land is not being transferred to the local government as sole trustee.

An attachment to a Form 1 (electronic) is required where a lot is being transferred to a local government as sole transferree other than as trustee.

The attachment must provide:

- a scanned copy of a Form 20 Declaration made under the *Oaths Acts 1867* stating that the land is not being transferred to the local government as sole trustee from:
 - when there is only **one** transferor:
 - the transferor; or
 - if the declaration cannot be provided because of the death or incapacity of the transferor the delegate of the transferee;
 - when there are **two or more** transferors:
 - each transferor; or
 - if a declaration cannot be provided because of the death or incapacity of any of the transferors:
 - each other transferor that is available and competent; or
 - if no other transferor is available and competent to make the declaration the delegate of the transferee.

Transfer to more than 4 Trustees

[1-5320]

The number of trustees of a trust cannot exceed four unless the trust is for a charitable purpose or a written certificate from the Minister approving a larger number of trustees has been given (s. 11 of the *Trusts Act 1973*).

An attachment to a Form 1 (electronic) is required where there are more than four trustee transferees that will be recorded as trustees of the same trust. The attachment must provide:

- evidence that the trust is a charitable trust; or
- evidence that a written certificate from the Minister approving the larger number of trustees has been given.

Execution and Certification

[1-5400]

Document are contained in the Participation Rules (Queensland).

The requirements for digitally signing and making certifications for an Electronic Conveyancing

Electronic Form [1-5600]

Approved Electronic Form

[1-5610]

An instrument of transfer that is an Electronic Conveyancing Document (an eConveyancing transfer) must be lodged through an Electronic Lodgment Network and be in the form approved by the Registrar under the Electronic Conveyancing National Law (Queensland). The eConveyancing transfer must be digitally signed by or for the transferee/s and transferor/s as required by the approved form and Participation Rules.

A representation of the electronic form approved by the Registrar under s. 7 of the Electronic Conveyancing National Law (Queensland) is shown on the following page.

Updated: 31 May21 June 2021 1–43

TRANSFER				
		Lodger Details:		
Privacy Statement Collection of information from this form is authorised the Department's website.	by legislation and is used to	maintain publicly searchable records. For more information see		
Duty Assessment Information: In accordan	nce with Duties Act 2001	, endorsed by the self assessor.		
Transaction Number: Duty Exempt:	Client Number: UTI Amount:	Duty Amount: Date:		
1. Interest being transferred				
2. Lot on Plan Description		Title Reference		
3. Transferor				
4. Consideration				
5. Transferee				
6. Transfer/Execution and Attestation				
		cribed in item 1 for the consideration and in the case of		
I certify that:				
Signed by:				
For On behalf of				
Dated:				
I certify that:				
Signed by:				
For On behalf of				
Dated:				

Electronic Form Examples

[1-5620]

Updated: 31 May21 June 2021 1 – 45

QUEENSLAND TITLES REGISTRY
Land Title Act 1994, Land Act 1994 and Water Act 2000

FORM 1 (electronic) Version 2 Page 1 of 2

TRANSFER

812345678

PX 200

07/01/2021 09:01:13

Lodger Details:

SMYTHE & CO. SOLICITORS 45 ADELAIDE STREET BRISBANE QLD 4000

Privacy Statement

Collection of information from this form is authorised by legislation and is used to maintain publicly searchable records. For more information see the Department's website.

Duty Assessment Information: In accordance with Duties Act 2001, endorsed by the self assessor.

 Transaction Number:
 612345621
 Client Number:
 3502152
 Duty Amount:
 \$26,000.00

 Duty Exempt:
 No
 UTI Amount:
 \$0.00
 Date:
 07/01/2021

1. Interest being transferred

Fee Simple

2. Lot on Plan Description Title Reference

LOT 16 ON RP99999 12345678

3. Transferor

JOHN ANTHONY SMITH PATRICIA MARY SMITH

4. Consideration

\$400,000.00

5. Transferee

TERENCE JAMES BROWN
MAUREEN BROWN

Joint Tenants

6. Transfer/Execution and Attestation

The Transferor transfers to the Transferee the estate and interest described in item 1 for the consideration and in the case of monetary consideration acknowledges receipt thereof.

I certify that:

- 1. The Certifier has taken reasonable steps to ensure that this Registry Instrument or Document is correct and compliant with relevant legislation and any Prescribed Requirement.
- 2. The Certifier has retained the evidence supporting this Registry Instrument or Document.
- The Certifier holds a properly completed Client Authorisation for the Conveyancing Transaction including this Registry Instrument or Document.
- 4. The Certifier has taken reasonable steps to verify the identity of the transferor or his, her or its administrator or attorney.

Signed by:

James Woodhouse
For WOODHOUSE LAWYERS
On behalf of
JOHN ANTHONY SMITH
PATRICIA MARY SMITH

Dated: 07/01/2021

I certify that:

- 1. The Certifier has taken reasonable steps to ensure that this Registry Instrument or Document is correct and compliant with relevant legislation and any Prescribed Requirement.
- 2. The Certifier has retained the evidence supporting this Registry Instrument or Document.
- 3. The Certifier holds a properly completed Client Authorisation for the Conveyancing Transaction including this Registry Instrument or Document.
- 4. The Certifier has taken reasonable steps to verify the identity of the transferee or his, her or its administrator or attorney.

Signed by:

lan Maurice Law
For LAWHOUSE
On behalf of
TERENCE JAMES BROWN
MAUREEN BROWN

Dated: 07/01/2021



Electronic Form Example 2 – Transfer to corporation as trustee (with Form 20 – Trust Details Form (electronic))

QUEENSLAND TITLES REGISTRY Land Title Act 1994, Land Act 1994 and Water Act 2000 FORM 1 (electronic) Version 2 Page 1 of 3

TRANSFER

812345679

SY 235

08/01/2021 09:01:13

Lodger Details:

SMYTHE & CO. SOLICITORS 45 ADELAIDE STREET BRISBANE QLD 4000

Privacy Statement

Collection of information from this form is authorised by legislation and is used to maintain publicly searchable records. For more information see the Department's website.

Duty Assessment Information: In accordance with Duties Act 2001, endorsed by the self assessor.

 Transaction Number:
 612345621
 Client Number:
 3502152
 Duty Amount:
 \$26,000.00

 Duty Exempt:
 No
 UTI Amount:
 \$0.00
 Date:
 07/01/2021

1. Interest being transferred

Fee Simple

2. Lot on Plan Description Title Reference

LOT 16 ON RP99999 12345678

3. Transferor

ABC PTY LTD ACN 987 654 321

4. Consideration

\$400,000.00

5. Transferee

BIG CITY DEVELOPER PTY LTD ACN 654 987 123

As Trustee

6. Transfer/Execution and Attestation

The Transferor transfers to the Transferee the estate and interest described in item 1 for the consideration and in the case of monetary consideration acknowledges receipt thereof.

I certify that:

- 1. The Certifier has taken reasonable steps to ensure that this Registry Instrument or Document is correct and compliant with relevant legislation and any Prescribed Requirement.
- 2. The Certifier has retained the evidence supporting this Registry Instrument or Document.
- 3. The Certifier holds a properly completed Client Authorisation for the Conveyancing Transaction including this Registry Instrument or Document.
- 4. The Certifier has taken reasonable steps to verify the identity of the transferor or his, her or its administrator or attorney.

Signed by:

James Woodhouse For WOODHOUSE LAWYERS On behalf of ABC PTY LTD

Dated: 08/01/2021

I certify that:

- The Certifier has taken reasonable steps to ensure that this Registry Instrument or Document is correct and compliant with relevant legislation and any Prescribed Requirement.
- 2. The Certifier has retained the evidence supporting this Registry Instrument or Document.
- 3. The Certifier holds a properly completed Client Authorisation for the Conveyancing Transaction including this Registry Instrument or Document.
- 4. The Certifier has taken reasonable steps to verify the identity of the transferee or his, her or its administrator or attorney.

Signed by:

lan Maurice Law For LAWHOUSE On behalf of

BIG CITY DEVELOPER PTY LTD AS TRUSTEE

Dated: 08/01/2021



TRUST DETAILS FORM

1. Authority for the Trust

Trust Document

2. Schedule of Trust Details

N/A

3. Name of Trust

Big City Development Trust

4. Date of Creation of Trust

05/01/2021

5. Beneficiaries

Defined in clause 4 of the Trust Deed dated 5 January 2021

6. Trustees

BIG CITY DEVELOPER PTY LTD ACN 654 987 123

I certify that:

- 1. The Certifier has taken reasonable steps to ensure that this Registry Instrument or Document is correct and compliant with relevant legislation and any Prescribed Requirement.
- The Certifier has retained the evidence supporting this Registry Instrument or Document.
- 3. The Certifier holds a properly completed Client Authorisation for the Conveyancing Transaction including this Registry Instrument or Document.
- 4. The Certifier has taken reasonable steps to verify the identity of the transferee or his, her or its administrator or attorney.

Signed by:

Ian Maurice Law For LAWHOUSE On behalf of

BIG CITY DEVELOPER PTY LTD AS TRUSTEE

Dated: 08/01/2021

NOTE: a transfer to one or more transferees that will be recorded as a trustee will require the completion of a Form 20 – Trust Details Form (electronic) for each trust. Each Form 20 – Trust Details Form (electronic) will be included as part of the Form 1 (electronic) dealing when it is lodged (see Part 51 esp. [51-5000]).

Electronic Form Notes for Completion

[1-5700]

Refer to the table below for notes for the completion of a Form 1 (electronic).

Item	Notes			
Item 5	Transferee name and capacity			
	For a transferee recorded in Item 5 there are Name data finame/s of an individual or the name (and ACN/ARBN if a Tenancy/ Capacity data field (the tenancy or capacity of the state of the tenancy or capacity	applicable) of an organisation) and a		
	5. Transferee			
	TERENCE JAMES BROWN MAUREEN BROWN	Joint Tenants		
	Name data fields	Tenancy/Capacity data field		
	5. Transferee			
	BIG CITY DEVELOPER PTY LTD ACN 654 987 123	As Trustee		
	Name data fields	Tenancy/Capacity data field		
	Only the name of the Transferee can be inserted in the Name data fields.			
	It is not permissible to include other words or symbols that transferee in the Name data fields (e.g. the capacity of a transferee evidence or using a symbol like "." for the family only has a given name*).	ransferee, a reference to previously		
	Where a transferee will be recorded as holding the interes this must be recorded by selecting the relevant capacity for displayed in the Tenancy/Capacity data field. A Form 20 will need to be completed for a trustee transferee (see Partrust will be provided in that form.	or the transferee which will be (electronic) – Trust Details Form		
	<u>Transferee recorded as Trustee – Form 20 – Trust Details</u>	Form (electronic) not an attachment		
	If one or more of the transferees will be recorded as a trus Details Form (electronic) must be completed for each trus [51-5000]).			
	The Form 20 – Trust Details Form (electronic) is not an a provided as an attachment or as a separate dealing.	ttachment. It cannot be		
	The Subscriber will enter the information required for the Details Form (electronic) in the relevant fields within the Network Operator interface and the rendered form will be the Form 1 (electronic) dealing (see page 3 of Electronic I [1-5620]).	Electronic Lodgment included as part of		

^{*} **Note:** it is not currently possible to lodge an eConveyancing transfer to a transferee that does not have both a given name and a surname.

[1-6000] deleted

[1-7010] to [1-7050] deleted

Fees [1-8000]

Fees payable to the Titles Registry are subject to an annual review. Refer to the Titles Fee Calculator available online or see [60-8000].the current:

- 1,2 Land Title Regulation;
- 1,3Land Regulation; and
- 2,3 Water Regulation.

Cross References and Further Reading

[1-9000]

Part 2 – Mortgage (National Mortgage Form)

Part 5, 5A, 6 – Transmission Applications

Part 12 – Request to Register Writ or Warrant of Execution

Part 45 – Community Title Schemes

Part 51 – Trusts

Part 48 State Land

Part 49 – Water Allocations

Part 62 – eConveyancing

Duncan and Vann, Property Law and Practice, Law Book Co Ltd (loose-leaf service)

Queensland Conveyancing Law and Practice, CCH Australia Ltd (loose-leaf service)

Croft, C, 'Rights and Obligations of Mortgagees in Possession' (1992) 66/122 Law Institute Journal pp 76-78

Notes in text [1-9050]

Note¹ – This numbered section, paragraph or statement does not apply to water allocations.

Note² – This numbered section, paragraph or statement does not apply to State land.

Note³ – This numbered section, paragraph or statement does not apply to freehold land.

Part 2 – Mortgage (National Mortgage Form)

Table of Contents

General Law	
Mortgage	[2-0000]
Mortgagor	[2-0010]
Mortgagee	[2-0020]
Capacity of Mortgagor	
Individual	[2-0030]
Corporation	[2-0040]
Trustee	[2-0050]
Tenant in Common	[2-0060]
Joint Tenant	[2-0070]
Capacity of Mortgagee	
Individual	[2-0080]
Corporation	[2-0090]
Trustee	[2-0100]
Personal Representative	[2-0110]
Joint Account and Tenants in Common	[2-0120]
Creation of Subsequent Mortgages	
Consent of Prior Mortgagee	• •
² Equitable Mortgage	
² Mortgage of Lease of Freehold Land or Water Allocation	• •
^{1, 3} Mortgage of a State Lease	
^{1, 3} Mortgage of a Trustee Lease of a Reserve	• •
^{1,3} Mortgage of a Deed of Grant in Trust	
1, 3Tenures under the Land Act 1994 that must not be Mortgaged	
¹ Conversion of State Land to Freehold Land	
Default	
Power of Sale	
Legislation.	[2-1000]
 ^{2,3}Application of the Land Title Act 1994 to the Water Act 2000 ^{4,3}Reference to the Chief Executive in the Land Act 1994 Reference to the registrar of 	f titles in the
• •	
^{4,-3} Reference to the Chief Executive in the Land Act 1994 Reference to the registrar of Land Title Act 1994 and Land Act 1994 and reference to the registrar of water allocation Water Act 2000	ons in the
^{4,-3} Reference to the Chief Executive in the Land Act 1994 Reference to the registrar of Land Title Act 1994 and Land Act 1994 and reference to the registrar of water allocation Water Act 2000 Practice	ons in the [2-2000]
^{1,3} Reference to the Chief Executive in the Land Act 1994 Reference to the registrar of Land Title Act 1994 and Land Act 1994 and reference to the registrar of water allocation Water Act 2000 Practice Requirements of Mortgage	ons in the [2-2000]
^{1,3} Reference to the Chief Executive in the Land Act 1994 Reference to the registrar of Land Title Act 1994 and Land Act 1994 and reference to the registrar of water allocation Water Act 2000 Practice Requirements of Mortgage	ons in the [2-2000]
***Reference to the Chief Executive in the Land Act 1994 Reference to the registrar of Land Title Act 1994 and Land Act 1994 and reference to the registrar of water allocation Water Act 2000 Practice Requirements of Mortgage	ons in the [2-2000][2-2005]
*** Reference to the Chief Executive in the Land Act 1994 Reference to the registrar of Land Title Act 1994 and Land Act 1994 and reference to the registrar of water allocating Water Act 2000 Practice Requirements of Mortgage	[2-2000] [2-2005] [2-2010]
**************************************	[2-2000] [2-2005] [2-2010] [2-2020] [2-2030]
**************************************	[2-2000] [2-2005] [2-2010] [2-2020] [2-2030]
**************************************	[2-2000] [2-2005] [2-2010] [2-2020] [2-2030] [2-2040]
#-3Reference to the Chief Executive in the Land Act 1994 Reference to the registrar of Land Title Act 1994 and Land Act 1994 and reference to the registrar of water allocatic Water Act 2000 Practice Requirements of Mortgage	[2-2000] [2-2005] [2-2010] [2-2020] [2-2030] [2-2040] [2-2050] [2-2060]
#-3Reference to the Chief Executive in the Land Act 1994 Reference to the registrar of Land Title Act 1994 and Land Act 1994 and reference to the registrar of water allocatic Water Act 2000 Practice Requirements of Mortgage Confirmation of Identity of Mortgagor by Mortgagee Prudent lending practice – further checks Record keeping – approved form Interest being Mortgaged Description of Debt or Liability Consideration Rate of Interest Repayment of Debt Covenants Amendment of Mortgage and Priority	[2-2000] [2-2005] [2-2010] [2-2020] [2-2030] [2-2040] [2-2050] [2-2060] [2-2070]
#-3Reference to the Chief Executive in the Land Act 1994 Reference to the registrar of Land Title Act 1994 and Land Act 1994 and reference to the registrar of water allocatic Water Act 2000 Practice Requirements of Mortgage Confirmation of Identity of Mortgagor by Mortgagee Prudent lending practice – further checks Record keeping – approved form Interest being Mortgaged Description of Debt or Liability Consideration Rate of Interest Repayment of Debt Covenants Amendment of Mortgage and Priority 2Collateral Mortgages	[2-2000] [2-2005] [2-2010] [2-2020] [2-2030] [2-2040] [2-2050] [2-2060] [2-2070] [2-2080]
**************************************	[2-2000] [2-2005] [2-2010] [2-2020] [2-2030] [2-2040] [2-2050] [2-2060] [2-2070] [2-2080] [2-2090]
**************************************	[2-2000] [2-2005] [2-2010] [2-2020] [2-2030] [2-2040] [2-2050] [2-2060] [2-2070] [2-2080] [2-2080] [2-2090]
**************************************	[2-2000] [2-2005] [2-2010] [2-2020] [2-2030] [2-2040] [2-2050] [2-2060] [2-2070] [2-2080] [2-2090] [2-2100] [2-2110]
**************************************	[2-2000] [2-2005] [2-2010] [2-2020] [2-2030] [2-2040] [2-2050] [2-2060] [2-2070] [2-2080] [2-2090] [2-2100] [2-2110] [2-2120]
**************************************	[2-2000] [2-2005] [2-2010] [2-2020] [2-2020] [2-2030] [2-2040] [2-2050] [2-2060] [2-2070] [2-2080] [2-2090] [2-2100] [2-2110] [2-2120] [2-2120]
**************************************	[2-2000] [2-2005] [2-2005] [2-2010] [2-2020] [2-2030] [2-2040] [2-2050] [2-2060] [2-2070] [2-2080] [2-2080] [2-2100] [2-2110] [2-2110] [2-2120] [2-2120] [2-2130] [2-2140]
**************************************	[2-2000] [2-2005] [2-2005] [2-2010] [2-2020] [2-2030] [2-2040] [2-2050] [2-2060] [2-2070] [2-2080] [2-2090] [2-2100] [2-2110] [2-2120] [2-2120] [2-2130] [2-2140] [2-2150]
4-3 Reference to the Chief Executive in the Land Act 1994 Reference to the registrar of Land Title Act 1994 and Land Act 1994 and reference to the registrar of water allocating Water Act 2000 Practice Requirements of Mortgage Confirmation of Identity of Mortgagor by Mortgagee Prudent lending practice – further checks Record keeping – approved form Interest being Mortgaged Description of Debt or Liability Consideration Rate of Interest Repayment of Debt Covenants Amendment of Mortgage and Priority 2 Collateral Mortgages Power of Sale 2 Foreclosure 1-2 Power of Sale by Defence Service Homes Corporation Lease by Mortgage in Possession Receiver Appointed by a Mortgagee 2 Merger of Mortgage Mortgage Duty The Bank Integration Act 1991 (Cth)	[2-2000] [2-2005] [2-2005] [2-2010] [2-2020] [2-2030] [2-2040] [2-2050] [2-2060] [2-2070] [2-2080] [2-2090] [2-2100] [2-2110] [2-2120] [2-2120] [2-2130] [2-2140] [2-2150]
**************************************	[2-2000] [2-2005] [2-2010] [2-2020] [2-2020] [2-2030] [2-2040] [2-2050] [2-2060] [2-2070] [2-2080] [2-2090] [2-2100] [2-2110] [2-2120] [2-2130] [2-2140] [2-2150] [2-2150]
1-3 Reference to the Chief Executive in the Land Act 1994 Reference to the registrar of Land Title Act 1994 and Land Act 1994 and reference to the registrar of water allocating Water Act 2000 Practice Requirements of Mortgage	[2-2000] [2-2005] [2-2010] [2-2020] [2-2020] [2-2030] [2-2040] [2-2050] [2-2060] [2-2070] [2-2080] [2-2090] [2-2100] [2-2110] [2-2120] [2-2130] [2-2140] [2-2150] [2-2150]

Lodger Details Panel	[2-4020]
Jurisdiction Panel	[2-4030]
Estate and/or interest being mortgaged Panel	
Land Title Reference/Part Land Affected?/Land Description Panel	
1, 2Freehold Land Description	
^{2, 3} Water Allocation Description	
1, 3State Tenure Description	
Mortgagor Panel	[2-4060]
Individual Mortgagor	-
Organisation Mortgagor	
Mortgagee Panel	[2-4070]
Individual Mortgagee	-
Organisation Mortgagee	
Completion of the Tenancy (inc. share) Field for multiple Mortgagees	[2-4075]
Declared Trustees	
Joint Tenants	
Tenants in Common	
Mixed Tenancies (Joint Tenants inter-se holding as Tenants in Common with other mortga	igees)
Operative words and Terms and Conditions of this Mortgage Panel	
Using a Standard Terms Document	
Using a Standard Terms Document without amendment or other description of the debt or liability	
Using a Standard Terms Document with amendments or with an additional description of to debt or liability	he
Not using a Standard Terms Document	
Mortgagor and Mortgagee executions Panel	[2-4090]
Execution under a registered Power of Attorney	
Example – Execution carried out by a named attorney under a registered power of attorney	y
Example – Execution carried out by an attorney with a position/role defined in a registered power of attorney	
Example – Execution for an Individual carried out by the Individual	
Example – Execution by a legal practitioner on behalf of a mortgagee	
Example – Execution by Organisation (Australian Company) executed (without seal) by a dir and secretary in accordance with s. 127 of the <i>Corporations Act 2001</i> (Cth)*	rector
eConveyancing	[2-5000]
Electronic Conveyancing and Electronic Conveyancing Document	[2-5010]
Scope Restrictions	[2-5100]
Prescribed Requirements – Mortgage Form (electronic)	[2-5200]
No Prescribed Requirements for 'same terms mortgage'	
Attachments – Mortgage Form (electronic)	[2-5300]
Terms and Conditions	
Execution and Certification	[2-5400]
Electronic Form	[2-5600]
Approved Electronic Form	[2-5610]
Electronic Form Examples	[2-5620]
Electronic Form Notes for Completion	[2-5700]
⁻ ees	[2-8000]
Cross References	[2-9000]
Notes in text	[2-9050]

Part 2 – Mortgage (National Mortgage Form)

General Law

Mortgage [2-0000]

A lot or an interest may be mortgaged by registering a mortgage for the lot or interest (s. 72(1) of the *Land Title Act 1994*). ²However, a mortgage is not an interest that can be mortgaged (s. 72(2) of the Land Title Act).

A mortgage under the Land Title Act, Land Act 1994 and Water Act 2000 does not operate to transfer the lot or interest to the mortgagee, but rather the mortgagee acquires a charge over the lot or interest which is coupled with certain powers, e.g. the powers of foreclosure and sale on default by the mortgagor.

²Section 4 of the Land Title Act defines a mortgage to include 'a charge on a lot or an interest in a lot for securing money or money's worth'.

The National Mortgage Form is the appropriate form for registration of a mortgage, however there is a transition period until 2 March 2018 during which mortgages can be executed using the Form 2 – Mortgage.

 2,3 A notice recorded under s. 73(1)(c) of the Water Act is taken to be a mortgage under the Land Title Act. It is recorded on the water allocation title as a mortgage under s. 73(1)(c) of the Water Act. Form – W2F147 Notice of Consent to Encumber a Water Allocation is the appropriate form for a notice under s. 73(1)(c) of the Water Act (see part 49, esp ¶[49-2060]).

Mortgagor [2-0010]

The mortgagor is the person who executes the mortgage, charging their interest in the lot or State tenure in favour of the mortgagee, and who undertakes to perform certain obligations.

A person cannot mortgage to themselves alone.

Mortgagee [2-0020]

The mortgagee is the person who accepts the mortgage over the mortgagor's lot or interest as security for certain obligations.

Capacity of Mortgagor

Individual [2-0030]

A mortgagor must be a person capable of accepting legal responsibility for the execution of the mortgage. Therefore, generally minors or people who lack legal capacity cannot be mortgagors.

Corporation [2-0040]

A company incorporated under the *Corporations Act 2001* (Cth) (or its predecessors) has the same capacity as a natural person, including the power to borrow money and give mortgages (s. 124(1) of the Corporations Act). This is subject to any specific exclusion of these powers in the company's constitution (see part 50 – Corporations and Companies).

Updated: <u>31 May21 June</u> 2021 2–1

2-2

Trustee [2-0050]

If a registered owner or holder of an interest is recorded as trustee on title, the <u>Capacity Field</u> of the <u>Mortgagor Panel</u> of the NMF must specify that the mortgagor is holding the interest in a trustee capacity, for example:

Mortgagor	
Name	ABC CORPORATION PTY LTD
ACN	123123123
Capacity	TRUSTEE

Tenant in Common [2-0060]

A tenant in common can execute a mortgage over their undivided part or share in the lot or interest in favour of the other tenant/s in common or any other person.

Joint Tenant [2-0070]

A mortgage by a joint tenant over their interest is registrable without severing the joint tenancy. However, it would appear that upon the death of a mortgagor who is a natural person, such a mortgage is cancelled.

Capacity of Mortgagee

Individual [2-0080]

A minor or a person who lacks legal capacity cannot be a mortgagee.

Corporation [2-0090]

A company incorporated under the *Corporations Act 2001* (Cth) has the same capacity as a natural person, including the power to borrow money and give mortgages (s. 124 of the Corporations Act). This is subject to any specific exclusion of these powers in the company's constitution (see part 50 – Corporations and Companies).

Trustee [2-0100]

Where the mortgagee is a trustee, the Registrar will not make any enquires about the authority of the trustee to enter into the mortgage, as s. 21 of the *Trusts Act 1973* allows a trustee to invest trust funds in any form of investment unless expressly forbidden by the instrument creating the trust.

Under s. 28(1)(b) of the *Land Title Act 1994* or s. 278(a) of the *Land Act 1994* the particulars necessary to identify every interest registered in a register must be recorded in that register.

If a Mortgagee is to be recorded as registered proprietor in a trustee capacity, the <u>Capacity Field</u> of the <u>Mortgagee Panel</u> of the NMF must specify that the mortgagee is holding the interest in a trustee capacity.

Example for a single organisation trustee:

Mortgagee		
Name	BRAVO HOLDINGS LIMITED	
ACN	321321321	
Capacity	TRUSTEE	

Updated: 31 May21 June 2021

Example for multiple individual trustees of the same trust:

Mortgagee		
Given Name(s)	JOHN	
Family Name	CITIZEN	
Capacity	TRUSTEE	
Given Name(s)	MARY	
Family Name	CITIZEN	
Capacity	TRUSTEE	

Where the <u>Mortgagee Panel</u> is only completed with trustee mortgagees and the <u>Tenancy (inc. share) Fields</u> are left blank or omitted (as above), the Registrar will record the mortgagees as trustees of the same trust.

If multiple mortgagees are holding their interests on trust for different trusts the words "TENANTS IN COMMON" and the share fraction (as numerator/denominator) must be added to the Tenancy (inc. share) Field for each mortgagee. The total shares must add to 1.

Example of two organisation mortgagees holding their interests on trust for different trusts as tenants in common:

Mortgagee		
Name	ALPHA HOLDINGS PTY LTD	
ACN	123123123	
Capacity	TRUSTEE	
Tenancy (inc. share)	TENANTS IN COMMON 1/2	
Name	BRAVO HOLDINGS LIMITED	
ACN	321321321	
Capacity	TRUSTEE	
Tenancy (inc. share)	TENANTS IN COMMON 1/2	

There is no longer a requirement to provide details of the trust instrument when lodging a mortgage to a trustee mortgagee (e.g. by depositing a certified copy of the trust deed or referring to a previous dealing where the trust deed was deposited).

For the specific requirements in relation to the transfer of a mortgage interest to a trustee mortgagee using a Form 1 - Transfer - see Part 1, esp $\P[1-2390]$.

Where a mortgagee holds as trustee and wishes to appoint a new trustee, this should be done by using a Form 1 - Transfer (see part 1, esp [1-2400] to [1-2430]).

Personal Representative

[2-0110]

Where a personal representative advances money from a deceased estate and wishes to register a mortgage over the property, the following applies:

- a personal representative who is a mortgagee will only be recorded on title as a trustee;
- The <u>Capacity Field</u> of the <u>Mortgagee Panel</u> of the NMF for the relevant mortgagee must be completed as 'TRUSTEE', and NOT as 'PERSONAL REPRESENTATIVE' nor as 'EXECUTOR OF THE WILL OF....'
- the following must be deposited with the mortgage:

- a declaration by the personal representative stating that all executorial duties have been completed; and
- either:
 - the original will (it will be returned to the lodger after registration in this case); or
 - a copy of a grant of representation (or a reseal in Queensland).

For information about deposit of supporting documentation see paragraph ¶[60-1030].

Joint Account and Tenants in Common

[2-0120]

There may be multiple mortgagees who may hold an interest jointly or severally. A corporation and a natural person, two corporations and a natural person, or any such combination may take a mortgage as tenants in common or on joint account (s. 34(1) of the *Property Law Act 1974*).

The tenancy and shares (if tenants in common), in which the mortgagees hold the interests must be set out in the <u>Tenancy (inc. share) Field</u> of the <u>Mortgagee Panel</u> of the National Mortgage Form (NMF). For example:

Mortgagee		
Given Name(s)	JOHN	
Family Name	CITIZEN	
Tenancy (inc. share)	JOINT TENANTS INTER-SE 3/5	
Given Name(s)	JOAN	
Family Name	CITIZEN	
Name	BIG BANK LIMITED	
ACN	986384755	
Australian Credit Licence	659726	
Tenancy (inc. share)	TENANTS IN COMMON 2/5	

An NMF that fails to state a tenancy (where it is required) will be requisitioned, requiring the <u>Tenancy (inc. share) Field</u> of the <u>Mortgagee Panel</u> to be completed.

Whilst it is usual for the shares of the money advanced by each mortgagee to be shown, in mortgages where the amount of money advanced may be a fluctuating amount not definable at the time of execution of the mortgage, it is permissible for this item to show 'Not Applicable'. A letter by the mortgagees or their solicitor confirming that the shares are fluctuating and not definable at the time of execution is required to be deposited. It is the responsibility of the remaining mortgagees, on the death (or dissolution, if a corporation) of one of the mortgagees to provide evidence of the share of the deceased or dissolved mortgagee.

Mortgagees who are tenants in common may create a joint tenancy by way of transfer. Similarly, mortgagees who are joint tenants may become tenants in common by way of transfer.

Creation of Subsequent Mortgages

¶[2-0130] deleted

Consent of Prior Mortgagee

[2-0140]

Under s. 80(4) of the *Property Law Act 1974*, a subsequent mortgage may be created without the consent of a prior mortgagee, notwithstanding any provision in the prior mortgage to the contrary.

However, when a mortgage is registered in favour of the Queensland Housing Commission and was executed prior to the commencement of the *Housing Act 2003* (1 January 2004), consent by the Queensland Housing Commission to a subsequent mortgage is required (cl. 21(1)(a) of the Schedule to the *State Housing Act 1945*). The consent should be in a Form 18 – General Consent.

²Equitable Mortgage

[2-0150]

¹Prior to 1 October 2019 the former section 75(1) of the *Land Title Act 1994* provided that an equitable mortgage could be created by depositing the Certificate of Title with the mortgagee.

The Land Title Act governs the right of an equitable mortgagee to lodge a lapsing caveat (s. 122(2) of the Land Title Act) (see part 11 – Caveat).

²Mortgage of Lease of Freehold Land or Water Allocation

[2-0160]

A lessee can mortgage an interest in a lease as security for certain obligations. A mortgage of a registered lease is created in the same manner as a mortgage of another interest (s. 72 of the *Land Title Act 1994*).

The lessor's consent to a mortgage of a lease is not required for registration.

Section 121(1) of the *Property Law Act 1974* provides that the lessor's consent cannot be unreasonably withheld.

A mortgage of a lease may be capable of registration even if it is lodged after the initial term of the lease has expired. For further information see ¶[7-2190].

^{1, 3}Mortgage of a State Lease

[2-0170]

Under the provisions of s. 340 of the *Land Act 1994*, a State lease or sublease may be mortgaged by registering a mortgage.

^{1, 3}Mortgage of a Trustee Lease of a Reserve

[2-0180]

The written approval of the chief executive by way of a Form 18 – General Consent must be deposited (s. 58(1) of the *Land Act 1994*). The approval of the chief executive is not required if the trustee has a written authority under s. 64 of the Land Act or the lease is a trustee lease granted by the State or Statutory body (s. 58(2) of the Land Act).

^{1, 3}Mortgage of a Deed of Grant in Trust

[2-0190]

A deed of grant in trust, issued before the commencement of the *Land Act 1994*, may be mortgaged by the trustee. A deed of grant in trust issued after the commencement of this Act may be mortgaged by the trustee if the deed of grant in trust was issued because of a surrender under s. 358 of the Land Act, and the deed being surrendered was issued under s. 493 of the

Updated: <u>31 May21 June</u> 2021 2–5

Land Act. The written approval (by way of letter or a Form 18 – General Consent) of the Minister is required to be deposited with the mortgage.

^{1, 3}Tenures under the *Land Act 1994* that must not be Mortgaged

[2-0200]

A mortgage must not be registered over the following tenures:

- (a) a road licence or an occupational licence (no provision under the Land Act);
- (b) a reserve, by the trustee (prohibited by s. 67(1) of the Land Act); or
- (c) a permit to occupy (prohibited by s. 177(6) of the Land Act).

¹Conversion of State Land to Freehold Land

[2-0210]

A lessee of a State lease may, depending on the type of lease, apply to have the land freeholded. If approved, a deed of grant issues and an indefeasible title is created. If there is a mortgage over the State lease, the mortgage continues to apply to the deed of grant (s. 331(1) of the *Land Act* 1994).

Default [2-0220]

²A mortgagee will usually have certain rights under its mortgage in the event of default by the mortgagor. In addition to the other powers exercisable by the mortgagee, s. 78(1) of the *Land Title Act 1994* provides that a mortgagee is to have the powers and liabilities of a mortgagee under Part 7 of the *Property Law Act 1974*. Section 78(2) of the Land Title Act provides that the mortgagee also has the following remedies in the event of default by the mortgagor:

- to enter into possession of the property subject to the mortgage;
- to receive the rents and profits from the property (if any); and
- to commence proceedings in a court of competent jurisdiction to obtain possession, an order of foreclosure or an order for the sale of the property.

Power of Sale [2-0230]

If the mortgagor defaults in the performance of its obligations (e.g. by failing to pay the principal and/or interest), the mortgagee will be entitled to sell the lot or interest to recover its debt. This right is usually set out in the mortgage instrument, but it is also a right implied by s. 83(1)(a) of the *Property Law Act 1974*.

2–6

^{1,3}The mortgagee of a lease is entitled to sell the interest if the lessee defaults under a mortgage, and the mortgagee has entered into possession of the mortgaged interest, or is exercising a power of sale under the mortgage (s. 345 of the *Land Act 1994*).

^{1, 3}If the trustee of a deed of grant in trust defaults under the mortgage, the mortgagee is entitled to sell the interest if they have complied with s. 68 of the Land Act.

²The mortgagee cannot exercise the power of sale until it has first served a notice advising the mortgagor of any default under the mortgage and allowing the mortgagor 30 days to remedy the default (s. 84 of the Property Law Act). The notice of default may be in Form 4 of the forms approved under s. 350 of the Property Law Act.

²The Land Title Act 1994 ensures that the mortgagee exercising a power of sale is able to sell free from any liability in respect of subsequent mortgages and equitable mortgagee's caveats.

Therefore, it is not necessary to obtain releases of subsequent mortgages or equitable mortgagee's caveats (ss. 79 and 124(2)(c) of the Land Title Act).

^{1,3}The *Land Act 1994* ensures that the mortgagee exercising a power of sale is able to sell free from any liability in respect of subsequent mortgages. Therefore, it is not necessary to obtain releases of subsequent mortgages (s. 350 of the Land Act).

Legislation [2-1000]

^{2,3}Application of the Land Title Act 1994 to the Water Act 2000

<u>Under the provisions of the Water Act, an interest or dealing may be registered in a way mentioned in the Land Title Act, subject to some exceptions.</u>

A relevant interest or dealing may be registered in a way mentioned in the Land Title Act:

- (a) as if a reference to the freehold land register is a reference to the water allocations register; and
- (b) as if a reference to freehold land or land is a reference to a water allocation; and
- (c) as if a reference to a lot is a reference to a water allocation; and
- (d) with any other necessary changes.

^{2, 3}Application of the Land Title Act 1994 to the Water Act 2000

Under the provisions of the Water Act, the Land Title Act applies to the registration of an interest or dealings for a water allocation on the water allocations register subject to some exceptions.

A relevant interest or dealing may be registered in a way mentioned in the Land Title Act and the Registrar of Water Allocations may exercise a power or perform an obligation of the Registrar of Titles under the Land Title Act:

- (a) as if a reference to the Registrar of Titles were a reference to the Registrar of Water Allocations; and
- (b) as if a reference to the freehold land register were a reference to the water allocations register; and
- (c) as if a reference to freehold land or land were a reference to a water allocation; and
- (d) as if a reference to a lot were a reference to a water allocation; and
- (e) with any other necessary changes.

^{1,3}Reference to the Chief Executive in the Land Act 1994

The functions of the Chief Executive under the Land Act relating to the keeping of registers are carried out by the Registrar of Titles under delegation given under s. 393 of that Act.

Updated: <u>31 May21 June</u> 2021 2–7

Reference to the registrar of titles in the Land Title Act 1994 and Land Act 1994 and reference to the registrar of water allocations in the Water Act 2000

Refer to [0-8100] and [0-8200] and [0-8300].

Practice

Requirements of Mortgage

[2-2000]

²Pursuant to s. 73 of the *Land Title Act 1994*, a mortgage must be validly executed and include a description of the lot or interest to be mortgaged and the debt or liability secured by the mortgage.

- ^{1, 3}Pursuant to s. 288 of the Land Act, a mortgage of a lease or sublease must be signed by:
- (a) the mortgagor; and
- (b) the mortgagee or by a lawyer authorised by the mortgagee.

Confirmation of Identity of Mortgagor by Mortgagee

[2-2005]

Section 11A of the *Land Title Act 1994* and s. 288A of the *Land Act 1994* place an onus on **ALL** mortgagees to adopt appropriate *due diligence* practices prior to lodging any mortgage for registration. The provisions under s. 11A of the Land Title Act and s. 288A of the Land Act apply to **ALL** mortgages lodged for registration in Queensland, whether or not the mortgagee has any other business relationship with the mortgagor.

A mortgagee intending to take a mortgage over freehold land, a water allocation or an interest in a State tenure as security for a debt or liability, must, prior to lodging a mortgage for registration, take 'reasonable steps' to ensure that the person who executed the mortgage as mortgagor is identical with the person who is, or who is about to become, the registered owner of the lot or holder of the interest being mortgaged.

Under s. 11A(3) of the Land Title Act and s. 288A(3) of the Land Act, a mortgagee takes 'reasonable steps' if they comply with the practices included in this Manual.

One way in which a mortgagee will take 'reasonable steps' is if they identify the person who is the mortgagor under the instrument (**Person Being Identified**) using the Verification of Identity Standard outlined in Part 61 [61-2700] and ensure the Person Being Identified is identical with the person who is, or who is about to become, the registered owner of the lot or holder of the interest being mortgaged.

Accordingly for the purposes of complying with s. 11A(2) of the Land Title Act and s. 288A(2) of the Land Act a mortgagee can either:

- (a) identify the person who is the mortgagor under the instrument (**Person Being Identified**) using the Verification of Identity Standard outlined in Part 61 [61-2700] and ensure the Person Being Identified is identical with the person who is, or who is about to become, the registered owner of the lot or holder of the interest being mortgaged.
- (b) ensure that the person who is the mortgagor under the instrument is identical with the person who is, or who is about to become, the registered owner of the lot or holder of the interest being mortgaged, in some other way that constitutes the taking of reasonable steps.

Prudent lending practice - further checks

It is considered that in most cases, compliance with the Verification of Identity Standard would satisfy the 'reasonable steps' requirement under s. 11A(2) of the *Land Title Act 1994* or s. 288A(2) of the *Land Act 1994* provided that, from the steps taken, a prudent lender would be satisfied that the person who is the mortgagor under the instrument is, or is about to become, the registered owner or holder of the interest to be mortgaged.

However, it is important to note that mere mechanical compliance with the Verification of Identity Standard, without attention to detail, is not sufficient. Accordingly, paragraph 9 of the Verification of Identity standard requires a mortgagee to undertake further steps to verify the identity of the Person Being Identified where they ought reasonably know that:

- (a) any identity Document produced by the Person Being Identified is not genuine; or
- (b) any photograph on an identity Document produced by the Person Being Identified is not a reasonable likeness of the Person Being Identified; or
- (c) the Person Being Identified does not appear to be the Person to which the identity Document(s) relate;

or it would otherwise be reasonable to do so.

Specific circumstances where it may otherwise be considered reasonable to undertake further steps, may include the following—

- the Person Being Identified, has in any document or record relied on to identify that person, a name that is not exactly the same as the name of the current registered owner or holder of the interest, or transferee on a transfer to be lodged prior to the mortgage; or
- the Person Being Identified appears not to be of the same gender as the current registered owner or holder of the relevant interest, as indicated by the name of the registered owner or holder of the interest or by any other information reasonably available to the mortgagee; or
- the Person Being Identified appears to be younger than the current registered owner or holder of the interest, as indicated by the date that the person became registered on title or by any other information reasonably available to the mortgagee;
- the mortgage is executed under a power of attorney. Where the mortgage is executed under a power of attorney the mortgagee should take reasonable steps to ensure the power of attorney is genuine.

Record keeping - approved form

Under s. 11A(4) of the *Land Title Act 1994* and s. 288A(4) of the *Land Act 1994* a mortgagee must keep the following for 7 years after the instrument is registered:

- in the approved form, a written record of the steps taken under s. 11A(2) of the Land Title Act or s. 288A(2) of the Land Act; or
- (b) originals or copies of the documents and other evidence provided to or otherwise obtained by the mortgagee in complying with s. 11A(2) of the Land Title Act and s. 288A(2) of the Land Act.

The term 'approved form' in s. 11A(4)(a) of the Land Title Act and s. 288A(4)(a) of the Land Act, means a record kept that properly identifies the mortgage transaction and clearly details the steps taken by the mortgagee under s. 11A of the Land Title Act or s. 288A of the Land Act.

The record does not form part of, and must not accompany, an instrument or document lodged for registration.

Section 11A(6) of the Land Title Act and s. 288A(6) of the Land Act authorises the production of the records, which may contain personal information, only when such a request is made by the Registrar. It is anticipated that production of records would be required in, but not limited to, circumstances where the Registrar is investigating a particular allegation or other matter.

Interest being Mortgaged

[2-2010]

A registered owner or holder of different interests may mortgage all those interests in the one mortgage provided the interests are all of a primary nature or all of a secondary nature. See ¶[59-2020] for further information. A natural person or a corporation who are also a trustee may not enter into the same mortgage in both capacities.

Description of Debt or Liability

[2-2020]

A description of the debt or liability secured by a mortgage must be detailed in the <u>Operative</u> words and <u>Terms and Conditions of this Mortgage Panel</u> under the heading <u>Terms and Conditions of this Mortgage</u> using one of the three methods detailed in ¶[2-4080].

The description of the debt or liability may include the following:

Consideration [2-2030]

That is, the amount of money advanced by the mortgagee to the mortgagor. Any amount of money must be shown in Australian currency. The amount of the advance may not be fixed and therefore the consideration may be simply all money that may be provided or secured by the mortgage.

Rate of Interest [2-2040]

The mortgage usually secures payment to the mortgage of interest payable on money secured by the mortgage. The applicable rate of interest can be shown.

Repayment of Debt [2-2050]

The term of the time frame for repayment of the debt can be shown.

Covenants [2-2060]

These are the terms and conditions of the mortgage.

The mortgage may include terms and conditions using a Standard Terms Document in full (without amendment) or in part (with specific clauses deleted and/or substituted by new clauses). Refer to ¶[2-4080] in the guide to completion for instructions.

Some statutes imply certain covenants and obligations into a mortgage transaction. For example, in the *Property Law Act 1974*:

- Section 78 implies in certain cases an obligation on the mortgagor to repay the principal and interest and keep the buildings (if any) in repair.
- Section 83(1)(b) confers a number of powers on the mortgagee, e.g. the power to insure against fire damage, storm and tempest, in which case the premiums paid are a charge on the mortgaged land in addition to the principal sum at the same rate as for interest.

2–10

- Section 80 gives the mortgagor the right to inspect any documents of title or other documents relating to the mortgaged property and the right to have the title documents produced at the relevant office to allow registration of an 'authorised dealing' or to record subsequent mortgages.
- Section 94 gives the mortgagor the right in certain circumstances to have the mortgage transferred to a third person.

Other powers upon default are also implied (see $\P[2-0220]$). These implied powers may be negatived or varied in any mortgage (s. 49(2) of the Property Law Act).

Amendment of Mortgage and Priority

[2-2070]

Section 76 of the *Land Title Act 1994* and s. 343 of the *Land Act 1994* regulate the registration of amendments of mortgage.

Section 77 of the Land Title Act and s. 344 of the Land Act enable the amendment of the priority of registered mortgages by way of a Form 30 – Mortgage Priority.

See part 13 – Amendment of Lease, Easement, Mortgage, Covenant, Profit a Prendre, Building Management Statement or Carbon Abatement Interest or part 30 – Mortgage Priority.

²Collateral Mortgages

[2-2080]

A collateral mortgage is one which is in addition to the original mortgage and is to better secure the debt which the original mortgage secures. This enables the mortgage to fully exercise its rights under the original mortgage.

The Registrar requires a collateral mortgage to be lodged when a plan of survey joins two or more lots together into one lot, and where one or more of the original lots is not covered by an existing mortgage. The collateral mortgage must cover all of the land in the new lot created by the plan. Failure to lodge a collateral mortgage would result in the mortgagee only having a security over part of the new lot thus preventing it from exercising its rights should the mortgagor default.

³In the case of an amalgamation of water allocations it is not possible to lodge a collateral mortgage at the same time as an amalgamation request, as the lot number and title reference will not be known until the amalgamation request is registered.

In view of this, mortgagees have two options:

- (a) ensure that all lots that are to be amalgamated are mortgaged to the same mortgagee prior to the lodgement of the amalgamation request; or
- (b) provide written advice to the Registrar stating that:
 - the mortgagee is aware that the whole of the new lot will not be subject to a mortgage; and
 - there is a need to register a collateral mortgage over the whole of the new lot;
 - the mortgagee intends to lodge a collateral mortgage upon the registration of the amalgamation.

Collateral mortgages are **not** required when the same mortgagee holds separate mortgages over several lots to be amalgamated.

Power of Sale [2-2090]

See Part 1 – Transfer, $\P[1-2340]$ to $\P[1-2375]$.

²Foreclosure [2-2100]

This is the right of the mortgagee on default by the mortgagor to take the land in satisfaction of the debt. For further information see part 14, ¶[14-2310].

^{1, 2}Power of Sale by Defence Service Homes Corporation

[2-2110]

See Part 1 – Transfer, ¶[1-2375].

Lease by Mortgagee in Possession

[2-2120]

See part 7 – Lease, $\P[7-2070]$.

(For receivers and managers see part 50 – Corporations and Companies.)

Receiver Appointed by a Mortgagee

[2-2130]

For information about a receiver of property of a mortgagor appointed under the terms of a registered mortgage see ¶[1-2379], [50-2030] and ¶[61-3070].

²Merger of Mortgage

[2-2140]

Unless the mortgagee asks the Registrar not to, if a mortgagee of a lot becomes the registered owner of that lot, the Registrar must register the mortgagee as registered owner free of the mortgage (ss. 63(2) and (3) of the *Land Title Act 1994*).

The request of a mortgagee in these circumstances may be included in Item 5 of the Form 1 – Transfer by the insertion of the words 'do not cancel Mortgage No [number]'.

Mortgage Duty [2-2150]

A mortgage signed before 1 July 2008 must have a duty notation.

The Bank Integration Act 1991 (Cth)

[2-2160]

This Act has the general effect of amalgamating savings banks with their parent banks.

The Act provides for the vesting of the assets from the savings bank in the parent bank ('the Bank'). The day on which the property vests is the 'succession day'. The Registrar is notified of the succession day by virtue of the certificate issued by an authorised person (ss. 23 and 24 of the Bank Integration Act).

Dealings which are currently registered do not require amendment. However, where the Bank wishes to have the new name entered onto the Register, a Form 14 – Request to Change Name (see part 14, esp ¶[14-2000] and ¶[14-2020]) must be lodged.

Where an amendment of mortgage is lodged, a Form 14 – Request to Change Name must be lodged prior to the amendment. The succession day will vary for each Bank. A certificate issued

under s. 23 of the Bank Integration Act must be provided to the Registrar, by stating the earlier dealing number where the certificate was deposited and may be referred to in subsequent dealings.

Mortgages executed on or after succession day must be under the Bank's new name and executed accordingly.

Dealings associated with the vesting of savings bank assets in the parent bank are exempt from fees.

Where a dealing is to be registered which will involve the mortgagee going off the title, the name of the mortgagee is to include its former name, e.g. 'Big City Bank Limited formerly Big City Savings Bank Limited'.

Forms

Electronic Conveyancing Documents [2-4000] moved to [2-5010] and renamed Electronic Conveyancing and Electronic Conveyancing Document

General Guide to Completion of Forms

[2-4010]

For general requirements for completion of forms see part 59 – Forms.

Webform

The National Mortgage Form webform can be completed online and printed or downloaded as a completed form in portable document format (pdf). The webform cannot be downloaded for local use. However, the data entered via the National Mortgage webform can be saved and reloaded at a later time for completion and printing.

The webform and user guide can be accessed at: http://lrforms.arnecc.gov.au/lrforms/

The panels of the NMF will expand to include any additional <u>Fields</u> and data required. The use of a *Form 20 – Enlarged Panel* or *Form 20 - Schedule* to include <u>Fields</u> or data that can be inserted into the panels of the NMF is only permitted for:

- the <u>Operative words and Terms and Conditions of this Mortgage Panel</u> (using a Form 20 Schedule); and
- the <u>Mortgagor Execution Panel</u> and <u>Mortgagee Execution Panel</u> when a marksman clause (see ¶61-3040]) is required (using a Form 20 Enlarged Panel).

Microsoft Word Template Form

A Microsoft Word Template National Mortgage Form is also available for download from the Titles Registry forms web page at:

 $\frac{https://www.business.qld.gov.au/industries/building-property-development/titles-property-surveying/titles-property/titles-registry-forms$

However, please note that the completion of the NMF in the correct format may require an intermediate knowledge of the use of Microsoft Word. The Titles Registry recommends the use of the Webform as the easiest method of completing the NMF.

A basic guide to completion which includes instructions on how to unprotect the form to make any necessary changes is also available on the Titles Registry forms web page. Further information in relation to the completion of the NMF is also provided below.

Updated: <u>31 May21 June</u> 2021 2–13

The panels of the NMF will expand to include any additional <u>Fields</u> and data required. The use of a *Form 20 – Enlarged Panel* or *Form 20 - Schedule* to include <u>Fields</u> or data that can be inserted into the panels of the NMF is only permitted for:

- the <u>Operative words and Terms and Conditions of this Mortgage Panel</u> (using a Form 20 Schedule); and
- the <u>Mortgagor Execution Panel</u> and <u>Mortgagee Execution Panel</u> when a marksman clause (see ¶[61-3040]) is required (using a Form 20 Enlarged Panel).

Updated: <u>31 May21 June</u> 2021 2–14

Lodger Details

Lodger Code

Name BIG CITY SOLICITORS Address 123 QUEEN ST BRISBANE

Lodger Box 12

Phone (07) 3222 3333

Email mail@bigcitysolicitors.com.au

Reference SMITH:ABC

For Office Use Only

THE BACK OF THIS FORM MUST NOT BE USED

MORTGAGE

Jurisdiction QUEENSLAND

Privacy Collection Statement

The information in this form is collected under statutory authority and used for the purpose of maintaining publicly searchable registers and indexes.

Estate and/or interest being mortgaged

FEE SIMPLE

Land Title Reference Part Land Affected? Land Description

12348019 LOT 1 ON RP 118983

Mortgagor

Given Name(s) ROBERT JOHN

Family Name SMITH

Given Name(s) MARY ANNE

Family Name SMITH

Mortgagee

Name ABC BANK LIMITED

ACN 123456789

The mortgager mortgages the estate and/or interest in land specified in this mortgage to the mortgagee as security for the debt or liability described in the terms and conditions set out or referred to in this mortgage, and covenants with the mortgagee to comply with those terms and conditions.

Terms and Conditions of this Mortgage

(a) Document Reference 709123465

(b) Additional terms and conditions NIL

Reference: SMITH: ABC Page 1 of 2

Mortgagor Execution NOTE: Witnessing officer must be aware of their obligations under section 162 of the Land Title Ac		Executed on behalf of ROBERT JOHN SMITH		
1994	Signer Name	ROBERT JOHN SMITH		
ALFRED HENRY Full Name of Witness PATTERSON	Signature	R J Smith		
	Execution Date	21 / 07 / 2017		
Witness Signature A Patterson	_			
Witness Qualifications SOLICITOR	_			
NOTE: Witnessing officer must be aware of their		of MARY ANNE SMITH		
obligations under section 162 of the Land Title Ac 1994	Signer Name	MARY ANNE SMITH		
ALFRED HENRY	Signature _	M A Smith		
Full Name of Witness PATTERSON	Execution Date	21 / 07 / 2017		
Witness Signature	Execution Date _	2170772017		
Witness Qualifications SOLICITOR				
Mortgagee Execution				
		of ABC BANK LIMITED rney number 712345612		
	Signer Name	EMILY JANE JONES		
	Signer Organisation	ABC BANK LIMITED		
	Signer Role	TIER 2 ATTORNEY		
	Signature	E J Jones		
	Execution Date	28 / 07 / 2017		

Reference: SMITH: ABC Page 2 of 2

Guide to Completion of National Mortgage Form

Lodger Details Panel

[2-4020]

The standard Fields of the Lodger Details Panel are as follows:

odger Details			
Lodger Code			
Name			
Address			
Lodger Box			
Phone			
Email			
Reference			

None of the Fields are individually mandatory, however the combination of details must contain the minimum information necessary for positive identification and contact by mail, electronic mail and telephone.

If the <u>Lodger Code Field</u> is completed, there is no need to complete the <u>Name Field</u>, <u>Address Field</u>, <u>Lodger Box Field</u>, <u>Phone Field</u> or <u>Email Field</u> because this information can be obtained from Titles Registry records using the lodger code.

If the <u>Lodger Code Field</u> is not completed, the following Fields should be completed:

- 1. The Name Field with the name of the lodger;
- 2. The Address Field with the postal address of the lodger;
- 3. The Lodger Box Field with the lodger box reference (if applicable);
- 4. The <u>Phone Field</u> with the telephone number of the lodger;
- 5. The Email Field with the email address of the lodger.

The <u>Reference Field</u> can be completed with the lodger's internal reference for the matter. This data is not required or used by the Titles Registry.

Jurisdiction Panel [2-4030]

The Jurisdiction Field in the Jurisdiction Panel must state QUEENSLAND.

Example:

Jurisdiction QUEENSLAND

Estate and/or interest being mortgaged Panel

[2-4040]

Insert FEE SIMPLE, WATER ALLOCATION, LEASE, or type of State tenure e.g. (STATE LEASE), whichever is applicable. If the mortgage only relates to the interest of one Tenant in Common Registered Owner, that Registered Owner's share fraction share (as numerator/denominator) should be included.

Example: mortgage of an interest in a lease:

Estate and/or interest being mortgaged

LEASE NO. 703303243

Example: mortgage of the fee simple interest of a Tenant in Common who owns a half share:

Estate and/or interest being mortgaged

1/2 FEE SIMPLE

Land Title Reference/Part Land Affected?/Land Description Panel

[2-4050]

The standard <u>Fields</u> of the <u>Land Title Reference/Part Land Affected?/Land Description Panel</u> are as follows:

Land Title Reference Part Land Affected? Land Description

Please note that the panel will expand to include the necessary <u>Fields</u> and data. The use of a *Form 20 – Enlarged Panel* to include <u>Fields</u> and data for this panel is not permitted.

^{1, 2}Freehold Land Description

<u>Land Title Reference Field:</u> complete with the 8 digit Land Title Reference for the lot.

Part Land Affected? Field: insert "Y" if the mortgage relates to only one or some of the lots on an

indefeasible title (Land Title Reference) which has multiple lots,

otherwise leave blank.

<u>Land Description Field:</u> The description should always read 'Lot [no.] on [plan reference]'. Plan

references must contain the appropriate prefix (e.g. 'SP' for a survey plan, 'RP' for a registered plan, 'BUP' for a building units plan, 'GTP' for a group titles plan or the relevant letters for crown plans). The area

of the lot/s is not shown.

Example of a mortgage of 2 titles, each with 2 lots:

Land Title Reference	Part Land Affected?	Land Description
51564528		LOT 51 ON RP 300124
51564528		LOT 54 ON RP 300124
52387245		LOT 3 ON SP 222599
52387245		LOT 4 ON SP 222599

Example of a mortgage of one lot on an indefeasible title which has more than one lot (Part Land Affected):

Land Title Reference	Part Land Affected?	Land Description	
51564528	Υ	LOT 51 ON RP 300124	

^{2, 3}Water Allocation Description

Land Title Reference Field: complete with the 8 digit Land Title Reference for the Water Allocation.

<u>Part Land Affected? Field:</u> This Field is not applicable to Water Allocations and must be left blank.

<u>Land Description Field:</u> A water allocation should be identified as 'Water Allocation',

'Allocation' or 'WA'. All plans referring to water allocations are administrative plans. Administrative plan is abbreviated to AP as the

prefix of the plan identifier.

Example:

Land Title Reference	Part Land Affected?	Land Description
46012345		WA 27 ON AP7900

Updated: 31 May21 June 2021 2–18

^{1, 3}State Tenure Description

<u>Land Title Reference Field:</u> complete with the 8 digit Land Title Reference for the State tenure.

<u>Part Land Affected? Field:</u> insert "Y" if the mortgage relates to only one or some of the lots on an

indefeasible title (Land Title Reference) which has multiple lots,

otherwise leave blank.

<u>Land Description Field:</u> The description of the relevant State tenure should always read 'Lot

[no.] on [plan reference]'. Plan references must contain the appropriate

prefix (e.g. 'CP' for a crown plan).

Example:

Example:

Land Title Reference	Part Land Affected?	Land Description	
40567123		LOT 27 ON CP LIV1234	

Mortgagor Panel [2-4060]

The standard Fields of the Mortgagor Panel are as follows:

Mortgagor	
Given Name(s)	[For an individual]
Family Name	
Capacity	
Name	[For an organisation e.g. a company]
ACN	
ARBN	
Capacity	

Individual Mortgagor

For each mortgagor that is an individual, the following Fields are applicable:

Given Name(s): When combined with the Family Name Field, this must correspond with the name of

the registered owner or holder of the interest as shown on a current title search.

<u>Family Name:</u> When combined with the Given Name(s) Field, this must correspond with the name

of the registered owner or holder of an interest as shown on a current title search.

<u>Capacity:</u> This Field is used to supply the capacity in which the mortgagor holds the land (e.g.

TRUSTEE – see $\P[2-0050]$). If there is no capacity for the mortgagor, this Field can

be left blank or omitted.

Please note that the panel will expand to include the necessary <u>Fields</u> and data. The use of a *Form 20 – Enlarged Panel* to include <u>Fields</u> and data for this panel is not permitted.

Example for 2 individual mortgagors:

Mortgagor	
Given Name(s)	JOHN
Family Name	CITIZEN
Given Name(s)	JOAN
Family Name	CITIZEN

Example for 2 individual mortgagors holding the property as trustees:

Mortgagor	
Given Name(s)	JOHN
Family Name	CITIZEN
Capacity	TRUSTEE
Given Name(s)	JOAN
Family Name	CITIZEN
Capacity	TRUSTEE
Capacity	TRUSTEE

Organisation Mortgagor

For each mortgagor that is an organisation (e.g. a company), the following Fields are applicable:

Name: this Field should contain the full legal name of the organisation and must correspond

with the name of the registered owner or holder of the interest as shown on a current

title search.

ACN If the Mortgagor has an ACN, the 9 digit ACN must be entered. If there is no ACN

this Field can be left blank or omitted.

ARBN: If the Mortgagor has an ARBN, the 9 digit ARBN must be entered. If there is no

ARBN this Field can be left blank or omitted.

<u>Capacity:</u> This Field is used to supply the capacity in which the mortgagor holds the land (e.g.

TRUSTEE – see ¶[2-0050]). If there is no capacity for the mortgagor, this Field can

be left blank or omitted.

Please note that the panel will expand to include the necessary <u>Fields</u> and data. The use of a *Form 20 – Enlarged Panel* to include <u>Fields</u> and data for this panel is not permitted.

Example for a corporate mortgagor:

Mortgagor	
Name	DEF COMPANY LTD
ARBN	987651265

Example for a corporate mortgagor holding the property as trustee:

Mortgagor		
Name	ABC COMPANY PTY LTD	
ACN	986384755	
Capacity	TRUSTEE	

Mortgagee Panel [2-4070]

The standard Fields of the Mortgagee Panel are as follows:

Mortgagee

Given Name(s) [For an individual]

Family Name
Capacity
Tenancy (inc. share)

Name [For an organisation e.g. a company]

ACN

ARBN

Australian Credit Licence
Capacity
Tenancy (inc. share)

Individual Mortgagee

For each mortgagee that is an individual, the following Fields are applicable:

Given Name(s): When combined with the Family Name Field, this must correspond with the full

legal name of the individual.

<u>Family Name:</u> When combined with the Given Name(s) Field, this must correspond with the full

legal name of the individual.

<u>Capacity:</u> This Field is used to supply the capacity in which the mortgagee will hold the

mortgage on title (e.g. TRUSTEE – see ¶[2-0100]). If there is no capacity to be

recorded, this Field can be left blank or omitted.

<u>Tenancy (inc. share):</u> If there is only one mortgagee this Field can be left blank or omitted.

See $\P[2-4075]$ in relation to completion of this Field where there is more than one

mortgagee.

Please note that the panel will expand to include the necessary <u>Fields</u> and data. The use of a *Form 20 – Enlarged Panel* to include <u>Fields</u> and data for this panel is not permitted.

Example for an individual mortgagee:

Mortgagee		
Given Name(s)	JOHN	
Family Name	CITIZEN	

Example for an individual mortgagee holding as trustee:

Mortgagee		
Given Name(s)	JOHN	
Family Name	CITIZEN	
Capacity	TRUSTEE	

Organisation Mortgagee

For each mortgagee that is an organisation (e.g. a company), the following Fields are applicable:

<u>Name:</u> this Field must contain the full legal entity name of the organisation.

ACN If the Mortgagee has an ACN, the 9 digit ACN must be entered. If there is

no ACN this Field can be left blank or omitted. An ABN is not permitted in

this Field.

ARBN: If the Mortgagee has an ARBN, the 9 digit ARBN must be entered. If there

is no ARBN this Field can be left blank or omitted. An ABN is not

permitted in this Field.

Australian Credit Licence: This is an optional Field. If the mortgagee has no Australian Credit Licence

this Field can be left blank or omitted.

<u>Capacity:</u> This Field is used to supply the capacity in which the mortgagee will hold

the mortgage on title (e.g. TRUSTEE – see $\P[2-0100]$). If there is no capacity to be recorded, this Field can be left blank or omitted.

<u>Tenancy (inc. share):</u> If there is only one mortgagee this Field can be left blank or omitted.

See ¶[2-4075] in relation to completion of this Field where there is more

than one mortgagee.

It is not permissible to:

• include an ABN in the <u>ACN Field</u> or <u>ARBN Field</u>; or

• alter the National Mortgage Form in any way to include a <u>Field</u> for the insertion of an ABN for an organisation mortgagee.

Please note that the panel will expand to include the necessary <u>Fields</u> and data. The use of a *Form 20 – Enlarged Panel* to include <u>Fields</u> and data for this panel is not permitted.

Example for an Australian Company Mortgagee:

Name	BIG BANK LIMITED
ACN	986384755

ACN 986384755 Australian Credit Licence 659726

Example for an Australian Company Mortgagee holding as Trustee:

Mortgagee	
-----------	--

Mortgagee

Name BIG INVESTMENT COMPANY LIMITED

 ACN
 886384755

 Capacity
 TRUSTEE

Completion of the Tenancy (inc. share) Field for multiple Mortgagees

[2-4075]

Declared Trustees

Where multiple trustees of the same trust are to be registered on title as the only mortgagees to the mortgage the <u>Tenancy (inc. share) Field</u> must be left blank or omitted for each mortgagee.

Example for multiple individual mortgagees holding the interest as trustees of the same trust:

lortgagee		
Given Name(s)	JOHN	
Family Name	CITIZEN	
Capacity	TRUSTEE	
Given Name(s)	MARY	
Family Name	CITIZEN	
Capacity	TRUSTEE	

Where the <u>Mortgagee Panel</u> is only completed with trustee mortgagees and the <u>Tenancy (inc. share) Fields</u> are left blank or omitted (as above), the Registrar will record the mortgagees as trustees of the same trust.

If a trustee mortgagee holds their interest as tenant in common with another mortgagee that is not a trustee of the same trust, the words "TENANTS IN COMMON" and the share fraction (as numerator/ denominator) must be added to the <u>Tenancy (inc. share) Field</u> for each mortgagee. The total shares must add to 1.

Example of two organisation mortgagees holding their interests on trust for two different trusts as tenants in common:

Mortgagee		
Name	ALPHA HOLDINGS PTY LTD	
ACN	123123123	
Capacity	TRUSTEE	
Tenancy (inc. share)	TENANTS IN COMMON 1/2	
Name	BRAVO HOLDINGS LIMITED	
ACN	321321321	
Capacity	TRUSTEE	
Tenancy (inc. share)	TENANTS IN COMMON 1/2	

Example of an organisation mortgagee holding two separate interests on trust for two different trusts:

Mortgagee		
Name	ALPHA HOLDINGS PTY LTD	
ACN	123123123	
Capacity	TRUSTEE	
Tenancy (inc. share)	TENANTS IN COMMON 1/2	
Name	ALPHA HOLDINGS PTY LTD	
ACN	123123123	
Capacity	TRUSTEE	
Tenancy (inc. share)	TENANTS IN COMMON 1/2	

Joint Tenants

If multiple mortgagees hold as joint tenants, the words "Joint Tenants" should be added to the <u>Tenancy (inc. share) Field</u> for the first joint tenant.

Example of two organisation mortgagees holding as joint tenants:

Nortgagee		
Name	ALPHA BANK LIMITED	
ACN	123123123	
Australian Credit Licence	659800	
Tenancy (inc. share)	JOINT TENANTS	
Name	BRAVO BANK LIMITED	
ACN	321321321	

Example of an individual mortgagee and an organisation mortgagee holding as joint tenants:

Mortgagee		
Given Name(s)	JOHN	
Family Name	CITIZEN	
Tenancy (inc. share)	JOINT TENANTS	
Name	BRAVO BANK LIMITED	
ACN	321321321	

Tenants in Common

Updated: 31 May21 June 2021

If multiple mortgagees hold as tenants in common, every mortgagee must have the words "Tenants in Common" and the share fraction (as numerator/denominator) added to the <u>Tenancy (inc. share) Field</u> for each mortgagee. The total shares must add to 1.

Example of 2 organisation mortgagees holding as tenants in common:

Mortgagee		
Name	ALPHA BANK LIMITED	
ACN	123123123	
Tenancy (inc. share)	TENANTS IN COMMON 1/3	
Name	BRAVO BANK LIMITED	
ACN	321321321	
Tenancy (inc. share)	TENANTS IN COMMON 2/3	

Example of an individual mortgagee and organisation mortgagee holding as tenants in common:

Nortgagee		
Given Name(s)	JOHN	
Family Name	CITIZEN	
Tenancy (inc. share)	TENANTS IN COMMON 2/5	
Name	BRAVO HOLDINGS LIMITED	
ACN	521321321	
Tenancy (inc. share)	TENANTS IN COMMON 3/5	

Mixed Tenancies (Joint Tenants inter-se holding as Tenants in Common with other mortgagees)

If some of the mortgagees hold as joint tenants, and they hold as tenants in common with one or more other mortgagees, the words "JOINT TENANTS INTER-SE" and the share fraction (as numerator/ denominator) that group of mortgagees hold is added to the <u>Tenancy (inc. share)</u> <u>Field</u> for the first mortgagee in the group of joint tenants and the words "TENANTS IN COMMON" and the share fraction (as numerator/ denominator) are added to the <u>Tenancy (inc. share</u>) Field of every other mortgagee. The total shares must add to 1.

Example:

Alpha Bank Limited and Bravo Bank Limited hold half a share as joint tenants inter-se, holding as tenants in common with Charlie Bank Limited, who hold the other half share. This would be shown as:

lortgagee		
Name	ALPHA BANK LIMITED	
ACN	123123123	
Tenancy (inc. share)	JOINT TENANTS INTER-SE 1/2	
Name	BRAVO BANK LIMITED	
ACN	321321321	
Name	CHARLIE BANK LIMITED	
ACN	987987987	
Tenancy (inc. share)	TENANTS IN COMMON 1/2	

Example of two individual mortgagees holding as joint tenants inter-se, holding as tenants in common with a corporation:

Nortgagee	
Given Name(s)	JOHN
Family Name	CITIZEN
Tenancy (inc. share)	JOINT TENANTS INTER-SE 3/5
Given Name(s)	JOAN
Family Name	CITIZEN
Name	BIG INVESTMENT COMPANY LIMITED
ACN	887987987
Tenancy (inc. share)	TENANTS IN COMMON 2/5

Operative words and Terms and Conditions of this Mortgage Panel

[2-4080]

The standard Fields of the *Operative words and Terms and Conditions of this Mortgage Panel* are as follows:

The mortgager mortgages the estate and/or interest in land specified in this mortgage to the mortgagee as security for the debt or liability described in the terms and conditions set out or referred to in this mortgage, and covenants with the mortgagee to comply with those terms and conditions.

Terms and Conditions of this Mortgage

- (a) Document Reference
- (b) Additional terms and conditions

Updated: <u>31 May21 June</u> 2021 2–25

A description of the debt or liability secured by the mortgage (see ¶[2-2020]) must be detailed under the heading *Terms and Conditions of this Mortgage* by utilising one of the following three methods:

- using a Standard Terms Document <u>without:</u>
 - amendment (e.g. deleting or substituting clauses); and
 - any other description of the debt or liability being entered; or
- using a Standard Terms Document with:
 - amendments (e.g. deleting or substituting clauses); and/or
 - additional terms and conditions or another description of the debt or liability; or
- not using a Standard Terms Document and entering the terms and conditions or other description of the debt or liability.

Instructions on how to complete the NMF using the above three methods are provided under the relevant headings below.

Using a Standard Terms Document

Using a Standard Terms Document without amendment or other description of the debt or liability

If a Standard Terms Document is being used without amendment or any additional terms and conditions or other description of the debt or liability (see ¶[2-2020]):

- the dealing number of the Standard Terms Document should be inserted in (a) Document Reference; and
- NIL should be inserted in (b) Additional terms and conditions.

Example:

Terms and Conditions of this Mortgage	
(a) Document Reference	71234567
(b) Additional terms and conditions	NIL

Using a Standard Terms Document with amendments or with an additional description of the debt or liability

If a Standard Terms Document is being used with amendments or any additional terms and conditions or other description of the debt or liability (see ¶[2-2020]):

- the dealing number of the Standard Terms Document should be inserted in (a) Document Reference; and
- Any changes to the Standard Terms Document (e.g. deleting or substituting clauses) or any additional terms and conditions or other description of the debt or liability should be inserted in (b) Additional terms and conditions.

The use of a Form 20 – Schedule is permitted to include data for (b) Additional terms and conditions (see part 20, esp [20-2010]).

Please note that the data that can be inserted for (b) Additional terms and conditions in the Webform is limited to 4000 characters. There is no limit to the data that can be inserted for (b) Additional terms and conditions in the Microsoft Word Template Form as the panel will expand to include all required data.

Example:

Terms and Conditions of this Mortgage

(a) Document Reference

71234567

(b) Additional terms and conditions

[Detail amendments to the Standard Terms Document (e.g. deleting or substituting clauses) and/or any additional terms and conditions or other description of the debt or liability]

Example using a *Form 20 – Schedule*:

Terms and Conditions of this Mortgage

(a) Document Reference

71234567

(b) Additional terms and conditions

See attached Schedule.

QUEENSLAND TITLES REGISTRY Land Title Act 1994, Land Act 1994 and Water Act 2000 **SCHEDULE**

FORM 20 Version 2 Page 3 of 3

Title Reference [12348019]

Operative words and Terms and Conditions of this Mortgage Panel

Terms and Conditions of this Mortgage

(b) Additional terms and conditions

[Detail amendments to the Standard Terms Document (e.g. deleting or substituting clauses) and/or any additional terms and conditions or other description of the debt or liability]

Not using a Standard Terms Document

If no Standard Terms Document is being used:

- NIL should be inserted in (a) Document Reference; and
- The terms and conditions or other description of the debt or liability (see $\P[2-2020]$) should be inserted in (b) Additional terms and conditions.

The use of a Form 20 – Schedule is permitted to include data for (b) Additional terms and conditions (see part 20, esp. $\P[20-2010]$).

Please note that the data that can be inserted for (b) Additional terms and conditions in the Webform is limited to 4000 characters. There is no limit to the data that can be inserted for (b) Additional terms and conditions in the Microsoft Word Template Form as the panel will expand to include all required data.

Example:

NIL
scription of the debt or liability]
NIL

SCHEDULE	FORM 20 Version 2 Page 3 of 3
Title Reference [12348019]	٦
f this Mortgage Panel	
of the debt or liability]	
	Title Reference [12348019] f this Mortgage Panel

Mortgagor and Mortgagee executions Panel

[2-4090]

For each Mortgagor and Mortgagee the following standard <u>Fields</u> are applicable:

Mortgagor Execution	
NOTE: Witnessing officer must be aware of their obligations under section 162 of the Land Title Act	Executed on behalf of
1994	Signer Name
	Signer Organisation
Full Name of Witness	Signer Role
Witness Signature	
	Signature
Witness Qualifications	
	Execution Date

Updated: <u>31 May21 June</u> 2021 2–28

Mortgagee Execution NOTE: Witnessing officer must be aware of their obligations under section 162 of the Land Title Act	Executed on behalf of
1994	Signer Name
	Signer Organisation
Full Name of Witness	Signer Role
Witness Signature	
Witness Qualifications	Signature
	Execution Date

Complete the applicable Fields for each individual or entity executing the NMF. Any <u>Fields</u> that are not applicable can be left blank or omitted. Some examples have been provided further below.

Please note that the panel will expand to include the necessary $\underline{\text{Fields}}$ and data. The use of a Form $20 - Enlarged \ Panel$ to include $\underline{\text{Fields}}$ and data for this panel is not permitted except when a marksman clause is required (see $\P[16-2140]$).

The NMF requires the completion of a separate witnessing provision for each signature which is required to be witnessed, even if signatures are made in front of the same witness.

For the requirements when executing see Part 61 – Witnessing and Execution of Instruments or Documents.

For a company executing the NMF, the ACN or ARBN does not need to be included in the company name in the relevant Execution Panel if it has been included in the <u>Mortgagor Panel</u> or <u>Mortgagee Panel</u>.

Where a legal practitioner signs a NMF on behalf of a mortgagee the legal practitioner's full name must be printed underneath the signature along with the words, solicitor, barrister or Australian legal practitioner as appropriate. The legal practitioner's signature need not be witnessed. Refer to the example below.

Execution under a registered Power of Attorney

The following requirements apply for an execution carried out by an attorney under a registered power of attorney:

- 1. The second line of the Mortgagor Signature Details Field or Mortgagee Signature Details Field must include the statement "under power of attorney [DEALING NUMBER]" stating the dealing number of the registered Power of Attorney (underneath "Executed on behalf of [NAME]"); and
- 2. For a registered Power of Attorney which specifically names the attorneys:
 - a. the <u>Signer Name Field</u> must be the same as the name of the attorney listed in the Power of Attorney; and
 - b. the Signer Role Field should state "ATTORNEY"; and
- 3. For a registered Power of Attorney which defines attorneys using a position or role in an organisation (e.g. Mortgage Officer or Tier 2 Attorney in a Bank, Partner in a law firm):

Updated: 31 May21 June 2021 2–29

- a. The <u>Signer Organisation Field</u> must match the name of the organisation listed in the Power of Attorney; and
- b. the <u>Signer Role Field</u> must contain the relevant position or role contained in the Power of Attorney.

Example – Execution carried out by a named attorney under a registered power of attorney

Mortgagor Execution			
•	NOTE: Witnessing officer must be aware of their obligations under section 162 of the Land Title Act		JOAN CITIZEN 762873635
1994		Signer Name	ELAINE ATKINS
Full Name of Witness	ALFRED WITNESS	Signer Role	ATTORNEY
Witness Signature	A Witness		
		Signature	E Atkins
Witness Qualifications	SOLICITOR		
		Execution Date	27 / 07 / 2017

Example - Execution carried out by an attorney with a position/role defined in a registered power of attorney

Mortgagee Execution		
	Executed on behalf of	BIG BANK LTD
	under power of attorne	y 762873635
	Signer Name	ALAN ATKINS
	Signer Organisation	BIG BANK LTD
	Signer Role	MORTGAGE OFFICER
	Signature	A Atkins
	Execution Date	27 / 07 / 2017

Example – Execution for an Individual carried out by the Individual

Mortgagor Execution			
NOTE: Witnessing officer nobligations under section 1		Executed on behalf of	JOHN CITIZEN
1994		Signer Name	JOHN CITIZEN
Full Name of Witness	ALFRED WITNESS		
		Signature	J Citizen
Witness Signature	A Witness		
Witness Qualifications	SOLICITOR	Execution Date	27 / 07 / 2017

Updated: <u>31 May21 June</u> 2021 2–30

Example – Execution by a legal practitioner on behalf of a mortgagee

Mortgagee Execution		
	Executed on behalf of	BIG BANK LIMITED
	Signer Name	LAURENCE LAIDLEY
	Signer Organisation	LARRY'S LAW
		AUSTRALIAN LEGAL
	Signer Role	PRACTITIONER
	Signature	L Laidley
	Execution Date	29 / 01 / 2018

Example – Execution by Organisation (Australian Company) executed (without seal) by a director and secretary in accordance with s. 127 of the *Corporations Act 2001* (Cth)*

Mortgagor Execution	Executed on behalf of	XYZ LIMITED
	Signer Name	DANIEL DEAKIN
	Signer Organisation	XYZ LIMITED
	Signer Role	DIRECTOR
	Signature	D Deakin
	Execution Date	27 / 07 / 2017
	Executed on behalf of	XYZ LIMITED
	Signer Name	SEAN SEACOMBE
	Signer Organisation	XYZ LIMITED
	Signer Role	SECRETARY
	Signature	S Seacombe
	Execution Date	27 / 07 / 2017

^{*}Please note that for an execution by a corporation under s. 127 of the *Corporations Act 2001* (Cth) or s. 46 of the *Property Law Act 1975* where there is more than one signatory, if the date the last signer executes the NMF is inserted in the second <u>Execution Date Field</u>, the first <u>Execution Date Field</u> can be left blank or deleted. For example:

Updated: 31 May21 June 2021 2–31

Executed on behalf of XYZ LIMITED Signer Name DANIEL DEAKIN Signer Organisation XYZ LIMITED Signer Role DIRECTOR Signature D Deakin Executed on behalf of XYZ LIMITED Signer Name SEAN SEACOMBE Signer Organisation XYZ LIMITED Signer Organisation XYZ LIMITED Signer Role SECRETARY Signature S Seacombe Execution Date 27 / 07 / 2017			
Signer Name Signer Organisation Signer Role DIRECTOR Director Signature Director Director Signature Executed on behalf of Signer Name Signer Name Signer Organisation Signer Organisation Signer Role Signer Role Signature Signature	Mortgagor Execution		
Signer Organisation Signer Role DIRECTOR Signature D Deakin Executed on behalf of Signer Name Signer Organisation Signer Organisation Signer Role Signer Role Signature Signature Signature Signature Signature Signature Signature Signature Signature		Executed on behalf of	XYZ LIMITED
Signer Organisation Signer Role DIRECTOR Signature D Deakin Executed on behalf of Signer Name Signer Organisation Signer Organisation Signer Role Signer Role Signature Signature Signature Signature Signature Signature Signature Signature Signature			
Signer Role DIRECTOR Dignature Dignature Dignature Dignature Dignature XYZ LIMITED Signer Name Signer Organisation Signer Organisation Signer Role Signer Role Signature Signature Signature Signature		Signer Name	DANIEL DEAKIN
Signature D Deakin Executed on behalf of XYZ LIMITED Signer Name SEAN SEACOMBE Signer Organisation XYZ LIMITED Signer Role SECRETARY Signature S Seacombe		Signer Organisation	XYZ LIMITED
Executed on behalf of XYZ LIMITED Signer Name SEAN SEACOMBE Signer Organisation XYZ LIMITED Signer Role SECRETARY Signature S Seacombe		Signer Role	DIRECTOR
Executed on behalf of XYZ LIMITED Signer Name SEAN SEACOMBE Signer Organisation XYZ LIMITED Signer Role SECRETARY Signature S Seacombe		O: t	D. D. alain
Signer Name SEAN SEACOMBE Signer Organisation XYZ LIMITED Signer Role SECRETARY Signature S Seacombe		Signature	D Deakin
Signer Organisation XYZ LIMITED Signer Role SECRETARY Signature S Seacombe		Executed on behalf of	XYZ LIMITED
Signer Organisation XYZ LIMITED Signer Role SECRETARY Signature S Seacombe			
Signer Role SECRETARY Signature S Seacombe		Signer Name	SEAN SEACOMBE
Signature S Seacombe		Signer Organisation	XYZ LIMITED
		Signer Role	SECRETARY
Execution Date <u>27 / 07 / 2017</u>		Signature	S Seacombe
		Execution Date	27 / 07 / 2017
		Execution Date	27 / 07 / 2017

eConveyancing

[2-5000]

Electronic Conveyancing and Electronic Conveyancing Document [2-5010]

Electronic Conveyancing (or eConveyancing) is the term used to refer to the electronic preparation, lodgement, processing and registration of instruments and other documents (Electronic Conveyancing Documents) for the purposes of the *Land Title Act 1994*, *Land Act 1994* and other titling legislation. It is an alternative to the traditional 'paper based' conveyancing system which involves the manual completion, execution and lodgement of paper forms either at a Titles Registry lodgement office, by post or through eLodgement.

An Electronic Conveyancing Document is a document under the Electronic Conveyancing National Law (Queensland) (the ECNL) that is lodged electronically through an Electronic Lodgment Network (see s. 14B of the *Land Title Act 1994* and s. 7 of the ECNL).

For more information, refer to Part 62 – eConveyancing.

The terms Electronic Conveyancing and eConveyancing are used interchangeably in this Part and throughout the Land Title Practice Manual.

Scope Restrictions

[2-5100]

Refer to the <u>Titles Registry Electronic Conveyancing web page</u> for the list of transactions available through eConveyancing.

Prescribed Requirements – Mortgage Form (electronic)

[2-5200]

Under the Participation Rules (Queensland) a Prescribed Requirement is a published requirement of the Registrar that Subscribers to an Electronic Lodgment Network are required to comply with.

The following are the prescribed requirements for a Mortgage Form (electronic):

- 2-001 For an attachment to include terms and conditions (see [2-5300]):
 - (1) the attachment must be referred to in *(b) Additional terms and conditions* in the *Operative words and Terms and Conditions of this Mortgage Panel*;
 - (2) if reference is made to an attachment in (b) Additional terms and conditions in the <u>Operative words and Terms and Conditions of this Mortgage Panel</u> a document setting out the terms and conditions must be included as an attachment to the Mortgage Form (electronic); and
 - (3) the attachment must not contain any information other than the terms and conditions being incorporated (any additional information can be removed or redacted).

Example: it is not permissible to include as an attachment a complete scanned copy of a paper National Mortgage Form signed by the mortgagor/s showing all of the panels and the wet signatures of the mortgagor/s unless all information other than the terms and conditions is removed or redacted.

No Prescribed Requirements for 'same terms mortgage'

A 'same terms mortgage' held by a Subscriber under Participation Rule 6.13.1 that is not lodged for registration is not required to meet the requirements in the *Land Title Act 1994* and *Land Act 1994* for instruments that are lodged for registration (including any requirement for an instrument to be in the appropriate form or requirements relating to execution and witnessing). There are no Prescribed Requirements for a 'same terms mortgage'.

Attachments – Mortgage Form (electronic)

[2-5300]

An attachment cannot be included with a Mortgage Form (electronic) unless:

- it is in the circumstances detailed in this section (e.g. an attachment to include terms and conditions that is referred to in the relevant panel); and
- the attachment only includes the stated material required in those circumstances (e.g. a document that sets out terms and conditions of the mortgage).

Attachments must be uploaded in portable document format (PDF). For information regarding uploading attachments, refer to the relevant Electronic Lodgment Network Operator.

Terms and Conditions

There is currently provision to include a document that sets out terms and conditions of the mortgage as an attachment.

Queensland Prescribed Requirement 2-001 requires that the attachment:

- must be referred to in (b) Additional terms and conditions in the <u>Operative words and</u> Terms and Conditions of this Mortgage Panel; and
- must not contain any information other than the terms and conditions being incorporated (any additional information can be removed or redacted).

Example: it is not permissible to include as an attachment a complete scanned copy of a paper National Mortgage Form signed by the mortgagor/s showing all of the panels and the wet signatures of the mortgagor/s unless all information other than the terms and conditions is removed or redacted.

Execution and Certification

[2-5400]

The requirements for digitally signing and making certifications for an Electronic Conveyancing Document are contained in the Participation Rules (Queensland).

Electronic Form [2-5600]

Approved Electronic Form

[2-5610]

An instrument of mortgage that is an Electronic Conveyancing Document (eConveyancing mortgage) must be lodged through an Electronic Lodgment Network and be in the form approved by the Registrar under the Electronic Conveyancing National Law (Queensland). The eConveyancing mortgage must be digitally signed by or for the mortgagee as required by the approved form and Participation Rules.

A representation of the electronic form approved by the Registrar under s. 7 of the Electronic Conveyancing National Law (Queensland) is shown on the following page.

Updated: 31 May21 June 2021 2–34

	Mortgage Form (electronic) version 1.5
Lodger Details Lodger Code Name Address Lodger Box Phone Email Reference	
МОГ	RTGAGE
Jurisdiction QUEENSLAND	
Privacy Collection Statement The information in this form is collected under statutory searchable registers and indexes.	authority and used for the purpose of maintaining publicly
Estate and/or interest being mortgaged FEE SIMPLE	
Land Title Reference Part Land Affected?	and Description
Mortgagor Given Name(s) Family Name Capacity Name ACN ARBN Capacity	
Mortgagee Given Name(s) Family Name Tenancy (inc. share) Name ACN ARBN Australian Credit Licence Tenancy (inc. share)	

Page 1 of 2 Reference:

The mortgager mortgages the estate and/or interest in land specified in this mortgage to the mortgagee as security for the debt or liability described in the terms and conditions set out or referred to in this mortgage, and covenants with the mortgagee to comply with those terms and conditions.

Terms and Conditions of this Mortgage

- (a) Document Reference
- (b) Additional terms and conditions

Mortgagee Execution

Executed on behalf of Signer Name Signer Organisation Signer Role Execution Date **Electronic Form Examples**

[2-5620]

Updated: <u>31-May21 June</u> 2021 2–37

Lodger Details

Lodger Code

Name ABC BANK Address 200 ADEL

ABC BANK LIMITED 200 ADELAIDE STREET BRISBANE QLD 4000

Lodger Box Phone Email

Reference 987654321

879845213

SY 300

21/02/2021 09:00:05

MORTGAGE

Jurisdiction QUEENSLAND

Privacy Collection Statement

The information in this form is collected under statutory authority and used for the purpose of maintaining publicly searchable registers and indexes.

Estate and/or interest being mortgaged

FEE SIMPLE

Land Title Reference	Part Land Affected?	Land Description
12348019		LOT 1 ON RP 11898

Mortgagor

Given Name(s) ROBERT JOHN

Family Name SMITH
Given Name(s) MARY ANNE

Family Name SMITH

Mortgagee

Name ABC BANK LIMITED

ACN 123 456 789 Australian credit licence 123456

The mortgager mortgages the estate and/or interest in land specified in this mortgage to the mortgagee as security for the debt or liability described in the terms and conditions set out or referred to in this mortgage, and covenants with the mortgagee to comply with those terms and conditions.

Terms and Conditions of this Mortgage

(a) Document Reference 709123465

(b) Additional terms and conditions NIL

Mortgagee Execution

- The Certifier has retained the evidence supporting this Registry Instrument or Document.
- 2. The Certifier, or the Certifier is reasonably satisfied that the mortgagee it represents.:
 - (a) has taken reasonable steps to verify the identity of the mortgagor; and
 - (b) holds a mortgage granted by the mortgagor on the same terms as this Registry Instrument or Document.
- 3. The Certifier has taken reasonable steps to ensure that this Registry Instrument or Document is correct and compliant with relevant legislation and any Prescribed Requirement.

Executed on behalf of ABC BANK LIMITED

Signer Name Peter Smith

Signer Organisation ABC BANK LIMITED

Signer Role AUTHORISED SIGNATORY

Execution Date 21/02/2021

Reference: 987654321 Page 1 of 1

Lodger Details

Lodger Code

Name BIG CITY SOLICITORS

Address 123 QUEEN ST

BRISBANE QLD 4000

Lodger Box Phone Email

Reference SMITH:ABC

879845521

PX 300

21/02/2021 09:00:05

MORTGAGE

Jurisdiction QUEENSLAND

Privacy Collection Statement

The information in this form is collected under statutory authority and used for the purpose of maintaining publicly searchable registers and indexes.

Estate and/or interest being mortgaged

FEE SIMPLE

Land Title Reference 12348019	Part Land Affected?	Land Description LOT 1 ON RP 11898	
Mortgagor			
Name	GRAND DEVELOR	PMENT CORP PTY LTD	
ACN:	654 512 542		
Mortgagee	DIG OFFICIAL VEGE		

Name BIG CITY INVESTMENTS PTY LTD

ACN 123 456 789 Tenancy (inc. share) As Trustee

The mortgagor mortgages the estate and/or interest in land specified in this mortgage to the mortgagee as security for the debt or liability described in the terms and conditions set out or referred to in this mortgage, and covenants with the mortgagee to comply with those terms and conditions.

Terms and Conditions of this Mortgage

(a) Document Reference 709123465

(b) Additional terms and conditions NIL

Mortgagee Execution

- 1. The Certifier holds a properly completed Client Authorisation for the Conveyancing Transaction including this Registry Instrument or Document.
- 2. The Certifier has taken reasonable steps to verify the identity of the mortgagee or his, her or its administrator or attorney.
- 3. The Certifier has retained the evidence supporting this Registry Instrument or Document.
- 4. The Certifier, or the Certifier is reasonably satisfied that the mortgagee it represents,:
 - (a) has taken reasonable steps to verify the identity of the mortgagor; and
 - (b) holds a mortgage granted by the mortgagor on the same terms as this Registry Instrument or Document.
- 5. The Certifier has taken reasonable steps to ensure that this Registry Instrument or Document is correct and compliant with relevant legislation and any Prescribed Requirement.

Executed on behalf of BIG CITY INVESTMENTS PTY LTD

Signer Name Peter Smith

Signer Organisation BIG CITY SOLICITORS

Signer Role AUSTRALIAN LEGAL PRACTITIONER

Execution Date 21/02/2021

Reference: SMITH:ABC Page 1 of 1

Electronic Form Notes for Completion

[2-5700]

Refer to the table below for notes for the completion of a Mortgage Form (electronic).

Panel		Notes			
Mortgagee	Mortgagee name and Trustee capacity				
	Mortgagee				
	Name	BIG CITY LENDERS PTY LTD			
	ACN	123 456 789			
	Tenancy (inc. share)	As Trustee			
	Mortgagee				
	Given Name(s)	PETER			
	Family Name(s)	TEMPLETON			
	Tenancy (inc. share)	As Trustee			
	Given Name(s)	MARGARET			
	Family Name(s)	TEMPLETON			
	The name of a mortgagee in the <u>Mortgagee Panel</u> is recorded using the following name data fields:				
	• for each organisation: a Name Field (and if applicable an ACN or ARBN Field); and				
	• for each individual: a <u>Given Name(s) Field</u> and a <u>Family Name(s) Field</u> .				
	Only the name of the Mortgagee can be inserted in the name data fields for the Mortgagee. It is not permissible to include other words or symbols that are not part of the name of the Mortgagee in any of the name data fields in this panel (e.g. the trust capacity of a mortgagee or a reference to previously lodged trust deed/instrument).				
		rded as holding an interest as a trustee this must be recorded by the mortgagee which will be displayed in the Tenancy (inc. share) above).			
		r the details of a trust to be provided to the Registrar where a mortgagee here is no provision for the details of a trust to be provided with a			
	It is not permissible to do any o	of the following:			
	include the trustee capacity fields; or	of the mortgagee or the name of the trust in the mortgagee name data			
		deed/instrument with a Mortgage Form (electronic) or refer to a dealing ment has been deposited in the name data fields in the <u>Mortgagee</u>			
	• include a Form 20 – Trust	Details Form (electronic) with a Mortgage Form (electronic).			

Fees [2-8000]

Fees payable to the Titles Registry are subject to an annual review. Refer to the Titles Fee Calculator available online or see [60-8000]. the current:

- 1,2 Land Title Regulation
- 1,3 Land Regulation
- 2,3 Water Regulation.

Cross References

[2-9000]

Part 1 - Transfer

Part 3 – Release of Mortgage

Part 13 – Amendment of Lease, Easement, Mortgage, Covenant, Profit a Prendre Building Management Statement or Carbon Abatement Interest

Part 14 – General Request

Part 18 – General Consent

Part 30 – Mortgage Priority

Part 48 State Land

Part 49 – Water Allocations

Part 62 - eConveyancing

Notes in text [2-9050]

Note¹ – This numbered section, paragraph or statement does not apply to water allocations.

Note² – This numbered section, paragraph or statement does not apply to State land.

Note³ – This numbered section, paragraph or statement does not apply to freehold land.

Part 3 – Release of Mortgage

Table of Contents

General Law	[3-0000]
Full or partial release	[3-0010]
Release where there is more than one mortgagee	[3-0030]
Release where there is more than one mortgagor	_
Persons entitled to a release	
Absent or incapable mortgagee	
Section 61 of the Public Trustee Act 1978	[3-0060]
Section 101 of the Property Law Act 1974	-
Section 601AF of the Corporations Act 2001 (Cth)	
Legislation	
^{2, 3} Application of the <i>Land Title Act 1994</i> to the <i>Water Act 2000</i>	
Reference to the registrar of titles in the Land Title Act 1994 and Land Act 1994 and reference to the	
registrar of water allocations in the Water Act 2000	
^{1,3} Reference to the Chief Executive in the Land Act 1994	
Practice	
Change of name of mortgagee	[3-2000]
Example – Corporation	
² Releasing collateral mortgages	[3-2010]
Forms	
General guide to completion of forms	[3-4000]
Guide to Completion of Form 3	
Item 1	[3-4010]
Item 2	[3-4020]
Item 3	[3-4030]
Item 4	[3-4040]
Item 5	[3-4050]
eConveyancing	[3-5000]
Electronic Conveyancing and Electronic Conveyancing Document	[3-5010]
Scope Restrictions	[3-5100]
Prescribed Requirements – Form 3 (electronic)	[3-5200]
Attachments – Form 3 (electronic)	[3-5300]
Execution and Certification	[3-5400]
Electronic Form	[3-5600]
Approved Electronic Form	[3-5610]
Electronic Form Example	[3-5620]
Electronic Form Notes for Completion	[3-5700]
Case Law	
Corozo Pty Ltd v Westpac Banking Corporation (No 2) [1988] 2 Qd R 481	[3-7000]
Re Australia and New Zealand Banking Group Ltd [1993] 2 Qd R 477	[3-7010]
Wayne v Kusznierz & Anor [1973] 2 NSWLR 799	[3-7020]
Re Piromalli [1977] 1 NSWLR 39	[3-7030]
Associated Securities Limited v Perry [1978] Qd R 13	[3-7040]
Groongal Pastoral Company (In Liq) v Falkiner (1924) 35 CLR 157	[3-7050]
Fees	[3-8000]
Cross References and Further Reading	[3-9000]
Notes in text	[3-9050]

Part 3 - Release of Mortgage

General Law [3-0000]

A mortgage that is registered under the *Land Title Act 1994*, *Land Act 1994* or *Water Act 2000* over a lot or an interest operates as a charge on the lot or interest for the debt or liability secured by the mortgage (s. 74 of the Land Title Act or s. 341 of the Land Act).

Once the debt or liability secured by the mortgage has been satisfied, the mortgagor is entitled to receive a release of the mortgage from the mortgagee.

A release (Form 3 – Release of Mortgage), executed by the mortgagee, may be registered. On registration of the release, the mortgaged lot or interest ceases to be subject to the charge, to the extent shown in the release (s. 81 of the Land Title Act or s. 342 of the Land Act).

^{2, 3}A notice under s. 73(1)(c) of the Water Act, which is taken to be a mortgage under the Land Title Act, may also be released by a Form 3 – Release of Mortgage.

Full or partial release

[3-0010]

If the mortgagee releases all the property securing the liability under the mortgage from the mortgage, a full release is given. A partial release is given where the release is only in respect of some of the property securing the liability under the mortgage. In such a case, the release will be a total release of that which is specified in Item 2 of the Form 3, but only a partial release of the mortgage as a whole.

The Registrar does not search the register to ensure that a purported full release in fact releases all of the lots or interests secured by the mortgage. The assumption is made that the mortgagee has included all of the lots or interests that are or remain secured by the mortgage. If it is later discovered that further lots or interests remain subject to the mortgage, another release by the mortgagee in respect of those lots or interests remaining must be lodged.

[3-0020] deleted

Release where there is more than one mortgagee

[3-0030]

A mortgage of a lot or interest may be given to more than one mortgagee and those mortgagees may hold their respective interests either as joint tenants or as tenants in common.

A mortgage cannot be released by only one of a number of mortgagees as relates to that mortgagee's interest only (s. 81(2) of the *Land Title Act 1994* or s. 342(2) of the *Land Act 1994*).

The survivor/s of joint mortgagees may give a release of the mortgage. In this case a Form 4 – Request to Record Death of the deceased mortgagee/s must be lodged prior to the release.

In the case of the death of the sole or last surviving mortgagee, a Form 5, 5A or 6 – Transmission by Death must precede the release by the personal representative/devisee/legatee (for trustees, see part 51 – Trusts).

If the mortgagees are registered as tenants in common, even if the mortgage itself states that the money is advanced on joint account, it is necessary to transmit the interest in the mortgage to the personal representative of any deceased mortgagee and for the release to be executed by the surviving mortgagees and the personal representative, notwithstanding s. 93(1) of the *Property Law Act 1974*.

Updated: 31 May21 June 2021 3–1

Release where there is more than one mortgagor

[3-0040]

A mortgage given by mortgagors who hold as tenants in common can be released as relates only to the interest of one of such mortgagors.

A mortgage given by mortgagors who hold as joint tenants may not be released as relates to the interest of only one of such mortgagors. However, if the joint tenancy is first severed by transfer (see part 1, esp [1-2300]), the mortgage may then be released against the severing mortgagor's interest.

Persons entitled to a release

[3-0050]

A mortgagor has a right to the release of a mortgage upon the satisfaction of the liability secured by the mortgage, and any assignee of the mortgagor's interest in the lot or other interest is also entitled on the same basis to a release of the mortgage.

Where a mortgagor is deceased, this entitlement vests in the person in whom the deceased mortgagor's property is vested under s. 45 of the *Succession Act 1981*, subject to s. 45(7) of the Succession Act.

Absent or incapable mortgagee

Section 61 of the Public Trustee Act 1978

[3-0060]

Where a mortgage has been paid out, but a discharge cannot be obtained because the mortgagee is:

- absent from Queensland; or
- dead and their estate is unadministered or, in the opinion of the Public Trustee, no person is currently acting in the administration of their estate; or
- a person not known to be alive or dead or a person unable to be found; or
- a company or corporation which has ceased to exist or, in the opinion of the Public Trustee, has ceased to function; or
- in the opinion of the Public Trustee, for any other reason unable or unavailable to give a discharge of the mortgage,

the Public Trustee is empowered to execute a release of the mortgage by virtue of s. 61 of the Public Trustee Act. The Public Trustee must be satisfied that there is no other person to do so. The Registrar will look for no other authority to register the release.

Section 101 of the *Property Law Act 1974*

[3-0070]

Where a mortgagee is:

- out of the jurisdiction; or
- cannot be found or is unknown; or
- where it is uncertain who is entitled to receive payment of the money secured by the mortgage,

the person entitled to redeem the mortgage may apply to the Supreme Court under s. 101 of the Property Law Act for an order that the amount of the debt be ascertained and paid into the

Court. A certificate of the Registrar of the Court that such payment has been made and that no money remains payable under the mortgage, operates to discharge the mortgage debt (ss. 101(2) and (4) of the Property Law Act). Form 3, with Item 5 suitably modified, is appropriate and no other documentation is required.

Section 601AF of the Corporations Act 2001 (Cth)

[3-0080]

If the mortgagee is a corporation that has ceased to function or has been de-registered, the Australian Securities and Investment Commission may execute a release of mortgage if satisfied that all money owing has been repaid (s. 601AF of the Corporations Act).

Legislation [3-1000]

^{2,3}Application of the Land Title Act 1994 to the Water Act 2000

Under the provisions of the Water Act, an interest or dealing may be registered in a way mentioned in the Land Title Act, subject to some exceptions.

A relevant interest or dealing may be registered in a way mentioned in the Land Title Act:

- (a) as if a reference to the freehold land register is a reference to the water allocations register; and
- (b) as if a reference to freehold land or land is a reference to a water allocation; and
- (c) as if a reference to a lot is a reference to a water allocation; and
- (d) with any other necessary changes.

^{2, 3}Application of the Land Title Act 1994 to the Water Act 2000

Under the provisions of the Water Act, the Land Title Act applies to the registration of an interest or dealings for a water allocation on the water allocations register subject to some exceptions.

A relevant interest or dealing may be registered in a way mentioned in the Land Title Act and the Registrar of Water Allocations may exercise a power or perform an obligation of the Registrar of Titles under the Land Title Act:

- (a) as if a reference to the Registrar of Titles were a reference to the Registrar of Water Allocations and
- (b) as if a reference to the freehold land register were a reference to the water allocations register; and
- (c) as if a reference to freehold land or land were a reference to a water allocation; and
- (d) as if a reference to a lot were a reference to a water allocation; and
- (e) with any other necessary changes.

^{1,3}Reference to the Chief Executive in the *Land Act 1994*

The functions of the Chief Executive under the Land Act relating to the keeping of registers are carried out by the Registrar of Titles under delegation given under s. 393 of that Act.

3–3

Reference to the registrar of titles in the Land Title Act 1994 and Land Act 1994 and reference to the registrar of water allocations in the Water Act 2000

Refer to [0-8100] and [0-8200] and [0-8300].

Practice

Change of name of mortgagee

[3-2000]

If the name of a mortgagee has been changed and the mortgage is being fully released, Item 4 of the Form 3 – Release of Mortgage should include the current name and the former name e.g. 'XYZ CORPORATION LIMITED ACN 001 311 711 FORMERLY EXIT CORPORATION LIMITED ACN 001 311 711'.

In addition, either:

- evidence of the change of name must be deposited with the Form 3 Release of Mortgage (e.g. a certified copy of the certificate of registration); or
- reference must be made to the dealing number of a previously registered instrument with which the evidence was deposited (the reference may be provided in item 4 e.g. 'Certified copy of the certificate of registration [or other evidence] deposited with dealing number [number]' or in a supplementary letter).

Example – Corporation

4. Mortgagee

XYZ CORPORATION LIMITED ACN 001 311 711 FORMERLY EXIT CORPORATION LIMITED ACN 001 311 711. CERTIFIED COPY OF THE CERTIFICATE OF REGISTRATION DEPOSITED WITH DEALING NUMBER 712345678.

For further information about depositing supporting documentation see [60-1030].

²Releasing collateral mortgages

[3-2010]

Registration of a collateral mortgage is required when additional, unsecured land is added to a mortgaged lot by re-survey (see part 2, esp [2-2080]) or where two or more water allocations have been amalgamated. The collateral mortgage is necessary so that the whole of the new lot is secured by the mortgage.

Collateral mortgages must not be released before the principal mortgage unless the mortgagee has other registered security over the whole of the lot. If a collateral mortgage were to be released prior to the principal mortgage, the mortgagee would no longer be in a position to exercise its rights over the whole of the lot in the event of default.

Forms

General guide to completion of forms

[3-4000]

For general requirements for completion of forms see part 59 – Forms.

RELEASE OF MORTGAGE

FORM 3 Version 4 Page 1 of 1

Mortgagee's Signature

Land Title Act 1994, Land Act 1994 and Water Act 2000

Dealing Number X If partial release of the mortgage. OFFICE USE ONLY Collection of information from this form is authorised by legislation and is used to maintain publicly searchable records. For more information see the Department's website. Dealing number of mortgage being released Lodger (Name, address, E-mail & phone number) Lodger LEGAL LODGEMENT SERVICES Code 700012438 125 GEORGE STREET BE 325 BRISBANE QLD 4001 mail@lls.com.au (07) 3327 8004 Lot on Plan Description **Title Reference** LOT 23 ON RP67324 15973044 3. Mortgagor # Only complete if not releasing the debt for all mortgagors Mortgagee SUNPAC BANKING CORPORATION ACN 123 456 789 Discharge/Execution by Mortgagee The Mortgagee releases the mortgage as a charge on the land described in item 2. Witnessing officer must be aware of his/her obligations under section 162 of the Land Title Act 1994 W J Burleigh J Bundall Sunpac Banking Corporation by its WILLIAM JOHN BURLEIGH duly constituted attorney James Bundall JUSTICE OF THE PEACE (C.DEC) #34567 under power of attorney 711132724 15/10/2007 Witnessing Officer (signature, full name & qualification) **Execution Date** Mortgagee's Signature

Execution Date

(Witnessing officer must be in accordance with Schedule 1 of the Land Title Act 1994 eg Legal Practitioner, JP, C Dec)

Witnessing Officer (signature, full name & qualification)

Guide to Completion of Form 3

Item 1 [3-4010]

Insert dealing number/s of mortgage/s being released.

Item 2 [3-4020]

1, 2 Freehold Description

The description of the relevant lot/s should always read 'Lot [no.] on [plan reference]'. Plan references must contain the appropriate prefix (e.g. 'SP' for a survey plan, 'RP' for a registered plan, 'BUP' for a building units plan, 'GTP' for a group titles plan or the relevant letters for crown plans). The area of the lot/s is not shown.

e.g. Lot on Plan Description

Title reference

Lot 27 on RP 204939

11223078

^{2, 3}Water Allocation Description

A water allocation should be identified as 'Water Allocation', 'Allocation' or 'WA'. All plans referring to water allocations are administrative plans. Administrative plan is abbreviated to AP as the prefix of the plan identifier.

e.g. Lot on Plan Description

Title reference

WA 27 on AP 7900

46012345

1, 3State Tenure Description

The description of the relevant State tenure should always read 'Lot [no.] on [plan reference]'. Plan references must contain the appropriate prefix (e.g. 'CP' for a crown plan).

e.g. Lot on Plan Description

Title reference

Lot 27 on CP LIV1234

40567123

Item 3 [3-4030]

Only complete if not releasing the debt for all the mortgagors, e.g. if there are three mortgagors who hold their interests as tenants in common and only two are being released, insert in Item 3, e.g. 'Interest of John Able Citizen and Mary Constance Citizen only'.

Item 4 [3-4040]

Insert full name of mortgagee. If a mortgage has been registered and then transferred to a new mortgagee, the name appearing in Item 4 should be the name of the transferee and not that of the original mortgagee.

Item 5 [3-4050]

Execution by mortgagee. The witnessing officer must be qualified pursuant to Schedule 1 of the Land Title Act 1994 or s. 73 of the Land Regulation 2020. Form 3 requires the completion of a separate witnessing provision for each signature which is required to be witnessed, even though signatures were made in front of the same witness. Execution by an attorney will require a qualified witness. (For further information, see Part 61 – Witnessing and Execution of Instruments or Documents).

Updated: 31 May21 June 2021 3–6

[3-4060] deleted

eConveyancing

[3-5000]

Electronic Conveyancing and Electronic Conveyancing Document [3-5010]

Electronic Conveyancing (or eConveyancing) is the term used to refer to the electronic preparation, lodgement, processing and registration of instruments and other documents (Electronic Conveyancing Documents) for the purposes of the *Land Title Act 1994*, *Land Act 1994* and other titling legislation. It is an alternative to the traditional 'paper based' conveyancing system which involves the manual completion, execution and lodgement of paper forms either at a Titles Registry lodgement office, by post or through eLodgement.

An Electronic Conveyancing Document is a document under the Electronic Conveyancing National Law (Queensland) (the ECNL) that is lodged electronically through an Electronic Lodgment Network (see s. 14B of the *Land Title Act 1994* and s. 7 of the ECNL).

For more information, refer to Part 62 – eConveyancing.

The terms Electronic Conveyancing and eConveyancing are used interchangeably in this Part and throughout the Land Title Practice Manual.

Scope Restrictions

[3-5100]

Refer to the <u>Titles Registry Electronic Conveyancing web page</u> for the list of transactions currently available through eConveyancing.

Prescribed Requirements - Form 3 (electronic)

[3-5200]

Under the Participation Rules (Queensland) a Prescribed Requirement is a published requirement of the Registrar that Subscribers to an Electronic Lodgment Network are required to comply with.

Currently there are no Prescribed Requirements for a Form 3 (electronic).

Attachments – Form 3 (electronic)

[3-5300]

Currently there is no requirement or provision for any document or evidence to be included as an attachment with a Form 3 (electronic).

Execution and Certification

[3-5400]

The requirements for digitally signing and making certifications for an Electronic Conveyancing Document are contained in the Participation Rules (Queensland).

Electronic Form

[3-5600]

Approved Electronic Form

[3-5610]

An instrument of release of mortgage that is an Electronic Conveyancing Document (an eConveyancing release) must be lodged through an Electronic Lodgment Network and be in the form approved by the Registrar under the Electronic Conveyancing National Law (Queensland). The eConveyancing release must be digitally signed by or for the mortgagee/s as required by the approved form and Participation Rules.

A representation of the electronic form approved by the Registrar under s. 7 of the Electronic Conveyancing National Law (Queensland) is shown on the following page.

Updated: <u>31 May21 June</u> 2021 3–8

Dated:

RELEASE OF MORTGAGE		
	Lodger Details:	
Privacy Statement Collection of information from this form is authorised by legis Department's website.	lation and is used to maintain publicly searchable records. For more information see the	
1. Dealing number of mortgage being released		
2. Lot on Plan Description	Title Reference	
3. Mortgagor		
4. Mortgagee		
5. Discharge/Execution by Mortgagee The Mortgagee releases the mortgage as a charge I certify that:	on the land described in item 2.	
Signed by:		
For On behalf of		

Electronic Form Example

[3-5620]

Updated: 31 May21 June 2021 3–10

RELEASE OF MORTGAGE

812345678

SY 100

07/01/2021 09:01:13

Lodger Details:

BIG BANK LAWYERS 125 GEORGE STREET BRISBANE QLD 4001

Privacy Statement

Collection of information from this form is authorised by legislation and is used to maintain publicly searchable records. For more information see the Department's website.

1. Dealing number of mortgage being released

700012438

2. Lot on Plan Description

LOT 23 ON RP67324

Title Reference

15973044

3. Mortgagor

4. Mortgagee

SUNPAC BANKING CORPORATION ACN 123 456 789

5. Discharge/Execution by Mortgagee

The Mortgagee releases the mortgage as a charge on the land described in item 2.

I certify that:

- 1. The Certifier has taken reasonable steps to ensure that this Registry Instrument or Document is correct and compliant with relevant legislation and any Prescribed Requirement.
- 2. The Certifier has retained the evidence supporting this Registry Instrument or Document.
- 3. The Certifier holds a properly completed Client Authorisation for the Conveyancing Transaction including this Registry Instrument or Document.
- 4. The Certifier has taken reasonable steps to verify the identity of the mortgagee or his, her or its administrator or attorney.

Signed by:

Mary Jones

For BIG BANK LAWYERS

On behalf of SUNPAC BANKING CORPORATION ACN 123 456 789

Dated: 07/01/2021

Electronic Form Notes for Completion

[3-5700]

Nil.

[3-6000] deleted

Case Law

Corozo Pty Ltd v Westpac Banking Corporation (No 2) [1988] 2 Qd R 481

In this case it was held that an unregistered transferee of land subject to a registered mortgage has a right upon payment of the debt to insist upon a release from the mortgagee.

Re Australia and New Zealand Banking Group Ltd [1993] 2 Qd R 477 [3-7010]

This case discussed the previous case and held that an unregistered lessee did not have the right to pay the debt and obtain a release from the mortgagee, because the equitable interest of the lessee was not enforceable against the registered interest of the mortgagee.

Wayne v Kusznierz & Anor [1973] 2 NSWLR 799

[3-7020]

In this case it was held that an equivalent application to one under s. 101 of the *Property Law Act 1974* could not be made *ex parte*, ie the mortgagee had to be named as a party in such an application.

Re Piromalli [1977] 1 NSWLR 39

[3-7030]

However, in this case it was held that the above regarding the 'mortgagee as a party' rule was not of universal application and if no person could reasonably be named as mortgagee, an *ex parte* application could be made.

Associated Securities Limited v Perry [1978] Qd R 13

[3-7040]

This case held that, although a release has the effect of releasing the property from the charge imposed by the mortgage, it does not release the mortgagor from the personal covenants contained in the mortgage. Therefore, if the mortgagor requires a release of the personal covenants, a separate, additional release may need to be prepared and executed by the mortgagee. In this case, the discharge was executed and registered in the mistaken belief that all the money owing had been paid and it was held that the mortgagor was not released from the liability to pay the balance of the mortgage money.

Section 81(3) of the *Land Title Act 1994* is unlikely to change the result in a case such as this, because the section refers to the mortgage being discharged and is silent as to whether the liability for the debt is discharged.

Groongal Pastoral Company (In Liq) v Falkiner (1924) 35 CLR 157 [3-7050]

The High Court held that the wording of the discharge in this case **did** simultaneously discharge any personal obligations of the mortgagor. The reasoning of the Court was based on the fact that under the *Real Property Act 1900* (NSW) the instrument of discharge had effect as a deed.

Updated: 31 May21 June 2021 3–12

This case, however, was distinguished in *Associated Securities v Perry* (see [3-7040]), even though the form of discharge was in identical terms, on the basis that under the *Real Property Act 1861* (Qld), the form of discharge did not constitute a deed.

Fees [3-8000]

Fees payable to the <u>registries Titles Registry</u> are subject to an annual review. Refer to the Titles Fee Calculator available online or see [60-8000]. the current:

- 1,2 Land Title Regulation;
- 1,3Land Regulation; and
- 2,3 Water Regulation.

Cross References and Further Reading

[3-9000]

Part 1 – Transfer

Part 2 – Mortgage (National Mortgage Form)

Part 62 – eConveyancing

Queensland Conveyancing Law and Practice, CCH Australia Limited (loose-leaf service)

Duncan and Vann, *Property Law and Practice in Queensland*, Thomson Legal and Regulatory (loose-leaf service)

Duncan, WD and Willmott, L, Mortgages Law in Australia, 2nd edn, The Federation Press, 1996

Notes in text [3-9050]

Note¹ – This numbered section, paragraph or statement does not apply to water allocations.

Note² – This numbered section, paragraph or statement does not apply to State land.

Note³ – This numbered section, paragraph or statement does not apply to freehold land.

Updated: 31 May21 June 2021 3–13

Part 4 – Request to Record Death

Table of Contents

General Law	
Joint Tenancy and Tenancy in Common	[4-0000]
Legislation	[4-1000]
^{2,3} Application of the Land Title Act 1994 to the Water Act 2000	
² Application of the Land Title Act 1994 to the Water Act 2000	
Reference to the registrar of titles in the Land Title Act 1994 and Land Act 1994 and reference to	
the registrar of water allocations in the Water Act 2000	
1.3 Reference to the Chief Executive in the Land Act 1994	
Practice	
Introduction	
Form of Application and Evidence	
Spelling of Deceased's Name	[4-2020]
Documents Deposited with Request	
Certificate of Death	
Grant of Representation	[4-2035]
Multiple Deaths	[4-2060]
Death of a Trustee	[4-2070]
Forms	
General Guide to Completion of Forms	[4-4000]
Guide to Completion of Form 4	
Item 1	[4-4010]
Item 2	[4-4020]
Item 3	[4-4030]
Item 4	[4-4040]
Item 5	[4-4050]
Item 6	[4-4060]
Item 7	[4-4070]
Case Law	
Re Stone [1989] 1 Qd R 351	[4-7000]
Fees	[4-8000]
Cross References and Further Reading	[4-9000]
Notes in text	[4-9050]

Part 4 - Request to Record Death

General Law

Joint Tenancy and Tenancy in Common

[4-0000]

If, at the time of death, the deceased held a lot or an interest with another or others as 'joint tenants', his/her death effects an immediate vesting of the deceased's lot or interest in the surviving joint tenant/s. This principle is called 'the right of survivorship' and it operates until there is a sole survivor who thereby acquires sole ownership of the asset notwithstanding any provision in any will.

The distinguishing features of joint tenancy are:

- the right of survivorship (as described above);
- the so called 'four unities' namely:
 - unity of possession (all owners are entitled to possession and no owner has a better right than another);
 - unity of interest (all owners have the same interest in the land as to extent, value and duration);
 - unity of title (all owners' interests must be derived from the same source); and
 - unity of time (all owners' interests must vest to them at the same time).

Another method of holding a lot or an interest is that of 'tenancy in common', which means simply the holding of ownership in common. It is possible to hold a tenancy in common in any shares, eg $\frac{1}{3}$, $\frac{2}{3}$ or $\frac{1}{78}$, $\frac{30}{78}$, $\frac{47}{78}$, etc.

The distinguishing features of tenancy in common are:

- No right of survivorship.
- The lot or interest is held in 'undivided shares', which means that each tenant in common has a distinct share in the property which has not yet been divided amongst the co-tenants. However, pending such division, all have a unity of possession (see above).
- Other than unity of possession, no other unity referred to above need exist.

In Queensland:

- companies may hold property as joint tenants (see s. 34 of the *Property Law Act 1974*);
- dispositions of property to more than one person will generally be considered as being distributed to them as tenants in common, subject to specific rules (see s. 35 of the Property Law Act);
- it is possible for one owner (whether a joint tenant or a tenant in common) to apply to the court for the sale or partition of the property (see Part 5, Division 2 of the Property Law Act).

Legislation [4-1000]

^{2,3}Application of the Land Title Act 1994 to the Water Act 2000

Under the provisions of the Water Act, an interest or dealing may be registered in a way mentioned in the Land Title Act, subject to some exceptions.

A relevant interest or dealing may be registered in a way mentioned in the Land Title Act:

- (a) as if a reference to the freehold land register is a reference to the water allocations register; and
- (b) as if a reference to freehold land or land is a reference to a water allocation; and
- (c) as if a reference to a lot is a reference to a water allocation; and
- (d) with any other necessary changes.

²Application of the Land Title Act 1994 to the Water Act 2000

Under the provisions of the Water Act, the Land Title Act applies to the registration of an interest or dealings for a water allocation on the water allocations register subject to some exceptions.

A relevant interest or dealing may be registered in a way mentioned in the Land Title Act and the Registrar of Water Allocations may exercise a power or perform an obligation of the Registrar of Titles under the Land Title Act:

- (a) as if a reference to the Registrar of Titles were a reference to the Registrar of Water Allocations and
- (b) as if a reference to the freehold land register were a reference to the water allocations register; and
- (c) as if a reference to freehold land or land were a reference to a water allocation; and
- (d) as if a reference to a lot were a reference to a water allocation; and
- (e) with any other necessary changes.

^{1,3}Reference to the Chief Executive in the Land Act 1994

The functions of the Chief Executive under the *Land Act 1994* relating to the keeping of registers are carried out by the Registrar of Titles under delegation given under s. 393 of that Act.

Reference to the registrar of titles in the Land Title Act 1994 and Land Act 1994 and reference to the registrar of water allocations in the Water Act 2000

Refer to [0-8100] and [0-8200] and [0-8300].

Practice

Introduction [4-2000]

As vesting occurs on death under the principle of holding property as 'joint tenants', such property is unrelated, in a strict sense, to the administration of the deceased joint tenant's estate. The surviving joint tenant/s, and not the personal representative of the deceased joint tenant, apply to the Registrar to have the lot or interest vested in them on proving the death of the deceased joint tenant.

The application is commonly referred to as a 'Record of Death Application'.

In all instances it is essentially the surviving joint tenant/s declaring that they are registered as the owners or holders of a lot or interest as joint tenants with the deceased, that the deceased has died (as appears from the copy of his/her certificate of death) and that he/she/they now claim entitlement to be registered as owner/s or holder/s of the lot or interest as the surviving joint tenant/s.

The most common form of Record of Death Application is discussed below.

Form of Application and Evidence

[4-2010]

Applications in respect of the death of a joint tenant are made to the Registrar by virtue of a person's right to have an interest registered under s. 30 of the *Land Title Act 1994*, s. 295 of the *Land Act 1994* and s. 150 of the *Water Act 2000* and the Registrar's power to record particulars in the Register under s. 29 of the Land Title Act, s. 299 of the Land Act and s. 151 of the Water Act.

A request is made to record the death in Item 7 of the Form 4 – Request to Record Death. Verification of the death must be deposited to support the request.

It should be noted that, if the surviving joint tenant caused or was implicated in causing the death of the deceased, the joint tenancy is not severed. A constructive trust is created to the extent that the convicted surviving joint tenant's interest would ordinarily be increased by the death of the deceased (*Re Stone* [1989] 1 Qd R 351). In such cases, it is usual for an application to be made to the Supreme Court for the appointment of a statutory trustee of the property pursuant to s. 38 of the *Property Law Act 1974*. Consequently, the Request to Record Death of the joint tenant and a Form 14 – Request to Vest (see part 14, esp [14-2335]) in the statutory trustee (see part 51, esp [51-0170]) will be lodged and registered simultaneously.

Spelling of Deceased's Name

[4-2020]

If the spelling of the deceased's name in the copy of the certificate of death differs from the spelling on the title to the lot or interest which is the subject of the application, a statutory declaration stating that they are one and the same person may be required. Minor differences are overlooked, such as 'Margot Alison Brown' in one instance and 'Margot Alison Brown' in the other. However, significant differences, e.g. in the surname, will require explanation.

Documents Deposited with Request

Certificate of Death [4-2030]

A request to record death may be supported by a copy of the certificate of death certified by the relevant issuing authority in the appropriate jurisdiction (e.g. Registrar of Births, Deaths and Marriages). The certificate may be either a short or long extract of the certificate of death.

If the death certificate has not issued in English, a full translation of it is required.

See part 60 – Miscellaneous, esp [60-1020] and [60-1030] for more details.

Grant of Representation

[4-2035]

On occasions a copy of a grant of representation (see [60-1030]) in the deceased's estate (i.e. probate or letters of administration) may be deposited as evidence with a record of death by the surviving joint tenant. The surviving joint tenant may or may not be the person to whom the grant is made.

As evidence of death is deposited with the Supreme Court to obtain a grant of representation, the grant is acceptable to the Registrar as evidence of death for a Record of Death.

[4-2040] deleted

[4-2050] deleted

Multiple Deaths [4-2060]

Multiple Record of Death Applications in the one form will be acceptable in cases typified by the following examples:

A, B and C are joint tenants and all are deceased. One Request to record the deaths of A and B, and a Transmission Application (see part 5, 5A, 6 – Transmission Applications) in respect of C's death may be lodged. The Form 4 – Request to Record Death, suitably amended, may be executed by the personal representative of the last surviving registered owner or holder of the interest. Similarly, if A and B only are deceased, one Record of Death Application, lodged by C, will suffice. Copies of the certificates of death of the deceased persons must be provided.

NOTE: In a case (such as the example above) where all joint tenants are deceased, their deaths are recorded or transmitted chronologically as they died, as shown on the death certificates. Usually this will be obvious from the respective dates of death. However, if the dates of death are the same, evidence will be required to show who survived the longest. In some circumstances, the provisions of s. 65 of the *Succession Act 1981* may apply.

Consequently, in this example, it will be necessary to show that C was younger than A and B. This will generally be apparent from the death certificates.

• A, B and C are trustees and all are deceased. There may be one Request to record all deaths, providing there is simultaneous lodgement of a Form 14 – Request to Vest by the Public Trustee or a Form 1 – Recording of New Trustees by the personal representative of the last surviving trustee or other person authorised (see part 51 – Trusts and part 1 – Transfer, esp [1-2400] to [1-2430]).

The Registrar will not record a deceased person in a register, except where:

- the words 'since deceased' are included after the name on the Form 4 Request to Record Death; and
- the lodged Form 4 Request to Record Death is followed by either a Transmission Application or another Form 4 Record of Death, as the case requires.

Death of a Trustee [4-2070]

For the requirements to record the death of a trustee see part 51 – Trusts, esp [51-2060] to [51-2090].

The requirements to record the appointment of new trustee/s after the death of the sole or last surviving trustee are dealt with by a Form 1 – Recording of New Trustees (see part 1 – Transfer, esp [1-2400] to [1-2430]).

Forms

General Guide to Completion of Forms

[4-4000]

For general requirements for completion of forms see part 59 – Forms.

REQUEST TO RECORD DEATH

FORM 4 Version 5 Page 1 of 1

Land Title Act 1994, Land Act 1994 and Water Act 2000

Dealing Number



OFFICE USE ONLY

Lodger (Name, address, E-mail & phone number) Lodger **EILEEN VERONICA WHITE** Code

Collection of information from this form is authorised by legislation and is used to maintain publicly searchable records. For more information see the Department's website.

ENOGGERA QLD 4051 PH: 3268 4095

42 GLENN STREET

Deceased's Name

VERNON THOMAS WHITE

2. Lot on Plan Description

Title Reference

LOT 34 ON RP64643

14643034

3. Interest held by deceased

FEE SIMPLE

Applicant

Given Names

Surname

EILEEN VERONICA

WHITE

Address for service of notices to the applicant:

42 GLENN STREET, ENOGGERA QLD 4051

(for rates purposes, etc.)

5. Document(s) deposited

Office copy of Death Certificate issued by the Registrar General of Births, Deaths & Marriages (Qld) or equivalent evidence from other jurisdictions

6. Authority of applicant

The applicant is:

- the surviving joint tenant of the land
- the surviving trustee under Instrument No.
- the attorney (appointed under section 56 of the Trusts Act) of the surviving trustee
- the reversioner of the interest held by the deceased pursuant to clause of Lease/Standard Terms Document no.
- the last surviving joint tenant and this application is made by the personal representative of the applicant as evidenced by the original Will deposited with Transmission by Death no.

7. Request

In accordance with the particulars disclosed above, it is requested that this death be recorded.

Witnessing officer must be aware of his/her obligations under section 162 of the Land Title Act 1994

Witnessing Officer	'	Execution Date	Applicant's or Solicitor's Signature
	gualification	10/9/2007	
SOLICITOR			E V White
	full name		
IVAN IGOR STRAVINSKY			
	signature		
I I Stravinsky			

(Witnessing officer must be in accordance with Schedule 1 of the Land Title Act 1994 eg Legal Practitioner, JP, C Dec) Note: A Solicitor is required to print full name if signing on behalf of the Applicant and no witness is required in this instance

^{*} delete if not applicable

Guide to Completion of Form 4

Item 1 [4-4010]

Insert the name, as recorded, of the deceased joint tenant (registered proprietor, lessee, mortgagee, etc). If the interest is held on a recorded trust or by a personal representative, then this should be identified, e.g. 'as a trustee under Transfer to Trustees No. D76543' or 'as a personal representative'.

Item 2 [4-4020]

^{1,2}Freehold Description

The description of the relevant lot/s should always read 'Lot [no.] on [plan reference]'. Plan references must contain the appropriate prefix (eg 'SP' for a survey plan, 'RP' for a registered plan, 'BUP' for a building units plan, 'GTP' for a group titles plan or the relevant letters for crown plans). The area of the lot/s is not shown.

e.g. Lot on Plan Description

Title reference

Lot 27 on RP 204939

11223078

^{2,3}Water Allocation Description

A water allocation should be identified as 'Water Allocation', 'Allocation' or 'WA'. All plans referring to water allocations are administrative plans. Administrative plan is abbreviated to AP as the prefix of the plan identifier.

e.g. Lot on Plan Description

Title reference

WA 27 on AP 7900

46012345

^{1,3}State Tenure Description

The description of the relevant State tenure should always read 'Lot [no.] on [plan reference]'. Plan references must contain the appropriate prefix (e.g. 'CP' for crown plans).

e.g. Lot on Plan Description

Title reference

Lot 27 on CP LIV1234

46012345

Item 3 [4-4030]

Insert the interest of the deceased joint tenant as appropriate, i.e. 'fee simple', 'Lease No. [number]', 'Water Allocation' or the type of State tenure e.g. State lease.

Item 4 [4-4040]

Insert the applicant's (one of the surviving joint tenant(s)) full name. In circumstances where the personal representative of the last surviving joint tenant to die is making the application, complete the item by inserting either:

- [name of the last surviving joint tenant] (since deceased); or
- [name of personal representative] personal representative of [name of last surviving joint tenant] (since deceased).

For requirements relating to the authority of the applicant see [4-4060]

Complete the postal address of the surviving joint tenant(s) for service of notice where the request is recording the death of:

- a joint registered owner of a freehold lot; or
- a joint holder of a lease or licence under the *Land Act 1994*; or
- a joint holder of a water allocation.

Item 5 [4-4050]

Insert the documentation being deposited. For example:

- a copy of the certificate of death; or
- a copy of the grant of representation.

For further information relating to the deposit of supporting documentation (see [60-1030]).

Item 6 [4-4060]

The authority for making the application must be stated. In practice, the applicant will most commonly be the surviving joint tenant. Other options are provided on the Form. However, in all cases the inapplicable statements must be deleted.

Item 7 [4-4070]

Execute as required.

If the application is by 'the attorney (appointed under s. 56 of the *Trusts Act 1973*) of the surviving trustee', reference should be made, adjacent to the applicant's signature, to the dealing number of the power of attorney (e.g. 'Power of Attorney No...). There should also be a declaration by the attorney identifying the reason for the attorney to act as defined in s. 56 of the *Trusts Act 1973*.

[4-6000] deleted

Case Law

Re Stone [1989] 1 Qd R 351

[4-7000]

Where a joint tenant unlawfully kills a co-joint tenant, the killer acquires that person's interest at law as joint tenant, but holds that interest on trust for the persons entitled under the will of the deceased. That is, the incidence of survivorship inherent in a joint tenancy is not affected, but a constructive trust is imposed on the killer to the extent to which his/her interest is enlarged by the killing.

[4-7010] deleted

Fees [4-8000]

Fees payable to the <u>land registry Titles Registry</u> are subject to an annual review. Refer to the Titles Fee Calculator available online or see <u>the current:[60-8000].</u>

1,2 Land Title Regulation;

- 1,3Land Regulation; and
- 2,3 Water Regulation.

Cross References and Further Reading

[4-9000]

Part 1 – Transfer

Part 5, 5A, 6 – Transmission Applications

Part 48 State Land

Part 51 – Trusts

De Groot, J, Wills Probate and Administration Practice (Queensland), Nina Psaltis Consulting (loose-leaf service)

Duncan and Vann, *Property Law and Practice in Queensland*, Thomson Legal and Regulatory (loose-leaf service)

Notes in text [4-9050]

Note¹ – This numbered section, paragraph or statement does not apply to water allocations.

Note² – This numbered section, paragraph or statement does not apply to State land.

Note³ – This numbered section, paragraph or statement does not apply to freehold land.

Part 5, 5A, 6 – Transmission Applications

Table of Contents

General Law	
Legislation	[5-1000]
^{2,3} Application of the <i>Land Title Act 1994</i> to the <i>Water Act 2000</i>	
Reference to the registrar of titles in the Land Title Act 1994 and Land Act 1994 and reference to	
the registrar of water allocations in the Water Act 2000 1.3 Reference to the Chief Executive in the	
Land Act 1994	
Practice	r= 00001
Introduction	
Merger of Estates	
Intestate Estate	
Public Trustee	
Original Will	[5-2080]
Care of Original Will	
Original Will held by Court or Public Official	F 000F1
Wills made under COVID-19 Regulations	
Probate	
Grant of Representation from outside Queensland	[5-2100]
Queensland recognised grant - Grant of representation under the British Probates Act 1898	
(Qld) – Form 5	
Grant of representation not under the <i>British Probates Act 1898</i> (Qld)	
Intestacy	
Name Variation	
Return of Certain Deposited Documents	. [5-2130]
Forms of Transmission	
Form 5 – Transmission Application by Personal Representative (Grant in Queensland or	
Queensland recognised grant)	[5-2140]
Form 5A – Transmission Application by Personal Representative (No Grant in Queensland or	
no Queensland recognised grant)	
Form 6 – Transmission Application for Registration as Devisee/Legatee	[5-2160]
Presumption of Tenancy	
Beneficiaries Surviving Testator	
Interested Witnesses	
Registration	
^{1, 2} Life Estate Created by Will	[5-2163]
¹ Rights to Reside, Charges and Conditions in Will	[5-2167]
Undisclosed Trust	. [5-2170]
Limitations	. [5-2180]
Other Equities	. [5-2190]
Advertising Requirements	[5-2200]
Forms	
General Guide to Completion of Forms	. [5-4000]
Guide to Completion of Form 5	
Item 1	[5-4010]
Item 2	[5-4020]
Item 3	. [5-4030]
Item 4	
Item 5	[5-4050]
Item 6	
Declaration by Applicant	
Documentation to be Lodged	
Guide to Completion of Form 5A	[0 .000]
Item 1	[5-4100]
Item 2	
Item 3	
Item 4	
Item 5	
Item 6	
Declaration by Applicant	
Paragraph 1	
Paragraph 2	
Paragraph 3	
Paragraph 4	
Paragraph 5	
Paragraph 6	
Paragraph 7	
Paragraph 8	
Paragraph 9	
Paragraph 10	
General Comments	[5-4200]

Documentation to be Lodged	[5-4210]
Guide to Completion of Form 6	
Item 1	[5-4220]
Item 2	
Item 3	
Item 4	
Item 5	
Item 6	
Declaration by Applicant	
Paragraph 1	
Paragraph 2	
Paragraph 3	
Paragraph 4	
Paragraph 5	
Paragraph 6	
Paragraph 7	
Paragraph 8	
Paragraph 9	
Paragraph 10	
Paragraph 11	
General Comments	
Consent of Personal Representative	[5-4340]
General Comments	
Appropriation	
Documentation to be Lodged	
eConveyancing	
Electronic Conveyancing and Electronic Conveyancing Document	
Scope Restrictions	
Prescribed Requirements – Form 5 (electronic)	
Attachments – Form 5 (electronic)	
Execution and Certification	
Electronic Form	
Approved Electronic Form	
Electronic Form Examples	
Electronic Form Notes for Completion	
Case Law	
Fees	[5-8000]
Cross References and Further Reading	
Notes in text	וֹב ססבסוֹ

Part 5, 5A, 6 – Transmission Applications

General Law [5-0000]

One of the first duties of a personal representative is to reduce the estate of the deceased into possession. The manner of attending to this depends on the nature of the assets to which possession must be asserted or acquired. Title to the deceased's assets passes in the first instance to his/her executor (and if to more than one executor to them as joint tenants) or if there is no executor or no executor able and willing to act, to the Public Trustee (s. 45(1) of the *Succession Act 1981*).

Upon the court granting probate of the will or letters of administration of the estate of the deceased, the property vested in his/her executor or in the Public Trustee under the provisions of s. 45(1) of the *Succession Act* 1981 devolves to and vests in the person to whom the grant is made (and if to more than one person, to them as joint tenants) (s. 45(2) of the Succession Act).

Where title to assets comprising the estate of the deceased is formally registered, the personal representative must not only assert and acquire possession of the asset, but must also make application to transmit the title into his/her name or as he/she may direct. Such applications are generally referred to as 'Transmissions by Death' or 'Transmission Applications'.

^{2,3}Notwithstanding that a water allocation is a registrable interest and a tradable asset it is part of the deceased's personal property as opposed to their real property.

²Division 6 of Part 6 of the *Land Title Act 1994* deals with, among other things, the transmission of the interest of a deceased person in a lot to that person's personal representative (in accordance with s. 111), or to a devisee of a deceased person (in accordance with s. 112).

^{1,3} Division 9 of Part 4 of Chapter 6 of the *Land Act 1994* deals with, among other things, the transmission of the interest of a deceased person to that person's personal representative (in accordance with s. 377), or to a legatee of a deceased person (in accordance with s. 379).

Legislation [5-1000]

^{2,3}Application of the *Land Title Act 1994* to the *Water Act 2000*

Under the provisions of the Water Act, an interest or dealing may be registered in a way mentioned in the Land Title Act, subject to some exceptions.

A relevant interest or dealing may be registered in a way mentioned in the Land Title Act:

- (a) as if a reference to the freehold land register is a reference to the water allocations register; and
- (b) as if a reference to freehold land or land is a reference to a water allocation; and
- (c) as if a reference to a lot is a reference to a water allocation; and
- (d) with any other necessary changes.

Updated: 31 May21 June 2021 5, 5A & 6 – 1

²Application of the *Land Title Act 1994* to the *Water Act 2000*

Under the provisions of the Water Act, the Land Title Act applies to the registration of an interest or dealings for a water allocation on the water allocations register subject to some exceptions.

A relevant interest or dealing may be registered in a way mentioned in the Land Title Act and the Registrar of Water Allocations may exercise a power or perform an obligation of the Registrar of Titles under the Land Title Act:

- (a) as if a reference to the Registrar of Titles were a reference to the Registrar of Water Allocations; and
- (b) as if a reference to the freehold land register were a reference to the water allocations register; and
- (c) as if a reference to freehold land or land were a reference to a water allocation; and
- (d) as if a reference to a lot were a reference to a water allocation; and
- (e) with any other necessary changes.

^{1,3}Reference to the Chief Executive in the Land Act 1994

The functions of the Chief Executive under the Land Act relating to the keeping of registers are carried out by the Registrar of Titles under delegation given under s. 393 of that Act.

Reference to the registrar of titles in the Land Title Act 1994 and Land Act 1994 and reference to the registrar of water allocations in the Water Act 2000

Refer to [0-8100] and [0-8200] and [0-8300].

Practice

Introduction [5-2000]

Note: The text *Wills Probate and Administration Practice* by John K de Groot (published by Nina Psaltis Consulting) is recommended as a valuable reference source with regard to estate administration.

A Transmission Application (or Transmission by Death) involves the registration of an estate in the name of a new registered owner or holder of an interest after the death of a sole registered owner, sole holder of an interest, or the interest of a tenant in common. Registration of the death of a joint tenant is dealt with by a Form 4 – Request to Record Death.

A lot or interest held by a deceased person may be transmitted to:

- the personal representative of the deceased (via a Form 5 or Form 5A); or
- the devisee or legatee named in the person's last will (via a Form 6).

A personal representative, a devisee or anyone else interested in a lot of a deceased registered proprietor (or a trust involving such a lot) may also apply to the Supreme Court for an order that a named person be registered as proprietor of the lot (s. 114 of the *Land Title Act 1994*). The

particulars of an order by the Supreme Court that a person be registered as proprietor of a lot under s. 114 of the Land Title Act can be registered by lodging a Form 14 – General Request to Register Order of the Court (also called a Request to Vest – refer to [14-2332]).

Transmissions involve either:

- a will where a grant of probate or a grant of letters of administration with the will has been made by the court;
- the original last will without a grant;
- an intestacy where a grant of letters of administration has been made by the court; or
- an intestacy where no grant has been made.

[5-2010] and [5-2020] deleted

Merger of Estates

[5-2030]

From time to time the situation arises where a person (A) who is registered on the title as 'devisee in trust' or as 'personal representative' is also the sole beneficiary under the will of the deceased or is the only person entitled to the deceased's estate under the rules of intestacy.

Where A has discharged all the executorial duties required, other than having effected the transfer, and the property is held by A as trustee, the law is well settled that one cannot be a trustee for oneself and so the doctrine of merger will operate to merge the beneficial and legal estates.

Therefore, notwithstanding that A remains registered on the title as trustee, there is no trust in existence and, on A's death, the provisions of s. 16 of the *Trusts Act 1973* do not operate to vest the property in the Public Trustee. The property can be dealt with as an asset in A's estate by A's personal representative (pursuant to s. 45 of the *Succession Act 1981*).

Where A has died the property which is the subject of such a merger should be dealt with in the following manner:

A Transmission Application should be lodged by the person entitled to apply for a grant of representation in the estate of A, which should indicate that he/she is the person named as executor in A's will as the basis on which an application for grant would succeed.

A declaration by the executor must be deposited with the Transmission Application to the effect that A had completed all executorial duties in the original deceased estate and that A had not effected transfer to himself/herself and had for some time dealt with the property as beneficial owner rather than as trustee.

Where A is alive a Form 14 – General Request to merge the interest of A as trustee with his/her entitlement to the fee simple, water allocation or a State tenure or as sole beneficiary must be lodged (see [14-2400]).

[5-2040] to [5-2050] deleted

Intestate Estate [5-2060]

Letters of administration in an intestate estate issued by a court outside of Queensland and resealed in Queensland can be applied to property in Queensland (s. 111(2)(a) of the *Land Title Act 1994*) and s. 377(2)(a) of the *Land Act 1994*.

Intestate estates, where the gross value of the estate in Queensland at the date of death, other than property held by the deceased as a joint tenant, was valued at no more than \$300,000, may be dealt with in a Form 5A without application for a grant of letters of administration, if no letters of administration of the deceased's estate have been granted in Queensland within six months from the date of death (s. 111(2)(b) of the Land Title Act or s. 377(2)(b) of the Land Act).

Public Trustee [5-2070]

The Public Trustee of Queensland has, under relevant Acts, a wide range of powers in relation to deceased estates. The Public Trustee **may** obtain an 'order to administer' from the Supreme Court in many different cases. For example:

- where the Public Trustee is appointed executor of a will;
- where the executor appointed under a will has renounced;
- where the testator leaves no executor;
- where every executor or administrator has died, is absent from the State, is not known or cannot be found; and
- where the deceased dies intestate.

The Public Trustee may also administer estates in the name of the deceased (s. 16 of the *Trusts Act 1973*):

- where assets are the subject of a partnership; and
- which are estates held in trust where the sole or last trustee has died.

This point is expanded in part 51 – Trusts.

An order to administer has the same effect as a grant of probate or letters of administration.

Evidence of the order to administer is given in the form of a 'certificate of authority' issued pursuant to s. 138 of the *Public Trustee Act 1978*. If the order to administer is in relation to an intestate estate, this certificate should refer to an order to administer in intestacy.

If the deceased estate is valued under \$150,000, it is not necessary for the Public Trustee to obtain the consent of the court to administer the estate. The Public Trustee may instead file in the court an 'election to administer'. Evidence deposited with a Form 5 – Transmission Application would be in the form of a certificate of authority.

The certificate of authority includes the name and date of death of the deceased, as well as the name/s and address/es of the applicant/s.

Original Will [5-2080]

Care of Original Will

Original wills must be treated with **extreme care**. It is essential that no marks or holes are made in an original will. No pencil notes should be made on an original will, nor should any 'post it' note stickers be attached to an original will, nor should any pins or staples be added to or removed from an original will. An original will should not be stapled to the application.

The reason for this degree of care is that any attachment to a will, or any evidence of an attachment having been made to a will, may raise the presumption that a further testamentary document made by the testator had been attached by or at the direction of the testator, thereby altering the terms of the will.

Prior to depositing an original will with a Transmission by Death application, the applicant/lodger should inspect the original will for any marks on the original will (e.g. staple holes or paper clip indentations) which could infer another testamentary document may have been attached to the original will.

If there is such inference then a statutory declaration of Plight and Condition and Finding (using Form 111 of the Uniform Civil Procedure Rules 1999 as a guide) is required from the person who made the marks in the original will.

If the marks existed at the time the original will was located, the statutory declaration is required from the person who located the original will and must include a statement as to whether there was any other testamentary document.

A clear copy of the true and last original will is to be an exhibit to the statutory declaration and an exhibit certificate is to be endorsed on the copy (Form 47 of the Uniform Civil Procedure Rules). The accompanying statutory declaration must state the exhibit is a copy of the original will.

More than one declarant may exhibit the same copy of the original will provided it is endorsed with an exhibit certificate in respect of each statutory declaration. Alternatively, declarants may exhibit separate copies of the original will to their respective declarations.

Original Will held by Court or Public Official

In some foreign jurisdictions a court or public official (e.g. notary public) will hold an original unproved will permanently, for example for safe keeping, and will not release the original will even after the death of the testator. In these cases the Registrar will accept the following in lieu of the original will.

For a court held original will:

- a court authenticated copy of the original will under seal (where there is a seal); and
- a statement from the court or a letter from a lawyer in the relevant jurisdiction advising for what purpose the will is being held and that it will not be released.

For a public official held original will:

- a copy of the original will authenticated by the public official under seal (where there is a seal); and
- a formal statement from the public official advising for what purpose the will is being held and that it will not be released.

Whether the original unproved will is held by a court or public official the following must also be provided:

• a statement of law from a practising lawyer in the relevant jurisdiction or the public official (e.g. notary public) that the will is a valid will under the law of which it was made; and

Updated: 31 May21 June 2021 5, 5A & 6 – 5

• a declaration by a practising lawyer in the relevant jurisdiction that a search was caused to be made in the jurisdiction where the unproved will is held and it was found that no grant of administration of the estate of the deceased has been made, applied for, or caveated against in the jurisdiction.

Wills made under COVID-19 Regulations

[5-2085]

For wills and codicils made pursuant to the Justice Legislation (COVID-19 Emergency Response – Documents and Oaths) Regulation 2020, it is strongly recommended that applicants for Transmission Applications first obtain a grant of representation from the court to avoid delays in registration.

Probate [5-2090]

A grant of probate is the approval, or verification, of the Supreme Court that the particular will is actually the last will and testament of the deceased person, and that the person named as executor is authorised to act in that capacity.

It is not essential in every case to obtain a grant of probate. However, many people do so to have confirmation of the validity of the will and for the protection it affords the executor. If a later will is discovered, the executor of the probated will cannot be sued by the executor of the later will for actions taken by the first executor pursuant to the court's authority through the grant of probate. The exception is where the existence of the later will was known and not disclosed by the first executor in the probate application.

Where probate is granted, the original will remains permanently in the Supreme Court. A copy of the will is part of an original probate document which bears the seal of the Supreme Court of Queensland.

Generally, when probate has not been taken out, the original will is lodged with the Transmission Application. Where the Public Trustee is the applicant, a certificate is lodged if an order to administer or an election to administer is relied on.

Grant of Representation from outside Queensland

[5-2100]

Queensland recognised grant - Grant of representation under the *British Probates Act 1898* (Qld) – Form 5

A Queensland recognised grant is a grant of *probate* or *letters of administration* (within the meaning of the British Probates Act) from a jurisdiction to which the British Probates Act applies. The relevant Regulation sets out that the British Probates Act currently applies to grants from other Australian states and territories, New Zealand and the United Kingdom of Great Britain and Northern Ireland. A Queensland recognised grant may be resealed by the Supreme Court of Queensland.

If a Queensland recognised grant is resealed, it has the same standing as a Queensland grant and it may be lodged with a Form 5 Transmission Application to transmit the registered interest of the deceased to the personal representative.

If no reseal of a Queensland recognised grant has been obtained, application may be made to the Registrar to register a Form 5 Transmission Application which is supported by the original Queensland recognised grant or an exemplification of the Queensland recognised grant provided that the person/s to whom the grant was made are the same as the applicant/s for the transmission. Reference should be made to [60-1030] relating to deposit of supporting documentation when preparing an application of this type.

Grant of representation not under the British Probates Act 1898 (Qld)

Where a grant of representation (however described) is made in a jurisdiction to which the British Probates Act does not apply, in order to transmit the registered interest of the deceased, a grant of representation should be sought from the Supreme Court of Queensland and the Queensland grant may be lodged with a Form 5 Transmission Application.

Intestacy [5-2110]

When a registered owner or holder of an interest dies without leaving a will, the Supreme Court may appoint an administrator to administer the estate in accordance with the rules laid down in the Uniform Civil Procedure Rules 1999. A person who wishes to administer an estate applies to the Court to be appointed as the administrator.

The Supreme Court issues a document known as 'letters of administration', which authorises the person named as administrator to control and administer the estate of the deceased person in accordance with s. 610 of the Uniform Civil Procedure Rules. It is also referred to as a grant of administration. The letters of administration are the authority for a transmission to the administrator as personal representative.

Under the *Land Title Act 1994* and *Land Act 1994*, it is not essential to apply for letters of administration before making a Transmission Application unless the gross value of the estate in Queensland at the date of death, other than property held by the deceased as a joint tenant, was over \$300,000.

If letters of administration are not lodged, then the applicant on a Form 5A must explain in the declaration annexure to Form 5A his/her entitlement to administer the estate. The applicant must declare the names and relationships of all those entitled to the estate and details of the existence or non-existence of a de-facto spouse under the Uniform Civil Procedure Rules.

Name Variation [5-2120]

The name of the deceased registered owner or holder of an interest is given in full in Item 1 of the Forms 5, 5A and 6 and minor differences in spelling do not require explanation. If it is considered that the name in the other documents being lodged cannot be safely accepted as being that of the deceased registered owner or holder of the interest (e.g. upon a change in surname), then a supplementary declaration (in Form 20) identifying one with the other, together with any relevant evidence (e.g. a copy of a certificate of marriage) is required.

Where the name of a beneficiary or personal representative is different in the Transmission Application to that shown in the will, a statutory declaration supported by relevant evidence, is required from that person setting out the circumstances of the difference in the name.

Return of Certain Deposited Documents

[5-2130]

Registry practice is to return to the lodger, at the time of lodgement, certain original documents that are required to be deposited as evidence. Refer to [60-1030]. The following comments relate to the return of some documents deposited with a Form 5, 5A or 6 – Transmission Application.

An original will once deposited with a Transmission Application in the registry will be dealt with in a similar manner as if it was deposited in the Supreme Court of Queensland Court of Probate. The original will is examined by registry staff to ensure it is in order and retained as a permanent public record.

An original will held by the registry with a registered Transmission Application will only be released to the Supreme Court of Queensland for a grant of representation application. Where the original will is required for such an application, the personal representative or their solicitor must request in writing for the Registrar to forward the original will to the Court. The request must state the authority for them to make the request and details of the probate registry where the application will be made. The Registrar will forward the original will and other relevant documentation (e.g. codicil) to the Court and notify the applicant it has been sent.

An original will held by the registry with an unregistered Transmission Application will only be released in the following circumstances:

- in response to a written request from the lodger to fully withdraw the Transmission Application after the application is withdrawn; or
- where the Transmission Application is rejected under s. 157 of the *Land Title Act 1994* or s. 306 of the *Land Act 1994*.

Where an original will is required for grant of representation in Queensland and the will is held with an unregistered Transmission Application, the dealing must be fully withdrawn from registration prior to its release from the Registry. The lodger must request in writing for the Transmission Application to be fully withdrawn. Registry staff will notify the lodger by letter once the dealing has been fully withdrawn. The original will can then be released with the Transmission Application to the lodger on presentation of the letter at the office where the Transmission Application was lodged. It is then the responsibility of the personal representative to arrange for deposit of the original will with the grant of representation application.

Where a grant of representation is to be sought in a jurisdiction other than Queensland, a certified copy of the relevant Transmission Application, including a certified copy of the original will, may be provided on request and payment of the relevant fees.

Forms of Transmission

Form 5 – Transmission Application by Personal Representative (Grant in Queensland or Queensland recognised grant) [5-2140]

This form of Transmission Application is used by a personal representative who has obtained:

- a grant of representation in Queensland; or
- a reseal of a grant of representation in Queensland; or
- a Queensland Recognised Grant* which has not been resealed in Queensland.
- * A Queensland Recognised Grant is a grant of *probate* or *letters of administration* (within the meaning of the *British Probates Act 1898*) from a jurisdiction to which the British Probates Act applies. The relevant Regulation sets out that the British Probates Act currently applies to grants of representation from other Australian states and territories, New Zealand and the United Kingdom of Great Britain and Northern Ireland.

On registration, the applicant appears on the title as 'personal representative'.

Form 5A – Transmission Application by Personal Representative (No Grant in Queensland or no Queensland recognised grant) [5-2150]

This form of application is used where:

(a) the deceased registered owner or holder of an interest left a will and the applicant is or is entitled to be the deceased's personal representative or, in the opinion of the

Registrar, would succeed in an application for a grant of representation (i.e. probate or letters of administration with the will annexed) but has not obtained such a grant; or

- (b) in the case of an intestacy, the applicant would, in the opinion of the Registrar, succeed in an application for a grant of letters of administration, and:
 - (i) the gross value of the deceased's estate in Queensland at the date of death, other than property held by the deceased as a joint tenant, was not over \$300,000 (or such other amount as may be prescribed by regulation); and
 - (ii) six months has elapsed from the date of death of the intestate and no letters of administration of the deceased's estate have been granted.

In these circumstances, the Registrar performs a role somewhat akin to that of a court of probate. The Registrar will require a supplementary statutory declaration to establish the validity of the will if considered necessary, e.g. a statutory declaration of due execution where no attestation clause appears in the will or the will is undated. In such cases, a clear and true copy of the last original will must be provided as an exhibit to any supplementary statutory declaration and endorsed with the appropriate exhibit marking and certificate.

The Registrar will also examine the deceased's certificate of death to ensure that the cause of death does not suggest a lack of testamentary capacity at the date of the will. If it does, the Registrar will ask for evidence to clarify the matter.

On registration the applicant appears on the title as 'personal representative'.

Form 6 - Transmission Application for Registration as Devisee/Legatee

[5-2160]

This form of application is made by a devisee/legatee of the deceased registered owner or holder of the interest, with the written consent of the personal representative or person entitled to appointment as such.

As indicated, the applicant must be the person beneficially entitled under a will to a lot or an interest of a deceased registered owner or holder of an interest.

Presumption of Tenancy

For wills made or republished prior to 1 December 1975: the common law presumption of joint tenancy applies where there is no clear indication in the will as to the tenancy of the beneficiaries unless the will provides otherwise by express word or by necessary implication from the words used. E.g. a substitutional provision in a will is an indication that the primary beneficiaries are not to take as joint tenants. Where there is a substitutional provision or words of severance expressed in a will, the primary beneficiaries shall be taken to be tenants in common.

For wills made or republished on or after 1 December 1975: where there is no clear indication in the will as to the tenancy of the beneficiaries, s. 35 of the *Property Law Act 1975* provides that a disposition should be construed as made to or for the beneficiaries as tenants in common, and not as joint tenants, unless the disposition provides that the beneficiaries are to take as joint tenants or tenants by entireties.

Beneficiaries Surviving Testator

Section 33B of the *Succession Act 1981* requires a beneficiary under a will to survive the testator for a period of 30 days, unless a contrary intention appears in the will. Accordingly, an application in Form 6 cannot be executed within 30 days of the deceased's death unless such a contrary intention appears in the will.

Interested Witnesses

As a Transmission Application in Form 6 is akin to a transfer from the personal representative to the beneficiary, for deaths prior to 1 April 2006 the terms of the former s. 15 of the *Succession Act 1981* applicable prior to 1 April 2006 and in force at the date of death are relevant. The former s. 15 of the Succession Act renders dispositions other than payments of debts or remuneration to a witness, his/her spouse or persons claiming under the witness or spouse, null and void.

The applicants are to declare that neither they nor a spouse of theirs was a witness to the deceased's will. If this is not declared to, the application will be requisitioned as follows:

The applicant should, by statutory declaration, declare that neither they nor a spouse of theirs was a witness to the will of... deceased'.

Section 11 of the Succession Act that replaces the former s. 15 applies to deaths on or after 1 April 2006. This section does not void the beneficial disposition to the spouse of a witness. It does void a beneficial disposition to a witness in circumstances other than mentioned in s. 11(3) of the Succession Act. Therefore a statutory declaration is required from the applicant stating that they were not a witness to the will. If the declaration is not produced the application will be requisitioned as follows:

'The applicant should declare that they were not a witness to the will of [name of deceased], if such is the case (see s. 11 of the *Succession Act 1981*).'

For deaths on or after 1 April 2006, where a beneficial disposition has been made to a witness and one of the circumstances referred to in s. 11(3) of the Succession Act applies, the Registrar would require evidence of the particular circumstance. If there are more than two witnesses to the will, the matter will be gauged on its merits.

Registration

On registration, the devisee/legatee appears on the title as a registered owner or holder of an interest. The personal representative is obliged to ensure that a distribution of the assets is in order before consenting to these applications.

^{1,3} Upon satisfying the Chief Executive that the beneficiary is entitled to an interest in a lease, sublease or licence under the will and the personal representative has given written approval, the beneficiary may be registered as lessee, sublessee or licensee under s. 379 of the *Land Act 1994*.

^{1, 2} Life Estate Created by Will

[5-2163]

The recording of a beneficial remainder estate is prohibited by s. 30(2) of the *Property Law Act 1974*. That section states that 'an interest in remainder created after the commencement of the Act must not be registered in the freehold land register'. Section 30(2A) provides that 'subsection (2) has effect despite anything in the *Land Title Act 1994*'.

Under a will, only the personal representative (as trustee) can exercise the powers conferred by the *Trusts Act 1973* in respect of trust property, including any life estate. To clarify, where a life estate is created under a will the life estate is not able to be recorded on title. Instead the interest must be recorded in the name of the personal representative.

Therefore, a Form 6 – Transmission Application (by beneficiary) and a charge relating to a life estate cannot be registered.

A Form 5 or 5A – Transmission Application for transmission to the personal representative are the only acceptable forms in the circumstance. A request to record the life estate is **not** registrable in conjunction with the Form 5 or 5A.

¹Rights to Reside, Charges and Conditions in Will

[5-2167]

Section 5 of the *Trusts Act 1973* includes within the definition of 'trust property' a personal licence to reside for life given by will. However, this is a personal right or licence and, like other conditions and charges contained in the will, it does not constitute an estate or interest in land.

A right to reside, a charge or some other condition contained in a will may **not** be recorded on the title.

If the terms of a will place a condition on the beneficiary which must be complied with before the beneficiary can take the land, then evidence of the condition being complied with must be deposited with the application (e.g. a statutory declaration from the personal representative).

Undisclosed Trust [5-2170]

The Registrar is not required to supervise undisclosed trusts and will register applications which, on their face, are entitled to registration.

Limitations [5-2180]

Most Transmission Applications in Form 5 are straightforward, as the validity of the will or the administration in intestacy has already been established and proved in the court and some form of evidence issued. These applications register the applicant as 'personal representative'.

If the grant of representation is a 'limited' grant to certain actions, e.g. limited to dealings with certain property, 'limited' should be noted in item 6 of the Form 5 after the words 'personal representative'. The titles registry is only concerned where the executor is limited to certain actions and not a limitation on the appointment of the executor.

Other Equities [5-2190]

There may be other equities affecting a lot or an interest, such as trust or partnership equities or the equity of a purchaser under a contract of sale (between the deceased and the purchaser). A lot or an interest which is the subject of a trust, partnership or contract of sale should **not** be dealt with by way of a 'limited transmission', i.e. a recording of the personal representative as 'personal representative – trust', 'personal representative – partnership' or 'personal representative – contract of sale'. The personal representative should simply be recorded (by the transmission application) as 'personal representative'. Once this has occurred, the other equities can be dealt with by way of the appropriate Form 1 – Transfer (e.g. a Form 1 – Transfer to Trustees (see Part 1, esp [1-2380] and [1-2390])).

Advertising Requirements

[5-2200]

The Registrar may require that public notice be given of a transmission application prior to registering the application. However, the Registrar has discretion in regard to this.

For information about advertising see [60-0760] and [60-0830].

[5-2210] to [5-2240] deleted

Updated: 31 May21 June 2021 5, 5A & 6 – 11

Forms

General Guide to Completion of Forms

[5-4000]

For general requirements for completion of forms see Part 59 – Forms.

TRANSMISSION APPLICATION BY PERSONAL REPRESENTATIVE

Land Title Act 1994, Land Act 1994 and Water Act 2000 PERSONAL REPRESENTATIVE

FORM 5 Version 7
Page 1 of 1

(Grant in Queensland or Queensland recognised grant**)

Dealing Number OFFICE USE ONLY

Privacy Statement

Collection of information from this form is authorised by legislation and is used to maintain publicly searchable records. For more information see the Department's website. Lodger (Name, address, E-mail & phone number)
COATES & SULLIVAN
SOLICITORS
210 ELIZABETH STREET
BRISBANE QLD 4000
mail@coatessullivan.com.au
(07) 3227 5280

Lodger Code 320

Print one-sided only

1.	Deceased's Na	ame		
	JOHN MICHAE	EL BROWN		
2.	Lot on Plan De LOT 1 ON RP1	•		Title Reference 16560051
3.	Interest held b	y deceased		
	FEE SIMPLE			
4.	Applicant	Given Names	Surname/Company Name and ACN/ARBN	
	MARY ALICE		BROWN	
	Address for ser	vice of notices to th	e applicant: 1 DOF STREET CARINA QLD 4152	

5. Document(s) deposited

(for rates purposes, etc.)

- * Queensland Grant of Representation or Exemplification of Queensland Grant of Representation (Probate, Letters of Administration, Order or Election to administer, reseal of grant of representation from outside Queensland)
- * Queensland recognised grant** or Exemplification of Queensland recognised grant** issued by the relevant authority (note declaration in item 6)
- * rule through/delete if not applicable
- ** a Queensland recognised grant is a grant of probate or letters of administration (within the meaning of the British Probates Act 1898) from any Australian state or territory, New Zealand or The United Kingdom of Great Britain and Northern Ireland.

Request / Declaration

The applicant is the personal representative of the deceased and it is requested that the applicant be registered as proprietor of the above interest in the land as personal representative.

Where the Transmission Application is made pursuant to a Queensland recognised grant or an Exemplification of a Queensland recognised grant – a search has been made that shows no Grant of Representation of the estate of the deceased (including a reseal) has been made, applied for, or caveated against in Queensland.

Date of Queensland Court File Search: / /

Witnessing officer must be aware of his/her obligations under section 162 of the Land Title Act 1994

Witnessing Officer	Execution Date	Applicant's or Solicitor's Signature
qualification	n 20/07/2017	
SOLICITOR		M Brown
full name		
JOHN IAN COATES		
J Coatessignature		

(Witnessing officer must be in accordance with Schedule 1 of the Land Title Act 1994 eg Legal Practitioner, JP, C Dec)

Note: A Solicitor is required to print full name if signing on behalf of the Applicant and no witness is required in this instance

QUEENSLAND TITLES REGISTRY

TRANSMISSION APPLICATION BY PERSONAL FORM 5A Version 8

Land Title Act 1994, Land Act 1994 and Water Act 2000 REPRESENTATIVE (No Grant in Queensland or no Queensland recognised grant**)

Page 1 of 2

Dealing Number



OFFICE USE ONLY

Privacy Statement

Collection of information from this form is authorised by legislation and is used to maintain publicly searchable records. For more information see the Department's website.

Lodger (Name, address, E-mail & phone number) PHELPS & FOX **SOLICITORS 48 CREEK STREET BRISBANE QLD 4000** mail@phelpsfox.com.au (07) 3227 4646

Lodger Code (if any) 205

Print	one-s	hahi	only
11111	0116-3	IUCU	UIIIV

1.	Deceased's Name		
	JAMES MICHAEL BROWN		
2.	Lot on Plan Description		Title Reference
	LOT 1 ON RP145344		16561151
3.	Interest held by deceased		
	FEE SIMPLE		
4.	Applicant Given Names	Sui	rname
	HELEN PETRA	BF	ROWN
	Postal address of the applicant: 11 HARE (for service of notices, including rates)	STREET, CARINA Q	LD 4152
5.	Document(s) deposited		
*Of Ma *rul ** a	riginal last will ffice copy of Death Certificate issued by the Registry of arriages (Qld) or equivalent evidence from another state e through/delete if not applicable Queensland recognised grant is a grant of probate or letters of admustralian state or territory, New Zealand or The United Kingdom of Gensmission applications by a personal representative, with a Grant in	e or country inistration (within the mean reat Britain and Northern Ir	eland.
	ccordance with the particulars disclosed in the attache orietor of the above interest in the land as personal rep Witnessing officer must be aware of his/her obl Separate executions are required for each application evidence that they are the person entitled to sign	resentative. igations under secti cant. Signatories are	on 162 of the <i>Land Title Act 1994</i> to provide to the witness,
	aimatus		
	signature		
	full name		<i>J E Phelps</i> JOHN ERIC PHELPS
 Wit	nessing Officer	20/07/2017 Execution Date	Applicant's or Solicitor's Signature
	signature		
	full name		
 Wit	qualification	/ / Execution Date	Applicant's or Solicitor's Signature

(Witnessing officer must be in accordance with Schedule 1 of Land Title Act 1994 eg Legal Practitioner, JP, C Dec)

Note: A Solicitor is required to print full name if signing on behalf of the Applicant and no witness is required in this instance

I. HELEN PETRA BROWN

of 11 Hare Street, Carina, Brisbane

in the State of Queensland

do solemnly and sincerely declare that:

- 1. The applicant is or is entitled to be the personal representative of the deceased because:
 - * the applicant is the executor of the last will of the deceased.
 - * (if other, state basis of entitlement)
- 2. I have caused a search to be made and find that no grant of administration of the estate of the deceased (including a reseal) has been made, applied for, or caveated against in Queensland.

If a will

- 3. *(a) The deceased did not marry on or after the date of execution of the will.
 - *(b) The deceased married me on or after the date of execution of the will however, our marriage was solemnised on or after 1 April 2006 and I was married to the deceased at the time of his/her death.
 - *(c) The deceased did not enter into a civil partnership on or after the date of execution of the will.
 - *(d) The deceased did enter into a civil partnership with me on or after the date of execution of the will and I was in a civil partnership with the deceased at the time of his/her death.

If a will and applicant is surviving husband or wife of the deceased

4. *The marriage between the deceased and me had not been dissolved nor had any proceedings for annulment been commenced.

If a will and marriage between applicant and deceased has been dissolved/annulled

5. *The marriage between the deceased and me was dissolved/annulled on or after 1 April 2006 however, by the deceased's will the deceased expressed an intention that my appointment as executor not be revoked.

If a will and applicant is the survivor of a civil partnership with the deceased

*The civil partnership between the deceased and me had not been terminated nor found to be void under the Civil Partnerships Act 2011 sections 18 or 30 respectively.

If a will and a civil partnership between the applicant and deceased has been terminated or is void

7. *The civil partnership between the deceased and me was terminated or was found to be void under the Civil Partnerships Act 2011 sections 18 or 30 respectively, however by the deceased's will the deceased expressed an intention that my appointment as executor would not be revoked.

If a will and deceased died on or after 5 June 2017 and applicant is surviving de facto partner

*The de facto relationship between the deceased and me had not ended.

If a will and deceased died on or after 5 June 2017 and de facto relationship between the applicant and deceased had ended 9. *The de facto relationship between the deceased and me had ended, however by the deceased's will the deceased expressed an intention that my appointment as executor would not be revoked.

If deceased died intestate

10. *The deceased died intestate and his/her gross estate in Queensland at the date of death did not exceed \$300,000.

*rule through if not applicable

as authorised under the relevant Oaths/Evidence Act

AND I make this solemn declaration conscientiously believing the same to be true and by virtue of the provisions of the Oaths Act 1867 (Qld).#

The form of wording should comply with the appropriate Oaths/Evidence Act under which the declaration is being made. Note a declaration under the Oaths Act 1867 (Qld) can only be taken by the persons listed in section 13 of that Act.

J E Phelps				
	signature			
JOHN ERIC PHELPS				
	full name			
Solicitor	Ovelification	20/06/2017	H P Brown	
Witness as authorised under the relevant Oaths/Evidence Act	Qualification	20/06/2017 Execution Date	Applicant'	s Signature
	signature			
	full name			
	qualification	1 1		
Witness		Execution Date	Applicant'	s Signature

Land Title Act 1994, Land Act 1994 and Water Act 2000

TRANSMISSION APPLICATION FOR REGISTRATION AS DEVISEE/LEGATEE

Form 6 Version 8 Page 1 of 3

Dealing Number



OFFICE USE ONLY

Privacy Statement

Collection of information from this form is authorised by legislation and is used to maintain publicly searchable records. For more information see the Department's website.

Lodger (Name, address, E-mail & phone number) PHELPS & FOX **SOLICITORS 48 CREEK STREET BRISBANE QLD 4000** mail@phelpsfox.com.au (07) 3227 4646

Lodger Code (if any) 205

1.	Deceased's Name JAMES MICHAEL BROWN		
2.	Lot on Plan Description		Title Reference
	LOT 1 ON RP145344		16561151
	Interest held by deceased FEE SIMPLE te: A Form 24A - Property Information (Transmod Title Act 1994), "State leasehold" (Land Active Property Information (Land Active Property Information (Transmod Property Informatio		rm where interest being transmitted is "fee simple"
4.	Applicant Given Names	Surname	(include tenancy if more than one)
	PATRICIA ALICE	BROWN	
5.	Document(s) deposited		
<u>*(</u> *F	Grant of probate Grant of letters of administration with the Reseal of grant of representation Exemplification of grant of representation)	
*(sued by the Supreme Court of Queens Frant of representation Exemplification of grant of representation) other than from Qu	
	Original last will of the deceased and an (Qld) or equivalent evidence from another.		by the Registry of Births, Deaths & Marriages
*rı	ule through if not applicable		
			·

6. Request

In accordance with the particulars disclosed in the attached declaration and the consent of the (entitled) personal representative having been given, it is requested that the applicant be registered as proprietor of the above interest in accordance with this claim.

Witnessing officer must be aware of his/her obligations under section 162 of the Land Title Act 1994 Separate executions are required for each applicant. Signatories are to provide to the witness, evidence that they are the person entitled to sign the instrument (including proof of identity).

Witnessing Officer	qualification	/ / Execution Date	Applicant's or Solicitor's Signature
	full name		
	signature		
Witnessing Officer	qualineation	Execution Date	Applicant's or Solicitor's Signature
SOLICITOR		20/07/2017	P A Brown
GREGORY HAROLD WILSTON	full name		
G H Wilston	signature		

(Witnessing officer must be in accordance with Schedule 1 of the Land Title Act 1994 e.g. Legal Practitioner, JP, C Dec) Note: A Solicitor is required to print full name if signing on behalf of the Applicant and no witness is required in this instance

I, PATRICIA ALICE BROWN

of 24 Buck Street, Carina

in the State of Queensland

do solemnly and sincerely declare that:

- 1. The applicant is the devisee / legatee under the last will of the deceased.
- 2. *The land described in clause of the will is the land described in item 2 on Form 6.

To be completed where the land in item 2, on Form 6, is specifically identified other than by way of lot on plan description

- 3. The information contained on the attached Form 24A is true and correct.
- 4. If a will
 - *(a) The deceased did not marry on or after the date of execution of the will.
 - *(b) The deceased married me on or after the date of execution of the will however, our marriage was solemnised on or after 1 April 2006 and I was married to the deceased at the date of his/her death.
 - *(c) The deceased did not enter into a civil partnership on or after the date of execution of the will.
 - *(d) The deceased entered into a civil partnership with me on or after the date of execution of the will and I was in a civil partnership with the deceased at the time of his/her death.
- 5. If deceased died before 1 April 2003
 - *(a) Neither I nor a spouse of mine was a witness to the execution of the will.

If deceased died on or after 1 April 2003 but before 1 April 2006

*(b) Neither I nor a spouse of mine as defined by section 5AA of the Succession Act 1981 was a witness to the execution of the will-

If deceased died on or after 1 April 2006

- (c) *(i) I was not a witness to the execution of the will.
 - *(ii) I was a witness to the execution of the will but documentation is deposited herewith evidencing the application of section 11(3) of the Succession Act 1981.
- *I have caused a search to be made and find that no grant of administration of the estate of the deceased (including a reseal) has been made, applied for, or caveated against in Queensland.
 Only required if the will is not proved or not resealed in Queensland
- 7. *The marriage between the deceased and me had not been dissolved nor had any proceedings for annulment been commenced.

Required if the applicant is surviving husband or wife of the deceased and has not been granted a grant of representation in Queensland

- 8. *The marriage between the deceased and me was dissolved/annulled on or after 1 April 2006 however, by the deceased's will the deceased expressed an intention that my entitlement as a beneficiary not be revoked.
- 9. *The civil partnership between the deceased and me had not been terminated nor found to be void under the Civil Partnerships Act 2011 sections 18 or 30 respectively.

Required if the applicant is survivor of a civil partnership and has not been granted a grant of representation in Queensland

- 10. *The civil partnership between the deceased and me was terminated or found to be void under the Civil Partnerships Act 2011 sections 18 or 30 respectively, however, by the deceased's will the deceased expressed an intention that my entitlement as a beneficiary not be revoked.
- 11. If deceased died on or after 5 June 2017
 - *(a) The de facto relationship between the deceased and me had not ended.

Required if the applicant is surviving de facto partner of the deceased and has not been granted a grant of representation in Queensland

*(b) The de facto relationship between the deceased and me had ended, however by the deceased's will the deceased expressed an intention that my entitlement as beneficiary not be revoked.

* rule through if not applicable

AND I make this solemn declaration conscientiously believing the same to be true and by virtue of the provisions of the Oaths Act 1867 (Qld).#

The form of wording should comply with the appropriate Oaths/Evidence Act under which the declaration is being made. Note a declaration under the *Oaths Act 1867* (Qld) can only be taken by the persons listed in section 13 of that Act.

G H Wilston		
signature		
GREGORY HAROLD WILSTON		
full name		
SOLICITOR		P A Brown
Qualification	20/06/2017	
Witness	Execution Date	Applicant's Signature
As authorised under relevant Oaths/Evidence Act		

PATRICIA	ALICE	BROWN

of 24 Buck Street, Carina, Queensland

declare that:

- *I am the person to whom the grant of representation was made.
- *I am the person named as executor in the original last will.
- *I am entitled to be the personal representative of the deceased by virtue of

All just debts and funeral expenses have been paid and testamentary expenses have been adequately provided for. Legacies, if any, have been paid or adequately provided for.

AND I consent to this application.

G H Wilston		
signature GREGORY HAROLD WILSTON		
SOLICITOR full name		P A Brown
Witnessing Officer qualification	20/06/2017 Execution Date	Personal Representative's Signature
(Witnessing officer must be in accordance with Schedule 1 of Land Title Act 1994 eg Legal Practitioner, JP, C Dec)		
signature		
full name		
qualification	1 1	
Witnessing Officer	Execution Date	Personal Representative's Signature
(Witnessing officer must be in accordance with Schedule 1		

(Witnessing officer must be in accordance with Schedule of Land Title Act 1994 eg Legal Practitioner, JP, C Dec)

^{*}rule through if not applicable

Guide to Completion of Form 5

Item 1 [5-4010]

Insert the name, as recorded, of the deceased registered owner or holder of the interest.

Where a personal representative of an estate is recorded on title (original personal representative) and a new personal representative is appointed before the estate was fully administered, Item 1 must be expanded in the following manner:

'[name of the deceased original proprietor or holder] currently registered in the name of [name of the original personal representative] as personal representative.'

Item 2 [5-4020]

Insert the details of the lot which is being transmitted or the lot over which the interest being transmitted is registered. For further information see part 1 – Transfer, esp [1-2020].

More than one lot on plan description may be included in this Item and if the space provided is insufficient, a Form 20 – Enlarged Panel should be used. A separate application is required for the transmission of different interests. For more information see [59-2020].

Item 3 [5-4030]

The following must be inserted:

- The interest held by the deceased; and
- Where the interest held by the deceased constitutes only part of a lot or interest the share as a fraction (e.g. $\frac{1}{4}$, $\frac{1}{2}$).

For example:

Whole of a lot or interest	Part of a lot or interest
'Fee Simple'	'½ interest in Fee Simple'
'Lease No. G123456'	'½ interest in Lease No. G123456'
'Mortgage No. 701543622'	'½ interest in Mortgage No. 701543622'
'State Lease'	'½ interest in State Lease'
'Water Allocation'	'½ interest in Water Allocation'

Item 4 [5-4040]

Insert the applicant's full name. This should coincide with the name of the person in whose favour the grant of representation (referred to in Item 5) was made. Where the Form 5 is supported by a Queensland Reseal of Probate, the person claiming the estate in the application must be the person who submitted the documents to the Court for reseal and is named on the face of the reseal.

In the case of a (trustee) company, its Australian Company Number should be provided.

Complete the postal address of the applicant(s) for service of notice if the deceased was:

- a registered owner of a freehold lot; or
- a holder of a lease or licence under the *Land Act 1994*; or
- a holder of a water allocation.

Item 5 [5-4050]

The relevant category of document/s deposited in support of the Transmission Application must be identified here. The inapplicable category must be ruled through or deleted.

Refer to [60-1030] for information relating to the deposit of supporting documentation.

Item 6 [5-4060]

Execution and dating of the Transmission Application is required as indicated on the Form. As noted on the Form, the Application may be signed by a solicitor on behalf of the applicant and no witness is required in this instance. However, the solicitor **must** print his/her full name immediately below the signature.

Where the Transmission Application is made pursuant to a Queensland recognised grant or an Exemplification of a Queensland recognised grant that has not been resealed by the Supreme Court, the signing party declares that a search has been conducted that shows no Grant of Representation of the estate of the deceased (including a reseal) has been made, applied for, or caveated against in Queensland. The date that the search was conducted must be inserted as the **Date of Queensland Court File Search**. In practice, the search should be conducted immediately prior to the execution of the Application, which should be lodged promptly thereafter.

Where the Application is made pursuant to a Queensland Grant of Representation (including a Queensland recognised grant that has been resealed by the Supreme Court) or Exemplification of Queensland Grant of Representation the declaration does not apply and the **Date of Queensland Court File Search** can be left blank.

[5-4070] deleted

Declaration by Applicant

[5-4080]

In the usual case, no additional declaration by the applicant is required and it will be noted that the Form does not incorporate a declaration as an annexure like a Form 5A or Form 6. However, if the deceased's name as recorded in the Register differs from the deceased's name as shown in the deposited grant of representation or reseal, a statutory declaration confirming that they are one and the same person is required.

For example:

'The George Brown shown as the registered proprietor of Lot [no.] is one and the same person as the George Howard Brown referred to in the grant of probate deposited with the Form 5 application dated the... day... of 20...'.

If the differences are significant, the Registrar may require the grant to incorporate, as an alias, the name of the deceased as recorded in the register.

Documentation to be Lodged

[5-4090]

The following documentation must be lodged to register the transmission:

(1) Form 5;

Updated: 31 May21 June 2021 5, 5A & 6 – 20

(2) One of the following*:

probate (either original or Supreme Court office copy);

or

reseal of probate;

or

letters of administration;

or

where there is an order to administer or an order to administer in intestacy, certificate of authority and Supreme Court office copy of the will;

or

election to administer and certificate of authority;

or

a grant of representation or an exemplification of a grant of representation from a jurisdiction to which the *British Probates Act 1898* (Qld) applies (a Queensland recognised grant);

- (3) declarations and evidence to establish identity, if name changes are involved; and
- (4) ^{2, 3}for a water allocation title:
 - (a) Form W2F152 Notice to registrar of water allocations of existence of supply contract (for water allocations managed under a Resource Operations Licence) see Part 49, esp [49-0020]; or
 - (b) Water Allocation Dealing Certificate (for water allocations not managed under a Resource Operations Licence) see Part 49, esp [49-0060]; and
 - (c) a Form W2F164 Acknowledgement notice for water allocation to which a distribution operations licence applies (for water allocations subject to a Distribution Operations Licence) see Part 49, esp. [49-2080].
- * Please note that the documents listed in (2) are not provided to the Titles Registry with a Form 5 (electronic) Transmission Application by Personal Representative prepared and lodged through Electronic Conveyancing. The Subscriber representing the applicant/s will insert relevant particulars of any grant in the relevant panel in the form, make certifications in accordance with the Participation Rules (Queensland) for electronic conveyancing and retain a copy of the Grant of Representation as Supporting Evidence.

Guide to Completion of Form 5A

Item 1 [5-4100]

Insert the name, as recorded, of the deceased registered owner or holder of the interest.

Item 2 [5-4110]

Insert the details of the lot which is being transmitted or the lot over which the interest being transmitted is registered. For further information see Part 1 – Transfer, esp [1-2020].

More than one lot on plan description may be included in this Item and if the space provided is insufficient, a Form 20 – Enlarged Panel should be used. A separate application is required for the transmission of different interests. For more information see [59-2020].

Item 3 [5-4120]

The following must be inserted:

- The interest held by the deceased; and
- Where the interest held by the deceased constitutes only part of a lot or interest the share as a fraction (e.g. $\frac{1}{4}$, $\frac{1}{2}$).

For example:

Whole of a lot or interest	Part of a lot or interest
'Fee Simple'	'½ interest in Fee Simple'
'Lease No. G123456'	'½ interest in Lease No. G123456'
'Mortgage No. 701543622'	'½ interest in Mortgage No. 701543622'
'State Lease'	'½ interest in State Lease'
'Water Allocation'	'1/2 interest in Water Allocation'

Item 4 [5-4130]

Insert the applicant's full name. In the case of a company, its Australian Company Number should be provided.

Complete the postal address of the applicant(s) for service of notice if the deceased was:

- a registered owner of a freehold lot; or
- a holder of a lease or licence under the *Land Act 1994*; or
- a holder of a water allocation.

Item 5 [5-4140]

The document/s deposited in support of the application must be identified or detailed here.

Any inapplicable documents indicated on the Form must be ruled through or deleted. Refer to [60-1030] for information relating to the deposit of supporting documentation.

If the certificate of death of the registered owner or holder of an interest is being deposited, the cause of death should be checked to ensure that it does not suggest a lack of testamentary capacity at the time the will was made. If it does, a letter from a registered medical practitioner stating, in his/her opinion, at the date of execution of the will the testator had testamentary capacity to make a will or a statutory declaration from a solicitor who witnessed the will setting

Updated: 31 May21 June 2021 5, 5A & 6 – 22

out how the solicitor satisfied himself/herself as to the testator's testamentary capacity, will be required.

Item 6 [5-4150]

Execution and dating of the Transmission Application is required as indicated on the Form. As noted on the Form, the Application may be signed by a solicitor on behalf of the applicant and no witness is required in this instance. However, the solicitor **must** print his/her full name immediately below the signature.

Declaration by Applicant

[5-4160]

The document/s deposited will be those necessary to establish the entitlement to be the personal representative of the deceased. In the case of an application by the executor of any unproved will, the original will and the certificate of death of the deceased are likely to be the only documents required.

As the Form is used in different circumstances, it is necessary to comment separately on the declarations required for the separate circumstances in which the Form is used. This Form of Transmission Application is used where:

- (a) the deceased registered owner or holder of an interest left a will and the applicant is or is entitled to be the deceased's personal representative or, in the opinion of the Registrar, would succeed in an application for a grant of representation (i.e. probate or letters of administration with the will annexed); or
- (b) in the case of an intestacy, the applicant would be entitled, in the opinion of the Registrar, to obtain a grant of letters of administration (but has not obtained such a grant); and:
 - (i) the gross value of the deceased's estate in Queensland, other than property held by the deceased as a joint tenant, was not over \$300,000 (or such other amount as may be prescribed by regulation); and
 - (ii) six months have elapsed from the date of death of the intestate.

A declaration in the prescribed Form 5A annexure must be completed and lodged with the Transmission Application. The statements required to be included or deleted are indicated on the declaration.

Paragraph 1 [5-4170]

This paragraph may require the applicant to state the basis upon which he/she is entitled to be the personal representative. For example, if the instituted executor has died or renounced and the substituted executor is the applicant, this should be made clear and the relevant certificate of death or renunciation must be deposited. Similarly, if the applicant is the surviving executor, this should be made clear and a copy of the certificate of death of the deceased executor should be deposited with the Application. In these circumstances, the statement which should appear in paragraph 1 might be:

- '(a) The applicant is the surviving executor appointed under the will referred to above.
- (b) AB, the other executor so appointed, died on 10 July 1992 as appears by the office copy of certificate of death deposited herewith.'

If the applicant is entitled to appointment as an administrator with the will annexed, the evidentiary statements required to establish this are the same as are required by the Supreme Court of Queensland in an application for a grant of letters of administration with the will annexed. It may be that the basis of entitlement can be stated, such as 'The executor AB appointed by the will referred to above has died (certificate of death deposited herewith) and I am the sole residuary beneficiary'. In such a case, the space provided on the Form may be sufficient.

Where there is insufficient space on the single page declaration annexed to Form 5A for all declarants to execute on the single page of the declaration, separate declarations must be completed and executed. (Copies of certificates of death, original renunciations and/or consents should be referred to as 'deposited' with the Application).

If the situation is that referred to in paragraph (b) above (intestacy), paragraph 1 will require the applicant to establish his/her entitlement to a grant of letters of administration.

Prior to 1 April 2003, s. 5 of the *Succession Act 1981* included a definition of 'de facto spouse' to provide for a sharing by a de facto spouse of the estate of a person who died intestate.

Section 5AA of the Succession Act now includes the definition of a spouse generally as 'the person's husband or wife; or de-facto partner, as defined in the *Acts Interpretation Act 1954* (the AIA), section 32DA; or civil partner, as defined in the AIA, schedule 1'.

Where a Grant of Letters of Administration in Queensland of an intestate's estate has not been made and the deceased died on or after 1 May 1998, if in an application of this type the applicant is:

(a) the deceased spouse, the following is required:

for a death between 1 May 1998 and 31 March 2003, inclusive -

• a statement that he/she is the spouse of the deceased and the deceased was not survived by a de facto spouse as defined by s. 5 of the *Succession Act 1981* as in force at the date of death of the deceased.

for a death on or after 1 April 2003 –

- a statement that he/she/they is/are the surviving spouse/s of the deceased as defined by s. 5AA of the *Succession Act 1981*.
- (b) the deceased's de facto spouse, the following is required:

for a death between 1 May 1998 and 31 March 2003, inclusive –

- a statement that he/she is the de facto spouse of the deceased as defined by s. 5 of the *Succession Act 1981*, as in force at the date of death of the deceased, and that the deceased was not survived by a spouse.
- (c) the deceased's child, the following is required:

for a death between 1 May 1998 and 31 March 2003, inclusive –

a statement that he/she is a child of the deceased and that the deceased was not survived by a spouse or a de facto spouse as defined by s. 5 of the *Succession Act* 1981 as in force at the date of death of the deceased.

for a death on or after 1 April 2003 –

• a statement that he/she is a child of the deceased and the deceased was not survived by a spouse as defined by s. 5AA of the *Succession Act 1981*.

The applicant child of the deceased must also identify, by name, all the children of the deceased who survived the deceased and their dates of birth.

However, if the deceased was survived by more than one child, as many as four children may apply as personal representatives.

Section 610 (Priority for letters of administration) of the Uniform Civil Procedure Rules 1999 requires that a person with a higher priority to the applicant must be accounted for (e.g. if a child of the deceased is the applicant and the deceased was survived by a spouse/de facto spouse, the spouse/de facto spouse must renounce his/her right to administer the deceased's estate).

Paragraph 2 [5-4173]

The 'search' which this paragraph states as having been caused to be made is the same as the one required in an application for a grant of representation. It is not necessary to lodge any evidence that the search referred to in this paragraph has been made, nor is it necessary to specify the date on which the search was made. In practice, the search should be conducted immediately prior to the execution of the Application, which should be lodged promptly thereafter.

Paragraph 3 [5-4176]

As indicated on the form the inapplicable clauses must be ruled through.

Paragraph 4 [5-4179]

When the husband or wife of the deceased is the applicant in a Form 5A, and the marriage between the deceased and the spouse has not been dissolved or annulled, then this must be indicated by retaining paragraph 4.

Paragraph 5 [5-4182]

When the former husband or wife of the deceased is the applicant in Form 5A, and the divorce or annulment occurred on or after 1 April 2006, and a contrary intention appears in the will that the former husband or wife is entitled despite the divorce or annulment, then this must be indicated by retaining paragraph 5.

Paragraph 6 [5-4184]

When the surviving civil partner of the deceased is the applicant in a Form 5A, and the civil partnership between the deceased and the civil partner had not been terminated or has not been found to be void under section 18 or 30 of the *Civil Partnerships Act 2011*, then this must be indicated by retaining paragraph 6.

Paragraph 7 [5-4188]

When the former civil partner of the deceased is the applicant in a Form 5A, and the civil partnership between the deceased and the civil partner had been terminated or has been found to be void under section 18 or 30 of the Civil Partnerships Act, and a contrary intention appears in the will that the civil partner's appointment as executor would not be revoked despite the termination or finding, then this must be indicated by retaining paragraph 7.

Paragraph 8 [5-4189]

When the surviving de facto partner of the deceased is the applicant in a Form 5A, and the de facto relationship between the deceased and the de facto partner had not ended, then this must be indicated by retaining paragraph 8.

Paragraph 9 [5-4190]

When the former de facto partner of the deceased is the applicant in a Form 5A, and the de facto relationship between the deceased and the de facto partner had ended, and a contrary intention appears in the will that the de facto partner's appointment as executor would not be revoked despite the ending of the de facto relationship, then this must be indicated by retaining paragraph 7.

Paragraph 10 [5-4191]

Substantiation of the statement that the gross value of the estate in Queensland does not exceed \$300,000 is **not** required. The Registrar relies on the applicant's statement in the declaration.

General Comments [5-4200]

Separate executions are required for each declarant. Where there is sufficient space on the single page annexure to Form 5A, it is permissible for more than one declarant to make and execute the declaration on the single page annexure. However, where there is insufficient space for all declarants to execute on the same single page declaration, separate declarations must be completed and executed.

If the applicant is to execute the declaration outside of Queensland, the appropriate form of attestation clause should be used. Refer to [60-0260] regarding the requirements for the form of declarations for other jurisdictions.

Although not required to be disclosed, if the lot or interest is an asset of a partnership or the deceased was the undisclosed sole trustee of it, the Form 5A may be inappropriate as a grant of representation may be necessary to enable the trust to be assumed. Such lot or interest should **not** be dealt with by way of a 'limited transmission', i.e. a recording of the personal representative as 'personal representative – trust' or 'personal representative – partnership'. The personal representative would be recorded (by the transmission application) as 'personal representative'. Once this has occurred, these other equities can be dealt with by way of the appropriate Form 1 – Transfer (e.g. a Form 1 – Transfer to Trustees (see [1-2380] and [1-2390])).

As previously noted, a Transmission Application may be registered in these circumstances only after six months from the date of death, where no letters of administration have been granted in that time and where the gross estate of the intestate in Queensland, other than property held by the deceased as a joint tenant, was not over \$300,000 (or as otherwise prescribed by regulation).

Documentation to be Lodged

[5-4210]

The following documentation must be lodged to register the transmission:

- (1) Form 5A;
- (2) documents referred to as 'deposited' in Item 5 of the Transmission Application;
- (3) Form 20 and supplementary statutory declaration/s, as appropriate; and
- (4) for a water allocation title:

- (a) Form W2F152 Notice to registrar of water allocations of existence of supply contract (for water allocations managed under a Resource Operations Licence) see Part 49, esp. [49-0020]; or
- (b) Water Allocation Dealing Certificate (for water allocations not managed under a Resource Operations Licence) see Part 49, esp. [49-0060]; and
- (c) Form W2F164 Acknowledgement notice for water allocation to which a distribution operations licence applies (for water allocations subject to a Distribution Operations Licence) see Part 49, esp. [49-2080].

Guide to Completion of Form 6

Item 1 [5-4220]

Insert the name, as recorded, of the deceased registered owner or holder of the interest.

Item 2 [5-4230]

Insert the details of the lot which is being transmitted or the lot over which the interest being transmitted is registered. For further information see Part 1 – Transfer, esp [1-2020].

More than one lot on plan description may be included in this Item and if the space provided is insufficient, a Form 20 – Enlarged Panel should be used. A separate application is required for the transmission of different interests. For more information see [59-2020].

Item 3 [5-4240]

The following must be inserted:

- The interest held by the deceased; and
- Where the interest held by the deceased constitutes only part of a lot or interest the share as a fraction (e.g. $\frac{1}{4}$, $\frac{1}{2}$).

For example:

Whole of a lot or interest	Part of a lot or interest
'Fee Simple'	'½ interest in Fee Simple'
'Lease No. G123456'	'½ interest in Lease No. G123456'
'Mortgage No. 701543622'	'½ interest in Mortgage No. 701543622'
'State Lease'	'½ interest in State Lease'
'Water Allocation'	'1/2 interest in Water Allocation'

Item 4 [5-4250]

If there is more than one applicant, their entitlement should be shown, e.g. 'as joint tenants' or 'as tenants in common in equal shares' or 'as tenants in common in the shares of one-third and two-thirds respectively', etc as the case may be.

Item 5 [5-4260]

The document/s deposited in support of the Transmission Application should be identified here. The inapplicable documents indicated on the Form must be deleted. Refer to [60-1030] for information relating to the deposit of supporting documentation.

If the certificate of death of the registered owner or the holder of an interest is being deposited, the cause of death should be checked to ensure that it does not suggest a lack of testamentary capacity at the time the will was made. If it does, a letter from a registered medical practitioner stating, in his/her opinion, at the date of execution of the will the testator had testamentary capacity to make a will or a statutory declaration from a solicitor who witnessed the will setting out how the solicitor satisfied himself/herself as to the testator's testamentary capacity, will be required.

Item 6 [5-4270]

Execution and dating of the Transmission Application is required as indicated on the Form. As noted on the Form, the Application may be signed by a solicitor on behalf of the applicant and no witness is required in this instance. However, the solicitor **must** print his/her full name immediately below the signature.

Declaration by Applicant

[5-4280]

A declaration in the prescribed Form 6 annexure must be completed and deposited with the Application. The statements required to be included or completed are indicated on the declaration. However, some paragraphs are deserving of comment.

Paragraph 1 [5-4290]

Where the devisee/legatee is a corporation, this paragraph should be varied to begin 'The applicant is' (not 'I am'). The declarant should include a statement that he/she is authorised to make the declaration on the corporation's behalf. Further, even in the normal case where the applicant declares that he/she is the devisee/legatee, additional identification or evidence of entitlement may be required, for example, where:

- (a) the applicant is not named or is named differently in the will and/or is a substituted beneficiary; or
- (b) the effectiveness of the devise/legacy depends, as a matter of law, on other conditions being fulfilled.

In either of these circumstances, evidence must be provided to establish the entitlement of the applicant to the devise/legacy.

The Registrar does not require evidence of the payment of legacies and debts.

Examples falling within (a) above are as follows:

(i) Where the devise/legacy is to a class such as 'to such of my children as shall survive me'. Here, the applicant must give details of the testator's children, including age, and make it clear that, if a child has failed to survive the testator, that child died without issue. Otherwise, the implications of s. 33N of the *Succession Act 1981* must be considered (i.e. the entitlement of the deceased child's issue to take the deceased child's share). An appropriate statement in this Item might be:

'The deceased left as his only children surviving him, us, your declarants.'

'No child of the deceased predeceased him.'

'AB, the only other child of the deceased, died on 10 January 1985 as appears by the office copy certificate of death deposited herewith, without issue.'

Note that s. 65 of the *Succession Act 1867* continues to have relevance where the will was executed prior to 1 January 1982 (the commencement date of the *Succession Act 1981*) and the deceased died prior to 1 April 2006.

- (ii) If the devisee/legatee is named 'Albert Brown' in the will, but his correct name is 'Albert William Brown', then no statement is required to identify them as one and the same. However, a significant difference, e.g. in the surname, will require explanation.
- (iii) If the applicant received his/her entitlement to claim by virtue of being a substituted or residuary beneficiary, then particulars of the predeceasing of the primary beneficiary should be declared and an office copy certificate of death of the primary beneficiary should be deposited with the Application. The statement required might be:

'I am the substituted beneficiary of the land described in Item 2, AB the primary beneficiary having predeceased the deceased as appears by the office copy certificate of death deposited herewith.'

Where the primary beneficiary was 'issue' of the testator, the relevance of s. 33N of the *Succession Act 1981* should be addressed as discussed in example (i) above. Again, the relevance of s. 65 of the *Succession Act 1867* should also be considered.

Examples falling within (b) above are as follows:

(i) If the applicant is required by the will to have attained a certain age or met a certain qualifying condition (e.g. to have married), then evidence will be required showing that the age or other condition has been met.

If the provisions of ss. 28, 29 or 30 of the *Succession Act 1981* or the comparable sections that replaced those sections from 1 April 2006 as contained in Division 5 of Part 2 of the *Succession Act 1981* appear to affect the devise or legacy, appropriate evidence would need to be provided to establish entitlement.

Paragraph 2 [5-4300]

Please complete as requested in the paragraph on the form.

Paragraph 3 [5-4303]

As indicated on the form the information contained in the Form 24 must be true and correct.

Paragraph 4 [5-4305]

As indicated on the form the inapplicable clauses must be ruled through.

Paragraph 5 [5-4307]

As indicated on the form the inapplicable clauses must be ruled through.

Paragraph 6 [5-4310]

As indicated on the form, this paragraph is relevant only where the applicant's claim is pursuant to an unproven will.

Paragraph 7 [5-4320]

When the husband or wife of the deceased is the applicant in a Form 6, and the application is not supported by a grant of representation in Queensland, then he/she must indicate that the marriage between the deceased and the husband or wife has not been dissolved or annulled by retaining paragraph 7.

Paragraph 8 [5-4322]

When the husband or wife is the applicant in a Form 6, and the marriage between the deceased and the applicant was dissolved or annulment occurred on or after 1 April 2006, and a contrary intention appears in the will that the former husband or wife is entitled despite the divorce or annulment, then this must be indicated by retaining paragraph 8.

Paragraph 9 [5-4324]

When the surviving civil partner is the applicant in a Form 6, and the civil partnership between the deceased and the civil partner had not been terminated or has not been found to be void under section 18 or 30 of the *Civil Partnerships Act 2011*, then this must be indicated by retaining paragraph 9.

Paragraph 10 [5-4326]

When the former civil partner of the deceased is the applicant in a Form 6, and the civil partnership between the deceased and the civil partner had been terminated or has been found to be void under section 18 or 30 of the Civil Partnerships Act, and a contrary intention appears in the will that the former civil partner's entitlement as beneficiary not be revoked, then this must be indicated by retaining paragraph 10.

Paragraph 11 [5-4327]

When the surviving de facto partner of the deceased is the applicant in a Form 6, and the de facto relationship between the deceased and the de facto partner had not ended, then this must be indicated by retaining paragraph 11(a).

When the former de facto partner of the deceased is the applicant in a Form 6, and the de facto relationship between the deceased and the de facto partner had ended, and a contrary intention appears in the will that the de facto partner's entitlement as beneficiary would not be revoked despite the ending of the de facto relationship, then this must be indicated by retaining paragraph 11(b).

General Comments [5-4330]

Separate executions are required for each declarant. Where there is insufficient space on the annexure to Form 6 for declarants to make and execute on the annexure, additional declarations must be completed.

If the applicant is to execute the declaration outside of Queensland, the appropriate form of attestation clause should be used. Refer to [60-0260] regarding the requirements for the form of declarations for other jurisdictions.

Consent of Personal Representative

[5-4340]

This part of the Form requires the completion of the name and address of the personal representative or person entitled to appointment as such and requires the deletion of the inapplicable items.

As with a devisee/legatee, if the unproven will showed the executor's name as 'Alice Brown', but her correct name was 'Alice Emily Brown', no evidence is required to identify them as one and the same. However, a significant difference (e.g. in the surname) will require an explanation.

It is necessary to insert in this section of the Form the basis of entitlement to be the personal representative. Where the Form 6 is supported by a Queensland Reseal of Probate, the person entitled to consent to the transmission as personal representative is the person whose name appears on the face of the reseal.

The execution of the consent by the personal representative must be witnessed by a person qualified in accordance with s. 161 of the *Land Title Act 1994* or s. 310 of the *Land Act 1994*.

A personal representative, without a grant of representation in Queensland, who is not the applicant must make a statutory declaration with any relevant paragraphs from the Form 5A Declaration by Applicant annexure (with "applicant" replaced with "personal representative"). For example, if the personal representative was:

- the current or former husband or wife of the deceased paragraphs 4 and 5 (see [5-4179] and [5-4182]); or
- the current or former civil partner of the deceased paragraphs 6 and 7 (see [5-4184] and [5-4188]); or
- the current or former de facto partner of the deceased paragraphs 8 and 9 (see [5-4189] and [5-4190]).

General Comments [5-4350]

The consent of the personal representative is required even if the personal representative and the applicant are one and the same.

Separate executions are required for each personal representative consenting to a Form 6.

It is noted that the consent incorporates statements regarding the payment of or provision for just debts, funeral and testamentary expenses and legacies. The Registrar does not require evidence that these matters have been attended to. It is the personal representative's responsibility. These statements are incorporated to replace the need for a declaration relating to these issues by alerting personal representatives to some basic matters they should consider before consenting to the application.

Appropriation [5-4355]

Where an appropriation has taken place in the course of administering the estate, a Form 6 will be permitted provided that it is accompanied by a declaration from the personal representative stating, if such is the case:

- an appropriation has occurred during the course of administering the deceased's estate;
- the provisions of s. 33(1)(1) of the *Trusts Act 1973* have been complied with; and
- no application has been made to the Court to vary the appropriation.

Documentation to be Lodged

[5-4360]

The following documentation must be lodged to register the transmission:

- (1) Form 6;
- (2) those referred to as 'deposited' as set out in Item 5 of the Transmission Application;
- (3) supplementary statutory declaration/s, as appropriate;
- (4) for fee simple, a State tenure (State lease or licence) and a water allocation title a Form 24A Property Information (Transmission Application);
- ¹for fee simple or a State tenure (State lease or licence) a Form 25 Foreign Ownership Information, if applicable (see [25-0020] and [25-0030]); and
- (6) ^{2,3} for a water allocation title:
 - (a) Form W2F152 Notice to registrar of water allocations of existence of supply contract (for water allocations managed under a Resource Operations Licence) see Part 49, esp. [49-0020]; or
 - (b) Water Allocation Dealing Certificate (for water allocations not managed under a Resource Operations Licence) see Part 49, esp. [49-0060]; and
 - (c) Form W2F164 Acknowledgement notice for water allocation to which a distribution operations licence applies (for water allocations subject to a Distribution Operations Licence) see Part 49, esp. [49-2080].

[5-6000] deleted

eConveyancing

[5-5000]

Electronic Conveyancing and Electronic Conveyancing Document [5-5010]

Electronic Conveyancing (or eConveyancing) is the term used to refer to the electronic preparation, lodgement, processing and registration of instruments and other documents (Electronic Conveyancing Documents) for the purposes of the *Land Title Act 1994*, *Land Act 1994* and other titling legislation. It is an alternative to the traditional 'paper based' conveyancing system which involves the manual completion, execution and lodgement of paper forms either at a Titles Registry lodgement office, by post or through eLodgement.

An Electronic Conveyancing Document is a document under the Electronic Conveyancing National Law (Queensland) (the ECNL) that is lodged electronically through an Electronic Lodgment Network (see s. 14B of the *Land Title Act 1994* and s. 7 of the ECNL).

For more information, refer to Part 62 – eConveyancing.

The terms Electronic Conveyancing and eConveyancing are used interchangeably in this Part and throughout the Land Title Practice Manual.

Scope Restrictions

[5-5100]

Refer to the <u>Titles Registry Electronic Conveyancing web page</u> for the list of transactions currently available through eConveyancing.

Prescribed Requirements – Form 5 (electronic)

[5-5200]

Under the Participation Rules (Queensland) a Prescribed Requirement is a published requirement of the Registrar that Subscribers to an Electronic Lodgment Network are required to comply with.

The following are prescribed requirements under the Participation Rules (Queensland) for Subscribers that are completing and digitally signing a Form 5 (electronic):

- 5-001 the Subscriber must retain as supporting evidence (refer to Rule 6.6 of the Participation Rules (Queensland)) a copy of the Grant of Representation that is the Evidentiary basis for the Transmission Application (e.g. a copy of the Queensland Grant of Probate).
- 5-002 Where the Evidentiary basis of the Transmission Application (Item 5) is a *Queensland recognised grant** or an Exemplification of a *Queensland recognised grant**:
 - (1) a search must be made that shows that no Grant of Representation of the estate of the deceased (including a reseal) has been made, applied for, or caveated against in Queensland; and
 - (2) the Subscriber must retain evidence of the search (e.g. a copy of the search or a file note) as supporting evidence (refer to Rule 6.6 of the Participation Rules (Queensland)).
 - * A Queensland recognised grant is a grant of probate or letters of administration (within the meaning of the British Probates Act 1898 (Qld)) from a jurisdiction to which the British Probates Act applies. The relevant Regulation sets out that the British Probates Act currently applies to grants from other Australian states and territories, New Zealand and the United Kingdom of Great Britain and Northern Ireland.

Note: this requirement does not apply to a *Queensland recognised grant* that has been resealed by the Supreme Court of Queensland because this is a Queensland grant.

Attachments - Form 5 (electronic)

[5-5300]

Currently there is no requirement or provision for any document or evidence to be included as an attachment with a Form 5 (electronic) lodged through eConveyancing.

Execution and Certification

[5-5400]

The requirements for digitally signing and making certifications for an Electronic Conveyancing Document are contained in the Participation Rules (Queensland).

Electronic Form [5-5600]

Approved Electronic Form

[5-5610]

A Transmission Application by Personal Representative that is an Electronic Conveyancing Document must be lodged through an Electronic Lodgment Network in the form approved by the Registrar under s. 7 of the Electronic Conveyancing National Law (Queensland).

A representation of the electronic form approved by the Registrar under s. 7 of the Electronic Conveyancing National Law (Queensland) is shown on the following page.

TRANSMISSION APPLICATION B	Y PERSONAL REPRESENTATIVE
	Lodger Details:
Privacy Statement Collection of information from this form is authorised by legislation information see the Department's website.	n and is used to maintain publicly searchable records. For more
1. Deceased's Name	
Date of death:	
2. Lot on Plan Description	Title Reference
3. Interest held by deceased	
4. Applicant	
Address for service of notices to the applicant: (for rates purposes, etc.)	
5. Evidentiary basis for the Transmission Application	
Jurisdiction:	
Reference: Date of Queensland Court File Search:	
6. Request	
The applicant is the personal representative of the decease proprietor of the above interest in the land as personal repr	
Where the evidentiary basis of the Transmission Applicatio of a Queensland recognised grant – a search has been mathe deceased (including a reseal) has been made, applied I certify that:	de that shows no Grant of Representation of the estate of
Signed by:	
For On behalf of Dated:	

Electronic Form Examples

[5-5620]

TRANSMISSION APPLICATION BY PERSONAL REPRESENTATIVE

720015235

SY 202

07/01/2021 09:01:13

Lodger Details:

FRESH LEGAL SOLUTIONS UNIT 1 25 THE SPIT MAROOCHYDORE QLD 4558

Privacy Statement

Collection of information from this form is authorised by legislation and is used to maintain publicly searchable records. For more information see the Department's website.

1. Deceased's Name

JOHN MICHAEL BROWN Date of death: 01/12/2020

2. Lot on Plan Description

LOT 1 ON RP155755

Title Reference

16560051

3. Interest held by deceased

Fee Simple

4. Applicant

MARY ALICE BROWN

Address for service of notices to the applicant: 1 Doe Street (for rates purposes, etc.) Carina QLD 4152

5. Evidentiary basis for the Transmission Application

Queensland Grant of Representation

Reference: S 0001 of 2021

6. Request

The applicant is the personal representative of the deceased and it is requested that the applicant be registered as proprietor of the above interest in the land as personal representative.

Where the evidentiary basis of the Transmission Application is a Queensland recognised grant or an Exemplification of a Queensland recognised grant – a search has been made that shows no Grant of Representation of the estate of the deceased (including a reseal) has been made, applied for, or caveated against in Queensland.

I certify that:

- 1. The Certifier has taken reasonable steps to verify the identity of the applicant or his, her or its administrator or attorney.
- 2. The Certifier holds a properly completed Client Authorisation for the Conveyancing Transaction including this Registry Instrument or Document.
- 3. The Certifier has retained the evidence supporting this Registry Instrument or Document.
- 4. The Certifier has taken reasonable steps to ensure that this Registry Instrument or Document is correct and compliant with relevant legislation and any Prescribed Requirement.

Signed by:

John Ian Coates
For FRESH LEGAL SOLUTIONS
On behalf of
MARY ALICE BROWN

Dated: 07/01/2021

TRANSMISSION APPLICATION BY PERSONAL REPRESENTATIVE

720015236

PX 202

08/01/2021 09:01:13

Lodger Details:

TODEFF LEGAL SOLUTIONS UNIT 2 25 THE SPIT MAROOCHYDORE QLD 4558

Privacy Statement

Collection of information from this form is authorised by legislation and is used to maintain publicly searchable records. For more information see the Department's website.

1. Deceased's Name

JOHN MICHAEL BROWN

Date of death: 01/12/2020 Approximately

2. Lot on Plan Description

LOT 1 ON RP155755

Title Reference

16560051

3. Interest held by deceased

Fee Simple

4. Applicant

MARY ALICE BROWN

Address for service of notices to the applicant:

1 Hot Spot Lane

(for rates purposes, etc.)

SUMMER BAY NSW 2012

5. Evidentiary basis for the Transmission Application

Queensland recognised grant Jurisdiction: New South Wales Reference: 2020/21121

Reference. 2020/21121

Date of Queensland Court File Search: 07/01/2021

6. Request

The applicant is the personal representative of the deceased and it is requested that the applicant be registered as proprietor of the above interest in the land as personal representative.

Where the evidentiary basis of the Transmission Application is a Queensland recognised grant or an Exemplification of a Queensland recognised grant – a search has been made that shows no Grant of Representation of the estate of the deceased (including a reseal) has been made, applied for, or caveated against in Queensland.

I certify that:

- 1. The Certifier has taken reasonable steps to verify the identity of the applicant or his, her or its administrator or attorney.
- 2. The Certifier holds a properly completed Client Authorisation for the Conveyancing Transaction including this Registry Instrument or Document.
- 3. The Certifier has retained the evidence supporting this Registry Instrument or Document.
- 4. The Certifier has taken reasonable steps to ensure that this Registry Instrument or Document is correct and compliant with relevant legislation and any Prescribed Requirement.

Signed by:

John lan Coates For TODEFF LEGAL SOLUTIONS On behalf of

MARY ALICE BROWN

Dated: 08/01/2021

TRANSMISSION APPLICATION BY PERSONAL REPRESENTATIVE

720015238

SY 202

09/01/2021 09:01:13

Lodger Details:

JAZZY LEGAL SOLUTIONS UNIT 3 25 THE SPIT MAROOCHYDORE QLD 4558

Privacy Statement

Collection of information from this form is authorised by legislation and is used to maintain publicly searchable records. For more information see the Department's website.

1. Deceased's Name

JOHN MICHAEL BROWN

Date of death: 01/12/2020 - 03/12/2020

2. Lot on Plan Description

LOT 1 ON RP155755

Title Reference

16560051

3. Interest held by deceased

Fee Simple

4. Applicant

MARY ALICE BROWN

Address for service of notices to the applicant:

(for rates purposes, etc.)

2 Loch Downs Avenue MELBOURNE VIC 3001

5. Evidentiary basis for the Transmission Application

Exemplification of Queensland recognised grant

Jurisdiction: Victoria Reference: BS 20001/20

Date of Queensland Court File Search: 08/01/2021

6. Request

The applicant is the personal representative of the deceased and it is requested that the applicant be registered as proprietor of the above interest in the land as personal representative.

Where the evidentiary basis of the Transmission Application is a Queensland recognised grant or an Exemplification of a Queensland recognised grant – a search has been made that shows no Grant of Representation of the estate of the deceased (including a reseal) has been made, applied for, or caveated against in Queensland.

I certify that:

- 1. The Certifier has taken reasonable steps to verify the identity of the applicant or his, her or its administrator or attorney.
- 2. The Certifier holds a properly completed Client Authorisation for the Conveyancing Transaction including this Registry Instrument or Document.
- 3. The Certifier has retained the evidence supporting this Registry Instrument or Document.
- 4. The Certifier has taken reasonable steps to ensure that this Registry Instrument or Document is correct and compliant with relevant legislation and any Prescribed Requirement.

Signed by:

John Ian Coates
For JAZZY LEGAL SOLUTIONS
On behalf of
MARY ALICE BROWN

Dated: 09/01/2021

Electronic Form Notes for Completion

[5-5700]

Refer to the table below for notes for the completion of a Form 5 (electronic).

Item	Notes
Item 5	There is no requirement for copies of documents showing the evidentiary basis of a transmission to be provided with the Form 5 (electronic).
	However, Prescribed Requirement 5-001 requires a Subscriber to retain a copy of the Grant of Representation that is the evidentiary basis of the transmission as supporting evidence (refer to [5-5200]).
Item 6	Where the evidentiary basis of the Transmission Application (Item 5) is a <i>Queensland recognised grant*</i> or an Exemplification of a <i>Queensland recognised grant*</i> there is a requirement to carry out a search that shows that no Grant of Representation of the estate of the deceased (including a reseal) has been made, applied for, or caveated against in Queensland (refer to Prescribed Requirement 5-002 in [5-5200]).
	There is no requirement for evidence of the search to be provided with the Form 5 (electronic).
	However, Prescribed Requirement 5-002 requires a Subscriber to retain evidence of the search (e.g. a copy of the search or a file note) as supporting evidence (refer to [5-5200]).

A Queensland recognised grant is a grant of probate or letters of administration (within the meaning of the British Probates Act 1898 (Qld)) from a jurisdiction to which the British Probates Act applies. The relevant Regulation sets out that the British Probates Act currently applies to grants from other Australian states and territories, New Zealand and the United Kingdom of Great Britain and Northern Ireland.

Case Law [5-7000]

Nil.

Fees [5-8000]

Fees payable to the Titles Registry are subject to an annual review. Refer to the Titles Fee Calculator available online or see the current: [60-8000].

- 1,2 Land Title Regulation;
- 1,3 Land Regulation; or
- 2,3 Water Regulation.

Cross References and Further Reading

[5-9000]

Part 60 — Miscellaneous

Part 62 — eConveyancing

de Groot, Wills Probate and Administration Practice (Queensland), Nina Psaltis Consulting (loose-leaf service)

Updated: 31 May21 June 2021 5, 5A & 6 – 39

Notes in text [5-9050]

Note¹ – This numbered section, paragraph or statement does not apply to water allocations.

Note² – This numbered section, paragraph or statement does not apply to State land.

Note³ – This numbered section, paragraph or statement does not apply to freehold land.

Updated: <u>31 May21 June</u> 2021 5, 5A & 6 – 40

Part 7 - Lease

Table of Contents

General Law	
Preliminary	[7-0000]
Capacity to Grant and Accept Lease	-
Lessor	[7-0010]
Lessee	[7-0020]
Term	[7-0030]
Mortgagee's Consent	
¹Local Government Approval	
Duty	
Covenants	
Concurrent Lease	
¹ Easement.	
Merger of Lease	
¹Option to Purchase	
Amendment of Lease	
Option for Renewal	
Sub-Lease	
¹ Lease of Common Property under the <i>Building Units and Group Titles Act 1980</i> for Specified Acts Legislation	
^{2,3} Application of the <i>Land Title Act 1994</i> to the <i>Water Act 2000</i>	
Application of the Land Title Act 1994 to the Water Act 2000	
Reference to the registrar of titles in the Land Title Act 1994 and Land Act 1994 and reference to the	
registrar of water allocations in the Water Act 2000	
Practice	
Lease	[7-2000]
Execution	
Rental	
Consent	
¹Local Government Approval	
Lease of Water Allocation – Special Requirements	[/-2030]
Water Allocation Managed under a Resource Operations Licence	
Water Allocation Not Managed under a Resource Operations Licence	[7,0007]
¹Lease by Body Corporate for a Community Titles Scheme	[7-2037]
Requirements Specific to Lessee	
Co-Lessees	
Trustee	
Foreign Person or Foreign Corporation	
Mortgagee in Possession	[7-2070]
Merger of Lease	[7-2090]
Concurrent Lease	[7-2100]
Prior Registered Lease	[7-2110]
Amendment of Lease	[7-2120]
¹Retirement Village Lease	[7-2130]
Death of Lessee	[7-2140]
Option for Renewal	[7-2150]
Option to Purchase	[7-2160]
Sub-Lease	
Transfer of Lease	
Dealing with Expired Lease	
Cancellation of Expired Lease	
¹Survey requirements of a lease over part of a lot	
Sketch	
¹General Comments	
¹Master Sketch	_
¹ Examples of Sketches	[1-2310]
Forms Conoral Cylide to Completion of Forms	[7 4000]
General Guide to Completion of Forms	[7-4000]

Guide to Completion of Form 7	
Item 1	[7-4010]
Item 2	[7-4020]
Item 3	[7-4030]
Item 4	[7-4040]
Item 5	[7-4050]
Item 6	[7-4060]
Item 7	[7-4070]
Item 8	[7-4080]
Item 9	[7-4090]
Case Law	
Broons & Lennox Hatfield Nominees Pty Ltd v Registrar of Titles (unreported, OS No 285 of	of 1989) [7-7000]
Cowper v Fletcher (1865) 122 ER 1270	[7-7010]
Sinclair v Connell [1968] 1 NZLR 118	[7-7020]
The Center Pty Ltd v Thomas Magnus Pty Ltd [1969] Qd R 452	[7-7030]
Daniher v Fitzgerald (1919) 19 SR (NSW) 260	[7-7040]
Mercantile Credits Ltd v Shell Co Aust Ltd (1976) 136 CLR 326	[7-7050]
Friedman v Barrett, Ex p Friedman [1962] Qd R 498	[7-7060]
Medical Benefits Fund of Australia Ltd v Fisher [1984] 1 Qd R 606	[7-7070]
Re Eastdoro Pty Ltd [1990] 1 Qd R 424	[7-7080]
Massart v Blight (1951) 82 CLR 423	[7-7090]
Fees	[7-8000]
Cross References and Further Reading	[7-9000]
Notes in text	[7-9050]

Part 7 - Lease

General Law

Preliminary [7-0000]

A lease is a contract between a lessor and a lessee whereby the lessor as registered proprietor grants to the lessee an estate or interest in land for a fixed term in consideration of the lessee paying rent. The lessee holds the leasehold estate during the term of the lease and the lessor holds the reversion, being the lessor's estate in the land subject to the lease. The leasehold estate is an asset of the lessee and may be assigned during the lessee's lifetime or upon his/her death.

The lessee acquires exclusive possession of:

- all or part of a lot as defined in s. 4 of the *Land Title Act 1994*; or
- all of a water allocation as defined in the *Water Act 2000*.

¹The building or land being leased is called 'the demised premises'.

Section 64 of the Land Title Act authorises registration of a lease or sub-lease over the whole or part of a lot and the Water Act authorises registration of a lease or sub-lease over the whole of a water allocation. A lease may therefore cover:

- the whole of a lot or water allocation;
- ¹part of a lot;
- 1the whole of a building erected on a lot;
- ¹part of a building erected on a lot;
- 1 the whole of a lot in a building units plan or group titles plan;
- part of a lot or the common property in a building units plan or group titles plan;
- ¹part of the common property in a community titles scheme.

A lease does not require registration to be valid (s. 71 of the Land Title Act).

¹However, if the initial term of the lease exceeds three years it must be registered to achieve indefeasibility (ss. 184 and 185(1)(b) of the Land Title Act).

The relationship of lessor and lessee is governed by a wide range of statutory controls affecting different aspects of the relationship. These substantially restrict the parties' freedom to negotiate the terms of the lease contract. Statutory controls operate by regulating:

- certain types of tenancies (e.g. *Property Law Act 1974*, *Retail Shop Leases Act 1994*, *Residential Tenancies Act 1994*);
- aspects of land use, resumption and planning controls;
- the recovery of possession (e.g. Property Law Act); and
- the relationship of the contracting parties (e.g. *Racial Discrimination Act 1975* (Cth)).

The trend is of increasing statutory controls over these aspects of leases.

Capacity to Grant and Accept Lease

Lessor [7-0010]

The lessor must be the registered owner of the fee simple or of a water allocation or a share in the fee simple or a water allocation being leased. If a sub-lease, the sub-lessor must grant the sub-lease from its leasehold estate.

Section 78 of the *Land Title Act 1994* coupled with Part 7 of the *Property Law Act 1974* permits 'a proprietor' to grant a lease. The definition of 'proprietor' in schedule 2 of the Land Title Act includes a mortgagee in possession. Because of the lack of specific legislative authority in Queensland, the mortgage must give the mortgagee express authority to lease the mortgaged property.

A trustee of a bankrupt's estate or an Official Trustee in Bankruptcy, is authorised by s. 134 of the *Bankruptcy Act 1966* (Cth) to lease any property of the bankrupt.

A person, or two or more persons may lease to himself/herself/themselves (ss. 14(3), (4) and (5) of the Property Law Act). A person may also grant a lease over his/her fee simple estate or water allocation to himself/herself jointly with another (s. 14(2) of the Property Law Act).

If a joint tenant, the lessor may lease to a co-joint tenant or to another, without severing the joint tenancy (*Cowper v Fletcher* (1865) 122 ER 1270; *Frieze v Unger* [1960] VR 230). Such action does, however, suspend the joint tenancy (Butt, P, *Land Law*, 2nd edn, Law Book Company, 1988, p 203). A joint tenant can sever the joint tenancy by transferring his/her interest in the joint tenancy to himself/herself or to a third party if the other joint tenants are notified (see part 1, esp [1-2300]).

If the lessor is a trustee or personal representative, there must be no prohibition against executing the lease in the will or trust instrument. If there is no such prohibition, but no specific power to lease, s. 32(1)(e) of the *Trusts Act 1973* gives the trustee authority to lease.

¹A trustee or personal representative or the registered proprietor may grant a lease over a lot which is the subject of a life estate with the consent of the life tenant.

There is no authority for a minor to execute a lease as lessor. Accordingly, a lease by a minor either as a sole lessor or as one of several lessors is not acceptable unless a Court Order authorises a person to execute the lease on behalf of the minor.

Unless prior written approval has been received from the Titles Registry, where multiple titles (not being titles for a share of the one lot) are involved in a single transaction, each of these titles must be held in the same name such that the registered proprietor is consistent as lessor for each lot. For example, if Party A owns one lot on one title and Party B owns another lot on another title and they are leasing to a mutual lessee, separate forms are required for each lot. See also [51-2115].

Lessee [7-0020]

A lease to a minor (i.e. a person less than 18 years of age) is valid unless repudiated by the minor within a reasonable time after he/she attains majority. The execution for a minor as lessee must be by his/her legal guardian or the solicitor for the legal guardian, e.g. 'AB, father and legal guardian of DE' or 'XY, solicitor for AB, father and legal guardian of DE'. The normal witnessing requirements for an individual or a solicitor apply to this type of execution There is nothing to prevent a lease to a minor being registered on the indefeasible title, however, the endorsement will include reference to this fact.

If more than one lessee, the lessees will hold either as joint tenants or tenants in common. In a joint tenancy, each tenant's interest devolves to the other/s on death (if a natural person) or on dissolution (if a corporation). As a tenant in common, each lessee holds separate interests in land capable of transmission by will. (For more information on joint tenancy and tenancy in common, see part 4, esp [4-0000].)

A lessee may be a corporation. Section 34 of the *Property Law Act 1974* permits a corporation to be a lessee, or a corporation and a natural person to be joint lessees.

A foreign person or foreign corporation may be a lessee.

A lessee may be a trustee or personal representative appointed under a will. A trustee may renew a lease pursuant to s. 39 of the *Trusts Act 1973*.

Term [7-0030]

A lease must be for a definite term so that the commencement and termination dates are capable of being fixed with certainty. A lease may commence on a date in the past or in the future. A future lease will be void and not registrable if it takes effect later than 21 years from the date of the instrument purporting to create it (s. 102(3) of the *Property Law Act 1974*). The term of a future lease to a different lessee must not be coincident with the term, including further terms under options to renew, of a current lease, unless a concurrency is intended and expressed.

Leases expressed for a duration of short periods, whether the periods are continuous or otherwise, are capable of registration. Examples include leases for:

- certain hours of the day or night;
- specified days over a number of years; or
- the life of the lessor, the lessee or a named third person.

If granted by a trustee, a lease cannot exceed 21 years (s. 32(1)(e) of the *Trusts Act 1973*) unless the trust deed authorises leases for a greater term.

The term of a lease can be extended, either by lodging a new lease or by amending the term prior to the expiration of the term (s. 67 of the *Land Title Act 1994*).

(For the term of retirement village leases see [7-2130].)

Note: Only the initial term and first option period of the lease are recorded on the relevant title.

Mortgagee's Consent

[7-0040]

If there is a registered mortgage of the lot (as defined in ss. 4 and 38 of the *Land Title Act 1994*), the mortgagee's consent to a subsequent lease or amendment of lease is required for the lease or amendment to be valid against the mortgagee (s. 66 of the Land Title Act). This does not affect the validity of the lease against third parties, but protects the rights of the lessee if the mortgagee takes possession of the lot. However, the consent is not a prerequisite for registration and the lease will be registered on the assumption that the lessee does not intend to seek the consent.

¹Local Government Approval

[7-0050]

All approvals required under the Land Title Act 1994 or other Acts must be in accordance with that Act.

Local government approval is required for:

- a lease of part of land for a term exceeding ten years (inclusive of further term/s pursuant to option/s to renew); or
- a lease of any part of a building which includes **part** of the land outside the building for a term exceeding ten years (inclusive of further term/s pursuant to option/s); or
- a lease of part of a lot in a building unit plan or group title plan or part of the common property (ss. 8 and 22 of the *Building Unit and Group Titles Act 1980*). This applies to only those developments that relate to a specified Act referred to in the *Body Corporate and Community Management Act 1997* which are:
 - (a) the Integrated Resort Development Act 1987: or
 - (b) the Mixed Use Development Act 1993; or
 - (c) the Registration of Plans (H.S.P. (Nominees) Pty. Limited) Enabling Act 1980; or
 - (d) the Registration of Plans (Stage 2) (H.S.P. (Nominees) Pty. Limited) Enabling Act 1984; or
 - (e) the Sanctuary Cove Resort Act 1985;

(s. 65(3A) of the Land Title Act and schedules 19 and 26 of the Sustainable Planning Regulation 2009).

However, local government approval is not required for a lease of part of a lot in a lower plan under the Registration of Plans (H.S.P. (Nominees) Pty Limited) Enabling Act or the Registration of Plans (Stage 2) (H.S.P. (Nominees) Pty Limited) Enabling Act.

An approval is current for six months from the date it was given (s. 50(4) of the Land Title Act).

Duty [7-0060]

Under the provisions of s. 11 of the Revenue Legislation Amendment Act 2005 lease duty was abolished from 1 January 2006. This makes lease duty inapplicable in some circumstances. For an instrument of lease where the term commences on or after 1 January 2006 lease duty does not apply and is not required to be stamped. For a lease where the term commenced prior to 1 January 2006, lease duty will apply and the instrument will need to be stamped.

Under s. 426 of the *Duties Act 2001* the State is not liable to pay duty. However when a lease to the State commenced before 1 January 2006 it still must be properly stamped. In effect the lease must bear a notation by either the Office of State Revenue or an authorised registered self assessor.

Covenants [7-0070]

Sections 105, 106 and 107 of the *Property Law Act 1974* imply obligations on the lessor and lessee and powers on the lessor. These will have the same force and effect as if set out in the lease unless negated or modified by express covenant contained in the lease or another instrument (s. 49 of the Property Law Act).

In practice, covenants and conditions are contained in the lease itself or incorporated in either a Form 20 – Schedule or by reference to a registered 'standard terms document' in terms of ss. 169 and 170 of the *Land Title Act 1994*, or both.

Concurrent Lease [7-0080]

A lease granted by a lessor from its reversion of an existing lease over the same land and for an identical, longer or shorter period as the existing lease, is a concurrent lease. A concurrent lessee is not granted exclusive possession, but a lease of the lessor's reversion for the duration of the concurrent lease.

It may be granted by a lessor from its reversion as an owner of the lot or by a sub-lessor over the leasehold reversion on a sub-lease. A concurrent lease is valid if unregistered.

²However such a lease for a period greater than three years should be registered to be indefeasible.

If A leases to B and then grants a concurrent lease to C, for the duration of the concurrency of the two leases:

- C is B's lessor;
- B's rent is payable to C; and
- C may recover possession of B's lease (not A).

¹Easement [7-0090]

Where the land being leased has the benefit of an easement, the lessee takes the benefit of such easement, whether or not this entitlement is recited in the lease. If the lessee is granted an easement over another part of the lessor's land in terms of covenants contained in the lease, the lessee can be granted a separate instrument documenting that easement for registration. Ancillary rights contained in lease covenants may refer to the use of lifts, passageways, toilets etc, but these are not capable of being registered as easements.

Merger of Lease [7-0100]

If a lessee acquires the reversion (i.e. the fee simple or water allocation) or if the registered owner acquires an assignment of a lessee's interest, a merger of the lease occurs. Such a merger is not, however, automatic, as a merger by operation of law will only occur if the beneficial interest of the lessee's estate merges or is extinguished in equity (s. 17 of the *Property Law Act 1974*). A merger will not occur in equity unless it is intended by the parties. A sub-lease is not terminated on the merger of the head-lease in the fee simple or water allocation (s. 115 of the Property Law Act). To effect a merger, a Form 14 – Request to Record a Merger on the title is required (see part 14, esp [14-2070]).

¹Option to Purchase

[7-0110]

An option to acquire the fee simple or other reversionary interest on or after the expiry of a lease (whether or not contained in a 'short lease' as defined in s. 4 of the *Land Title Act 1994*), must be registered to achieve indefeasibility (ss. 184 and 185(2) of the Land Title Act).

Amendment of Lease

[7-0120]

A registered lease may be amended by registering an instrument of amendment of lease (s. 67 of the *Land Title Act 1994*) (see part 13, esp [13-2000]).

Option for Renewal

[7-0130]

If a lease contains an option for renewal, the option may be for a period longer than the initial term of the lease. There is no limit to the number of options a lease can contain.

¹Options to renew contained in:

- a registered lease with an initial term of more than three years; or
- a 'short lease' (as defined in s. 4 of the *Land Title Act 1994*) having an initial term which, together with further term/s pursuant to option/s, exceeds three years,

are indefeasible by registration (ss. 184 and 185(2) of the Land Title Act).

¹An option contained in an unregistered short lease is not indefeasible (s. 185(1)(b) of the Land Title Act).

¹A right to exercise an option for renewal is indefeasible by registration of the lease. If extensions of the lease term are unregistered (i.e. they are not made the subject of a new lease), the lessee loses the protection of indefeasibility in respect of any further options for renewal (see also [7-0120] and [7-2150]).

Sub-Lease [7-0140]

A sub-lease is a lease granted by the lessee from its leasehold estate. The term of the sub-lease must be less than the duration of the head lease. The termination date for the sub-lease must be at least one day before the termination date for the head lease. If the period is equal to or greater than the duration of the head lease, it will constitute an assignment and will not operate as a sub-lease, as there is no reversion to the head lease.

If a head lease is surrendered and renewed it is not necessary to surrender and renew any sublease as it is determined that the new lease would be as good and valid to all intents and purposes as if all the sub-leases had likewise been surrendered at or before the taking of such new lease (s. 113 of the *Property Law Act 1974*).

A sub-lease is not surrendered if the head lease is surrendered or merged in the fee simple or water allocation (s. 115 of the Property Law Act), but the sub-lease will take the reversion of the surrendered head-lease.

An option for renewal contained in a sub-lease cannot extend the term of the sub-lease beyond the duration of the head lease. In practice, an option contained in a sub-lease is exercised subsequent to and conditional upon the exercise of any option contained in the head lease.

¹Lease of Common Property under the *Building Units and Group Titles Act 1980* for Specified Acts [7-0150]

The introduction of the *Body Corporate and Community Management Act 1997* limits the application of the *Building Units and Groups Titles Act 1980* to those developments under the provisions of the specified acts referred to in the Body Corporate and Community Management Act. The specified acts are:

- (a) the Integrated Resort Development Act 1987; or
- (b) the Mixed Use Development Act 1993; or
- (c) the Registration of Plans (H.S.P. (Nominees) Pty. Limited) Enabling Act 1980; or

- (d) the Registration of Plans (Stage 2) (H.S.P. (Nominees) Pty. Limited) Enabling Act 1984; or
- (e) the Sanctuary Cove Resort Act 1985.

Subject to the approval of the local government (see [7-0050]) and pursuant to a resolution without dissent, the body corporate may:

- grant a lease over part of the common property not leased to it for the purpose of creating additional common property; and
- grant a sub-lease over part of the common property leased to it as additional common property.

There is no provision in the Building Units and Group Titles Act which allows for the grant of a lease over the entire common property in a building units or group titles plan.

Legislation [7-1000]

^{2,3}Application of the *Land Title Act 1994* to the *Water Act 2000*

Under the provisions of the Water Act, an interest or dealing may be registered in a way mentioned in the Land Title Act, subject to some exceptions.

A relevant interest or dealing may be registered in a way mentioned in the Land Title Act:

- (a) as if a reference to the freehold land register is a reference to the water allocations register; and
- (b) as if a reference to freehold land or land is a reference to a water allocation; and
- (c) as if a reference to a lot is a reference to a water allocation; and
- (d) with any other necessary changes.

Application of the Land Title Act 1994 to the Water Act 2000

Under the provisions of the Water Act, the Land Title Act applies to the registration of an interest or dealings for a water allocation on the water allocations register subject to some exceptions.

A relevant interest or dealing may be registered in a way mentioned in the Land Title Act and the Registrar of Water Allocations may exercise a power or perform an obligation of the Registrar of Titles under the Land Title Act:

- (a) as if a reference to the Registrar of Titles were a reference to the Registrar of Water Allocations; and
- (b) as if a reference to the freehold land register were a reference to the water allocations register; and
- (c) as if a reference to freehold land or land were a reference to a water allocation; and
- (d) as if a reference to a lot were a reference to a water allocation; and
- (e) with any other necessary changes.

Reference to the registrar of titles in the Land Title Act 1994 and Land Act 1994 and reference to the registrar of water allocations in the Water Act 2000

Refer to [0-8100] and [0-8200] and [0-8300].

Practice

Lease [7-2000]

To be registered, a lease is prepared in Form 7, together with covenants and conditions contained in a Form 20 – Annexure or a registered standard terms document identified by dealing number, or a combination of these.

Only one copy of the lease is to be presented for registration.

If there is a prior registered mortgage, the mortgagee's consent will not be a prerequisite to registration.

The lease must be noted with duty, if applicable (see [7-0060]). Lodgement fees are payable.

Execution [7-2010]

The lessor and lessee must execute Items 8 and 9 of the Form 7, respectively.

For executions see part 50 – Companies and Corporations, esp [50-0130] [50-0140] and [50-2000] and part 61 – Witnessing and Execution of Instruments or Documents, esp [61-3000].

Rental [7-2020]

Item 7 of the Form 7 provides for rental to be stated. If there is insufficient space, Item 7 may show 'See Schedule' or 'See Document No ...'. Failure to insert rental details will prevent registration of the lease.

Consent [7-2030]

Consents should be prepared on Form 18. All consents to a lease should be bound into the lease. Consents to a lease or amendment of lease are required by:

- any mortgagee of the fee simple or water allocation if the lease is to be valid against the mortgagee (s. 66 of the *Land Title Act 1994*). However, consents of mortgagees are not a prerequisite to registration.
- 1 a life tenant, if a lease is granted by a trustee, personal representative or registered proprietor and a charge for a life estate is registered.

¹Local Government Approval

[7-2035]

Approval of the relevant local government is required for leases and some instruments that affect leases of any part of a lot external to a building. Approval is required to a lease of:

- part of a lot;
- part of the common property in a community titles scheme;

• part of a lot or part of the common property, in a building units or group titles plan for those developments that relate to a specified Act referred to in the *Body Corporate and Community Management Act 1997* (see [7-0050]);

if the term of the lease (including option/s to renew) is more than ten years.

Approval is required to any amendment of a lease that extends the term (including option/s to renew) beyond ten years if the lease has not been approved.

The instrument of lease or amendment must be lodged within six months of the local government approval.

Note: Leases of the whole or part of a building, irrespective of the number of the floors, or the term of the lease, do not require local government approval unless part of the land outside the building is also included.

Lease of Water Allocation – Special Requirements

[7-2036]

Water Allocation Managed under a Resource Operations Licence

In addition to other relevant requirements for a lease, a lease of a water allocation managed under a resource operations licence must be accompanied by a ROP 13 Form W2F152 — Notice to registrar of water allocations of Eexistence of Wwater Supply Contract.

Water Allocation Not Managed under a Resource Operations Licence

In addition to other relevant requirements for a lease, a lease of a water allocation not managed under a resource operations licence must be accompanied by a Water Allocation Dealing Certificate.

¹Lease by Body Corporate for a Community Titles Scheme

[7-2037]

When the body corporate of a community titles scheme executes a lease of the common property as lessor a certificate, in accordance with the scheme's regulation module, authorising the transaction must be deposited with the instrument of lease.

Requirements Specific to Lessee

Co-Lessees [7-2040]

If there is more than one lessee, Item 3 of the Form 7 must show how the lessees intend to hold the lease between them. Where the lease does not show whether the co-lessees are to hold as tenants in common or as joint tenants, the lease will be requisitioned for the item to be completed. If holding as tenants in common, the share each lessee intends to hold must also be shown.

Trustee [7-2050]

If the lessee is to be recorded as a trustee, the words 'as trustee' must be inserted after the lessee/s name/s in Item 3 (refer to [7-4030]).

There is no longer a requirement to provide details of the trust instrument when lodging a lease to a trustee lessee (e.g. by depositing a certified copy of the trust deed or referring to a previous dealing where the trust deed was deposited).

For the specific requirements in relation to the transfer of a lease interest to a trustee lessee using a Form 1 – Transfer – see Part 1, esp [1-2390].

Where a lessee holds as trustee and wishes to appoint a new trustee, this should be done by using a Form 1 – Transfer (see Part 1, esp [1-2400] to [1-2430]).

Foreign Person or Foreign Corporation

[7-2060]

If a lessee is a company incorporated outside of Australia that is not registered in Australia under the *Corporations Act 2001* (Cth) (with an ARBN), evidence of incorporation from that country must be lodged, together with a translation by an acceptable interpreter if the evidence of incorporation is in a language other than English.

If the lease is to a foreign government, an Order in Council in terms of s. 4(1) of the *Foreign Governments (Titles to Land) Act 1948* authorising the lease and a certificate in terms of s. 4(4) of that Act if the lessee is a nominee of the foreign government, are required.

¹If the term of a freehold lease or sub-lease of State leasehold to a foreign person (foreign individual, foreign corporation or trustee of a foreign trust as defined in the *Duties Act 2001*) exceeds 25 years (inclusive of further term/s available under any option/s), a Form 25 – Foreign Ownership Information must be lodged with the Form 7 for noting on the Foreign Ownership of Land Register (see Part 25 and the *Foreign Ownership of Land Register Act 1988*). Please note that a foreign individual does not include a permanent resident of Australia.

Mortgagee in Possession

[7-2070]

A mortgagee in possession may only grant a lease if there is express authority to do so in the mortgage instrument as there is no specific legislative authority in Queensland. Before a mortgagee in possession may lease the mortgaged property, evidence by way of a declaration of the mortgagor's default and of service of a notice of demand must be produced. The mortgagee's lease in Form 7 must be accompanied by a declaration as to the default and service of the notice on the mortgagor (preferably in Form 20), with a copy of the notice attached. Where a mortgagee enters into subsequent leases, evidence of any continuing default by the mortgagor must be produced.

One of the effects of the mortgagee acting in this manner is to encumber the mortgagor's right to redemption. Accordingly, if the mortgage is redeemed, the registered lease (granted by the mortgagee) remains as an encumbrance over the property affected. Similarly, where the property is sold or the mortgagee exercises its power of sale, any registered lease granted by the mortgagee remains as an encumbrance on the title of the purchaser.

Where a mortgagee in possession has granted a lease:

- the mortgagee in possession may deal with, or execute a surrender of, the lease as lessor; or
- a person other than the mortgagee in possession may obtain an order of the court to remove the lease.

Where the mortgage is no longer registered on title, the current lessor may deal with the lease.

[7-2080] deleted

Merger of Lease [7-2090]

Where there is a merger of lease, the lessee may make application in Form 14 – Request to Record Merger to record the merger of lease. This is a purely voluntary application and will not be requested by requisition.

The consent of any mortgagee of the lease must also be deposited. A duty notation is not required. However, lodgement fees are payable.

Concurrent Lease [7-2100]

To register a concurrent lease on the indefeasible title, the examiner will inspect the lease to ensure that one of the following has been included:

- (a) the consent (in Form 18) of the original lessee to the concurrent lease; or
- (b) the words 'concurrent with Lease No ...' (inserted following the description of the leased area in Item 5 of the Form 7); or
- (c) a covenant to that effect (inserted in the schedule of covenants).

Both the original and concurrent leases will remain on the title.

Prior Registered Lease

[7-2110]

The following table determines the requirements for surrender, cancellation or removal of registered leases, in cases where a lease is lodged ('New Lease') and there is a prior registered lease on the indefeasible title or water allocation title ('Existing Lease').

- 'Extensions' refers to any period for which the initial term of the lease has been extended pursuant to a Form 13 Amendment of Lease;
- Option Period' refers to the period of a further term pursuant to an option to renew.

This table only applies when the New Lease is over the same premises or interest (being a lot, a water allocation, or part of a lot) as the Existing Lease. ¹It does not apply to a lease of a different part of a lot (e.g. a different shop in a shopping centre, or a different Lease area on a Survey Plan).

Where an Existing Lease is being surrendered by operation of law – a letter from the lessee or the lessee's solicitor should be deposited confirming that written notice of the surrender by operation of law has been given to each registered mortgagee or sub-lessee of the Existing Lease including the date and method by which each notice was given (s. 69(3) of the *Land Title Act 1994* and s. 328(4) of the *Land Act 1994*). If a Form 18 – Consent from a registered mortgagee or registered sub-lessee of the Existing Lease is deposited this will be accepted as evidence that the required notice has been given to the consenting party.

	Time Re	lating to Existing Lease	
	Lodged During Initial Term (including Extensions)	Lodged During First Option Period	Lodged When Initial Term (including Extensions) and Option Period have Expired
New Lease to Same Lessee	New Lease for residual, longer or shorter period than term or term plus Extensions: A letter from the lessee or the lessee's solicitor confirming that written notice of the surrender by	New Lease for residual, longer or shorter period than the Option Period: A letter from the lessee or the lessee's solicitor confirming that written notice of the surrender by operation of law has been given to each registered	No additional requirement. <u>Existing Lease expired.</u> Existing Lease removed from title.

	Lodged During Initial Term (including Extensions)	Lodged During First Option Period	Lodged When Initial Term (including Extensions) and Option Period have Expired
	operation of law has been given to each registered mortgagee or registered sub-lessee of the Existing Lease (including the date and method by which each notice was given). (If a Form 18 – Consent from a registered mortgagee or registered sub-lessee is deposited this will be accepted as evidence that the required notice has been given to the consenting party) Existing Lease surrendered by operation of law. Existing Lease and associated dealings (except sub-leases) removed from title.	mortgagee or registered sub-lessee of the Existing Lease (including the date and method by which each notice was given). (If a Form 18 – Consent from a registered mortgagee or registered sub-lessee is deposited this will be accepted as evidence that the required notice has been given to the consenting party) Existing Lease and associated dealings (except sub-leases where surrendered by operation of law) removed from title.	
New Lease to Different Lessee	New Lease for residual, longer or shorter period than term or term plus Extensions: Concurrent lease if indicated by New Lease or if existing lessee acknowledges New Lease (Form 18 – General Consent). Both leases remain on title. If not concurrent lease, either surrender (Form 8*) or determination (Form 14**) of Existing Lease required. Existing Lease removed from title by surrender or determination.	New Lease for residual, longer or shorter period than the Option Period: Concurrent lease if indicated by New Lease or if existing lessee acknowledges New Lease (Form 18 – General Consent). Both leases remain on title. If not concurrent lease, complete item 8 – the option has not been exercised or a declaration by lessor that option has not been exercised; surrender of Existing Lease (Form 8*); or determination of Existing Lease (Form 14**) required. Existing Lease removed from title.	No additional requirement. <u>Existing lease expired.</u> Existing Lease removed from title.
No New Lease – Lessor wants Existing Lease Removed from Title	Surrender (Form 8*) or determination (Form 14**) of Existing Lease required. Existing Lease removed from title by surrender or determination.	Surrender (Form 8*) or determination (Form 14**) of Existing Lease or Request to Remove Lease from title with declaration by lessor that option not exercised (Form 14**). Existing Lease removed from title by surrender, determination or Request to Remove Lease.	Request to Remove Lease from title (Form 14 – no lodgement fee is payable and no duty notation is required). Existing Lease removed from title.

^{*} A lodgement fee is payable (see the Titles Fee Calculator available online) or the current Land Title Regulation or Land Regulation) and a duty notation is required.

Amendment of Lease

[7-2120]

A registered lease is amended by lodging a Form 13 – Amendment of Lease (see part 13, esp [13-2000]).

¹Retirement Village Lease

[7-2130]

Retirement village leases are usually granted for a term of years or the life of a lessee (or the surviving joint lessee). The latter leases terminate upon the death of the lessee (or surviving lessee). In leases with this term, the words relating to the termination date in Item 6 of the Form 7 may be deleted and the words 'or on the death of the lessee' as appropriate, inserted together with or in place of the termination date. Item 6 must not state words such as 'refer to clause [number] in the lease'.

Retirement village leases often contain a power of attorney clause, where the lessee grants power to the lessor to surrender the lease if an event occurs that would end the lease. Such

^{**} A lodgement fee is payable (see the Titles Fee Calculator available online or the current Land Title Regulation or Land Regulation) and a duty notation is required if the lease commenced before 1 January 2006.

powers of attorney cannot be used to execute documents in cases of death or mental incapacity of the lessee unless they are irrevocable in terms of s. 10 of the *Powers of Attorney Act 1998* (see further part 16 – Request to Register Power of Attorney or Revocation of Power of Attorney).

Death of Lessee [7-2140]

On the death of a joint lessee, a Form 4 – Request to Record Death should be lodged. On the death of a sole lessee or a lessee tenant in common, a Form 5, 5A or 6 – Transmission by Death Application should be lodged. In either case, no copy of the lease will be required to accompany the application.

If a sole or surviving lessee of a lease for the life of a lessee dies during the currency of the lease, the death of the lessee must be recorded, by lodging a Form 4 – Record of Death, to extinguish the lease from the register. This request must be made either by the personal representative or the registered owner if authority to do so is contained in the lease. Such request must be supported by evidence of the death of the lessee and the applicant's authority to act in that capacity (e.g. the original probate).

For more information see part 4, esp [4-4060] or part 5.

Option for Renewal

[7-2150]

The exercise of an option to renew a lease may be registered by registering a new lease for the term specified in the option to renew in the original lease.

Duty must be noted, if applicable (see [7-0060]). Lodgement fees are payable.

The Registrar does not automatically remove expired leases from the title.

(For more information on the removal of leases from the register, see [7-2110] and [7-2200].)

Option to Purchase

[7-2160]

No reference is made to options to purchase in lease endorsements on the indefeasible title, nor is an enquiry made by the Registrar whenever a subsequent transfer is lodged to ensure that the option has not been disregarded.

Sub-Lease [7-2170]

The formalities required for the creation and registration of a sub-lease are similar to those for a lease. Leases may contain covenants prohibiting or restricting sub-letting, but the Registrar will not review the head-lease to ensure that such prohibitions or restrictions are observed. If a sub-lease is presented in registrable form, it will be registered without investigation. The sub-lease must be in Form 7 with the covenants contained in an annexed Form 20 – Schedule or incorporated by reference to a registered 'standard terms document', or a combination of both.

Duty must be noted, if applicable (see [7-0060]). Lodgement fees are payable.

A Form 18 – General Consent from any mortgagee of the lot may be obtained and lodged but this is not a prerequisite to registration.

¹It was previous practice, when a lot was subject to a number of leases (e.g. shopping centres), to record all transactions relating to a lease on the original copy of the registered lease held in the register and not on the indefeasible title. To ensure that all recordings for leases registered

prior to April 1994 are identified, it is prudent to search both the indefeasible title and the registered original lease.

Transfer of Lease

[7-2180]

See part 1 - Transfer, esp [1-2480].

Dealing with Expired Lease

[7-2190]

Where a dealing with a lease is lodged after the initial term and any first unexercised option period, it will be registered if it was executed in the initial term.

Where a dealing with a lease is lodged after the initial term and any first unexercised option period, it will not be registered if it was executed **after** the initial term.

Where a dealing with a lease is lodged in the first option period which has not been exercised, the following will apply:

- if the dealing has been executed in the initial term, the dealing may be registered
- if the dealing has been executed in the first option period which has not been exercised the dealing must be preceded by a Form 13 Amendment to extend the term of the lease.

An amendment of a lease must not be lodged after the lease's term (which includes any first unexercised option period) has ended (s. 67(2)(c) Land Title Act 1994).

Cancellation of Expired Lease

[7-2200]

The Registrar does not automatically remove expired leases from the title. However, where the appropriate form is lodged an expired lease will be removed (see [7-2110] for details).

Where a new lease over:

- the same lot; or
- ²same part of a lot

is lodged, the Registrar will remove an existing lease, in which the initial term and options have expired, in conjunction with an examination and registration of the new lease.

Where there is no option to renew or the period equivalent to a further term available under an option to renew has expired and no amendment has been lodged to extend the lease, the registered owner may at any time apply in a Form 14 – General Request to cancel the lease and remove it from the title. No lodgement fee is payable.

Where the lease contains an option for renewal and the period equivalent to a further term available under the option has not expired, the Form 14 – General Request to remove the lease from the title must be accompanied by a Form 20 – Declaration by the lessor confirming that the option was not exercised by the lessee. A solicitor or other authorised agent of the lessor may also make this statutory declaration provided the wording used in the statement reflects that they are authorised to do so. The Request may deal with multiple leases on one title or one lease on multiple titles. Lodgement fees are payable.

²It is recommended that instruments that require the creation of an indefeasible title be preceded by a Form 14 – Request to Remove all expired leases. The Request should be made by the registered owner (lessor) and should include all leases:

- (a) where the initial term, including any extensions registered by a Form 13 Amendment of Lease, has expired and no option for renewal exists;
- (b) where the initial term and any period equivalent to a further term available under an option to renew have expired; and
- (c) with an option to renew that was not exercised by the lessee.

No lodgement fees are payable for leases in (a) or (b). Lodgement fees are payable for leases in (c). A Request relating to leases in (c) must be supported by a declaration by the registered owner (lessor) to the effect that the option was not exercised. No duty notation is required for requests for leases in (a) or (b). A duty notation is required for a request for a lease in (c) if the term of the lease commenced prior to 1 January 2006.

A single Form 14 – Request to Remove expired leases may be used for multiple leases over any number of lots owned by one registered owner.

See Example 4 in Part 14 – General Request for an example of a Request to remove an expired lease from the title.

¹Survey requirements of a lease over part of a lot

[7-2205]

Item 5 of the Form 7 contains a description of the demised premises (the leased area). If the demised premises comprise the whole of a lot, no further means of identification is required.

If part of a lot is leased, a plan of survey or explanatory format plan identifying the part of the land must be lodged to precede the instrument of lease. If part of a building and part of the lot outside the building is leased, a sketch of the part of the building must be deposited and a plan identifying the part of the land is required to be lodged to precede the instrument of lease. The plan must be prepared in accordance with direction 4.8.2 and either direction 8 or 10 of the Registrar of Titles Directions for the Preparation of Plans.

A sketch plan contained in a prior registered lease is not acceptable for identifying a leased area in a new lease of part of a lot.

Leases are to be described on plans by an alpha descriptor, for example – lease A (etc) in lot [number] on [Plan type and number] (e.g. Lease A in Lot 1 on SP123456). For the requirements describing leases on plans see direction 4.8.2 of the Registrar of Titles Directions for the Preparation of Plans (see also part 21 – Plans and Associated Documents, esp [21-2090]).

¹Sketch [7-2210]

If part of a building on a lot is leased, the premises must be sufficiently identified, either by means of a description satisfactory to the Registrar or a sketch, which conforms to the standards, required by the Registrar (s. 65 of the *Land Title Act 1994*). An additional fee is payable for the examination of a sketch. For specific information on the requirements for a sketch, see Direction 5 of the Registrar of Titles Directions for the Preparation of Plans.

A lease sketch must only hatch, hachure or boldly outline that area which is the subject of the lease. Additional hatched/hachured/outlined areas not specified in Item 5 of the Form 7 – Lease are not permitted to be included on the sketch.

Where a relaxation of the above requirement is sought, as two or more leased areas have been hatched, hachured or outlined on the one sketch plan, a letter from the solicitor who prepared the lease is required. The letter should be on firm letterhead, confirming that only the leased area/s shown in Item 5 are being leased, include a description of the leases (including real property description) and be signed by a solicitor.

When the roof of a building is leased, it is regarded as being a lease of land. Consequently, the plan must define the roof height and the leased area as a volumetric parcel. The plan must be drawn to conform with the usual standards required for a volumetric plan of part of the land and the normal local government approval requirements apply.

The lease of space for signage on the wall of a building will require similar attention.

[7-2220] to [7-2340] deleted

¹General Comments [7-2350]

Architectural or building plans are not acceptable.

Sketches must be securely bound into the lease document, i.e. with one staple in the top left corner.

Prior to registration, when an original sketch plan in an instrument is deficient and is replaced by a new one, the original sketch plan should be marked 'cancelled' and initialled by all parties. The new sketch plan should be signed by all parties and both sketch plans securely bound into the lease document.

Amendments to the area of a registered lease are not permitted (s. 67(3) of the *Land Title Act* 1994).

Approval of the relevant local government on Form 18 is required to some leases (see [7-2035]).

Note: Leases of the whole or part of a building, irrespective of the number of the floors, or the term of the lease, do not require local government approval unless part of the land outside the building is also included.

¹Master Sketch [7-2355]

When a title is affected by multiple leases, the Registrar may request the deposit of a master sketch showing all the leased areas of the centre/complex. The master sketch is not to be included as part of the lease lodged for registration. See Direction 5.3.9 of the Registrar of Titles Directions for the Preparation of Plans for the standards for a master sketch.

[7-2360] deleted

¹Examples of Sketches

[7-2370]

The following examples of sketches are set out below:

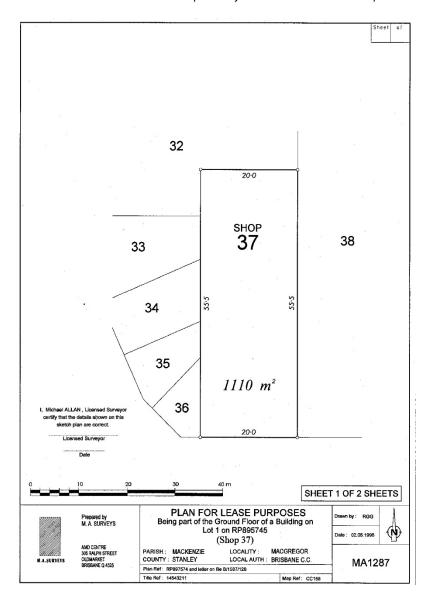
- (1) lease of part of a building with a high value and/or long term, lodged with a site plan;
- (2) site plan by direct connection;
- (3) site plan by offsets;
- (4) master sketch for multiple leases;

- (5) identifier table to accompany a master sketch for multiple leases;
- (6) sketch for a lease of part of a building with a high value and/or long term;
- (7) sketch for a lease of part of a building with low value and short term.

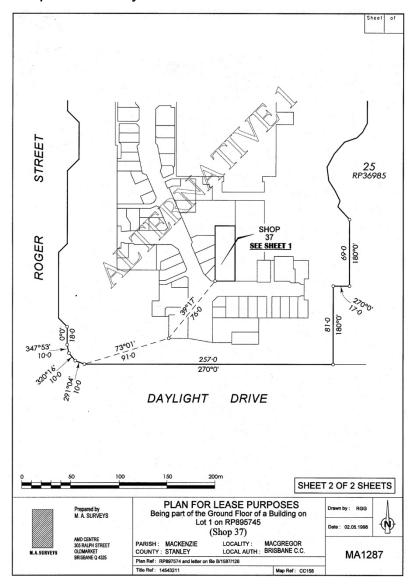
Example of a sketch for a lease of part of the ground floor of a building with multiple leases of high value and/or long term

NOTE:

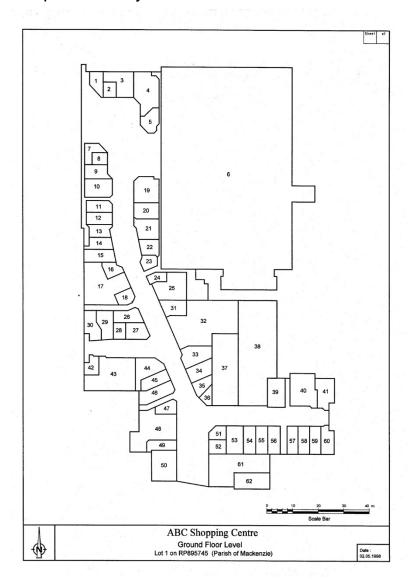
- 1 A sketch plan of a lease of high value and/or long term must be certified by a Licensed Surveyor.
- Scale may be indicated by a ratio or by a barscale or by both. The sketch may be photo reduced only when the barscale is used.
- This sketch must be accompanied by a location sketch. For examples see Alternatives 1 or 2.



Example of location by direct connection



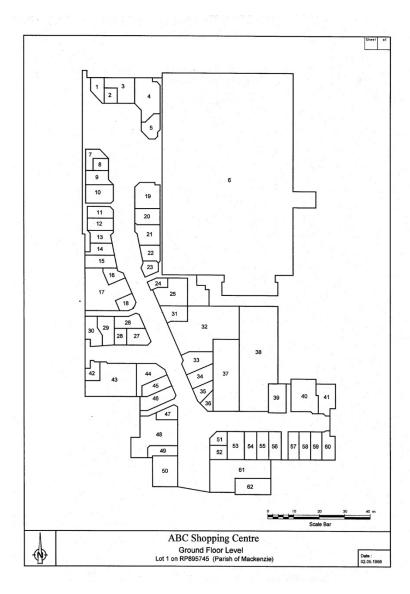
Example of location by offsets



Example of master sketch of multiple leases

NOTE:

This sketch must be drawn on paper that is no larger in size than International A1 and may be drawn over a number of sheets.



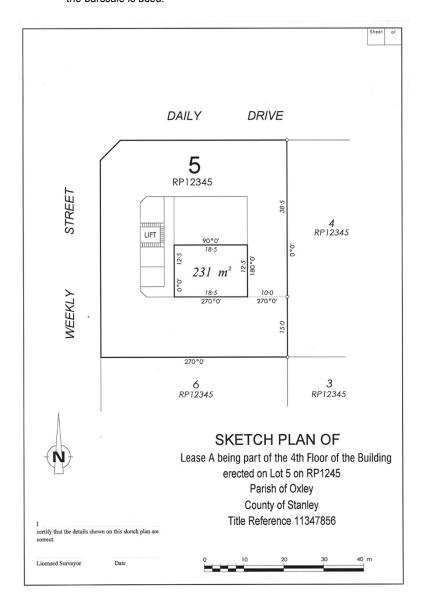
Example of table of leases to accompany master sketch

IDENTIFIER	DEALING NUMBER	IDENTIFIER	DEALING NUMBER
1		50	
2		51	
3		52	
4		53	
5 6		54	
7		55 56	
8		57	
9		58	
10		59	
11		60	
12		61	
13		62	
14		_	
15 16		_	
17			
18			
19			
20			
21			
22			
23			
24			
25		_	
26 27		_	
28			
29			
30			
31			
32			
33			
34			
35		_	
36 37		_	
38			
39			
40		—	
41		T	
42			
43			
44			
45			
46			
47			
48		-	
49			
	ABC Sh	nopping Centre	

Example of a sketch for a lease of part of a building with low value and short term

NOTE:

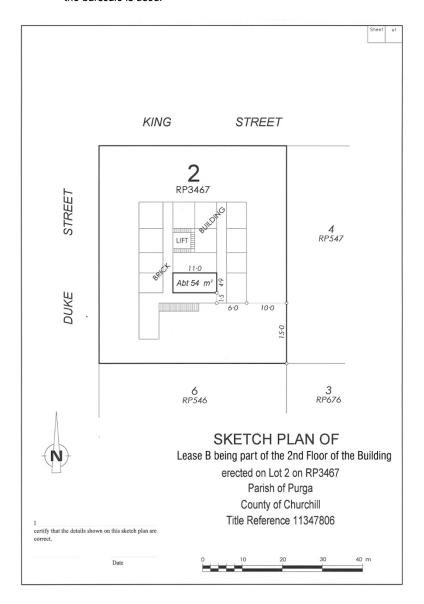
- 1 A sketch plan of a lease of high value and long term must be certified by a Licensed Surveyor.
- Scale may be indicated by a ratio or by a barscale or by both. The sketch may be photo reduced only when the barscale is used.



Example of a sketch for a lease of part of a building with high value and/or long term

NOTE:

- 1 A sketch plan of a lease of high value and long term must be certified by a Licensed Surveyor.
- 2 Scale may be indicated by a ratio or by a barscale or by both. The sketch may be photo reduced only when the barscale is used.



Forms

General Guide to Completion of Forms

[7-4000]

For general requirements for completion of forms see part 59 – Forms, esp [59-2000].

Duty Imprint

FORM 7 Version 6 Page 1 of 15

Dealing Number

OFFICE USE ONLY

Collection of information from this form is authorised by legislation and is used to maintain publicly searchable records. For more information see the Department's website.

Lessor Lodger (Name, address, E-mail & phone number) Lodger Code SUBURBAN SHOPPING CO PTY LTD SACHS & CO. SOLICITORS 102 ACN 685 742 321 **45 ALBERT STREET** BRISBANE QLD 4000 mail@sachsco.com.au (07) 3227 9850 Lot on Plan Description **Title Reference** LOT 42 ON RP99332 13431166 Lessee Given names (include tenancy if more than one) Surname/Company name and number PARKER JAMES **SCRIVNER** AS JOINT TENANTS **AQUILLA NEIL SCRIVNER** Interest being leased FEE SIMPLE Description of premises being leased PART OF THE GROUND FLOOR OF THE BUILDING (LEASE A) AS SHOWN ON THE SKETCH HEREIN Term of lease Rental/Consideration Commencement date/event: 1/12/2007 SEE STANDARD TERMS Expiry date: 30/11/2011 and/or Event: **DOCUMENT 700144350** #Options: 2 x 3 years #Insert nil if no option or insert option period (eg 3 years or 2 x 3 years) 8. Grant/Execution

The Lessor leases the premises described in item 5 to the Lessee for the term stated in item 6 subject to the covenants and conditions contained in:- *the attached schedule; *the attached schedule and document no.; * document no. 700144350......; *Option in registered Lease no. 712589347...... has not been exercised.

* delete if not applicable

Witnessing officer must be aware of his/her obligations under section 162 of the Land Title Act 1994

(seal) J Thomas, Director or Full name JOHN PETER THOMASsignature of companyfull name to be shown P Dean, Secretary PAUL IAN DEAN 1/12/2007qualification Witnessing Officer **Execution Date** Lessor's Signature (Witnessing officer must be in accordance with Schedule 1 of the Land Title Act 1994 eg Legal Practitioner, JP, C Dec)

Acceptance

The Lessee accepts the lease and acknowledges the amount payable or other considerations for the lease.

.....signature EGERTON ELI SHIELD

.....full name

JUSTICE OF THE PEACE (QUALIFIED) #22345

.....qualification

28/11/2007 **Execution Date**

A N Scrivner Lessee's Signature

P J Scrivner

Witnessing Officer (Witnessing officer must be in accordance with Schedule 1

of the Land Title Act 1994 eg Legal Practitioner, JP, C Dec)

Guide to Completion of Form 7

Item 1 [7-4010]

Insert the full name of lessor or, in the case of a sub-lease, the full name of the lessee under the head-lease.

²If the lessor is a body corporate under a community titles scheme then insert 'Body Corporate for [name of scheme] community titles scheme [scheme number]' e.g. 'Body Corporate for Seaview community titles scheme 1234'.

If the lessor holds on trust or as a personal representative, then this must be stated, e.g. '[name of lessor] as Trustee' or '[name of lessor] as personal representative'.

Item 2 [7-4020]

¹Freehold Description

The description of the relevant lot/s should always read 'Lot [no.] on [plan reference]'. Plan references must contain the appropriate prefix (e.g. 'SP' for a survey plan, 'RP' for a registered plan, 'BUP' for a building units plan, 'GTP' for a group titles plan or the relevant letters for Crown plans). The area of the lot/s is not shown.

The entire panel of Item 2 must be completed.

e.g.	Lot on Plan Description	Title reference
	Lot 27 on RP 204939	11223078

Item 2 must contain the description of the lot or lots and the title reference or references for the land that is affected by the lease, for example:

- for a multi-lot title, include only the descriptions of the lot or lots that the lease area spatially affects;
- where the lease is of part of a building and the building is situated on more than one lot or one title include only the lot or title that the lease area spatially affects.

Water Allocation Description

A water allocation should be identified as 'Water Allocation', 'Allocation' or 'WA'. All plans referring to water allocations are Administrative Plans. Administrative Plan is abbreviated to AP as the prefix of the plan identifier.

All information needed to complete Item 2 will appear on a search of the water allocation title.

e.g.	Lot on Plan Description	Title reference
	WA 27 on AP 7900	46012345

Item 3 [7-4030]

Insert the lessee's full name and tenancy if there is more than one lessee.

If holding as tenants in common, the share each lessee intends to hold must also be shown.

If the lessee is to be recorded as a trustee, the words 'as trustee' must be inserted after the lessee/s name/s in Item 3.

For example:

3. Lessee Given names Surname/Company name and number (include tenancy if more than one)
PARKER JAMES SCRIVNER AS TRUSTEE

¹If the lessee is a body corporate under a community titles scheme then insert 'Body Corporate for [name of scheme] community titles scheme [scheme number] e.g. 'Body Corporate for Seaview community titles scheme 1234'.

Item 4 [7-4040]

Insert 'fee simple' or 'water allocation' or, if a sub-lease, the head lease number.

Item 5 [7-4050]

Where the whole of every lot/s or the whole of every water allocation/s in the title/s described in Item 2 is being leased, insert in Item 5 'the whole of the land', 'the whole of the lot/s' or 'the whole of the water allocation/s'.

¹Where the whole of a lot or lots but not all of the lots on a multi-lot title described in item 2 is being leased insert in Item 5 the lot on plan description/s of only the lot or lots which are the subject of the lease.

¹If only part of the land described in Item 2 is being leased, insert in Item 5 'Lease [identifier] on SP [number] (must be a survey plan that is recorded in the registry)' eg, 'Lease A on SP976123'. Further, if the title consists of multiple lots but only one lot is affected by the part of land lease, then this lot should be included in the description (e.g. Lease A on SP123456 so far as relates to Lot 1 on RP281091 only).

¹If only part of the floor of a building including part of a building format lot described in Item 2 is being leased, insert eg, 'Part of the *x*th floor of the building being Lease [identifier] as shown on the sketch herein'.

Where a lease is of part of a building and the building is situated on more than one lot, the description of the premises being leased should also include reference to the lot/s that the lease physically affects e.g. 'Part of the xth floor being Lease [identifier] so far as relates to lot [number] on SP [number] only'.

Note: It is a requirement that the description of the lease area shown in Item 5 aligns with the description shown on the sketch.

Item 6 [7-4060]

Complete the dates in full e.g. 16/10/2007 or events on which the lease commences and expires. The details of the option/s must be completed. Where the lease does not contain an option/s, insert Nil.

Item 7 [7-4070]

Rental may be set out in a Form 20 – Schedule attached to the Form 7 or a supplementary document, in which case the panel should contain the words 'see [Schedule/Document No. [number]]'.

Item 8 [7-4080]

Complete as indicated and execute as required.

Item 9 [7-4090]

Execute as required.

[7-6000] deleted

Case Law

Broons & Lennox Hatfield Nominees Pty Ltd v Registrar of Titles (unreported, OS No 285 of 1989)

A lease by a registered owner to himself/herself cannot contain enforceable covenants.

Cowper v Fletcher (1865) 122 ER 1270

[7-7010]

[7-7000]

A joint tenant may lease his/her interest to another without severing the joint tenancy.

Sinclair v Connell [1968] 1 NZLR 118

[7-7020]

The term of a lease can be granted for the life of a lessor, a lessee or a named third person. This was followed in *Borambil Pty Ltd v O'Carrol* [1972] 2 NSWLR 302.

The Center Pty Ltd v Thomas Magnus Pty Ltd [1969] Qd R 452

[7-7030]

The local government's consent to a lease of part of a building erected on the land is only required if the leased premises comprise land outside of the building.

Daniher v Fitzgerald (1919) 19 SR (NSW) 260

[7-7040]

Consent of a mortgagee does not affect the validity of a lease against third parties, but protects the lessee if the mortgagee takes possession of the fee simple.

Mercantile Credits Ltd v Shell Co Aust Ltd (1976) 136 CLR 326

[7-7050]

An option to renew contained in a registered lease is protected by registration of that lease.

Friedman v Barrett, Ex p Friedman [1962] Qd R 498

[7-7060]

[7-7070]

Option/s to renew a short lease beyond three years from the commencement of the original term must be registered to achieve indefeasibility.

Medical Benefits Fund of Australia Ltd v Fisher [1984] 1 Qd R 606

The registered owner of a new indefeasible title holds its interest free from all interests not notified on the new indefeasible title.

Re Eastdoro Pty Ltd [1990] 1 Qd R 424

[7-7080]

Where a registered lease contains options for renewal, the options are indefeasible interests. Therefore the due exercise of each of the options for renewal is enforceable against a proprietor who becomes registered after registration of the lease.

Massart v Blight (1951) 82 CLR 423

[7-7090]

The lack of lessor's consent will not prevent the valid passing of a leasehold estate.

Fees [7-8000]

Fees payable to the <u>registries Titles Registry</u> are subject to an annual review. Refer to the Titles Fee Calculator available online or see <u>the current:[60-8000]</u>.

- ¹Land Title Regulation; and
- 2Water Regulation.

Cross References and Further Reading

[7-9000]

See part 8 – Surrender of Lease for details relating to:

- surrender of lease by operation of law, [8-0020]
- surrender of lease by the lessee, [8-0030]
- disclaimer of lease, [8-0050] and [8-2010]
- surrender of lease under power of attorney to surrender, [8-0060] and [8-2020]
- determination of lease by re-entry by lessor, [8-0070] and [8-2030]

Duncan and Vann, *Property Law and Practice in Queensland: being a commentary on the Property Law Act 1974*, Law Book Co, 1982.

Halsburys: Laws of England (4th edn), Butterworths, 1973-1987.

Woodman RA, The Law of Real Property in New South Wales, Law Book Co, 1980.

Cassidy and Redfern, *Australian Tenancy Practice and Precedents*, Butterworths (loose-leaf service)

Notes in text [7-9050]

Note ¹ – This numbered section is not applicable to water allocations or the Water Allocations Register.

Note ² – This paragraph or statement is not applicable to freehold land.

Part 8 - Surrender of Lease

Table of Contents

General Law	
Preliminary	[8-0000]
Surrender by Operation of Law	[8-0020]
Surrender by Lessee	[8-0030]
² Merger of Lease	[8-0040]
Disclaimer of Lease	[8-0050]
Surrender by Lessor under Power of Attorney	[8-0060]
Re-Entry by Lessor – Determination of Lease	[8-0070]
Re-Entry by Lessor – for Repudiation	[8-0075]
Lease to a Deregistered Company	[8-0080]
1,3Surrender of a Trustee Lease	[8-0085]
Legislation	[8-1000]
^{2,3} Application of the Land Title Act 1994 to the Water Act 2000	
Application of the Land Title Act 1994 to the Water Act 2000	
4.3 Reference to the Chief Executive in the Land Act 1994 Reference to the registrar of titles in the Land Title Act 1994 and Land Act 1994 and reference to the registrar of water allocations in the Wa Act 2000 Practice	<u>ater</u>
Form of Surrender	10,000
Disclaimer of Lease	
Surrender by Lessor under Power of Attorney	
Re-Entry by Lessor – Determination of Lease	
Re-Entry by Lessor – for Repudiation	
Lease to Deregistered Company	[0-2040]
Company Deregistered Phol to the Companies Act 1901 Company Deregistered under the Australian Securities and Investments Commission (ASIC)	
² Merger of Lease	[0 2050]
1,3Surrender of a Trustee Lease	
Forms	[6-2033]
General Guide to Completion of Forms	10,000
Guide to Completion of Form 8	[0-4000]
Item 1	[0 4040]
Item 2	
Item 3	
Item 4	
Item 5	
Item 6	
Case Law	
India Pty Ltd v Florin Pty Ltd & Ors [2003] SASC 161	
Fees	
Cross References and Further Reading	
Notes in text	
INOTES III TEAT	[0-9050]

Part 8 - Surrender of Lease

General Law

Preliminary [8-0000]

In this part unless otherwise stated:

- a lease means a lease of freehold land or a water allocation, or a sublease of a State lease under the *Land Act 1994*: and
- a sublease means a sublease of freehold land or a water allocation, or a sub-sublease of a State lease under the Land Act.

A registered lease may be -

- wholly; or
- ¹partly;

surrendered by operation of law or by registering a surrender of the lease executed by the lessor and the lessee (s. 69(1) of the *Land Title Act 1994* or s. 328(1) of the Land Act).

¹Destruction of the leased building may suspend the lessee's obligations under the lease until reinstatement (s. 105 of the *Property Law Act 1974*). This will not, however, operate as a surrender of the lease.

[8-0010] deleted

Surrender by Operation of Law

[8-0020]

A surrender by operation of law occurs when the lessee under an existing registered lease ("Existing Lease") is granted a new lease from the lessor (over the same premises or interest) to commence during the currency of the Existing Lease. The new lease may be for a period which is identical to, longer or shorter than the residue of the Existing Lease.

Sub-leases of the Existing Lease do not need to be surrendered (s. 113 of the *Property Law Act 1974*).

For details of the requirements where a lease is surrendered by operation of law refer to 7-2110.

For details of the requirements where a new lease is granted to a lessee that is different to the lessee under an Existing Lease refer to 7-2110.

Surrender by Lessee

[8-0030]

A registered lease may be surrendered by registering a surrender with the consent of every mortgagee and sub-lessee of the lessee (s. 69(2) of the *Land Title Act 1994* or s. 328(3) of the *Land Act 1994*). Further, if the lease being surrendered is also the burdened interest of a registered easement, the consent of the grantee of the easement and all registered mortgagees and lessees who receive the benefit of the easement must be deposited. This is required as under s. 90A of the Land Title Act, a registered easement that burdens a registered lease ends when the lease ends.

Due to the effect of s. 69(4) of the Land Title Act or s. 328(5) of the Land Act, the date the lease is surrendered (inserted at Item 5 of the Form 8 – Surrender of Lease) cannot be after the date of lodgement of the Form 8 – Surrender of Lease).

²If the head-lease is surrendered, any sub-lease will continue in existence and take the reversion on the head-lease (ss. 113 and 115 of the *Property Law Act 1974*).

²Merger of Lease

[8-0040]

In instances where the registered owner of a lot acquires the interest in a lease over:

- that lot; or
- a water allocation; or
- ¹part of the lot;

there is **not** an automatic merger of the interest in the fee simple or water allocation. A request must be made by the registered owner to merge the interests.

Disclaimer of Lease

[8-0050]

A lease may be disclaimed on the bankruptcy of a lessee (s. 70 of the *Land Title Act 1994* or s. 382 of the *Land Act 1994*).

Surrender by Lessor under Power of Attorney

[8-0060]

If a lessee cannot be located to execute the surrender or is otherwise in default under the terms of the lease, the lessor may execute a surrender if there is an enabling power of attorney clause contained in the lease.

¹Retirement village leases may contain a power of attorney where the lessee grants the power in favour of the lessor to surrender the lease where an event occurs that would terminate the lease, usually the death of the surviving lessee.

Unless the power is irrevocable in terms of s. 10 of the *Powers of Attorney Act 1998*, a power of attorney cannot be used to execute any document if the power is revoked upon the death or incapacity of the donor lessee.

Re-Entry by Lessor - Determination of Lease

[8-0070]

If the lessor under a registered lease of:

- ²a lot; or
- 1, 2part of a lot; or
- 1,3a registered sublessor of a sublease under the *Land Act 1994*;

re-enters and takes possession under the lease or pursuant to powers implied by s. 107 of the *Property Law Act 1974*, the lessor may lodge a request for the Registrar to register the re-entry (s. 68(1) of the *Land Title Act 1994* or s. 339(1) of the Land Act).

Re-Entry by Lessor - for Repudiation

[8-0075]

A lease may be determined for repudiation relying upon a common law right to terminate a contract for breach.

Repudiation can occur where a lessee indicates either by words or conduct that they do not intend to be or do not regard themselves as being bound by any of their obligations under the lease and the lessor accepts the lessee's breach of his or her obligations as a repudiation of the lease. The most common example of repudiation is abandonment of the premises (in the case of land) or the water allocation by the lessee without the express or implied consent of the lessor.

Lease to a Deregistered Company

[8-0080]

^{1,2}Where a company was dissolved prior to the commencement of the *Companies Act 1961*, all property and rights whatsoever vested in the Crown (s. 300 of the *Companies Act 1931*). Therefore, if the lessee is a company that was deregistered prior to 1 July 1962, the lease may be surrendered and must be dealt with by the State of Queensland (represented by the Department of Justice and Attorney General). See [8-2040] and part 14 – General Request, esp [14-2300].

Under the Australian Securities and Investments Commission (ASIC), where the lessee is a company no longer in existence, the lessor may re-enter and take possession, as notice of default may be served on the ASIC. If circumstances do not permit the use of this procedure, then as the lease is vested in the ASIC pursuant to s. 601AD of the *Corporations Act 2001* (Cth), the ASIC has the power to execute a surrender pursuant to s. 601AE of that Act.

1, 3Surrender of a Trustee Lease

[8-0085]

All or part of a registered trustee lease may be surrendered by registering a surrender with the consent of every registered mortgagee and sublessee in Form 18 – General Consent (s. 58(5) of the *Land Act 1994*).

Legislation

[8-1000]

^{2,3}Application of the Land Title Act 1994 to the Water Act 2000

Under the provisions of the Water Act, an interest or dealing may be registered in a way mentioned in the Land Title Act, subject to some exceptions.

A relevant interest or dealing may be registered in a way mentioned in the Land Title Act:

- (a) as if a reference to the freehold land register is a reference to the water allocations register; and
- (b) as if a reference to freehold land or land is a reference to a water allocation; and
- (c) as if a reference to a lot is a reference to a water allocation; and
- (d) with any other necessary changes.

Application of the Land Title Act 1994 to the Water Act 2000

Under the provisions of the Water Act, the Land Title Act applies to the registration of an interest or dealings for a water allocation on the water allocations register subject to some exceptions.

A relevant interest or dealing may be registered in a way mentioned in the Land Title Act and the Registrar of Water Allocations may exercise a power or perform an obligation of the Registrar of Titles under the Land Title Act:

- (a) as if a reference to the Registrar of Titles were a reference to the Registrar of Water Allocations and
- (b) as if a reference to the freehold land register were a reference to the water allocations register; and
- (c) as if a reference to freehold land or land were a reference to a water allocation; and
- (d) as if a reference to a lot were a reference to a water allocation; and
- (e) with any other necessary changes.

^{1,3}Reference to the Chief Executive in the Land Act 1994

The functions of the Chief Executive under the Land Act relating to the keeping of registers are earried out by the Registrar of Titles under delegation given under s. 393 of that Act.

Reference to the registrar of titles in the Land Title Act 1994 and Land

Act 1994 and reference to the registrar of water allocations in the Water

Act 2000

Refer to [0-8100] and [0-8200] and [0-8300].

Practice

Form of Surrender [8-2000]

A surrender of lease or sub-lease is executed by the lessee and lessor and lodged in a Form 8 – Surrender of Lease. The Form 8 provides for a:

- full; or
- ¹partial;

surrender of the lease.

¹For a partial surrender, the area surrendered must be capable of precise definition. If the surrendered area is the whole of a lot, a plan of survey to identify the surrendered area is not required. Similarly, if the surrendered area is the whole of a building or the whole floor of a building, a sketch plan of the surrendered area is not required. If the surrendered area is not capable of precise definition the following applies:

- If the surrendered area is over part of a lot, the area to be surrendered, or the area to remain in the lease, must be defined by a plan of survey or explanatory format plan lodged to precede the surrender. The plan must be drawn in accordance with direction 8 or 10 of the Registrar of Titles Directions for the Preparation of Plans.
- If the surrendered area is part of a floor of a building a sketch plan of the area to be surrendered, or the area to remain, should be bound into the surrender document. For the minimum requirements for a sketch plan see Direction 5 of the Registrar of Titles Directions for the Preparation of Plans.

There is no requirement to deposit copies of the surrendered lease.

Lodgement fees are payable and a duty notation is required.

The consent of every mortgagee and sub-lessee of the lessee are also required in Form 18 – General Consent.

If the lease being surrendered is also the burdened interest of a registered easement, the consent of the grantee of the easement and all registered mortgagees and lessees who receives the benefit of the easement must be deposited.

Disclaimer of Lease

[8-2010]

A lessor may, after a trustee for a bankrupt lessee has disclaimed a lease that is unsaleable or not readily saleable, request to register the disclaimer to give effect to s. 133(2) of the *Bankruptcy Act 1966* (Cth).

For further information see part 14 – General Request, esp [14-2260].

Surrender by Lessor under Power of Attorney

[8-2020]

A power of attorney contained in a lease must be registered prior to the lessor executing the surrender.

Lodgement fees are payable.

For further information see part 16 – Power of Attorney, esp [16-2050].

Re-Entry by Lessor – Determination of Lease

[8-2030]

A request to record the re-entry by the lessor is made in Form 14 – General Request. For further information see part 14 – General Request, esp [14-2350].

Re-Entry by Lessor – for Repudiation

[8-2035]

A request to record the re-entry by the lessor for repudiation is made in Form 14 – General Request. For further information see part 14 – General Request, esp [14-2350].

Lease to Deregistered Company

[8-2040]

^{1,2}Company Deregistered Prior to the *Companies Act 1961*

Pursuant to s. 300 of the *Companies Act 1931*, when a company was dissolved, all property and rights whatsoever vested in the company immediately before its dissolution shall be 'deemed to be *bona vacantia*, and shall accordingly belong to the Crown'.

However, during this period the Crown could not hold freehold land or an interest in freehold land. It was not until the *Queensland Government Land Holding Amendment Act 1992*, which inserted s. 15A into the *Real Property Act 1861*, that 'The Crown in right of the State may, under this Act, acquire, hold and deal with land under the name "Queensland Government" '.

When dealing with a lease where the lessee is a company that was deregistered prior to 1 July 1962, a surrender of lease should be produced. The surrender of such lease (Form 8) must be executed by a person who is authorised to sign on behalf of the State of Queensland (represented by the Department of Justice and Attorney General) and lodged together with the

evidence that the company is deregistered, without the necessity of recording the vesting to the State of Queensland on the title.

Company Deregistered under the Australian Securities and Investments Commission (ASIC)

A surrender (Form 8) of a lease to a company that has been deregistered may be executed by ASIC, and lodged together with the evidence that the company is deregistered, without the necessity of recording the vesting to ASIC on the title.

²Merger of Lease

[8-2050]

See Part 14 – General Request, esp [14-2070].

1, 3 Surrender of a Trustee Lease

[8-2055]

All or part of a registered trustee lease may be surrendered by registering a surrender with the consent of every registered mortgagee and sublessee in Form 18 – General Consent (s. 58(5) of the *Land Act 1994*).

The approval of the Minster is not required to be deposited with the surrender.

Lodgement fees are not applicable. A duty notation is required.

Forms

General Guide to Completion of Forms

[8-4000]

For general requirements for completion of forms see part 59 – Forms.

SURRENDER OF FREEHOLD LEASE Act 2000 OR SUBLEASE

FORM 8 Version 4

Land Title Act 1994, Land Act 1994 and Water Act 2000

Duty Imprint

Page 1 of 1

Lessor's Signature

Dealing Number

 -
OFFICE USE ONLY

Privacy Statement

Collection of information from this form is authorised by legislation and is used to maintain publicly searchable records. For more information see the Department's website.

,					
1.	Dealing number of instrument being su	rrendered		s, E-mail & phone number)	
	700145672		BENTON & WEBB 148 WICKHAM STF FORTITUDE VALLE		Code 501
			info@bentonwebb.c (07) 3252 0774		
2.	Lot on Plan Description			Title Refere	ence
	LOT 42 ON RP99332			13431166	
3.	Lessor				
	SUBURBAN SHOPPING CO PTY LTD AC	CN 685 742 3	21		
4.	Lessee				
	PARKER JAMES SCRIVNER and AQUILL	A NEIL SCF	IIVNER		
5.	Surrender/Execution				
	*Full Surrender The lease/sublease in iten *Partial Surrender The lease/sublease in *so far as relates to the land in item 2. *so far as relates to the part of the leased in	item 1 is sur i		 .	
OF	R				
b)-	Surrender of Land Act Sublease *I surrender all my right title and interest in	the sublease	o in item 1 as from /		
* de	elete if not applicable				
	Witnessing officer must be aware of I	nis/her oblig	ations under section 162	of the Land Title Act	1994
	E Shield				
EG	się ERTON ELI SHIELD			PJSo	crivner
JU	fulful STICE OF THE PEACE (QUALIFIED) #2934 qu	15	28/11/2007	ANS	crivner
Witnessing Officer		•	Execution Date		s Signature
	tnessing officer must be in accordance with Schedule ² he Land Title Act 1994 eg Legal Practitioner, JP, C Dec				
6.	Acceptance				
The	e Lessor accepts this surrender.		(seal)	J Thon	nas, Directo
			or Full name of	JOHN PETE	R THOMAS
		CC	mpany to be shown	P Dea	ın, Secretar
			00/44/0007		L IAN DEAN
			29/11/2007		

Execution Date

Guide to Completion of Form 8

Item 1 [8-4010]

Insert dealing number of lease or sublease being surrendered (e.g. L778961X).

Item 2 [8-4020]

1, 2 Freehold Description

The description of the relevant lot/s should always read 'Lot [no.] on [plan reference]'. Plan references must contain the appropriate prefix (eg 'SP' for a survey plan, 'RP' for a registered plan, 'BUP' for a building units plan, 'GTP' for a group titles plan or the relevant letters for crown plans). The area of the lot/s is not shown.

e.g. Lot on Plan Description Title reference

Lot 27 on RP 204939 11223078

^{2, 3}Water Allocation Description

A water allocation should be identified as 'Water Allocation', 'Allocation' or 'WA'. A water allocation has no reference to County or Parish, hence these fields are not completed. All plans referring to water allocations are administrative plans. Administrative plan is abbreviated to AP as the prefix of the plan identifier.

e.g.	Lot on Plan Description	Title reference
	WA 27 on AP 7900	46012345

^{1, 3}State Tenure Description

The description of the relevant State tenure should always read 'Lot [no.] on [plan reference]'. Plan references must contain the appropriate prefix (e.g. 'CP' for a crown plan).

e.g.	Lot on Plan Description	Title reference
	Lot 27 on CP LIV1234	40567123

Item 3 [8-4030]

Insert full name of lessor or sub-lessor.

Item 4 [8-4040]

Insert full name of lessee or sub-lessee.

Item 5 [8-4050]

Complete where indicated. Delete paragraph, sentence or words that are not applicable and execute as required.

The date the lease is surrendered cannot be after the date of lodgement of the Form 8 – Surrender of Lease).

Item 6 [8-4060]

Execute as required.

[8-6000] deleted

Case Law [8-7000]

In the unreported decision of Dowsett J (No 20 of 1994), in the matter of the *Corporations* (Queensland) Act 1990 and Hassell Holdings Pty Ltd, the court held that a mortgagee exercising power could serve notice of a default by a defunct lessee company on the Australian Securities Commission.

The High Court held in *Progressive Mailing House Pty Ltd v Tabali Pty Ltd* (1985) 157 CLR 17 that a repudiation occurs when a party has an intention, either expressly by words or impliedly by conduct, to no longer be bound by the contract or indicates clearly an inability to perform the obligations under the contract (see also, *Shevill v Builders Licensing Board* (1982) 149 CLR 620, *Buchanan v Byrnes* (1906) 3 CLR 70 and *Marshall v Council of the Shire of Snowy River* [1994] NSW Conv R 55-719).

India Pty Ltd v Florin Pty Ltd & Ors [2003] SASC 161

[8-7010]

A lease can be terminated on the application of ordinary principals of contract law and, where this occurs, no notice under s. 124 of the *Property Law Act 1974* is required.

In this case the lessee failed to keep the premises open during normal business hours, which was a requirement and an essential term of the lease.

Under the lease, breach of this essential term entitled the lessor at his option to treat the breach as a repudiation by the lessee.

This the lessor did, thus bringing the lease to an end and giving the lessor the right to sue for damages for breach of contract.

Fees [8-8000]

Fees payable to the <u>Titles FR</u>egistry are subject to an annual review. Refer to the Titles Fee Calculator available online or see the current: [60-8000].

- 1,2 Land Title Regulation; and
- 1,3Land Regulation; and
- 2,3 Water Regulation.

Cross References and Further Reading

[8-9000]

Part 7 – Lease

Part 14 – General Request

Part 16 – Request to Register Power of Attorney or Revocation of Power of Attorney

Part 18 – General Consent

Duncan and Vann, *Property Law and Practice in Queensland*, Law Book Co (loose-leaf service)

Cassidy and Redfern, *Australian Tenancy Practice and Precedents*, Butterworths (loose-leaf service)

Notes in text [8-9050]

- Note ¹ This numbered section, paragraph or statement is not applicable to water allocations.
- Note ² This numbered section, paragraph or statement is not applicable to State land.
- Note ³ This numbered section, paragraph or statement is not applicable to freehold land.

¹Part 9 – Easement

Table of Contents

General Law	
The Nature of Easements	[9-0000]
Easements Distinguished from Other Rights	[0 0000]
Appurtenant or Natural Rights	[9-0010]
Profits a prendre	
Licence	
Some Examples of Easements	
Currency of Easement	
Restrictive Covenants	
Easement to Self	
Legislation Legislation	
Reference to the registrar of titles in the Land Title Act 1994 and Land Act 1994	[9-1000]
Practice	
Creation of Easement	10,000
Easement Created by Grant	
Definition by Plan	
Easement Created by Resumption.	
Easement Created by a Court Ordering a Statutory Right of User	
Restriction as to Height, Depth or Volume	
² Approval of Planning Body	
Consent to Easement by Lessee	
³ Consent to Easement for State Land	
Easement Executed by the Body Corporate for a Community Titles Scheme	
Easement Granted by Party to Itself	-
Easement Granted to Lessee	
Easement Granted by Lessee of a Freehold Lease	
Easement Dedicated as a Road	
Resumption of Land	
Easement Over Non-Freehold Land and Freehold Land	[9-2140]
State Land Easement – Action When Land is Subsequently Made Freehold	
New Easement Over Land to be Dedicated for Public Use	[9-2155]
Easement Endorsement	[9-2160]
Merger of an Easement within a Lot	[9-2170]
Easement in Gross	
Easement Created Pursuant to s. 437A of the Petroleum and Gas (Production and Safety) Act 2004	[9-2185]
Modification or Extinguishment of Easement by Surrender	
By Order of the Court	[9-2190]
Forms	
General Guide to Completion of Forms	[9-4000]
Guide to Completion of Form 9	
General	[9-4010]
Item 1	
Item 2	[9-4030]
Item 3	
Item 4	
Item 5	
Item 6	
Item 7	
Item 8	
Case Law	[0 4000]
Re Broons [1989] 1 Qd R 315	[9_70001
Re Ellenborough Park [1956] 1 Ch 131	
Fees	
Cross References and Further Reading	
Notes in text	
INOTES III TEVI	[ฮ-ฮบอบ]

¹Part 9 – Easement

General Law

In this part, unless otherwise stated, a reference to a lot means:

- a freehold lot;
- land granted in trust under the *Land Act 1994*; or
- non freehold land (including any lease of non-freehold land or sublease of non-freehold land) other than a road;

and

a reference to a registered owner or owner means:

- a registered owner of a freehold lot or interest; or
- a holder of land granted in trust under the Land Act; or
- a holder of non freehold land (including any lease of non-freehold land or sublease of non-freehold land) other than a road.

The Nature of Easements

[9-0000]

An easement is a right annexed to land to utilise other land in a particular manner. It does not involve the taking of any part of natural produce of the land or any part of its soil. It may, however, prevent the owner of the other land from utilising his/her land in a particular manner (*Halsbury's Laws of England* (4th edn, 1975) Volume 14, page 4).

An example of an easement is where one owner (of the 'burdened lot') allows another owner (of the 'benefited lot') to pass over his/her land.

The land advantaged by the easement is called the 'benefited lot' or 'dominant tenement'. The land over which the easement is granted is called the 'burdened lot' or 'servient tenement'. The benefit of an easement runs with the benefited lot, i.e. it passes from one owner to the next, and the burden of the easement runs with the burdened lot. Therefore, all future owners of the burdened lot are bound by the easement, unless it is surrendered or extinguished.

Generally, for an easement to exist there must be a benefited and a burdened lot. The exception to this is the case of an 'easement in gross' (where there is a burdened lot only) to serve the purposes of local government or a government instrumentality.

An easement (other than an easement in gross) must accommodate the benefited lot and contribute to the full enjoyment of the benefited lot.

Re Ellenborough Park [1956] 1 Ch 131 is the landmark case which established the essential characteristics of an easement, which are:

- (a) There must be a benefited lot and a burdened lot.
- (b) An easement must 'accommodate' the benefited lot.
- (c) Benefited and burdened lot owners must be different persons.

(d) A right over land cannot amount to an easement unless it is capable of forming the subject matter of a grant.

Note:

- (i) As previously mentioned, easements in gross are not required to exhibit the characteristics in (a) and (b) above.
- (ii) Section 86 of the *Land Title Act 1994* and s. 367 of the *Land Act 1994* allow easements to be granted if the benefited and burdened lot are owned by the same person.

It is sometimes a matter of great difficulty to determine whether a particular 'right' is capable of forming the subject matter of a grant. Some examples will demonstrate this:

- an easement over the whole of the land is capable of forming the subject matter of a grant;
- but it cannot rob the owner of the servient tenement of the reasonable use of their land (Weigall v Toman [2008] 1 Qd R 192.);
- a right to provide a wind break is capable of forming the subject matter of a grant (*Ford v Heathwood* [1946] QWN 11);
- but a right to privacy is not (*Brown v Flower* [1911] 1 Ch 219).

Many other examples could be given of these difficulties.

A further difficulty arises in attempting to distinguish easements from other rights.

Easements Distinguished from Other Rights

Appurtenant or Natural Rights

[9-0010]

These rights arise at common law as an incident of land ownership and include:

- a right to support and bind in its natural state; and
- a right to surface water.

Unlike an easement, these rights will not of themselves be an interest in land.

Profits a prendre [9-0020]

That is, a right to remove soil, produce or animals from the land.

These interests arise by agreement and relate to the right to enter upon land and extract or remove part of its substance, for example, sand, gravel, trees etc (see part 29 – Profits a prendre). They may be granted to any person, not just another property owner.

Licence [9-0030]

An agreement whereby an owner permits another person to act in a way which would otherwise involve trespass or nuisance is a licence. A licence:

- is a personal right and not an interest in land; and
- falls short of a grant of exclusive use.

Some Examples of Easements

[9-0040]

The easement right must be for an acceptable purpose which is capable of precise definition. Some easements that are regularly created include easements:

- of right of way for access;
- of support of buildings;
- for party (or shared) walls;
- for drainage or sewerage reticulation;
- for water storage/supply;
- of retention of light or air;
- for electricity transmission;
- for encroachment;
- for eavesdrop.

Examples of frequently encountered purposes which are not acceptable are 'view' or 'environmental' purposes. An easement may be granted for more than one purpose.

The right granted must not be vague, imprecise or indefinite and must be for a matter which is capable of being the subject of a grant.

Whilst the category of easements is not closed, it has been stated that it will be unlikely that any easements of a new nature will be readily recognised at law, particularly in circumstances where they would be of a character of the owner agreeing not to exercise some of the owner's rights of ownership (see *Phipps v Pears* [1965] 1 QB 76).

Currency of Easement

[9-0050]

Easement Granted for a Term

An easement, unless otherwise stated, is granted in perpetuity. However, easements can be granted for life only, for a term of years or for some other period, such as until the happening of an agreed upon event. For example, if the grantee is a lessee, the easement will expire on the termination of the lease.

Easement to take effect in the future

An easement that is to take effect at some future time, can not be registered. Under the provisions of s. 85B of the *Land Title Act 1994* or s. 366 of the *Land Act 1994*, on registration of an easement, an easement is created and hence the grantee would have a title to this interest in the easement. However, in this case the grantee has no interest in the easement because the easement has not yet come into existence. Further, until the easement comes into effect:

- there is no dominant tenement (benefited lot) nor is there a servient tenement (burdened lot); and
- the dominant tenement is not accommodated nor benefited by the easement.

This means that until the easement operates as an easement, characteristics essential to an easement are not present, and no easement exists.

Restrictive Covenants

[9-0060]

Except as provided in part 6 Division 4A of the *Land Title Act 1994* (Covenants), a restriction on a user of land is not capable of being registered in Queensland (s. 4 of the *Property Law Act 1974*). This prohibits the registration of covenants contained in an easement that restrict registered owners from exercising a right that they would otherwise be entitled to exercise as owner of that land.

However, in some cases the subject matter of the restriction may be capable of sustaining an easement (eg a right of support for buildings). In these cases, an appropriately drawn easement could be registered in the Freehold Land Register and would grant an interest in land.

Easement to Self [9-0070]

A person may grant an easement to himself/herself as owner of both the benefited and burdened lots (s. 86 of the *Land Title Act 1994* or s. 367 of the *Land Act 1994*).

Legislation

[9-1000]

Reference to the registrar of titles in the Land Title Act 1994 and Land Act 1994

Refer to [0-8100] and [0-8200].

Practice

Creation of Easement

[9-2000]

Easements are created:

- (a) by a grant of easement under the provisions of Part 6 Division 4 of the *Land Title Act* 1994 and Part 4 Division 8 of the *Land Act* 1994;
- (b) by resumption of land, generally under the provisions of the *Acquisition of Land Act* 1967;
- (c) by a court ordering a statutory right of user under the provisions of the *Property Law Act 1974*; or
- (d) in the past, by an 'Old System' deed.

Easement Created by Grant

[9-2010]

An owner of a lot or lessee of a registered freehold lease may grant an easement over his/her lot or lease either for the benefit of an owner of another lot (the benefited lot) or freehold lease, or to a body such as a local government. The latter is an example of an easement in gross, where there is only a burdened lot and not a benefited lot. Under s. 82 of the *Land Title Act 1994* or s. 362 of the *Land Act 1994*, easements are created upon the registration of an easement. The easement is a Form 9 – Easement.

Definition by Plan [9-2020]

An easement may only be created by registering an easement and the easement must state the nature of the easement and its terms, the land to be benefited and the land to be burdened.

An easement must be defined by a registered survey plan or explanatory format plan before the easement (Form 9 – Easement) can register (s. 83(1)(a) of the *Land Title Act 1994* or s. 363(1)(a) of the *Land Act 1994*). This requirement does not apply to an easement over the whole of a lot.

A possible exception might be an easement to a public utility provider over large areas of undeveloped lands. In these cases, identification by a sketch certified by a licensed surveyor may, at the Registrar's discretion, be sufficient.

However, an easement is not created on the registration of an easement plan. An easement is created only on the registration of the Form 9 – Easement, or a Form 14 – General Request if the easement is created by resumption.

The easement must set out the nature of the easement and its terms and specify the benefited lot and the burdened lot. This latter requirement does not of course apply to an easement in gross.

A plan designating an easement must include the words 'proposed easement' if it is lodged without the easement. When the plan and easement are lodged at the same time, the word 'proposed' should not be shown on the plan. The designation of proposed easement does not create an easement and is not evidence of a present intention to create an easement.

Plans for easement purposes must comply with directions 4.8.2, and either direction 6, 8 or 10 of the Registrar of Titles Directions for the Preparation of Plans (see also part 21 – Plans and Associated Documents, esp ¶[21-0020] and ¶[21-2080]).

Any easement whether proposed or created by registration of an easement will not be affected by a subsequent plan of subdivision, unless the easement is affected by the boundaries of that survey. The effect of this is that where a subsequent plan has been registered cancelling a lot over which an easement plan has been surveyed, that easement area, whether granted or not, may subsequently be granted or further granted, provided that the boundaries of the easement area have not been altered or amended in any way and are not intersected by a new lot boundary on any further plan of subdivision.

Lodgement fees are payable and a duty notation is required.

Easement Created by Resumption

[9-2040]

Many easements in gross are created by way of resumption under the provisions of the *Acquisition of Land Act 1967*. This Act authorises constructing authorities to acquire an easement. A 'constructing authority' is defined in the Act as the State or a local government or any other person authorised by legislation to acquire land. This power enables constructing authorities to acquire an easement without affecting a pre-existing easement.

Under the *Land Act 1994*, the Governor in Council can resume an easement over a holding. Under the Act, the Governor in Council can also resume an easement on behalf of a constructing authority. Under the *Lands Acquisition Act 1989* (Cth), the Commonwealth has the power to resume an easement.

Such easements are created on the registration of a Form 14 – Request to Register a Resumption, which is lodged with a copy of the gazetted proclamation of the resumption, or, where the Brisbane City Council is resuming the land, a copy of the gazetted notification of resumption. An easement plan is lodged prior to the Form 14.

Lodgement fees are payable.

Easement Created by a Court Ordering a Statutory Right of User

[9-2050]

A statutory right of user is defined in s. 180 of the *Property Law Act 1974* as a right of way, access to or entry upon land. The imposition of a statutory right of user occurs when a court, on the application of the registered owner of the proposed benefited lot, orders that the registered owner of the proposed burdened lot provide an easement to the owner of the benefited lot. The conditions under which a statutory right of user can be imposed are set out in s. 180 of the Property Law Act.

The registration of an easement created by a statutory right of user is usually effected in the same manner as an easement created by an express grant. That is, a survey plan of the easement and an easement in Form 9 are lodged. The court order should be produced as evidence. However, any court order contrary to these requirements must be referred to the Registrar for consideration.

Where there is no person with the necessary capacity to accept the imposition of the easement by the court, the court has power to order any person to execute any instrument (s. 180(5) of the Property Law Act). This includes the execution of the plan of survey, in order to give effect to the easement as ordered. Usually, the Registrar of the Court is ordered to execute the easement documentation.

[9-2060] deleted

Restriction as to Height, Depth or Volume

[9-2070]

Easement Over the Whole of a Lot

Where an easement is over the whole of a lot and the easement is not defined on a survey plan, but is restricted to a specified height above or below a horizontal plane or between horizontal planes, the height restrictions must refer to Reduced Levels on Australian Height Datum (RL on AHD) and be shown in Item 2 of Form 9 – Easement. For example:

 Description of Easement/Lot on Plan Servient Tenement (burdened land)
 LOT 1 ON RP145897 (Restricted to the land between RL1 and RL5 on AHD) Title Reference

14500101

Where an easement over the whole of a lot is restricted, and the easement is defined on a survey plan, the restriction must be shown on the face of the plan. Item 2 of the Form 9 – Easement must not make reference to the RL on AHD. The following two examples indicate how the restriction may be described in Item 2 of the Form 9 – Easement:

 Description of Easement/Lot on Plan Servient Tenement (burdened land)
 Easement X (Restricted) in Lot 1 on SP111222 on SP123456 Title Reference

14500101

 Description of Easement/Lot on Plan Servient Tenement (burdened land) Title Reference

Easement X (Restricted) on SP123456

14500101

Where an easement over the whole of a lot is restricted by an inclined plane or a series of different horizontal planes, a volumetric plan depicting the easement is required.

Easement Over Part of a Lot

Where an easement is over part of a lot and is restricted, a survey plan in either standard or volumetric format is required. If the easement, depicted on a standard format plan is restricted, the restriction must be shown on the face of the plan. Item 2 of the Form 9 – Easement must not make reference to the RL on AHD. The following two examples indicate how the restriction may be described in Item 2 of the Form 9 – Easement:

2. Description of Easement/Lot on Plan Servient Tenement (burdened land) Title Reference

Easement X (Restricted) in Lot 1 on SP111222 on SP123456

14500101

2. Description of Easement/Lot on Plan Servient Tenement (burdened land) Title Reference

Easement X (Restricted) on SP123456

14500101

²Approval of Planning Body

[9-2080]

Easements generally do not require the approval of the planning body. However, easements that give access to a lot from a constructed road require the plan of survey depicting the easement to be approved by the planning body. For information relating to the required planning body approval of the plan of survey depicting an easement giving access to a lot from a constructed road see part [21-2080].

Consent to Easement by Lessee

[9-2082]

In view of the provisions of s. 184(1) of the *Land Title Act 1994* or s. 302(2) of the *Land Act 1994*, a new easement requires the consent of every affected lessee of a lot burdened by the easement. The consent must be given on a Form 18 – General Consent and be deposited with the Form 9 – Easement.

³Consent to Easement for State Land

[9-2083]

In view of s. 363(1)(c) of the *Land Act 1994*, an easement may be registered only if the chief executive has given written approval to the easement. The approval must be given on a Form 18 – General Consent and be deposited with the Form 9 – Easement.

Easement Executed by the Body Corporate for a Community Titles Scheme

[9-2085]

When the Body Corporate for a community titles scheme executes an easement, a copy of the resolution, in accordance with the scheme's regulation module, must be deposited with the easement.

Easement Granted by Party to Itself

[9-2090]

An easement from a person to himself/herself created by registering an easement under Part 6 Division 4 of the *Land Title Act 1994* or Part 4 Division 8 of the *Land Act 1994* can include covenants, as s. 82(3) of the Land Title Act or s. 362(2) of the Land Act require the easement to specify 'the nature of the easement and its terms'. The covenants would only be enforceable when the benefited and burdened lots were no longer in common ownership. Section 50 of the

Property Law Act 1974 makes covenants enforceable by a person against himself/herself and one or more other persons, but not covenants between a person and himself/herself alone.

Easement Granted to Lessee

[9-2100]

An easement can be given by a lessor to a lessee over land not included in the lease. In this respect, the easement would be cancelled when the lessee surrenders his/her interest in the lease. Once the lease expires, so does the interest in the easement. There is no need for an easement to a lessee of an expired lease to be formally surrendered.

Easement Granted by Lessee of a Freehold Lease

[9-2105]

An easement can be granted by a lessee of a freehold lease during the term of a lease.

A registered easement, to the extent it benefits or burdens a registered freehold lease ends when the lease ends (s. 90A(1) of the *Land Title Act 1994*).

The Registrar may remove an easement that has ended from the Freehold Land Register (s. 90A(3) of the Land Title Act).

If a registered freehold lease is surrendered in part, to the extent the registered easement benefits or burdens the part of the lease that was surrendered, the easement ends (s. 90A(2) of the Land Title Act).

An easement that burdens part or the whole of a lease of land (as identified at Item 3 of the Form 9 – Easement) that is over part of the lot, must be defined by a registered survey plan or explanatory format plan before the easement can register. This requirement does not apply to an easement over a lease, which is of the whole of a lot.

An easement that burdens part or the whole of a building in a lease (as identified at item 3 of the Form 9 – Easement) must be defined by a registered survey plan or explanatory format plan before the easement can register.

Easement Dedicated as a Road

[9-2110]

For information on easement dedicated as road see part 21 – Plans and Associated Documents, esp ¶[21-2230].

Resumption of Land

[9-2120]

For information on easement affected by resumption see ¶14-2320].

¶[9-2130] deleted

Easement Over Non-Freehold Land and Freehold Land

[9-2140]

Easements can be registered over non-freehold land.

Where one of the lots in an easement is non-freehold land and the other lot is freehold land, the easement is registered in both the Freehold Land Register and the relevant State Land Register. Only one copy of the easement is required and normal registration fees are payable.

State Land Easement – Action When Land is Subsequently Made Freehold

[9-2150]

Where an easement has been registered and both the benefited and burdened lots are State tenure land, and one of the parcels is subsequently freeholded, the dealing number is carried forward to the deed of grant created in the Freehold Land Register. This number is then carried forward to the indefeasible title created for the lot.

Prior to November 1995, the procedure was for the State land administration office to forward the original easement to the land registry for notation on the original deed of grant. The easement received a land registry dealing number for filing purposes. The original dealing number allocated by the State land administration office was also referred to in the endorsement recorded on the deed of grant.

New Easement Over Land to be Dedicated for Public Use

[9-2155]

Where an easement to be registered over land that is to be dedicated for public use on registration of a plan of survey, and the easement is depicted on that plan, the easement may only be lodged:

- after the easement has been consented to by the chief executive;
- the plan has been registered; and
- the title for the reserve or unallocated State land has been created.

On the plan, the easement must be referred to as 'proposed'. The consent must be deposited with the easement when it is lodged.

The easement must be referred to State Land Asset Management of the department prior to lodgement to request that the chief executive's consent be given.

Easement Endorsement

[9-2160]

Benefit easements are endorsed on the benefited lot as, e.g. 'Easement No [number] benefiting the land over easement A on RP 123457'.

Burden easements are endorsed on the burdened lot as, e.g. 'Easement No [number] burdening the land to Lot 1 on RP 145762 over Easement A on RP 123457'.

If the benefited lot is amalgamated with land that does not have the benefit of the easement, the endorsement of the easement on the new indefeasible title created will state that the easement is to only part of the lot.

Care should be taken to ascertain if the endorsement on the benefited lot contains a 'part of' notation, in which case any subsequent survey of that lot will require the allocation of the benefit in whole or part to any new lots created by that survey.

If a burdened lot is the subject of a plan of subdivision, then the easement will only be recorded on the titles for any new lots through which that easement passes.

Merger of an Easement within a Lot

[9-2170]

²If the Registrar creates a single indefeasible title for a number of lots and those lots comprise both the dominant and servient tenements of an easement, the easement is extinguished by virtue of s. 87(b) of the *Land Title Act 1994*.

²Similarly, if lots that contain both the dominant and servient tenements of an easement are amalgamated into one lot by survey, on creation of the indefeasible title for the amalgamated lot the easement is extinguished by virtue of s. 87(b) of the Land Title Act.

³Under the provisions of s. 368(2) of the *Land Act 1994*, if the same person becomes the trustee, lessee or licensee of the land benefited and burdened by an easement, the easement is extinguished only if:

- the trustee, lessee or licensee asks the chief executive to extinguish the easement; or
- the land benefited and the land burdened are amalgamated.

Easement in Gross

[9-2180]

An easement in gross is only registered against the burdened lot and is granted to public utility providers under s. 81A of the *Land Title Act 1994* or Schedule 6 of the *Land Act 1994*. Public utility providers are:

- (a) the State or another entity representing the State;
- (b) the Commonwealth or another entity representing the Commonwealth;
- (c) a local government;
- (d) a person authorised by law to provide a public utility service;
- (e) a person authorised under an Act to provide a public utility service;
- (f) an entity approved by the Minister as suitable to provide infrastructure for use by another entity in the provision of a particular public utility service;
- (g) a person approved by the Minister as suitable to provide a particular public utility service; and
- (h) a mill owner, but only for the registration of a cane railway easement.

An easement may only be registered in favour of a person mentioned in (g) above if it is for the public utility service mentioned.

Public utility easements may only be created in favour of a public utility provider for:

- (a) right of way;
- (b) drainage or sewerage;
- (c) supply of water, gas, electricity, telecommunication facilities or other public utility service;
- (d) water storage; or

Note – The term 'water storage' relates to the inundation of water upstream of a weir or the barrier of a dam outside the storage area at full supply level. The easement instrument must include a 'sketch' that shows the extent of inundation. This is to ensure that the owner of the land or any interested party is able to establish the limits, on the land, of inundation.

(e) an infrastructure corridor; or

(f) a purpose mentioned in s. 125(1) of the State Development and Public Works Act 1971; or

Note – A public utility easement for the purposes (e) and (f) must be granted to only The Coordinator General.

(g) cane railway; or

Note – A public utility easement for cane railway must be granted to a mill owner and only for a purpose for which a cane railway easement may be granted under the *Sugar Industry Act 1999*, for example, to facilitate harvest of cane and supply of cane to any mill or between any mills.

(h) public thoroughfare.

Note – A public utility easement for 'right of way' for the public must be a public thoroughfare easement created in favour of the State or a local government only, and the use of the easement is limited to pedestrian access, cyclists and vehicles reasonably necessary for the building and maintenance of the easement.

A combination of these purposes is allowable in a single easement. However, public utility easements given to a person approved by the Minister may only be for the service approved by the Minister.

Examples of easements in gross are easements given to local governments for drainage and sewerage purposes or to electricity authorities for the supply of electricity.

As with other easements, there must be an easement plan unless:

- (a) the easement is over the whole of a lot; or
- (b) the easement is to an electricity authority over a large area of undeveloped land, in which case, a sketch plan approved by the Registrar may be sufficient; or
- (c) the easement is for water storage, in which case it must include a 'sketch' that shows the extent of inundation behind the weir. The 'sketch' may be in the form of a sketch, plan or map.

Easements in gross over part of a lot may only be created if a plan of survey designating the easement area and an easement are registered in accordance with s. 82(1) of the Land Title Act or s. 362(1) of the Land Act. The easement must be executed by the owner of the lot being burdened and must specify the nature of the easement and its terms.

A public utility easement for water storage may only be registered over the whole of the land.

In easements taken by resumption, the easement plan is signed by the constructing authority.

An easement in gross may contain multiple servient lots in different ownerships. The grantors should be separately described in Item 1 of the Form 9 – Easement, eg 'AB (Parcel 1), CD (Parcel 2), EF (Parcel 3), etc' and the descriptions of the servient tenements in Item 2 should be similarly identified.

²As s. 60(1) of the Land Title Act provides that 'A lot or an **interest in a lot** may be transferred...'. An easement in gross may be transferred from one public utility provider to another. However, this does not apply to easements with both dominant and servient tenements as in those cases the benefit and burden pass with the ownership of the land.

³A public utility easement under the Land Act may be transferred to another public utility provider.

Except for a public thoroughfare easement, s. 85B of the Land Title Act or s. 366 of the Land Act authorises the registered owner of a lot burdened by a public utility easement to recover a reasonable contribution towards the upkeep of the easement from the public utility provider. It also allows for the liability to be amended or excluded by agreement.

Lodgement fees are payable on an easement in gross to a public utility provider and a duty notation is required.

Easement Created Pursuant to s. 437A of the *Petroleum and Gas* (*Production and Safety*) Act 2004

[9-2185]

Section 437A of the *Petroleum and Gas (Production and Safety) Act 2004*, enables the creation of an easement to benefit the holder of a pipeline licence under that Act, by registering an instrument under the *Land Title Act 1994* or a document under the *Land Act 1994* to create the easement.

The Land Title Act, part 6, division 4, or the Land Act, chapter 6, part 4, division 8 applies to the easement as if:

- a) it were a public utility easement; and
- b) the pipeline licence holder were a public utility provider.

The completion of the Form 9 – Easement is the same as an Easement in Gross except for Item 7 – Purpose of Easement which should include wording similar to the following:

• Gas pipeline purposes pursuant to Pipeline Licence No [insert number] granted under the Petroleum and Gas (Production and Safety) Act.

A copy of the pipeline licence must be deposited with a Form 9 – Easement, or alternatively Item 7 may refer to a dealing number where the evidence was previously deposited.

An easement created under s. 437A of the Petroleum and Gas (Production and Safety) Act may be transferred to another pipeline licence holder. A Form 1 – Transfer of the easement and a copy of the approval by the State authorising the transfer must be deposited. For information about depositing supporting documentation see [60-1030].

An easement in favour of a public utility provider as defined in s. 81A of the Land Title Act or in Schedule 6 of the Land Act may be transferred to a pipeline licence holder under the Petroleum and Gas (Production and Safety) Act. A copy of the pipeline licence and a letter on the relevant firm's letterhead confirming that the pipeline licence relates to the easement shown in Item 1 must be deposited with a Form 1 – Transfer, or alternatively Item 5 may refer to a dealing number where the evidence was previously deposited.

Lodgement fees are payable and a duty notation is required.

Modification or Extinguishment of Easement by Surrender

By Order of the Court

[9-2190]

Section 181 of the *Property Law Act 1974* enables the court to modify or wholly or partially extinguish an easement. The court has power to:

- (a) direct a survey of the land to be made and a plan of survey to be prepared;
- (b) order any person to execute any instrument/s in registrable form to give effect to the order; and
- (c) order the production of any deed or other instrument or document relating to any land.

If the court orders that the applicant is to execute instrument/s or document/s for giving effect to the order, the Registrar's requirements in the following cases are set out below:

- (a) If the court order alters the easement in any way other than by a reduction or partial extinguishment of the easement, that is, it relocates all or part of the easement, then the following is required:
 - (i) lodgement of a Form 10 Surrender of Easement for the existing easement;
 - (ii) lodgement of a survey plan of the new easement;
 - (iii) lodgement of a Form 9 Easement for the new easement; and
 - (iv) a copy of the court order if any person other than the registered proprietors of the benefited and burdened lots have executed any instrument.
- (b) If the court order modifies some or any of the covenants of the easement, then a Form 14 General Request to register the order of the court is lodged, together with a copy of the order.
- (c) If the order is for partial extinguishment of the easement, a Form 10 Surrender of Easement to partially extinguish the easement is lodged, together with a plan of survey of the area of the burdened lot being extinguished bound into the Surrender. A copy of the court order is also required.
- (d) If the court order is for the full surrender of the easement, then a Form 10 Surrender of Easement is lodged. A copy of the court order is required if any person authorised by the court, other than the registered proprietor of the lots has executed any instrument or document.

For information about depositing supporting documentation see ¶[60-1030].

However, if the court makes a direct order of extinguishment or modification, a Form 14 – Request to Register Court Order is required.

See also part 10 – Surrender of Easement, part 13, esp. $\P[13-0020]$ and part 14 – General Request, esp $\P[14-2430]$.

Forms

General Guide to Completion of Forms

[9-4000]

For general requirements for completion of forms see part 59 – Forms.

Land Title Act 1994 and Land Act 1994

FORM 9 Version 4 Page 1 of 1

Code

94

Dealing Number



OFFICE USE ONLY

Privacy Statement

Collection of information from this form is authorised by legislation and is used to maintain publicly searchable records. For more information see the Department's website.

1. Grantor

WILLIAM JOHN SMITH and MARY ISABELL SMITH

Lodger (Name, address, E-mail & phone number) Lodger **CLINTON & ASSOCIATES**

SOLICITORS

391 QUEEN STREET BRISBANE QLD 4000 info@clintons.com.au (07) 3228 3349

Description of Easement/Lot on Plan Title Reference

Servient Tenement (burdened land)

EASEMENT A ON RP145897 14500101

#Dominant Tenement (benefited land)

LOT 140 ON RP103010 13429151

Insert "Not applicable" if easement in gross

Interest being burdened #4. Interest being benefited

FEE SIMPLE FEE SIMPLE

Insert "Not applicable" if easement in gross

Grantee Given names Surname/Company name and number (include tenancy if more than one)

LAWRENCE ARTHUR **MORGAN**

Consideration Purpose of easement

\$1.00 RIGHT OF WAY

Grant/Execution

The Grantor for the above consideration grants to the Grantee the easement over the servient tenement for the purpose stated in item 7 and the Grantor and Grantee covenant with each other in terms of:- *the attached schedule: *the attached schedule and document no. *document no.

J I Clinton

Witnessing officer must be aware of his/her obligations under section 162 of the Land Title Act 1994

JONATHON IAN CLINTON	signature		W J Smith
SOLICITOR		7/40/2007	M I Smith
Witnessing Officer (Witnessing officer must be in accordance with Schoof the Land Title Act 1994 eg Legal Practitioner, JF	with Schedule 1	7/10/2007 Execution Date	Grantor's Signature
V N Stinson	signature		

VALDA NORMA STINSON

.....full name

of the Land Title Act 1994 eg Legal Practitioner, JP, C Dec)

JUSTICE OF THE PEACE (C.DEC) #42345 L A Morgan

.....qualification 10/10/2007

Witnessing Officer **Execution Date Grantee's Signature** (Witnessing officer must be in accordance with Schedule 1

^{*} delete if not applicable

Guide to Completion of Form 9

General [9-4010]

A Form 9 is used when an easement is granted after the registration of a plan under Part 6, Division 4 of the *Land Title Act 1994* or Part 4 Division 8 of the *Land Act 1994*.

An easement may be granted for the same purposes and covenants in one easement by the registered owners of the following lots:

- (a) one servient lot to one dominant lot;
- (b) multiple servient lots in different ownership to one dominant lot; and
- (c) one servient lot to multiple dominant lots in different ownership.

In the case of (b), the grantors should be separately described in Item 1 of the Form 9 as 'AB (Parcel 1), CD (Parcel 2), EF (Parcel 3), etc' and the descriptions of the servient tenements in Item 2 should be identified by parcel numbers.

In the case of (c), the grantees should be separately described in Item 5 of Form 9 as 'AB (Parcel 1), CD (Parcel 2), EF (Parcel 3), etc' and the description of the dominant tenements in Item 2 should be identified by parcel numbers.

Item 1 [9-4020]

Insert the full name of the grantor of the easement, i.e. the registered owner of the burdened lot or lessee of the freehold lease. If the grantor is:

- (a) A trustee or personal representative, this information should appear at Item 1. For example, 'as trustee under Transfer to Trustees No [number]', or 'as personal representative of the estate of [name of deceased] deceased'. A trustee or personal representative can grant an easement by virtue of s. 33(1)(h) of the *Trusts Act 1973*.
- (b) A body corporate for a community titles scheme, the following words must be inserted 'Body Corporate for [name of scheme] community titles scheme [scheme number]', e.g. 'Body Corporate for Seaview community titles scheme 1234'.
- (c) A minor (a person who has not yet reached the age of 18 years). A minor cannot be a grantor of an easement. However, this does not affect the court's ability to order a statutory right of user over land where one of or the sole registered owner is a minor (s. 180 of the *Property Law Act 1994*).
- (d) A mortgagee in possession, the mortgagee may grant an easement for right of way or drainage under s. 83(1)(a) of the Property Law Act or as defined in the mortgage. A declaration as to default and service of a notice of demand would be required to accompany the Form 9.
- (e) A lessor (registered owner), the lessor may grant in a separate easement, to his/her lessee, an easement over land not covered by the lease.
- (f) A tenant in common, all tenants in common should join in one easement and not grant easements individually.
- (g) A lessee of a registered lease, the name of the lessee should appear at Item 1.

A grantor may, by separate easements, grant the same or different easement rights over the burdened lot to any number of different benefited lots. However, each successive grant is subject to the rights of the prior grantees.

Item 2 [9-4030]

Servient Tenement (burdened land)

For an easement over part of a lot, or over part of a lease of land, or over part of a lease of a building, insert the description of the easement, e.g. 'Easement A on SP 145897'.

For an easement over the whole of a lot, or over a lease of the whole of the lot, insert only the description of the lot e.g. 'Lot 1 on SP123456'.

For information about completing Item 2 for an easement restricted in height or depth or between certain horizontal planes see [9-2070].

Dominant Tenement (benefited land)

For an easement other than an easement in gross insert description of benefited lot.

For an easement in gross 'Not applicable' must be inserted.

Item 3 [9-4040]

Insert the interest being burdened, e.g. 'Fee Simple', Lease No [number] or 'State Tenure No [number]'.

Item 4 [9-4050]

Insert the interest being benefited, e.g. 'Fee Simple' or 'State Tenure No [number]' or 'Lease No [number]'.

Note: For an easement in gross 'Not applicable' must be inserted.

Item 5 [9-4060]

Insert the full name and tenancy of the grantees for each benefited title.

The grantee may be any registered owner of land or a lessee of a freehold lease and this includes a minor (with execution by the legal guardian or solicitor for the legal guardian).

If the grantees are tenants in common, there must be only one grant in their favour. Easements cannot be granted to tenants in common individually.

The statutes are silent on the authority of a trustee to be a grantee under an easement. However, as the benefit accrues to the trust there is nothing to prevent a trustee acting in that capacity.

If a mortgage enables a mortgagee in possession to be the grantee of an easement, a declaration of default and service of notice of demand are required to accompany the Form 9.

Item 6 [9-4070]

Insert the monetary or other consideration.

Item 7 [9-4080]

Insert a short description of the purpose of the easement, e.g. right of way, drainage, cane railway etc. or, if this is not possible, indicate 'see schedule for attachment of covenants and description of use'.

Item 8 [9-4090]

The parties complete where indicated and execute as required.

See also part 61 – Witnessing and Execution of Instruments or Documents, esp. ¶[61-3000].

¶[9-6000] deleted

Case Law

Re Broons [1989] 1 Qd R 315

[9-7000]

This case is authority for the proposition that tenants in common who are both grantors and grantees can grant easements to themselves which contain enforceable covenants.

¶[9-7010] deleted

Re Ellenborough Park [1956] 1 Ch 131

[9-7020]

This case is the landmark case which established the essential characteristics of an easement.

Fees [9-8000]

Fees payable to the <u>land registry Titles Registry</u> are subject to an annual review. Refer to the Titles Fee Calculator available online or see <u>the current:[60-8000]</u>.

- Land Title Regulation; and
- Land Regulation.

Cross References and Further Reading

[9-9000]

Part 10 – Surrender of Easement

Part 13 – Amendment of Lease, Easement, Mortgage, Covenant, Profit a prendre or Building Management Statement.

Part 61 – Witnessing and Execution of Instruments or Documents, esp. ¶[61-3000]

Duncan and Vann, Property Law and Practice, Law Book Co Ltd (loose-leaf service)

Notes in text [9-9050]

- Note ¹ This part does not apply to water allocations.
- Note ² This numbered section, paragraph or statement does not apply to State land.
- Note ³ This numbered section, paragraph or statement does not apply to freehold land.

¹Part 10 – Surrender of Easement

Table of Contents

General Law	[10-0000]
Legislation	[10-1000]
Reference to the registrar of titles in the Land Title Act 1994 and Land Act 1994	
Practice	[10-2000]
Surrender Executed by Owner of Dominant Tenement and Servient Tenement	
Surrender Executed only by Owner of Dominant Tenement	
Surrender of Public Utility Easement	
Partial Surrender of Easement	
Consent of Mortgagee or Lessee to a Full or Partial Surrender of an Easement	
² Surrender of Easement Affecting Common Property for a Community Titles Scheme	[10-2010]
Forms	
General Guide to Completion of Forms	[10-4000]
Guide to Completion of Form 10	
Item 1	[10-4010]
Item 2	[10-4020]
Item 3	[10-4030]
Item 4	[10-4040]
Item 5	[10-4050]
Case Law	[10-7000]
Fees	[10-8000]
Cross References and Further Reading	[10-9000]
Notes in text	[10-9050]

¹Part 10 – Surrender of Easement

General Law [10-0000]

In this part, unless otherwise stated, a reference to a lot means:

- a freehold lot;
- land granted in trust under the *Land Act 1994*; or
- non freehold land (including any lease of non-freehold land or sublease of non-freehold land) other than a road;

²For surrenders of easement under the provisions of s. 90(5) of the *Land Title Act 1994*, the meaning of owner of a lot or lessee of lease means:

- the registered owner of the lot or registered lessee of the lease; or
- if the mortgagee of the registered owner of the lot or registered lessee of the lease is in possession the mortgagee in possession.

For surrender of easements under the provisions of s. 371 of the Land Act, the State is taken to be the owner of unallocated State land and reserves (s. 371(5) of the Land Act).

³For surrenders of easement under the provisions of s. 371(6) of the Land Act, the meaning of owner of land includes:

- a registered owner; or
- a trustee of land granted in trust; or
- a lessee or licensee; or
- a mortgagee in possession.

An easement is wholly or partially extinguished by the registration of a surrender of that easement. Only the owner of the benefited lot has the power to execute a surrender of that easement. The owner of the burdened lot cannot, alone, effect the surrender of an easement. However, the owners of the benefited and burdened lots, acting together, can surrender an easement.

Lodgement fees are payable and a duty notation is required.

<u>Legislation</u>

[10-1000]

Reference to the registrar of titles in the Land Title Act 1994 and Land Act 1994

Refer to [0-8100] and [0-8200].

Practice [10-2000]

Surrender Executed by Owner of Dominant Tenement and Servient Tenement

The owners of both the benefited (dominant tenement) and burdened (servient tenement) lots may together execute the Form 10 – Surrender of Easement.

Similarly, if either the dominant or servient tenements are a registered freehold lease, the lessee may execute the Form 10 – Surrender of Easement with the other party.

Surrender Executed only by Owner of Dominant Tenement

A Form 10 – Surrender of Easement executed only by the owner of the lot that benefits from the easement (the dominant tenement) will be effective to surrender the easement.

Similarly, if the dominant tenement as identified at Item 3 of the Form 9 – Easement is a registered freehold lease, the lessee of the lease may alone execute the Form 10 – Surrender of Easement.

Surrender of Public Utility Easement

In relation to public utility easements (easements in gross), the public utility provider must execute the surrender.

Partial Surrender of Easement

If the easement is to be only partly surrendered, the surrendered portion must be capable of precise definition. If the surrendered portion is not capable of precise definition, the area to be surrendered, or the area to remain in the easement, must be defined by a plan of survey drawn in accordance with direction 6 of the Registrar of Titles Directions for the Preparation of Plans. Alternatively the easement should be fully surrendered and a new easement created.

Consent of Mortgagee or Lessee to a Full or Partial Surrender of an Easement

The consent, in Form 18 – General Consent, of any registered mortgagees of the benefited lot (the dominant tenement) must also be lodged. Further, the consent of any lessee that receives a benefit from the easement is also required (ss. 90(3) and (4) of the *Land Title Act 1994*).

The consent of all persons who have a registered interest in the land benefited by the easement ss. 371(3) and (4) of the *Land Act 1994*) is also required.

Similarly, if the dominant tenement as identified at Item 3 of the Form 9 – Easement is a registered freehold lease, the consent of any registered mortgagee or sublessee of the lease who receive the benefit of the easement must also be lodged.

²Surrender of Easement Affecting Common Property for a Community Titles Scheme [10-2010]

When the body corporate executes a surrender of an easement either as a grantee or as a grantor a copy of the resolution from the relevant body corporate, in accordance with the scheme's regulation module, must be deposited with the instrument of surrender. Where the surrender has

been signed by both the grantee and the grantor a resolution is required from each body corporate.

Forms

General Guide to Completion of Forms

[10-4000]

For general requirements for completion of forms see part 59 – Forms.

SURRENDER OF EASEMENT

Duty Imprint

FORM 10 Version 4 Page 1 of 1

Dealing Number



OFFICE USE ONLY

Privacy Statement

Collection of information from this form is authorised by legislation and is used to maintain publicly searchable records. For more information see the Department's website.

1. Dealing number of easement being surrendered

700001245

Lodger (Name, address, E-mail & phone number)
CONSTANTUS & LEE
SOLICITORS
99
200 NORTH QUAY
BRISBANE QLD 4000
mail@conlee.com.au
(07) 3221 3429

2. Description of Easement/Lot on Plan

Servient Tenement (burdened land) EASEMENT G ON RP176953

*Dominant Tenement (benefited land)

* not applicable if easement in gross

LOT 4 ON RP176953

Title Reference

13894001

14359147

4. Grantee

PETER ROSS THOMPSON MICHAEL AL

MICHAEL ALLEN MARSDEN
JOSEPHINE ELAINE MARSDEN

5. Surrender/Execution

*Full Surrender

3. Grantor

The Grantee surrenders the easement in item 1 so that the easement is extinguished.

*Partial Surrender

The Grantee surrenders the easement in item 1 so that the easement is extinguished so far as the easement relates to:*part of the Dominant Tenement; or

*part of the Servient Tenement.

G I Constantus

Witnessing officer must be aware of his/her obligations under section 162 of the Land Title Act 1994

qualification Witnessing Officer	6/12/2007 Execution Date	Grantor's Signature
JUSTICE OF THE PEACE (QUALIFIED) #13445		P R Thompson
ROBERT EDWARD LESTERfull name		
R E Lester		
(Witnessing officer must be in accordance with Schedule 1 of Land Title Act 1994 eg Legal Practitioner, JP, C Dec)		
Witnessing Officer	Execution Date	Grantee's Signati
OLICITOR	a 4/12/2007	J E Marsden
full name		W A Warsuch
signature GUSTAVE IGOR CONSTANTUS		M A Marsden

^{*} delete if not applicable

Guide to Completion of Form 10

Item 1 [10-4010]

Insert the dealing number of the easement being surrendered (e.g. 602148090). If the easement is one that was registered while the land was State leasehold land, it may have two numbers:

- the dealing number given when the land was freeholded; and
- the original dealing number when first registered, which should be shown in brackets.

Item 2 [10-4020]

Insert the description of the easement, for the burdened lot/s or freehold lease e.g. Easement [identifier] on [plan reference], and the Lot [number] on [plan reference] for the benefited lot or lot the freehold lease is registered over. The title reference for both tenements must also be inserted.

In the case of an easement in gross, the section of Item 2 relating to the benefited lot should be marked "Not applicable".

Item 3 [10-4030]

Insert the full names of the grantor/s. The current registered owner of the burdened lot or lessee of the freehold lease may not necessarily be the same as the original grantor. The relevant name to be inserted is that of the current registered owner or lessee of the freehold lease.

Item 4 [10-4040]

Insert the full names of the grantee/s. The current registered owner of the benefited lot or lessee of the freehold lease may not necessarily be the person who was the original grantee of the easement. The relevant name to be inserted is that of the current registered owner or the lessee of the lease if the dominant tenement is a registered lease.

Item 5 [10-4050]

Both parties, grantor and grantee, or alternatively, only the grantee alone (ss. 90(2)(b) and (c) of the *Land Title Act 1994* or ss. 371(2)(b) and (c) of the *Land Act 1994*) complete where indicated.

At Item 5, there are paragraphs applicable to a full and to a partial surrender. When completing the Form, the paragraph not applicable to the situation is to be ruled through.

The grantee alone may execute, or both the grantor and the grantee may execute, the surrender.

However, the grantor alone may not execute a surrender.

See also part 61 – Witnessing and Execution of Instruments or Documents, esp ¶[61-3000].

¶[10-6000] deleted

Case Law [10-7000]

Nil.

Fees [10-8000]

Fees payable to the <u>land registry Titles Registry</u> are subject to an annual review. Refer to the Titles Fee Calculator available online or see the <u>current:[60-8000]</u>.

- Land Title Regulation; and
- Land Regulation.

Cross References and Further Reading

[10-9000]

Part 9 – Easement

Part 61 – Witnessing and Execution of Instruments or Documents, ¶[61-3000]

Bradbrook and Neave, Easements and Restrictive Covenants, Butterworths, 1986

Notes in text [10-9050]

Note ¹ – This part does not apply to water allocations.

Note ² – This numbered section, paragraph or statement does not apply to State land.

Note ³ – This numbered section, paragraph or statement does not apply to freehold land.

Part 11 – Caveat

Table of Contents

General Law	
Definitions	[11-0000]
Requirements of a Caveat	[11-0010]
Persons Who May Lodge Caveat	[11-0020]
² Under the Land Title Act 1994	
^{1,3} Under the <i>Land Act 1994</i>	
² A Person Claiming an Interest in a Lot	[11-0030]
Caveatable interests	
Interests that are not caveatable	
² Registrar	[11-0040]
1,3Chief Executive	
² Registered Owner	
Court Order	
Order under the Criminal Proceeds Confiscation Act 2002	
Forfeiture Order	[11-0063]
Restraining Order	
12Adverse Possession	
² Transmission by Death	
² Purchaser under an Instalment Contract	
^{2,3} Interest Holder under a Notice Deposited under the <i>Water Act 2000</i>	
Effect of Caveat	
Notification of Caveat	
² Caveatee's Notice to Caveator and Notification to Registrar – Form 14 (Caveatee's Notice)	
² Caveator's Notice to Registrar – Form 14 (Notice of Action)	
Caveatee's Proceedings in the Supreme Court	
Further Caveat	
² Compensation	
² Lapsing of Caveat	[11-0170]
² Consent of Registered Owner	
² Automatic Lapsing	[11-0190]
Removal by the Court	[11-0200]
Withdrawal	
Registered Caveat	[11-0210]
Unregistered Caveat	[11-0220]
Cancellation	[11-0230]
Cancellation on the basis of a Form 14 – General Request to Cancel a Caveat	
Cancellation in other circumstances	
Overriding of Caveat	[11-0240]
_egislation	[11-1000]
² Application of the Land Title Act 1994 to the Water Act 2000	
^{4,8} Reference to the Chief Executive in the <i>Land Act 1994</i> Reference to the registrar of titles in the <i>Title Act 1994</i> and <i>Land Act 1994</i> and reference to the registrar of water allocations in the <i>Water 2000</i>	
Practice	
Caveat by a purchaser under an instalment contract pursuant s. 74 of the <i>Property Law Act 197</i> -	4 [11-2015]
Examination of Caveat or Caveatable Interest	
Notification of Caveat	
² Caveatee's Notice to Caveator and Notification to Registrar – Form 14 (Caveatee's Notice)	
² Caveator's Notice to Registrar – Form 14 (Notice of Action)	
² Lapsing of Caveat	[11-2050]
Withdrawal	F4.4 00.5 ==
Registered Caveat	
Partial Withdrawal of registered Caveat by Caveator	
Unregistered Caveat	
Removal by the Court	[11-2080]
Cancellation	[11-2090]
	[11-2100]

Dudy	General Guide to Completion of Forms	[11-400
Item 1	·	***
Item 2	•	-
1-2Feehold Description 2-3Water Allocation Description 1-3State Tenure Description 1-3State Tenure Description 1tem 3, Item 4 and Examples 1tem 3 Interest being claimed 1tem 4 Grounds of claim		•
Mater Allocation Description *Instate Tenure Description **Item 3, Item 4 and Examples **Item 3, Item 4 and Examples **Item 4 Grounds of claim** **Item 4 Grounds of claim** **Item 6 Some Item 3 and 4 Wording Examples		[11-40:
Item 3, Item 4 and Examples Item 3 Item 4 and Examples Item 3 Item 4 and Examples Item 6. [11-40 Item 7. [11-40 Item 8 and 4 Wording Examples	•	
Item 3, Item 4 and Examples Item 9 Interest being claimed	•	
Item 4 Grounds of claim	•	
Item 4 Grounds of daim. 11-40	•	[44.40]
**Some Item 3 and 4 Wording Examples	•	-
Item 5		-
Item 6	g ,	-
Item 7		-
Example 1 — Equitable interest as purchaser Example 2 — Equitable interest as chargee by agreement Example 2 — Equitable interest as chargee by deed of guarantee and indemnity Example 3 — Equitable interest as chargee by deed of guarantee and indemnity Example 3 — Equitable interest as beneficiary of a constructive trust (and/or implied or resulting trust) Example 5 — Equitable interest as Trustee in Bankruptcy Guide to Completion of Form 14 for Examples 6 and 7		•
Example 2 — Equitable interest as chargee by agreement Example 2A — Equitable interest as chargee by deed of guarantee and indemnity Example 3A — Equitable interest as chargee by deed of guarantee and indemnity Example 4 — Equitable interest as brotagee under an unregistered mortgage in registrable form Example 5 — Equitable interest as beneficiary of a constructive trust (and/or implied or resulting trust) Example 6 — Equitable interest as Trustee in Bankruptcy Guide to Completion of Form 14 for Examples 6 and 7		[11-40
Example 2A – Equitable interest as chargee by deed of guarantee and indemnity Example 3 – Equitable interest as mortgagee under an unregistered mortgage in registrable form Example 5 – Equitable interest as beneficiary of a constructive trust (and/or implied or resulting trust) Example 5 – Equitable interest as Trustee in Bankruptcy Guide to Completion of Form 14 for Examples 6 and 7	·	
Example 3 — Equitable interest as mortgagee under an unregistered mortgage in registrable form Example 4 — Equitable interest as beneficiary of a constructive trust (and/or implied or resulting trust) Example 5 — Equitable interest as Trustee in Bankruptcy Guide to Completion of Form 14 for Examples 6 and 7	, ,	11.1
Example 4 – Equitable interest as beneficiary of a constructive trust (and/or implied or resulting trust) Example 5 – Equitable interest as Trustee in Bankruptcy Gluide to Completion of Form 14 for Examples 6 and 7. [11-41 Lodgement fees		
Example 5 - Equitable interest as Trustee in Bankruptcy		
Guide to Completion of Form 14 for Examples 6 and 7		st (and/or implied or resulting trust)
11-41		
Item 1	·	-
Item 2	•	•
Item 3	Item 1	[11-41
Item 4	Item 2	[11-41
Item 5		-
Item 6		
Item 7	Item 5	[11-41
Items to be deposited	Item 6	[11-41
Example 6 – Form 14 – General Request (Caveatee's Notice) – Request to record notice pursuant to 8. 126(2) of the Land Title Act 1994 (Caveatee's notification to Registrar) Example 7 – Form 14 – General Request (Notice of Action) – Request to record notice of action pursuant o s. 126(4) of the Land Title Act 1994 (Caveator's notice) Guide to Completion of Form 14 for Examples 8 to 11 [11-42] Lodgement fees and Duty [11-42] Item 1 [11-42] Item 2 [11-42] Item 3 [11-42] Item 4 [11-42] Item 5 [11-42] Item 6 Request Wording Examples Item 6 Request Wording Examples Item 7 [11-42] Items to be deposited with Examples 8 to 11 [11-42] Items to be deposited		[11-41
s. 126(2) of the Land Title Act 1994 (Caveatee's notification to Registrar) Example 7 – Form 14 – General Request (Notice of Action) – Request to record notice of action pursuant os. 126(4) of the Land Title Act 1994 (Caveator's notice) Guide to Completion of Form 14 for Examples 8 to 11 [11-42] Lodgement fees and Duty [11-42] Item 1 [11-42] Item 2 [11-42] Item 3 [11-42] Item 4 [11-42] Item 6 Request Wording Examples [11-42] Item 6 Request Wording Examples [11-42] Item 8 Form 14 Request to withdraw caveat (registered) pursuant to s. 125 of the Land Title Act 1994 Example 8A – Form 14 Request to partially withdraw (registered) caveat (caveat registered over multiple ots on different titles and being withdrawn from all of the lots on one title) Example 9 – Form 14 Request to partially withdraw (registered) caveat (caveat registered over one title with multiple lots and being withdrawn from one of the lots on that title) Example 10 – Form 14 Request to remove lapsed caveat pursuant to s. 126(7) of the Land Title Act 1994 Example 10 – Form 14 Request to Remove Caveat pursuant to s. 127 of the Land Title Act 1994 Example 10 – Form 14 Request to cancel caveat pursuant to s. 127 of the Land Title Act 1994 Example 11 – Form 14 Request to cancel caveat pursuant to s. 128(1)(a) of the Land Title Act 1994 Example 11 – Form 14 Request to cancel caveat pursuant to s. 128(1)(a) of the Land Title Act 1994 Example 11 – Form 14 Request to cancel caveat pursuant to s. 128(1)(a) of the Land Title Act 1994 Example 11 – Form 14 Request to cancel caveat pursuant to s. 128(1)(a) of the Land Title Act 1994 Example 11 – Form 14 Request to cancel caveat pursuant to s. 128(1)(a) of the Land Title Act 1994 Example 11 – Form 14 Request to cancel caveat pursuant to s. 128(1)(a) of the Land Title Act 1994 Example 11 – Form 14 Request to cancel caveat pursuant to s. 128(1)(a) of the Land Title Act 1994 Example 11 – Form 14 Request to cancel caveat pursuant to s. 128(1)(a) of the Land Title Act 1994 Example 11 – Form 14		[11-41
Lodgement fees and Duty	Items to be deposited	[11-41: [11-41: equest to record notice pursuant to
Item 1	Items to be deposited	[11-41] equest to record notice pursuant to gistrar) uest to record notice of action pursuant
Item 2	Items to be deposited	[11-41[11-41 equest to record notice pursuant to gistrar) uest to record notice of action pursuant
Item 3	Items to be deposited	
Item 4	Items to be deposited	
Item 5	Items to be deposited	
Item 6	Items to be deposited	
Item 6 Request Wording Examples Item 7	Items to be deposited	
Items to be deposited	Items to be deposited Example 6 – Form 14 – General Request (Caveatee's Notice) – Ros. 126(2) of the Land Title Act 1994 (Caveatee's notification to Regexample 7 – Form 14 – General Request (Notice of Action) – Requos. 126(4) of the Land Title Act 1994 (Caveator's notice) Guide to Completion of Form 14 for Examples 8 to 11	
Items to be deposited	Items to be deposited Example 6 – Form 14 – General Request (Caveatee's Notice) – Roman St. 126(2) of the Land Title Act 1994 (Caveatee's notification to Regeneral Request (Notice of Action) – Regroup St. 126(4) of the Land Title Act 1994 (Caveator's notice) Guide to Completion of Form 14 for Examples 8 to 11 Lodgement fees and Duty Item 1 Item 2 Item 4 Item 5 Item 6	
Items to be deposited with Examples 8 to 11 Example 8 – Form 14 Request to withdraw caveat (registered) pursuant to s. 125 of the Land Title Act 1994 Example 8A – Form 14 Request to partially withdraw (registered) caveat (caveat registered over multiple ots on different titles and being withdrawn from all of the lots on one title) Example 8B – Form 14 Request to partially withdraw (registered) caveat (caveat registered over one title with multiple lots and being withdrawn from one of the lots on that title) Example 9 – Form 14 Request to remove lapsed caveat pursuant to s. 126(7) of the Land Title Act 1994 Example 10 – Form 14 Request to Remove Caveat pursuant to s. 127 of the Land Title Act 1994 pursuant to a court order) Example 11 – Form 14 Request to cancel caveat pursuant to s. 128(1)(a) of the Land Title Act 1994 conveyancing [11-50] Example 12 – Form 14 Request to cancel caveat pursuant to s. 128(1)(a) of the Land Title Act 1994 Conveyancing [11-50] Example 13 – Form 14 Request to cancel caveat pursuant to s. 128(1)(a) of the Land Title Act 1994 Example 14 – Form 15 Request to cancel caveat pursuant to s. 128(1)(a) of the Land Title Act 1994 Example 15 – Form 16 Requirements – Form 17 (electronic) [11-50] Example 17 – Form 18 Request to cancel caveat pursuant to s. 128(1)(a) of the Land Title Act 1994 Example 18 – Form 19 Request to cancel caveat pursuant to s. 128(1)(a) of the Land Title Act 1994 Example 19 – Form 14 Request to cancel caveat pursuant to s. 128(1)(a) of the Land Title Act 1994 Example 19 – Form 14 Request to cancel caveat pursuant to s. 128(1)(a) of the Land Title Act 1994 Example 19 – Form 14 Request to cancel caveat pursuant to s. 128(1)(a) of the Land Title Act 1994 Example 19 – Form 14 Request to cancel caveat pursuant to s. 128(1)(a) of the Land Title Act 1994 Example 19 – Form 14 Request to cancel caveat pursuant to s. 128(1)(a) of the Land Title Act 1994 Example 19 – Form 14 Request to cancel caveat pursuant to s. 128(1)(a) of the Land Title Act 1994 Example	Items to be deposited Example 6 – Form 14 – General Request (Caveatee's Notice) – Res. 126(2) of the Land Title Act 1994 (Caveatee's notification to Reg. Example 7 – Form 14 – General Request (Notice of Action) – Reg. os. 126(4) of the Land Title Act 1994 (Caveator's notice) Guide to Completion of Form 14 for Examples 8 to 11 Lodgement fees and Duty Item 1	
Example 8 – Form 14 Request to withdraw caveat (registered) pursuant to s. 125 of the Land Title Act 1994 Example 8A – Form 14 Request to partially withdraw (registered) caveat (caveat registered over multiple ots on different titles and being withdrawn from all of the lots on one title) Example 8B – Form 14 Request to partially withdraw (registered) caveat (caveat registered over one title with multiple lots and being withdrawn from one of the lots on that title) Example 9 – Form 14 Request to remove lapsed caveat pursuant to s. 126(7) of the Land Title Act 1994 Example 10 – Form 14 Request to Remove Caveat pursuant to s. 127 of the Land Title Act 1994 pursuant to a court order) Example 11 – Form 14 Request to cancel caveat pursuant to s. 128(1)(a) of the Land Title Act 1994 conveyancing [11-50] Electronic Conveyancing and Electronic Conveyancing Document [11-50] Example 11 – Form 11 (electronic) [11-52] Attachments [11-53]	Items to be deposited. Example 6 – Form 14 – General Request (Caveatee's Notice) – Res. 126(2) of the Land Title Act 1994 (Caveatee's notification to Reg. Example 7 – Form 14 – General Request (Notice of Action) – Req. os. 126(4) of the Land Title Act 1994 (Caveator's notice) Guide to Completion of Form 14 for Examples 8 to 11 Lodgement fees and Duty	
Example 8A – Form 14 Request to partially withdraw (registered) caveat (caveat registered over multiple ots on different titles and being withdrawn from all of the lots on one title) Example 8B – Form 14 Request to partially withdraw (registered) caveat (caveat registered over one title with multiple lots and being withdrawn from one of the lots on that title) Example 9 – Form 14 Request to remove lapsed caveat pursuant to s. 126(7) of the Land Title Act 1994 Example 10 – Form 14 Request to Remove Caveat pursuant to s. 127 of the Land Title Act 1994 Example 11 – Form 14 Request to cancel caveat pursuant to s. 128(1)(a) of the Land Title Act 1994 Example 11 – Form 14 Request to cancel caveat pursuant to s. 128(1)(a) of the Land Title Act 1994 Example 12 – Form 14 Request to cancel caveat pursuant to s. 128(1)(a) of the Land Title Act 1994 Example 13 – Form 14 Request to cancel caveat pursuant to s. 128(1)(a) of the Land Title Act 1994 Example 14 – Form 15 Request to cancel caveat pursuant to s. 128(1)(a) of the Land Title Act 1994 Example 15 – Form 16 Requirements – Form 17 (electronic) [11-50] Example 17 – Form 18 Request to cancel caveat pursuant to s. 128(1)(a) of the Land Title Act 1994 Example 18 – Form 18 Request to cancel caveat pursuant to s. 128(1)(a) of the Land Title Act 1994 Example 19 – Form 19 Request to cancel caveat pursuant to s. 128(1)(a) of the Land Title Act 1994 Example 19 – Form 14 Request to cancel caveat pursuant to s. 128(1)(a) of the Land Title Act 1994 Example 19 – Form 19 Request to cancel caveat pursuant to s. 128(1)(a) of the Land Title Act 1994 Example 19 – Form 19 Request to cancel caveat pursuant to s. 128(1)(a) of the Land Title Act 1994 Example 19 – Form 19 Request to cancel caveat pursuant to s. 128(1)(a) of the Land Title Act 1994 Example 19 – Form 19 Request to cancel caveat pursuant to s. 128(1)(a) of the Land Title Act 1994 Example 19 – Form 19 Request to cancel caveat pursuant to s. 128(1)(a) of the Land Title Act 1994 Example 19 – Form 19 Request to ca	Items to be deposited	
ots on different titles and being withdrawn from all of the lots on one title) Example 8B – Form 14 Request to partially withdraw (registered) caveat (caveat registered over one title with multiple lots and being withdrawn from one of the lots on that title) Example 9 – Form 14 Request to remove lapsed caveat pursuant to s. 126(7) of the Land Title Act 1994 Example 10 – Form 14 Request to Remove Caveat pursuant to s. 127 of the Land Title Act 1994 pursuant to a court order) Example 11 – Form 14 Request to cancel caveat pursuant to s. 128(1)(a) of the Land Title Act 1994 conveyancing	Items to be deposited	11-41 11-42 11-4
with multiple lots and being withdrawn from one of the lots on that title) Example 9 – Form 14 Request to remove lapsed caveat pursuant to s. 126(7) of the Land Title Act 1994 Example 10 – Form 14 Request to Remove Caveat pursuant to s. 127 of the Land Title Act 1994 Example 11 – Form 14 Request to cancel caveat pursuant to s. 128(1)(a) of the Land Title Act 1994 Conveyancing	Items to be deposited	[11-41 [11-41 [11-42 [
Example 10 – Form 14 Request to Remove Caveat pursuant to s. 127 of the Land Title Act 1994 Example 11 – Form 14 Request to cancel caveat pursuant to s. 128(1)(a) of the Land Title Act 1994 Example 11 – Form 14 Request to cancel caveat pursuant to s. 128(1)(a) of the Land Title Act 1994 Example 10 – Form 14 Request to cancel caveat pursuant to s. 128(1)(a) of the Land Title Act 1994 Example 11 – Form 14 Request to cancel caveat pursuant to s. 128(1)(a) of the Land Title Act 1994 Example 10 – Form 14 Request to Request to several pursuant to s. 128(1)(a) of the Land Title Act 1994 Example 10 – Form 14 Request to Request to several pursuant to s. 128(1)(a) of the Land Title Act 1994 Example 11 – Form 14 Request to Request to several pursuant to s. 128(1)(a) of the Land Title Act 1994 Example 12 – Form 14 Request to Remove Caveat pursuant to s. 128(1)(a) of the Land Title Act 1994 Example 12 – Form 14 Request to Remove Caveat pursuant to s. 128(1)(a) of the Land Title Act 1994 Example 12 – Form 14 Request to Remove Caveat pursuant to s. 128(1)(a) of the Land Title Act 1994 Example 13 – Form 14 Request to Several pursuant to s. 128(1)(a) of the Land Title Act 1994 Example 14 – Form 14 Request to Several pursuant to s. 128(1)(a) of the Land Title Act 1994 Example 15 – Form 14 Request to Several pursuant to s. 128(1)(a) of the Land Title Act 1994 Example 16 – Form 16 Request to Several pursuant to s. 128(1)(a) of the Land Title Act 1994 Example 17 – Form 18 Request to Several pursuant to s. 128(1)(a) of the Land Title Act 1994 Example 17 – Form 18 Request to Several pursuant to s. 128(1)(a) of the Land Title Act 1994 Example 19 – Form 14 Request to Several pursuant to s. 128(1)(a) of the Land Title Act 1994 Example 19 – Form 14 Request to Several pursuant to s. 128(1)(a) of the Land Title Act 1994 Example 19 – Form 14 Request to Several pursuant to s. 128(1)(a) of the Land Title Act 1994 Example 19 – Form 14 Request to Several pursuant to s. 128(1)(a) of the Land Title Act 1994 Example 19 – Form	Items to be deposited	[11-41 [11-41 [11-42 [
(pursuant to a court order) Example 11 – Form 14 Request to cancel caveat pursuant to s. 128(1)(a) of the Land Title Act 1994 Conveyancing	Items to be deposited	in the interest of the sequest to second notice pursuant to sequest to record notice of action pursuant In the interest to record notice of action pursuant In the interest to record notice of action pursuant In the interest to record notice of action pursuant In the interest to record notice of action pursuant In the interest to record notice of action pursuant In the interest to record notice pursuant to record notice of action pursuant In the interest to record notice pursuant to record notice of action pursuant to record notice of action pursuant to record
Conveyancing [11-50 Electronic Conveyancing and Electronic Conveyancing Document [11-50 Scope Restrictions [11-51 Prescribed Requirements – Form 11 (electronic) [11-52 Attachments [11-53 Form 11 (electronic) – Caveat [11-53	Items to be deposited	11-41 11-41 11-41 11-41 11-41 11-41 11-42 11-4
Electronic Conveyancing and Electronic Conveyancing Document [11-50 Scope Restrictions [11-51 Prescribed Requirements – Form 11 (electronic) [11-52 Attachments [11-53 Form 11 (electronic) – Caveat [11-53	Items to be deposited	[11-41
Scope Restrictions [11-51 Prescribed Requirements – Form 11 (electronic) [11-52 Attachments [11-53 Form 11 (electronic) – Caveat [11-53	Items to be deposited	[11-41 [11-41 [11-41 [11-42 [
Prescribed Requirements – Form 11 (electronic) [11-52 Attachments [11-53 Form 11 (electronic) – Caveat [11-53	Items to be deposited	[11-41 [11-42 [
Attachments	Items to be deposited	11-41 11-42 11-4
Form 11 (electronic) – Caveat[11-53	Items to be deposited	[11-41 [11-41 [11-41 [11-41 [11-41 [11-42 [
	Items to be deposited	[11-41 [11-41 [11-41 [11-41 [11-41 [11-42 [
	Example 6 – Form 14 – General Request (Caveatee's Notice) – Res. 126(2) of the Land Title Act 1994 (Caveatee's notification to Reg. 126(4) of the Land Title Act 1994 (Caveatee's notification to Reg. 126(4) of the Land Title Act 1994 (Caveator's notice) os. 126(4) of the Land Title Act 1994 (Caveator's notice) Guide to Completion of Form 14 for Examples 8 to 11	11-41 11-41 11-41 11-41 11-41 11-41 11-41 11-41 11-42 11-53 11-5

General Request to withdraw caveat (registered) pursuant to s. 125 of the Land Title Act 1994	
Execution and Certification	[11-5400]
Electronic Forms	[11-5600]
Approved Electronic Forms	[11-5610]
Form 11 (electronic) – Caveat	
Form 14 (electronic) – General Request	
Electronic Form Examples	[11-5620]
Electronic Form Notes for Completion – Form 11 (electronic)	[11-5700]
Electronic Form Notes for Completion – Form 14 (electronic) – General Request to withdraw Caveat (registered) pursuant to s. 125 of the Land Title Act 1994	
Fees	[11-8000]
Cross References and Further Reading	[11-9000]
Notes in text	[11-9050]

Part 11 - Caveat

General Law

Definitions [11-0000]

A 'caveat' is a notice to the Registrar which, subject to some exceptions, has the effect of prohibiting the registration of an instrument or document, including a prior unregistered instrument or document (unless expressly excluded in the caveat) affecting the interest claimed by the caveator until the caveat is withdrawn, removed, lapses or is cancelled. The purpose of a caveat is to allow time for parties to apply to the court to enforce or determine an interest in a lot, or a lease, sub-lease, licence or an interest in a reserve under the *Land Act 1994*.

²However, as a caveat does not provide all of the benefits of the Torrens System and the *Land Title Act 1994*, it should not be seen as a viable alternative to registering the interest.

'Caveator', for a lot under the Land Title Act, means a person in whose favour the caveat is lodged (s. 4 of the Land Title Act).

'Caveator' for a lease, licence or an interest in a reserve under the Land Act over which a caveat has been lodged, means a person in whose favour the caveat is lodged (s. 3 of the Land Act).

'Caveatee', for a lot under the Land Title Act over which a caveat has been lodged, means:

- a registered proprietor of the lot; or
- someone (other than the caveator) who has an interest in the lot (s. 4 of the Land Title Act).

'Caveatee' for a lease, licence or interest in a reserve under the Land Act, over which a caveat has been lodged, means:

- a lessee of the lease or licensee of the licence; or
- someone, other than the caveator, who has an interest in the lease or licence; or
- the holder of an interest in a reserve (s. 3 of the Land Act).

Requirements of a Caveat

[11-0010]

Sections 121(1), (2) and (2A) of the *Land Title Act 1994* and s. 389C (1), (2) and (2A) of the *Land Act 1994* provide that a caveat must be signed by or on behalf of the caveator and the caveat must state:

- the name of the caveator;
- an address where documents can be served on the caveator (the address stated may be the address of a stated legal practitioner);
- ²unless dispensed with by the Registrar, the name and address of the registered owner of the lot affected by the caveat and each other person whose interest or whose right to registration of an instrument is affected by the caveat;

- 1,3unless dispensed with by the Chief Executive, the name and address of the lessee or licensee affected by the caveat and each other person whose interest or whose right to registration of a document is affected by the caveat;
- the registered interest affected by the caveat;
- ²if the caveat relates to only a part of the lot or part of a water allocation a description of the affected part or in the case of a water allocation the number of megalitres affected:
- the interest claimed by the caveator; and
- the grounds on which the interest is claimed.

These requirements apply to all caveats under the Land Title Act and the Land Act other than a caveat prepared and registered by:

- the Registrar under s. 17 of the Land Title Act (s. 121(3) of the Land Title Act); or
- the Chief Executive under s. 389L of the Land Act (s. 389C (3) of the Land Act).

Refer to [11-2100] for information regarding requisitions and rejection.

Persons Who May Lodge Caveat

[11-0020]

²Under the Land Title Act 1994

²Part 7, Division 2 is the division of the *Land Title Act 1994* that generally deals with the lodgement of caveats relating to interests in or over interests in freehold land and water allocations. Pursuant to s. 122(1) of the Land Title Act a caveat may be lodged by:

- a person claiming an interest in a lot;
- the Registrar under s. 17;
- the registered owner of the lot;
- a person to whom an Australian court has ordered that an interest in a lot be transferred
- a person who has the benefit of a subsisting order of an Australian court in restraining a registered proprietor from dealing with a lot.

²Section 122(2) of the Land Title Act makes it clear that an equitable mortgagee can only lodge a lapsing caveat.

²Provision is also made for the lodgement of a caveat in the following circumstances:

- 1by a person objecting to an application for adverse possession (s. 104 of the Land Title Act);
- pursuant to an order of the Supreme Court when a person applies for an order that another person be registered as proprietor of a lot (s. 114 of the Land Title Act); and
- by a purchaser under an instalment contract (s. 74 of the *Property Law Act 1974*); and
- by an interest holder in a water allocation who has given notice under s. 73(1)(b) of the *Water Act* 2000 (s. 171(3) of the Water Act).

1,3Under the Land Act 1994

^{1,3} Chapter 6, Part 4, Division 11A of the *Land Act 1994* deals with the lodgement of caveats relating to interests in State land. Pursuant to s. 389D (1) of the Land Act a caveat may be lodged by:

- the Chief Executive under s. 389L(1); or
- a person to whom an Australian court has ordered that an interest in a lease or licence be transferred; or
- a person who has the benefit of a subsisting order of an Australian court in restraining a lessee from dealing with a lease or licensee from dealing with a licence.

²A Person Claiming an Interest in a Lot

[11-0030]

Pursuant to s. 122(1)(a) of the *Land Title Act 1994*, a person claiming an interest in a lot may lodge a caveat. The caveator must identify an interest in the lot in the caveat.

Caveatable interests

It is not within the scope of this manual to give an exhaustive list of caveatable and non-caveatable interests. The following are some examples of interests capable of supporting a caveat:

- The interest of a purchaser under a valid unconditional contract of sale. See Example 1 and the guide to completion at [11-4010].
 - While this represents a valid interest, the need for such a caveat has generally been superseded by priority notices (see Part 23 Priority Notice, Extension of Priority Notice and Withdrawal of Priority Notice).
- The interest of a chargee under an agreement which specifically charges the land. See Example 2 and the guide to completion at [11-4010].
- The interest of an unregistered mortgagee (i.e. an equitable mortgagee). See Example 3 and the guide to completion at [11-4010].

An equitable mortgagee can only lodge a lapsing caveat (s. 122(2) of the *Land Title Act* 1994).

Mortgagees seeking the best protection available under the Torrens System should register their mortgage. An equitable mortgagee's caveat lapses unless an action is commenced in a court of competent jurisdiction. Equitable mortgagees' caveats are only appropriate if the mortgagee needs to commence a court action to enforce their mortgage.

- The interest of a beneficiary of a constructive, resulting or implied trust. See Example 4 and the guide to completion at [11-4010].
- The interest of the trustee in bankruptcy following the vesting of the property under section 58 of the *Bankruptcy Act 1966* (Cth). See Example 5 and the guide to completion at [11-4010].

See further [11-4040], [11-4050] and [11-4055].

Interests that are not caveatable

Rights and interests that are unlikely to sustain a caveat include, for example:

- A vendor's right to unpaid purchase money as this is not capable of giving rise to any equitable lien on the lot (s. 191 of the *Land Title Act 1994*).
- Judgement debts owed to financiers and other creditors.
- Personal contractual rights or a personal interest in land.
- The mere possibility of obtaining a court order or success in court.
- A right of first refusal or a right of pre-emption.
- The interest of a beneficiary under a discretionary trust.

See further [11-2020].

²Registrar [11-0040]

Pursuant to ss. 17(1) to (4) of the *Land Title Act 1994*, the Registrar may prepare and register a caveat over a lot or an interest in a lot, in favour of a person, to prevent a dealing with the lot that may prejudice:

- the Commonwealth, a State or a local government;
- a minor;
- a person who is intellectually or mentally impaired or is incapable of managing his/her own affairs;
- a person who is absent from the State;
- a person because of misdescription of the lot or its boundaries, or fraud or forgery;
- a person to whom a notice has been given, or has been required to be given, under s. 30(3) of the Land Title Act; or
- a person, other than a person mentioned in any of the above, who has an interest in the lot.

Also, the Registrar may act under section 17 to prevent a dealing with a lot to give effect to an order of a court of competent jurisdiction directed to the Registrar or upon the receipt of a submission in writing, provided it is supported by relevant evidence, from a person who is in a position to protect the interest, for example:

- the Attorney General in respect of the State or the Commonwealth;
- the guardian of a minor or some other person concerned about the rights of a minor;
- the Public Trustee or an administrator appointed for a person who has impaired capacity for a matter; or
- a person absent from the State or his/her solicitor.

In all cases, good reasons would have to be demonstrated before the Registrar would exercise the discretion.

The Registrar may only prepare and register a caveat under s. 17 of the Land Title Act in one of the circumstances set out in the Act.

A Registrar's caveat does not lapse (s. 126(1)(d) of the Land Title Act).

A Registrar's caveat may be removed by:

- voluntary withdrawal by the Registrar; or
- a court order.

The remedy available to the caveatee to apply to the Supreme Court under s. 127 of *the Land Title Act* for an order that the caveat be removed, applies equally to caveats lodged by the Registrar.

1,3Chief Executive [11-0045]

Pursuant to ss. 389L(1) to (4) of the *Land Act 1994*, the Chief Executive may prepare and register a caveat over a relevant tenure in favour of the State, to prevent a dealing with the relevant tenure that may prejudice:

- the Commonwealth, a State or a relevant local government;
- a person who is intellectually or mentally impaired or is incapable of managing his/her own affairs;
- a person who is absent from the State;
- a person because of misdescription of the tenure, or fraud or forgery;
- a person to whom a notice has been given, or has been required to be given, under s. 295(2) of the Land Act; or
- a person, other than a person mentioned in any of the above, who has an interest in the relevant tenure.

The Chief Executive may also act under s. 389L(1) to prepare and register a caveat to prevent a dealing with a relevant tenure if the relevant tenure is to be extinguished; or to give effect to an order of a court of competent jurisdiction directed to the Chief Executive.

²Registered Owner [11-0050]

Generally, a registered owner (irrespective of tenancy) is entitled to lodge a caveat which does not lapse (ss. 122(1)(c) and 126(1)(a) of the *Land Title Act 1994*). However, this does not entitle a registered owner to lodge a caveat without valid grounds to support it. The caveat will be requisitioned if valid grounds are not included to support the caveat. If details of the grounds are not then provided, the caveat will be rejected.

A caveat lodged by a registered owner will lapse where the lot is subject to a mortgage and the grounds stated in the caveat relate to the actions of the mortgage in relation to registration of the mortgage (if the mortgage is already registered) or in relation to the mortgagee's power of sale (s. 126(1A) of the Land Title Act). In these situations, the caveat will be subject to the lapsing provisions of s. 126 of the Land Title Act (see [11-0190]).

Section 124(2) of the Land Title Act identifies instruments which are not prevented from being registered by lodgement of a caveat.

A joint tenant cannot, by caveat, prevent other joint tenants severing the joint tenancy.

Court Order [11-0060]

Section 122(1)(d) of the *Land Title Act 1994* and s. 389D(1)(b) of the *Land Act 1994* provide that a person to whom an Australian court has ordered that an interest in a lot under the Land Title Act, or an interest in a lease or licence under the Land Act be transferred, may lodge a caveat. For example, if the Family Court ordered that a person transfer his/her interest in the matrimonial home to his/her spouse, this would be an interest sufficient to support a caveat. However, a caveat may not be lodged on this ground if the court order does not order an interest transferred, but rather merely indicates that a spouse has an interest and can lodge a caveat.

Pursuant to s. 122(1)(e) of the Land Title Act and s. 389D(1)(c) of the Land Act, when an Australian court has given an order restraining a registered proprietor under the Land Title Act, or a lessee or licensee under the Land Act from dealing with a lot or interest, the person with the benefit of that order may lodge a caveat.

Order under the Criminal Proceeds Confiscation Act 2002

Forfeiture Order [11-0063]

Sections 58 and 151 of the *Criminal Proceeds Confiscation Act* 2002 (Qld) provide that the court may issue a forfeiture order. If a forfeiture order is made, an interest sufficient to sustain a caveat in keeping with s. 122(1)(d) of the *Land Title Act* 1994 and s. 389D(1)(b) of the *Land Act* 1994 exists.

Either the Crime and Corruption Commission or the Commissioner of Police may lodge a caveat if a forfeiture order is made and that caveat prevents registration of any instrument or document in keeping with s. 122(1)(d) of the Land Title Act and s. 389D(1)(b) of the Land Act.

An authorised officer of the Crime and Corruption Commission or the Commissioner of Police may execute a caveat lodged pursuant to ss. 58 or 151 of the Criminal Proceeds Confiscation Act.

The Registrar will not inquire as to the authority of the person who executes these caveats.

No lodgement fee is payable by the State for the registration of the caveat (s. 264 of the Criminal Proceeds Confiscation Act).

Restraining Order [11-0066]

Under s. 31 of the *Criminal Proceeds Confiscation Act 2002* (Qld), a restraining order may be made in relation to property. If a restraining order is made under s. 31, an interest sufficient to sustain a caveat in keeping with s. 122(1)(e) of the *Land Title Act 1994* and s. 389D(1)(c) of the *Land Act 1994* exists (ss. 51(5) and 142(5) of the Criminal Proceeds Confiscation Act).

The Crime and Corruption Commission or the Commissioner of Police or the Director of Public Prosecutions may lodge a caveat if a restraining order is made and that caveat prevents registration of any dealing in keeping with s. 122(1)(d) of the Land Title Act and s. 389D(1)(b) of the Land Act (ss. 51(5) and 142(5) of the Criminal Proceeds Confiscation Act).

The Registrar will not inquire as to the authority of the person who executes these caveats.

No lodgement fee is payable by the State for the registration of the caveat (s. 264 of the Criminal Proceeds Confiscation Act).

1,2Adverse Possession [11-0070]

Section 104 of the *Land Title Act 1994* makes provision for a person who claims an interest in a lot to lodge a caveat over the lot at any time before the applicant (adverse possessor) is registered as owner of the lot.

If the Registrar is satisfied that the caveator has an interest in the lot that has not been extinguished under the *Limitation of Actions Act 1974*, the Registrar may:

- refuse to register the applicant for title by adverse possession as owner of the lot (s. 107(1)(a) of the Land Title Act); or
- register the applicant as the holder of a lesser interest in the lot that the Registrar considers appropriately reflects the use made of the lot by the applicant and the period that the applicant has used the lot (s. 107(1)(b) of the Land Title Act); or
- if the caveator does not agree to the registration of the applicant for a lesser interest in the lot, issue a written notice to the caveator of the Registrar's intention to register the lesser interest and the caveator then has one month in which to begin proceedings in the Supreme Court to recover the lot. The caveator must, within one month of receiving the Registrar's notice, give written notice to the Registrar, in the way the Registrar requires, that the proceeding has started (by way of a Form 14 General Request. Refer to [11-0130] and [11-2040]). If the caveator fails to commence proceedings within this time, the caveat will lapse and the Registrar may proceed to register the applicant (ss. 107(2), (3), (3A) and (4) of the Land Title Act).

If the Registrar is not satisfied that the caveator has an interest in the lot, or is satisfied that the interest of the caveator has been extinguished under the *Limitation of Actions Act 1974*, the Registrar will issue a notice to the caveator to start proceedings to recover the lot within six months of the notice (s. 105(1) of the Land Title Act). The caveat will lapse six months after the notice is given unless the caveator commences proceedings and notifies the Registrar, in the way the Registrar requires, of this within this period (s. 105(2) of the Land Title Act).

In addition, s. 105(3) of the Land Title Act provides that the caveat will lapse if:

- the proceeding is withdrawn or dismissed;
- judgement in the proceeding is given against the caveator and the time for appealing against the judgement expires without an appeal being lodged; or
- if judgement in the proceeding is given against the caveator and the judgement is appealed the appeal is dismissed or withdrawn.

While the applicant's application for title by adverse possession is still current, a further caveat of the caveator can never be lodged in relation to the interest claimed on the same, or substantially the same, grounds unless the leave of the Supreme Court to lodge the further caveat has been granted (s. 106 of the Land Title Act).

²Transmission by Death

[11-0080]

The applicant of a lodged Transmission Application (see part 5, 5A, 6 – Transmission Applications) may be required by the Registrar to give public notice of the Transmission Application request (s. 18(2) of the *Land Title Act 1994*).

The Registrar may specify what the applicant is to include in the public notice (s. 18(4)(a) of the Land Title Act). For example, the Registrar may specify that the advertisement is to include a

date after which registration will take place unless a caveat is lodged before that date. In such a case, the provisions in Part 7, Division 2 of the Land Title Act would be applicable.

Pursuant to ss. 114(1) and (2) of the Land Title Act, certain persons may apply to the Supreme Court for an order that another person be registered as proprietor of a lot. In such a case, the Supreme Court may make an order that a caveat be lodged to protect a person's interest in the lot (s. 114(3)(c) of the Land Title Act).

²Purchaser under an Instalment Contract

[11-0090]

Section 74(1) of the *Property Law Act 1974* gives a purchaser under an instalment contract for the sale of land registered under the *Land Title Act 1994* the right to lodge a caveat. Section 74(1A) of the Property Law Act specifically states that such a caveat is not taken to have been lodged under Part 7, Division 2 of the Land Title Act. Therefore, it is a non-lapsing caveat (s. 126 of the Land Title Act). However, the caveat is limited to the duration of the instalment contract.

Caveats lodged under s. 74(1) of the Property Law Act 'forbid the registration of any instrument affecting the land the subject of the contract until completion of the instalment contract', or until the caveat is removed or withdrawn (s. 74(2) of the Property Law Act). As a result of s. 74(1A) of the Property Law Act, the provisions of the Land Title Act in respect of caveats do not apply to caveats lodged under s. 74. Section 73 of the Property Law Act makes provision for sale or mortgage of the land the subject of the instalment contract with the consent of the purchaser. However, to allow any other transaction (e.g. a lease or easement), the caveat must be withdrawn and a further caveat lodged (Note: s. 129 of the Land Title Act does not apply to prevent a further caveat from being lodged on the same, or substantially the same, grounds). The exceptions to the prevention of registration in s. 124(2) of the Land Title Act do not apply to caveats lodged under s. 74 of the Property Law Act.

Section 74(2) of the Property Law Act provides that instalment contract caveats lodged under s. 74 may be removed by interested parties. Removal follows proof to the satisfaction of the Registrar of Titles or the court that:

- the purchaser under the instalment contract has consented to the removal; or
- the instalment contract has been rescinded, determined or discharged by performance or otherwise; or
- other grounds exist that justify the removal.

Section 72 of the Property Law Act clarifies that an instalment contract is not determined immediately on default in the payment of an instalment by the purchaser. Before the contract may be determined, at least 30 days must have expired since service on the purchaser of a notice of default as prescribed in the Act.

Refer to [11-2015] for practice and [14-2120] for removal and withdrawal.

^{2,3}Interest Holder under a Notice Deposited under the *Water Act 2000*

[11-0095]

Under s. 171(3) of the Water Act (the Act) an interest holder in a former water entitlement who has given the Chief Executive notice about a water allocation under s. 73(1)(b) of the Act may, within 60 business days of the water allocation being recorded in the register under s. 146(1)(b) of the Act or before the interest mentioned in the notice is recorded on the register, lodge a caveat claiming an interest in the water allocation.

Once the caveat is lodged under s. 171 of the Act claiming an interest in the water allocation, the equivalent interest continues until the interest claimed in the caveat is recorded on the water

allocations register or the caveat lapses, or is otherwise cancelled, removed or withdrawn (s. 171(3) of the Act).

Under s. 171(4) of the Act the Registrar must not record any other dealing for the water

allocation, other than a notice mentioned in s. 172(1) of the Act, until the caveat ceases to have effect in relation to the interest.

Effect of Caveat [11-0100]

Subject to some exceptions, the lodgement of a caveat prevents the registration of an instrument or document affecting the lot or interest from the date and time endorsed on the caveat by the Registrar at lodgement until the caveat is withdrawn, removed, cancelled, rejected or lapses (ss. 124(1) and (1A) of the *Land Title Act 1994* or ss. 389F(1) and (2) of the *Land Act 1994*).

¹Lodgement of a caveat, other than a caveat lodged pursuant to s. 171(3) of the *Water Act* 2000, does not prevent registration of the following:

- an instrument or document specified in the caveat as an instrument or document to
 which the caveat does not apply. The instrument or document may be identified by a
 dealing number if lodged prior to the caveat or by way of description if it is to be lodged
 subsequent to the caveat.
- an instrument or document to which the caveator has given written consent for its registration. Please note that the consent of the Caveator to an instrument or document provided by way of a Form 18 General Consent must be deposited with the instrument or document being consented to (see [18-2000]).
- an instrument or document executed by a mortgagee whose interest was registered
 before lodgement of the caveat if the mortgagee has power under the mortgage to
 execute the instrument or document and the caveator claims an interest in the lot or
 lease under the Land Act as security for the payment of money or money's worth. This
 exception does not apply to a Registrar's caveat under section 17 of the Land Title Act.
- a transfer of mortgage executed by a mortgagee whose interest was registered before lodgement of the caveat. This exception does not apply to a Registrar's caveat under section 17 of the Land Title Act or to a caveat lodged by the registered owner under section 122(1)(c) of the Land Title Act.
- for a caveat lodged by a person with the benefit of an order restraining a registered proprietor under s. 122(1)(e) of the Land Title Act or a lessee under 389D(1)(c) of the Land Act a dealing other than a dealing restrained by the order. For example, a caveat lodged by a person with the benefit of an order that restrains the registered owner of a lot from transferring or mortgaging the lot will not prevent the registration of an instrument of lease for the lot.
- an instrument or document creating or affecting another interest that, if registered, would not affect the interest claimed by the caveator. For example, a release of mortgage or a change of name.
- a writ of execution lodged after the caveat.
- a writ of execution lodged before the caveat that is unregistered at the time of lodgement of the caveat.

However, the caveat will prevent registration of a Sheriff's transfer pursuant to a writ of execution. Lodgement of a caveat does not prevent a caveat by another caveator being lodged.

Notification of Caveat

[11-0110]

When a caveat is lodged, the Registrar must give written notice to:

- ²each registered proprietor of the lot affected by the caveat;
- 1,3each lessee or licensee affected by the caveat; and
- each other person whose interest or whose right to registration of an instrument or document is affected by the caveat.

See further [11-2030] and s. 123 of the Land Title Act 1994 or s. 389E of the Land Act 1994.

²Caveatee's Notice to Caveator and Notification to Registrar – Form 14 (Caveatee's Notice)

The caveatee under a lodged caveat may serve a notice on the caveator to start a proceeding in a court of competent jurisdiction, within 14 days of service of the notice, to establish the interest claimed in the caveat (s. 126(2)(a) of the *Land Title Act 1994*).

The Land Title Act defines a caveatee as a registered proprietor of the lot, or someone (other than the caveator) who has an interest in the lot.

Section 126(2)(b) of the Land Title Act further requires a caveatee to notify the Registrar within 14 days of the service of such notice on the caveator. The notification to the Registrar must be made by way of a Form 14 – General Request (Caveatee's Notice).

No deposit fee is payable for a Form 14 – General Request (Caveatee's Notice). Refer to [11-2035] for practice requirements, Example 6 and the Guide to completion at [11-4100]. See also [52-0020].

The notification will be recorded as an administrative advice and entered on title as NOTICE (see [52-2000]).

If the caveator does not commence a proceeding within the 14 day period and notify the Registrar, the caveat will lapse (s. 126(5) of the Land Title Act).

When a dealing being registered has the effect of removing a caveat from title, the Registrar will also remove any caveatee's notice which is associated with the caveat.

²Caveator's Notice to Registrar – Form 14 (Notice of Action)

[11-0130]

If a caveator does not want a lapsing caveat to lapse under section 126 of the *Land Title Act* 1994, a caveator must:

- start a proceeding in a Court of competent jurisdiction to establish the interest claimed under the caveat; and
- deposit a Form 14 General Request (Notice of Action) within specified time limits (see [11-0190] for details of the specified time limits) to notify the Registrar that a proceeding has been started.

Note: It is not sufficient to deposit a copy of the originating proceeding or a copy of a court order <u>with the caveat</u> to comply with the requirements of s. 126(4)(b) of the Land Title Act. A separate Form 14 – General Request (Notice of Action) must be deposited.

No deposit fee is payable for a Form 14 – General Request (Notice of Action).

Refer to [11-2040] for practice requirements, Example 7 and the Guide to completion at [11-4100]. See also [52-0010].

The Notice of Action will be recorded as an administrative advice and entered on title as NTCE OF ACTN (see [52-2000]).

The entry of a Notice of Action as an administrative advice on a title does not automatically prevent a caveat from lapsing, as there are other factors which determine the effect of a Notice of Action, including:

- (a) whether the Notice of Action was deposited within the prescribed time; and
- (b) whether the proceedings:
 - (i) have been started in a court of competent jurisdiction; and
 - (ii) seek to establish the interest claimed in the caveat.

If any of the above factors are not met, the notice will not have any effect on the caveat. A requisition will be issued for the notice to be withdrawn from the registry within seven days.

If a deficiency other than those mentioned above is found in the notice during examination, a requisition will be issued. For further information see [11-2100] and part 60 – Miscellaneous, esp [60-0030].

If a dealing being registered has the effect of removing a caveat from the title, the Registrar will also remove any Notice of Action that is associated with that caveat.

Caveatee's Proceedings in the Supreme Court

[11-0140]

Pursuant to s. 127 of the *Land Title Act 1994* or s. 389H of the *Land Act 1994*, the caveatee may at any time apply to the Supreme Court for an order that the caveat be removed (see also [11-0200]).

Further Caveat [11-0150]

If a caveat (the original caveat) is lodged in relation to an interest, a further caveat with the same caveator can never be lodged on the same, or substantially the same, grounds as the grounds stated in the original caveat unless the leave of a court of competent jurisdiction to lodge the further caveat has been granted (s. 129 of the *Land Title Act 1994* and s. 389J of the *Land Act 1994*). Evidence of the leave of a court of competent jurisdiction to lodge the further caveat must be deposited with the further caveat. The Registrar will scrutinise previous caveats lodged by the caveator over the same title to determine whether the current caveat has been lodged on the same, or substantially the same grounds.

²Compensation [11-0160]

Pursuant to s. 130(1) of the *Land Title Act 1994*, a caveator under a caveat lodged or continued without reasonable cause must compensate anyone else who suffers loss or damage as a result. Section 130(2) of the Land Title Act specifically provides that a court of competent jurisdiction, when determining the compensation in such a proceeding, may include a component for exemplary damages. It is presumed that a caveat has been lodged or continued without reasonable cause until the caveator proves that there was reasonable cause (s. 130(3) of the Land Title Act).

²Lapsing of Caveat

[11-0170]

When a caveat lapses, the Registrar may remove it from the freehold land register (s. 126(7) of the *Land Title Act 1994*).

Refer to [11-0190] and [11-2050] for more information on the lapsing of a caveat.

Pursuant to s. 126(1) of the Land Title Act, a caveat will not lapse if it is lodged:

- by the registered owner (except for when s.126(1A) of the Land Title Act applies) or if his/her consent is deposited when the caveat is lodged;
- pursuant to a court order mentioned in ss. 122(1)(d) or (e) of the Land Title Act;
- by the Registrar under s. 17 of the Land Title Act; or
- other than under Part 7, Division 2 of the Land Title Act, e.g. a caveat by a purchaser under an instalment contract.

By virtue of s. 122(2) of the Land Title Act, a caveat lodged by an equitable mortgagee lapses, even if the consent of the registered proprietor was deposited at the time of lodgement.

²Consent of Registered Owner

[11-0180]

If a person with an interest in the lot lodges a caveat with the consent of the registered owner, the caveat will not lapse. The consent of the registered owner in Form 18 – General Consent must be deposited with the caveat and not at a later date. Whether the dating of the registered owner's consent is concurrent with, prior to or subsequent to the execution of the caveat is immaterial, as long as it is deposited with the caveat and the caveator is not an equitable mortgagee.

While the consent of the registered owner means that a caveat (other than an equitable mortgagee caveat) does not lapse, this does not mean that a person may lodge a caveat, whether or not he/she has an interest in the land, by relying simply on the consent.

²Automatic Lapsing [11-0190]

Section 126 imposes time limits on the duration of a caveat lodged under Part 7, Division 2 of the *Land Title Act 1994*, depending upon the action (or inaction) of the caveator and the caveatee after the caveat is lodged. The scenarios are as follows:

Scenario 1 – Notice by Caveatee pursuant to s. 126(2) of the Land Title Act

- Pursuant to s. 126(2) of the Land Title Act, the caveatee:
 - may serve on the caveator a notice requiring the caveator to start a proceeding in a court of competent jurisdiction to establish the interest claimed under the caveat; and
 - must notify the Registrar by depositing a Form 14 General Request within 14 days of service of this notice upon the (see [11-0120] and [11-2035]).

Even if the caveatee serves a notice on the caveator, but fails to notify the Registrar by depositing a Form 14 – General Request (Caveatee's Notice), the notice will not be effective under s. 126(2) of the Land Title Act.

• If the caveatee complies with the above process and the caveator does not:

- start a proceeding to establish the interest claimed in a court of competent jurisdiction within 14 days after the notice is served; and
- notify the Registrar by depositing a Notice of Action in a Form 14 General Request (see [11-0130] and [11-2040]) within that 14 day period;

the caveat will lapse at the expiry of the 14 days or three months after lodgement of the caveat, whichever is earlier (s. 126(5) of the Land Title Act).

Even if the caveator starts a proceeding, but fails to notify the Registrar, the caveat will lapse at the end of the applicable period as above (s. 126(4)(b) of the Land Title Act).

See Example 9 and the guide to completion at [11-4200].

• If the caveator starts a proceeding and the Registrar is notified within the required period, the caveat will remain in force until the proceeding is determined by the court or the caveat is withdrawn.

Scenario 2 – No notice by Caveatee pursuant to s. 126(2) of the Land Title Act

- If the caveatee does not act pursuant to s. 126(2) of the Land Title Act (by serving a notice on the caveator and notifying the Registrar) to prevent the caveat lapsing the caveator must within three months of the lodgement of the caveat:
 - start a proceeding to establish the interest claimed in a court of competent jurisdiction to establish the interest claimed; and
 - notify the Registrar by depositing a Notice of Action in a Form 14 General Request (ss. 126(4)(a)(ii) and 126(4)(b) of the Land Title Act, see [11-0130] and [11-2040]).

In this case, the caveat will remain in force until the proceeding is determined by the court or the caveat is withdrawn.

• If a proceeding is not started and a Notice of Action in a Form 14 – General Request deposited within three months of the lodgement of the caveat, the caveat will lapse.

See Example 9 and the guide to completion at [11-4200].

Note: Under s. 126(6) the caveator is taken to have complied with s. 126(4)(a) if before the caveat was lodged a proceeding has been started in a court of competent jurisdiction to establish the interest claimed under the caveat; and the proceeding has not been decided, discontinued or withdrawn.

Removal by the Court

[11-0200]

Pursuant to s. 127 of the *Land Title Act 1994* or s. 389H of the *Land Act 1994*, a caveatee may apply at any time to the Supreme Court for an order that a caveat be removed.

The Supreme Court may make the order whether or not the caveator has been served with the application and may make the order on the terms it considers appropriate.

If an order is obtained, the Caveatee can remove the caveat by lodging a Form 14 – General Request to Remove Caveat. Refer to [11-2080] for practice requirements, Example 10 and the Guide to completion at [11-4100]. See also Part 14 esp. [14-2100].

Withdrawal

Registered Caveat [11-0210]

A registered caveat may be withdrawn by the caveator by lodging a Form 14 – Request to Withdraw (s. 125 of the *Land Title Act 1994* or s. 389G of the *Land Act 1994*).

Refer to [11-2060] and [11-2065] for practice requirements, Example 8, 8A and 8B and the guide to completion at [11-4200].

See also Part 14 esp. [14-2100] and [14-2110].

Unregistered Caveat

[11-0220]

An unregistered caveat may be withdrawn by way of a letter signed by the caveator or the caveator's current solicitor.

See [11-2070] and [14-2100].

Cancellation [11-0230]

Cancellation on the basis of a Form 14 – General Request to Cancel a Caveat

Pursuant to s. 128 of the *Land Title Act 1994* or s. 389I of the *Land Act 1994*, the Registrar may cancel a caveat upon receipt of a Form 14 – General Request to Cancel Caveat if the Registrar is satisfied of a basis detailed in the table below.

Basis for cancellation of caveat	Legislation Reference
The interest claimed by the caveator has ceased or the claim to it has been abandoned or withdrawn	s. 128(1)(a) of the <i>Land Title Act 1994</i> s. 389I(2)(a) of the <i>Land Act 1994</i>
The claim of the caveator has been settled by agreement or otherwise satisfied	s. 128(1)(b) of the <i>Land Title Act 1994</i> s. 389I(2)(b) of the <i>Land Act 1994</i>
The nature of the interest claimed does not entitle the caveator to prevent registration of an instrument or document that has been lodged	s. 128(1)(c) of the <i>Land Title Act 1994</i> s. 389I(2)(c) of the <i>Land Act 1994</i>
For a caveat lodged by a person who has the benefit of an order mentioned in section 122(1)(e) of the <i>Land Title Act 1994</i> or 389D(1)(c) of the <i>Land Act 1994</i> – the proceeding in which the order was made has been discontinued or dismissed, or has otherwise ended	s. 128(1)(d) of the <i>Land Title Act 1994</i> s. 389I(2)(d) of the <i>Land Act 1994</i>

The Registrar must notify the caveator of the Registrar's intention to cancel the caveat at least seven days before it is cancelled (s. 128(2) of the Land Title Act or s. 389I(3) of the Land Act). If no response is received within the seven days, the caveat will be cancelled.

Refer to [11-2090] for practice requirements, Example 11 (Form 14 – General Request to Cancel Caveat pursuant to s. 128(1)(a) of the *Land Title Act 1994*) and the guide to completion at [11-4200].

See also Part 14 esp. [14-2100].

Cancellation in other circumstances

The Registrar may cancel a caveat immediately before registering:

- an instrument or document that has been lodged that will, on registration, give full effect to the interest claimed in the caveat (s. 128(3) of the *Land Title Act 1994* or s. 389I(4) of the *Land Act 1994*); or
- an instrument of transfer lodged by a prior registered mortgagee if the Registrar is satisfied that section 124(2)(c) of the Land Title Act applies to allow the registration of the dealing (s. 128(3) of the Land Title Act).

The Registrar may also cancel a caveat lodged by a person who has the benefit of an order mentioned in section 122(1)(e) of the Land Title Act or 389D(1)(c) of the Land Act if:

- an instrument or document for a dealing other than a dealing restrained by the order is registered; and
- because of the registration of the instrument or document, the order can have no further effect to restrain dealings by the person subject to the order.

Overriding of Caveat

[11-0240]

¹ Pursuant to s. 12(5) of the *Acquisition of Land Act 1967*, a resumption of land by the State, a local government or some other 'resuming authority' cancels any caveat over the land.

A transfer by a prior registered mortgagee exercising a power of sale overrides a caveat if

- the mortgagee has power under the mortgage to execute the transfer; and
- the caveator claims an interest in the lot under the *Land Title Act 1994*; or lease under the *Land Act 1994*, as security for the payment of money or money's worth (s. 124(2)(c) of the *Land Title Act 1994* or s. 389F(3)(c) of the Land Act 1994).

However, this does not apply to caveats lodged by the Registrar under section 17 of the Land Title Act.

Registration of a transfer of mortgage by a mortgagee whose interest was registered before the caveat is only prevented by a caveat of the Registrar or the registered owner (ss. 124(3) and (4) of the Land Title Act).

Legislation [11-1000]

^{2,3}Application of the Land Title Act 1994 to the Water Act 2000

<u>Under the provisions of the Water Act, an interest or dealing may be registered in a way mentioned in the Land Title Act, subject to some exceptions.</u>

A relevant interest or dealing may be registered in a way mentioned in the Land Title Act:

- (a) as if a reference to the freehold land register is a reference to the water allocations register; and
- (b) as if a reference to freehold land or land is a reference to a water allocation; and
- (c) as if a reference to a lot is a reference to a water allocation; and

(d) with any other necessary changes. Application of the Land Title Act 1994 to the Water Act 2000

Under the provisions of the Water Act, the Land Title Act applies to the registration of an interest or dealing for a water allocation on the water allocations register subject to some exceptions.

A relevant interest or dealing may be registered in the way mentioned in the Land Title Act and the Registrar of Water Allocations may exercise a power or perform an obligation of the Registrar of Titles under the Land Title Act:

- (a) as if a reference to the Registrar of Titles were a reference to the Registrar of Water Allocations; and
- (b) as if a reference to the freehold land register were a reference to the water allocations register; and
- (c) as if a reference to freehold land or land were a reference to a water allocation; and
- (d) as if a reference to a lot were a reference to a water allocation; and
- (e) with any other necessary changes.

^{1,3}Reference to the Chief Executive in the Land Act 1994

The functions of the Chief Executive under the Land Act relating to the keeping of registers are earried out by the Registrar of Titles under delegation given under s. 393 of that Act.

Reference to the registrar of titles in the Land Title Act 1994 and Land Act 1994 and reference to the registrar of water allocations in the Water Act 2000

Refer to [0-8100] and [0-8200] and [0-8300].

Practice

Requirements of a Caveat and [11-2000] deleted

[11-2010] Rejection moved to [11-2100]

Caveat by a purchaser under an instalment contract pursuant s. 74 of the *Property Law Act 1974* [11-2015]

In addition to the general practice requirements that apply to a Form 11, the following specific practice requirements apply to a caveat lodged under s. 74 of the Property Law Act:

- Item 3 the interest being claimed may be specified as 'the interest of a purchaser under an instalment contract as defined by s. 71 of the *Property Law Act 1974*';
- Item 4 this item must state that the caveat is being lodged pursuant to s. 74 of the *Property Law Act 1974* and include the date of the instalment contract;
- Item 7 paragraph (a) is to be amended to refer to the completion of the instalment contract mentioned in item 4; and

• a copy of the instalment contract must be lodged with the caveat.

Refer to [11-0090] for general law information and [14-2120] for removal or withdrawal.

Examination of Caveat or Caveatable Interest

[11-2020]

It is not the function of the Registrar of Titles to decide the rights and wrongs of any claim made by the caveator. However, every Form 11 - Caveat is required to have sufficient information (i.e. at Items 3 and 4 of the Form 11) to clearly describe that the caveator claims some currently existing legal or equitable interest in the lot amounting to a caveatable interest.

Notification of Caveat

[11-2030]

The names, capacity and addresses of the persons upon whom notices are required to be served must be detailed in Items 5 and 6 of the caveat (refer to [11-0110]).

The Registrar relies on the information provided by the caveator when providing notice to relevant persons under s. 123 of the *Land Title Act 1994* or s. 389E of the *Land Act 1994*.

²Caveatee's Notice to Caveator and Notification to Registrar – Form 14 (Caveatee's Notice)

In addition to the general practice requirements that apply to a Form 14, the following specific practice requirements apply to a Form 14 – General Request (Caveatee's Notice):

- Item 6 must contain the dealing number of the caveat for which notice has been provided;
- details of the service of the notice (by hand, by fax, by post [including the date sent and service used] etc.) on the caveator must be provided to determine the application of the lapsing provisions under the *Land Title Act 1994*;
- a copy of the notice that was sent by the caveatee to the caveator must be deposited with the Form 14; and
- the notice sent by the caveatee to the caveator must contain sufficient information to link the notice to the caveat (e.g. the notice can refer to the dealing number of the caveat).

See Example 6 and the Guide to completion at [11-4100]. See [11-0120] for general law information.

No deposit fee is payable.

²Caveator's Notice to Registrar – Form 14 (Notice of Action)

[11-2040]

In addition to the general practice requirements that apply to a Form 14, the following specific practice requirements apply to a Form 14 – General Request (Notice of Action):

- the Form 14 must clearly identify the caveat, the court action number of the proceeding, and all relevant titles; and
- a copy (see [60-1030]) of the originating proceeding showing the court action number must be deposited with the Form 14. The originating proceeding must:
 - seek to establish the interest claimed in the caveat*; and

- be started in a court of competent jurisdiction[#].
- * For example, if the caveator is claiming an equitable interest as the beneficiary of a constructive trust (and/or implied or resulting trust), the originating proceeding must seek to establish the existence of the constructive (and/or implied or resulting) trust rather than just claiming a monetary amount.
- [#] Caveators should bear in mind the limited jurisdiction of inferior courts such as the Queensland Magistrates Court (particularly for equitable claims where the relief sought is not a monetary amount, see for example s. 4(c) *Magistrates Courts Act 1921*) and the Queensland Civil and Administrative Tribunal.

See Example 7 and the Guide to completion at [11-4100]. See [11-0130] for general law.

No deposit fee is payable.

²Lapsing of Caveat

[11-2050]

Any person can make a request to remove a lapsed caveat by lodging a Form 14 – General Request to Remove Lapsed Caveat.

A lapsed caveat can be removed whether it is registered or unregistered.

No lodgement fee is payable.

See Example 9 and the Guide to completion at [11-4200]. See also [14-2100].

Withdrawal

Registered Caveat [11-2060]

A registered caveat may be withdrawn by the caveator by lodging a Form 14 – General Request to Withdraw Caveat (s. 125 of the *Land Title Act 1994* or s. 389G of the *Land Act 1994*).

This Form must be signed by a caveator or by the caveator's solicitor on the caveator's behalf. If signed by the caveator's solicitor on the caveator's behalf, the solicitor must also print their full name upon execution.

Lodgement fees apply for the Form 14 – General Request to Withdraw Caveat, but a duty notation is not required.

See Example 8 and the Guide to completion at [11-4200]. See also [14-2100].

Partial Withdrawal of registered Caveat by Caveator

[11-2065]

A partial withdrawal of a registered caveat may occur:

- where the caveat is registered over several lots, or leases or licences under the *Land Act* 1994 contained in separate titles and is subsequently withdrawn in relation to one or more, but not all, of the lots, or leases or licences under the Land Act (see Example 8A); or
- where the caveat is registered over one title that contains more than one lot and the withdrawal is for less than all the lots in that title (see Example 8B).

A caveator can partially withdraw a registered caveat by lodging a Form 14 – Request to Partially Withdraw Caveat.

The parcels or the part of the title over which the caveat is to be withdrawn must be clearly identified in Item 2 and the request must be signed by the caveator or the caveator's solicitor.

Lodgement fees apply to the Form 14 – General Request to Partially Withdraw Caveat, but a duty notation is not required.

See Example 8A and 8B and the Guide to completion at [11-4200]. See also [14-2110].

Unregistered Caveat [11-2070]

An unregistered caveat may be withdrawn by way of a letter signed by the caveator or the caveator's current solicitor.

Removal by the Court

[11-2080]

A caveatee may at any time apply to the Supreme Court for an order that a caveat be removed (s. 127 of the *Land Title Act 1994* or s. 389H of the *Land Act 1994*).

If an order is obtained, the Caveatee can remove the caveat by lodging a Form 14 – General Request to Remove Caveat together with a copy (see [60-1030]) of the court order.

There is no duty payable on the Request, however normal lodgement fees are payable.

See Example 10 and the Guide to completion at [11-4200]. See also [14-2100].

Cancellation [11-2090]

Any person, including the caveatee, may utilise the provisions of s. 128 of the *Land Title Act* 1994 or s. 389I of the *Land Act* 1994 to cancel a caveat by lodging a Form 14 – General Request to Cancel Caveat with sufficient evidence to satisfy the Registrar of a basis detailed in the table below.

Basis for cancellation of caveat	Legislation Reference
The interest claimed by the caveator has ceased or the claim to it has been abandoned or withdrawn	s. 128(1)(a) of the <i>Land Title Act 1994</i> s. 389I(2)(a) of the <i>Land Act 1994</i>
The claim of the caveator has been settled by agreement or otherwise satisfied	s. 128(1)(b) of the <i>Land Title Act 1994</i> s. 389I(2)(b) of the <i>Land Act 1994</i>
The nature of the interest claimed does not entitle the caveator to prevent registration of an instrument or document that has been lodged	s. 128(1)(c) of the <i>Land Title Act 1994</i> s. 389I(2)(c) of the <i>Land Act 1994</i>
For a caveat lodged by a person who has the benefit of an order mentioned in section 122(1)(e) of the <i>Land Title Act 1994</i> or 389D(1)(c) of the <i>Land Act 1994</i> – the proceeding in which the order was made has been discontinued or dismissed, or has otherwise ended	s. 128(1)(d) of the <i>Land Title Act 1994</i> s. 389I(2)(d) of the <i>Land Act 1994</i>

See also [11-0230] and [14-2100].

In addition to the general practice requirements that apply to a Form 14, the following specific practice requirements apply to a Form 14 – General Request to Cancel Caveat:

- Item 6 this item must include the legislation reference (including subsection and paragraph) for the basis being relied upon to cancel the caveat (see the table above for the basis and legislation reference)*; and
 - * For example, Item 6 must include a reference to s. 128(1)(a) of the *Land Title Act 1994* if the applicant is asserting that the interest claimed by the caveator has ceased or the claim to it has been abandoned or withdrawn.
- Items to be deposited sufficient evidence must be included with the Form 14 General Request to Cancel Caveat to satisfy the Registrar of the relevant basis from s. 128(1) of the Land Title Act or s. 389I(2) of the Land Act (see the table above)**.
 - ** This evidence should include:
 - a Form 20 Declaration by the applicant or their solicitor setting out the grounds supporting the request; and
 - any documentary evidence supporting the ground for cancellation (e.g. where the applicant is asserting that the interest claimed by the caveator has ceased or the claim to it has been abandoned or withdrawn under s. 128(1)(a) of the *Land Title Act 1994* a copy of a notice of discontinuance filed by the caveator).

Normal lodgement fees apply.

Refer to Example 11 (Form 14 – General Request to Cancel Caveat pursuant to s. 128(1)(a) of the *Land Title Act 1994*) and the guide to completion at [11-4200].

Rejection [11-2100]

If a caveat is requisitioned pursuant to s. 156(1) of the *Land Title Act 1994* or s. 305(1) of the *Land Act 1994* and the requisition is not complied with within the rejection period specified in the requisition notice, the caveat may be rejected (s. 157(1)(a) of the Land Title Act or s. 306(1)(a) of the Land Act). A notice of intention to reject is generally given by the Registrar, allowing seven days for the lodger to respond prior to rejection. However, the failure to give a seven day courtesy notice of the rejection does not give the caveator protection against rejection.

²Under the Land Title Act, caveats lodged with the consent of the registered owner and caveats for which a notice of action has been deposited may be rejected if the requisition has not been complied with at the expiry of the rejection period.

A caveat requisitioned pursuant to s. 156(7) of the Land Title Act or s. 305(7) of the Land Act may be rejected at the end of the period specified in the requisition notice (s. 157(1)(b) of the Land Title Act or s. 306(1)(b) of the Land Act).

Forms

General Guide to Completion of Forms

[11-4000]

For general requirements for completion of forms see part 59 – Forms.

Guide to Completion of Form 11 for Examples 1 to 5

Duty [11-4010]

A duty notation is required on a caveat where the claim refers to a document creating a mortgage or charge and the document was first signed before 1 July 2008.

Item 1 [11-4020]

Insert the full name of the caveator and an address where documents can be served on the caveator where indicated (this address may be the address of a stated legal practitioner).

If the caveator is claiming the interest in a certain capacity (for example as trustee), then such capacity must be specified after the name of the caveator (e.g. John Smith as Trustee).

If the caveator is acting as a Trustee in Bankruptcy then the prescribed name should be shown here (see [14-2170] and Example 5).

If there is more than one caveator, reference should be made in the address to 'both of' or 'all of', if such be the case, or individual addresses should be shown.

If there is insufficient space, insert "see Enlarged Panel" and use a Form 20 – Enlarged Panel (see [20-2020]).

Insert the lodger details and lodger code (if applicable) where indicated (see [59-2030]).

Item 2 [11-4030]

1,2Freehold Description

The description of the relevant lot/s should always read 'Lot [no.] on [plan reference]'. Plan references must contain the appropriate prefix (e.g. 'SP' for a survey plan, 'RP' for a registered plan, 'BUP' for a building units plan, 'GTP' for a group titles plan or the relevant letters for crown plans). The area of the lot/s is not shown.

e.g. Lot on Plan Description Title reference Lot 27 on RP 204939 11223078

^{2,3}Water Allocation Description

A water allocation should be identified as 'Water Allocation', 'Allocation' or 'WA'. All plans referring to water allocations are administrative plans. Administrative plan is abbreviated to AP as the prefix of the plan identifier.

e.g.	Lot on Plan Description	Title reference
	WA 27 on AP 7900	46012345

^{1,3}State Tenure Description

The description of the relevant State tenure should always read 'Lot [no.] on [plan reference]'. Plan references must contain the appropriate prefix (e.g. 'CP' for crown plans).

e.g.	Lot on Plan Description	Title reference
	Lot 27 on CP LIV1234	40567123

^{1,2}If the caveat is against only part of the land, that part must be capable of precise identification and will require the inclusion of a sketch plan.

^{1,2}A caveat against a lot on a plan which has not yet been lodged will be accepted with a sketch plan identifying the land, however, the description in Item 2 should be as per the title.

^{1,2}If the plan has been lodged but not yet registered, the description should be as per the plan and the number of the plan should be included in Item 7 to indicate that the caveat does not apply to it.

^{2,3}If a caveat is against only part of a water allocation, that part must be described by indicating the number of megalitres affected.

Item 3, Item 4 and Examples

Item 3 Interest being claimed

[11-4040]

The nature of the interest claimed by the caveator must be precisely and clearly expressed and must relate to the fee simple under the *Land Title Act 1994*, a lease, licence or an interest in a reserve under the *Land Act 1994*, or a water allocation where applicable. The nature of the interest claimed by the caveator should be sufficiently described so that it is clear that the caveator is claiming some currently existing legal or equitable interest in the lot.

²Where the caveator claims the interest of a purchaser under an instalment contract pursuant to s. 74 of the *Property Law Act 1974* the interest being claimed may be specified as 'the interest of a purchaser under an instalment contract as defined by s. 71 of the *Property Law Act 1974*'.

For some Item 3 wording examples refer to [11-4055] and caveat Examples 1 to 5.

Item 4 Grounds of claim [11-4050]

Insert the grounds of the claim to sufficiently describe the basis upon which the caveator claims some currently existing legal or equitable interest in the lot. The grounds on which the claim is being made must be clear, and wherever possible, supported by reference to some documentary evidence. The grounds upon which the claim is based should include the date and particulars of any writings upon which the caveator bases the claim.

Please note the following specific practice requirements:

- Where the caveator claims the interest of a purchaser under a valid unconditional contract of sale:
 - details of the contract, such as the date and parties must be included in this item (see Example 1 and the Item 3 and 4 Examples Table in [11-4055]); and
 - a copy of the contract of sale is not required to be lodged with the caveat;
- Where the caveator claims the interest of a purchaser under an instalment contract pursuant to s. 74 of the *Property Law Act 1974*:
 - this item must state that the caveat is being lodged pursuant to s. 74 of the *Property Law Act 1974* and include the date of the instalment contract; and
 - a copy of the instalment contract must be lodged with the caveat;
- Where the caveator is claiming a lease or option to lease:

- the term of the lease/option must be stated in this item including when the lease/option commences (the date and/or event) and expires (the term length/expiry date and/or event);
- the lease area must be accurately and precisely described in this item either:
 - where the lease area is the whole of a lot or lots by referring to the land in Item 2 or the lot on plan description/s of the lot/s; or
 - where the lease area is for part of the land or part of a building by referring to a deposited sketch plan* that accurately and precisely identifies the lease area (see requirement below); and
- where the lease area is for part of the land or part of a building, a sketch plan* that accurately and precisely identifies the lease area must be deposited.
 - * A survey plan or a copy of a registered survey plan is also acceptable but architectural plans or concept plans are not acceptable. The sketch plan should be detailed enough to show the measured dimensions of the lease area; and
 - for a part of land lease the location of the lease area in relation to the boundary of the lot; or
 - for a part of building lease the location of the lease area within the building and the location of the building in relation to the boundary of the lot.
- Where the caveator is claiming an easement:
 - the easement area must be accurately and precisely described in this item either:
 - where the easement area is the whole of a lot or lots by referring to the land in Item 2 or the lot on plan description/s of the lot/s; or
 - where the easement area is for part of the land by referring to a deposited sketch plan** that accurately and precisely identifies the easement area (see requirement below); and
 - where the easement area is for part of the land, a sketch plan** that accurately and precisely identifies the easement area must be deposited.
 - ** A survey plan or a copy of a registered survey plan is also acceptable but architectural plans or concept plans are not acceptable. The sketch plan should be detailed enough to show the measured dimensions of the easement area and the location of the easement area in relation to the boundary of the lot.

For some Item 4 wording examples refer to [11-4055] and caveat Examples 1 to 5.

While the Registrar does not presume to adjudicate a claim, there is no obligation on the part of the Registrar to automatically register any caveat lodged, even if it is lodged with the consent of the registered proprietor

²Some Item 3 and 4 Wording Examples

[11-4055]

Claim Category	Wording Example - Item 3 Estate or Interest Being Claimed	Wording Example - Item 4 Grounds of Claim
Purchase See Example 1	An equitable interest as purchaser of an estate in fee simple*	Pursuant to a contract/agreement in writing dated [DATE] between the registered owner [#] as vendor and the Caveator as purchaser.
Charge See Example 2 and Example 2A	An equitable interest as chargee of an estate in fee simple*	Pursuant to clause [CLAUSE NUMBER] in an agreement dated [DATE] between the registered owner# and the Caveator, whereby the registered owner agreed to charge all their interest in the land with payment of monies owing to the Caveator.
		Pursuant to an agreement between the registered owner and the Caveator dated [DATE], whereby the registered owner# agreed to charge all their interest in the land with payment of monies owing to the Caveator.
		Pursuant to clause [CLAUSE NUMBER] of that part of a written account application entitled 'Deed of Guarantee and Indemnity' dated [DATE] between the registered owner# and the Caveator by which the registered owner charged their interest in the land with payment of monies owing to the Caveator.
Mortgage See Example 3	An equitable interest as mortgagee of an estate in fee simple*	The Caveator claims an interest as mortgagee pursuant to clause [CLAUSE NUMBER] in an agreement dated [DATE] between the registered owner# and the Caveator charging the property to secure to the Caveator the money therein stated.
		The Caveator claims an interest as mortgagee pursuant to an unregistered mortgage in registrable form, to secure the money therein stated, executed by the registered owner [#] on [DATE].
Constructive Trust (and/or implied or resulting trust)	An equitable interest in the fee simple estate*	Pursuant to a constructive and/or implied or resulting trust arising upon the financial and nonfinancial contributions of the Caveator to the acquisition, conservation and/or improvement of the property.
See Example 4 Bankruptcy	An equitable interest in the fee	Pursuant to section 58 of the <i>Bankruptcy Act 1966</i> , the
See Example 5	simple estate as Trustee in Bankruptcy of the estate of [NAME OF BANKRUPT REGISTERED OWNER], a bankrupt	property of [NAME OF BANKRUPT REGISTERED OWNER] vests in [NAME OF TRUSTEE IN BANKRUPTCY] as trustee appointed on [DATE].
Restraining Order	The Caveator has the benefit of a subsisting order of an Australian court in restraining the registered owner from dealing with the lot in Item 2	Pursuant to section 122(1)(e) of the <i>Land Title Act 1994</i> the caveator having the benefit of order [ORDER NUMBER] of the [COURT] Order made [DATE] (a certified copy deposited herewith), restraining [NAME OF REGISTERED PROPRIETOR], from dealing with the lot in Item 2.

^{*} If the interest being claimed does not relate to all registered owners include "in the interest of [NAME OF REGISTERED OWNER/S]" (one or more, but not all, registered owners must be inserted).

e.g. An equitable interest as chargee of an estate in fee simple in the interest of Peter Jones.

[#] If the interest being claimed does not relate to all registered owners include "identified in Item 3".

e.g. Pursuant to clause 17 in an agreement dated 04/01/2020 between the registered owner <u>identified</u> in Item 3 and the Caveator, whereby the registered owner agreed to charge all their interest in the land with payment of monies owing to the Caveator.

Note: For caveats over State Leasehold lots – reference should be made to the relevant State Leasehold estate instead of the fee simple estate and to the lessee or licencee instead of the registered owner.

Item 5 [11-4060]

Insert in this item:

- the full name of every ²registered owner of the lot (^{1, 3}or lessee or licencee) affected by the caveat, including any capacity under which they are registered (e.g. John Smith as Trustee); and
- the postal address of every ²registered owner of the lot (^{1, 3}or lessee or licencee) affected by the caveat.

If there is insufficient space, insert "see Enlarged Panel" and use a Form 20 – Enlarged Panel (see [20-2020]).

Item 6 [11-4070]

Insert the full name/s (including capacity where applicable) and postal address/es of any other person/company/institution etc. having an interest in the land or State tenure that may be affected by the caveat (e.g. the mortgagee). A Form 20 – Enlarged Panel should be used if there is insufficient space.

Item 7 [11-4080]

Delete the paragraph and sentences that are not applicable to the type of caveat being dealt with and execute as required. ²Where the caveator claims the interest of a purchaser under an instalment contract pursuant to s. 74 of the *Property Law Act 1974* paragraph (a) is to be amended to refer to the completion of the instalment contract mentioned in item 4.

Instruments or documents to which the caveat does not apply must be identified by dealing number if they are lodged prior to the caveat. If the dealings are to be lodged subsequently, they must be identified by description, e.g. 'Transfer from A to B dated [date]' or 'any lease by X as lessor'.

Solicitors must print their full name and qualification adjacent to their signature. Refer to Part 50 and Part 61 for more information about requirements for execution.

Example 1 - Equitable interest as purchaser

QUEENSLAND TITLES REGISTRY Land Title Act 1994 and Water Act 2000 **CAVEAT**

Duty Imprint

FORM 11 Version 4 Page 1 of 1

Dealing Number



OFFICE USE ONLY

Privacy Statement

Collection of information from this form is authorised by legislation and is used to maintain publicly searchable records. For more information see the Department's website.

1. Caveator full name and address for service

Lodger (Name, address, E-mail & phone number)

Lodger Code

21

JOHN THOMAS BLAKE 29 ALBATROSS STREET CAMP HILL QLD 4152 JONES & CO. SOLICITORS 13 GRACE STREET BRISBANE QLD 4000 mail@jonescosolicitors.com.au

(07) 3224 5555 Title Reference

2. Lot on Plan Description

47047004

17317021

Interest being claimed

LOT 811 ON RP 993662

An equitable interest as purchaser of an estate in fee simple

4. Grounds of claim

Pursuant to a contract/agreement in writing dated 04/01/2021 between the registered owner as vendor and the Caveator as purchaser

Registered owner full name and address

KATHERINE MANNING 56 WHITE COURT WYNNUM QLD 4178 **6.** Other parties full name and address (eg Mortgagees)

XYZ BANKING CORPORATION 1200 QUEEN STREET BRISBANE QLD 4000

7. Request/Execution

a) The Caveator claiming as per item 3 on the grounds detailed in item 4 and subject to the *Land Title Act 1994* forbids the registration of any instrument affecting the land described in item 2 until:

*this caveat is withdrawn by the Caveator

*the completion of the instalment contract mentioned in item 4 (only if Caveat is pursuant to Section 74 of the Property Law Act 1974)

#This caveat does not apply to the following instruments:-

Insert dealing number of lodged instrument or identify instrument type by date of execution and name of parties or delete if not applicable.

OR

b) The Caveator claiming as per item 3 on the grounds detailed in item 4 and subject to the Land Title Act 1994 forbids the entering of the application for adverse possession.

* delete if not applicable

R E Lee ROBERT EDWARD LEE

.....

20/01/2021 Execution Date

Caveator's or Solicitor's Signature

Note: A Solicitor is required to print full name if signing on behalf of the Caveator

NOTE:

- A copy of the contract of sale is not required to be lodged with the caveat.
- Item 4 must contain details of the contract such as the date and parties.

Example 2 - Equitable interest as chargee by agreement

QUEENSLAND TITLES REGISTRY Land Title Act 1994 and Water Act 2000 **CAVEAT**

Duty Imprint

FORM 11 Version 4 Page 1 of 1

Dealing Number



OFFICE USE ONLY

Privacy Statement

Collection of information from this form is authorised by legislation and is used to maintain publicly searchable records. For more information see the Department's website.

1. Caveator full name and address for service

Lodger (Name, address, E-mail & phone number)

Lodger Code

FREIGHT HANDLING PTY LTD ACN 123 456 789 C/- JONES & CO SOLICITORS 13 GRACE STREET BRISBANE QLD 4000

JONES & CO. SOLICITORS 13 GRACE STREET BRISBANE QLD 4000 mail@jonescosolicitors.com.au (07) 3224 5555 21

2. Lot on Plan Description

LOT 6 ON RP 177662

Title Reference

19229134

3. Interest being claimed

An equitable interest as chargee of an estate in fee simple

4. Grounds of claim

Pursuant to clause 17 of an agreement dated 04/01/2021 between the registered owner and the Caveator, whereby the registered owner agreed to charge all their interest in the land with payment of monies owing to the Caveator

5. Registered owner full name and address

RICHARD JAMES 7 GERBERA STREET MELBOURNE VIC 3002 **6.** Other parties full name and address (eg Mortgagees)

XYZ BANKING CORPORATION 1200 QUEEN STREET BRISBANE QLD 4000

7. Request/Execution

a) The Caveator claiming as per item 3 on the grounds detailed in item 4 and subject to the *Land Title Act 1994* forbids the registration of any instrument affecting the land described in item 2 until:

*this caveat is withdrawn by the Caveator

*the completion of the instalment contract mentioned in item 4 (only if Caveat is pursuant to Section 74 of the Property Law Act 1974)

#This caveat does not apply to the following instruments:-

Insert dealing number of lodged instrument or identify instrument type by date of execution and name of parties or delete if not applicable.

OR

b) The Caveator claiming as per item 3 on the grounds detailed in item 4 and subject to the Land Title Act 1994 forbids the entering of the application for adverse possession.

* delete if not applicable

R E Lee ROBERT EDWARD LEE

20/01/2021 Execution Date

Caveator's or Solicitor's Signature

Note: A Solicitor is required to print full name if signing on behalf of the Caveator

NOTE:

A duty notation is required if the document referred to as creating the charge was first signed before 1 July 2008

Example 2A - Equitable interest as chargee by deed of guarantee and indemnity

QUEENSLAND TITLES REGISTRY Land Title Act 1994 and Water Act 2000 **CAVEAT**

Duty Imprint

FORM 11 Version 4
Page 1 of 1

Dealing Number



OFFICE USE ONLY

Privacy Statement

Collection of information from this form is authorised by legislation and is used to maintain publicly searchable records. For more information see the Department's website.

1. Caveator full name and address for service

Lodger (Name, address, E-mail & phone number)

Lodger Code

21

COMPANY AUSTRALIA PTY LTD ACN 123 456 789 123 COMPANY CLOSE BRISBANE QLD 4000

JONES & CO. SOLICITORS 13 GRACE STREET BRISBANE QLD 4000 mail@jonescosolicitors.com.au (07) 3224 5555

2. Lot on Plan Description

LOT 33 ON RP 213130

Title Reference

34567112

Interest being claimed

An equitable interest as chargee of an estate in fee simple

4. Grounds of claim

Pursuant to clause 17 of that part of a written account application entitled 'Deed of Guarantee and Indemnity' dated 04/01/2021 between the registered owner and the Caveator by which the registered owner charged their interest in the land with payment of monies owing to the Caveator

Registered owner full name and address

GRANT THOMPSON 448 MARSDEN ROAD WAMURAN QLD 4512 6. Other parties full name and address (eg Mortgagees)

ABC BANKING CORPORATION L 9 1000 BIG BANK DRIVE SYDNEY NSW 2000

7. Request/Execution

a) The Caveator claiming as per item 3 on the grounds detailed in item 4 and subject to the *Land Title Act 1994* forbids the registration of any instrument affecting the land described in item 2 until:

*this caveat is withdrawn by the Caveator

*the completion of the instalment contract mentioned in item 4 (only if Caveat is pursuant to Section 74 of the Property Law Act 1974)

#This caveat does not apply to the following instruments:-

Insert dealing number of lodged instrument or identify instrument type by date of execution and name of parties or delete if not applicable.

OR

b) The Caveator claiming as per item 3 on the grounds detailed in item 4 and subject to the Land Title Act 1994 forbids the entering of the application for adverse possession.

* delete if not applicable

R E Lee ROBERT EDWARD LEE

20/01/2021 Execution Date

Caveator's or Solicitor's Signature

Note: A Solicitor is required to print full name if signing on behalf of the Caveator

NOTE:

• A duty notation is required if the document referred to as creating the charge was first signed before 1 July 2008

Example 3 – Equitable interest as mortgagee under an unregistered mortgage in registrable form

QUEENSLAND TITLES REGISTRY Land Title Act 1994 and Water Act 2000 **CAVEAT**

FORM 11 Version 4

Duty Imprint

Page 1 of 1

Dealing Number



OFFICE USE ONLY

Privacy Statement

Collection of information from this form is authorised by legislation and is used to maintain publicly searchable records. For more information see the Department's website.

1. Caveator full name and address for service

Lodger (Name, address, E-mail & phone number)

Lodger Code

ABC BANKING CORPORATION LTD ACN 123 456 789 L 9 1000 BIG BANK DRIVE SYDNEY NSW 2000

JONES & CO. SOLICITORS 13 GRACE STREET BRISBANE QLD 4000 mail@jonescosolicitors.com.au (07) 3224 5555 21

2. Lot on Plan Description

LOT 4 ON RP 955211 LOT 5 ON RP 955211 LOT 120 ON RP 102421 Title Reference 12255187

12255187 13334452

3. Interest being claimed

An equitable interest as mortgagee of an estate in fee simple

4. Grounds of claim

The Caveator claims an interest as mortgagee pursuant to an unregistered mortgage in registrable form, to secure money therein stated, executed by the registered owner on 04/01/2021

5. Registered owner full name and address

6. Other parties full name and address (eg Mortgagees)

WILL RIPAY 123 DETTA AVENUE WILSON'S POCKET QLD 4570

7. Request/Execution

- a) The Caveator claiming as per item 3 on the grounds detailed in item 4 and subject to the *Land Title Act 1994* forbids the registration of any instrument affecting the land described in item 2 until:
 - *this caveat is withdrawn by the Caveator
 - *the completion of the instalment contract mentioned in item 4 (only if Caveat is pursuant to Section 74 of the Property Law Act 1974)

#This caveat does not apply to the following instruments:-

Insert dealing number of lodged instrument or identify instrument type by date of execution and name of parties or delete if not applicable.

OR

b) The Caveator claiming as per item 3 on the grounds detailed in item 4 and subject to the Land Title Act 1994 forbids the entering of the application for adverse possession.

R E Lee ROBERT EDWARD LEE

20/01/2021 Execution Date

Caveator's or Solicitor's Signature

Note: A Solicitor is required to print full name if signing on behalf of the Caveator

NOTE:

A duty notation is required if the document referred to as creating the mortgage was first signed before 1 July 2008

^{*} delete if not applicable

Example 4 – Equitable interest as beneficiary of a constructive trust (and/or implied or resulting trust)

QUEENSLAND TITLES REGISTRY Land Title Act 1994 and Water Act 2000 **CAVEAT**

FORM 11 Version 4

Duty Imprint

Page 1 of 1

Dealing Number



OFFICE USE ONLY

Privacy Statement

Collection of information from this form is authorised by legislation and is used to maintain publicly searchable records. For more information see the Department's website.

1. Caveator full name and address for service

Lodger (Name, address, E-mail & phone number)

Lodger Code

21

SUE-ELLEN GREEVES 123 PARTITION COURT SYDNEY NSW 2000 JONES & CO. SOLICITORS 13 GRACE STREET BRISBANE QLD 4000 mail@jonescosolicitors.com.au (07) 3224 5555

2. Lot on Plan Description

LOT 10 ON RP 223344

Title Reference

13123066

3. Interest being claimed

An equitable interest in the fee simple estate

4. Grounds of claim

Pursuant to a constructive and/or implied or resulting trust arising upon the financial and nonfinancial contributions of the Caveator to the acquisition, conservation and/or improvement of the property

Registered owner full name and address

MICHAEL JOHN GREEVES 123 DUPARTIA LANE WALLANGARRA QLD 4383 6. Other parties full name and address (eg Mortgagees)

ABC BANKING CORPORATION L 9 1000 BIG BANK DRIVE SYDNEY NSW 2000

7. Request/Execution

a) The Caveator claiming as per item 3 on the grounds detailed in item 4 and subject to the *Land Title Act 1994* forbids the registration of any instrument affecting the land described in item 2 until:

*this caveat is withdrawn by the Caveator

*the completion of the instalment contract mentioned in item 4 (only if Caveat is pursuant to Section 74 of the Property Law Act 1974)

#This caveat does not apply to the following instruments:-

Insert dealing number of lodged instrument or identify instrument type by date of execution and name of parties or delete if not applicable.

OR

b) The Caveator claiming as per item 3 on the grounds detailed in item 4 and subject to the Land Title Act 1994 forbids the entering of the application for adverse possession.

* delete if not applicable

R E Lee ROBERT EDWARD LEE

20/01/2021 Execution Date

Caveator's or Solicitor's Signature

Note: A Solicitor is required to print full name if signing on behalf of the Caveator

Example 5 – Equitable interest as Trustee in Bankruptcy

QUEENSLAND TITLES REGISTRY Land Title Act 1994 and Water Act 2000 **CAVEAT**

Duty Imprint

FORM 11 Version 4 Page 1 of 1

Dealing Number



OFFICE USE ONLY

Privacy Statement

Collection of information from this form is authorised by legislation and is used to maintain publicly searchable records. For more information see the Department's website.

1. Caveator full name and address for service

Lodger (Name, address, E-mail & phone number)

Lodger Code

21

THE TRUSTEES OF THE PROPERTY OF JOHN REGINALD SMITH, A BANKRUPT LEVEL 99, 70 GRAND STREET SYDNEY NSW 2000 JONES & CO. SOLICITORS 13 GRACE STREET BRISBANE QLD 4000 mail@jonescosolicitors.com.au (07) 3224 5555

2. Lot on Plan Description

LOT 811 ON RP 993662

Title Reference

17317021

3. Interest being claimed

An equitable interest in the fee simple estate as Trustee in Bankruptcy of the estate of John Reginald Smith, a bankrupt

4. Grounds of claim

Pursuant to section 58(1) of the Bankruptcy Act 1966 (Cth), the estate or interest of the bankrupt specified in Item 3 in the land described in Item 2, vests in the Trustees in Bankruptcy, Michael David Wright and Mark Lewis Walton

Registered owner full name and address

JOHN REGINALD SMITH 842 SPRINGFIELD LANE WYNNUM QLD 4999 6. Other parties full name and address (eg Mortgagees)

XYZ BANKING CORPORATION L 9 1000 BIG BANK DRIVE SYDNEY NSW 2000

7. Request/Execution

a) The Caveator claiming as per item 3 on the grounds detailed in item 4 and subject to the *Land Title Act 1994* forbids the registration of any instrument affecting the land described in item 2 until:

*this caveat is withdrawn by the Caveator

*the completion of the instalment contract mentioned in item 4 (only if Caveat is pursuant to Section 74 of the Property Law Act 1974)

#This caveat does not apply to the following instruments:-

Insert dealing number of lodged instrument or identify instrument type by date of execution and name of parties or delete if not applicable.

OR

b) The Caveator claiming as per item 3 on the grounds detailed in item 4 and subject to the Land Title Act 1994 forbids the entering of the application for adverse possession.

* delete if not applicable

R E Lee ROBERT EDWARD LEE

20/01/2021 Execution Date

Caveator's or Solicitor's Signature

Note: A Solicitor is required to print full name if signing on behalf of the Caveator

NOTE:

• Item 1 – the prescribed name of the private trustee/s should be used (see 14-2170) e.g. The Trustee/s of the property of [NAME OF BANKRUPT], a bankrupt

²Guide to Completion of Form 14 for Examples 6 and 7

[11-4100]

Lodgement fees [11-4110]

No lodgement fees apply to these administrative advices.

Item 1 [11-4120]

Insert the nature of request.

Form 14	Request	Item 1 Nature of Request Wording Examples
Example 6	Request to record notice pursuant to s. 126(2) of the <i>Land Title Act 1994</i> (NOT) [Caveatee's notification to Registrar]	REQUEST TO RECORD NOTICE PURSUANT TO SECTION 126(2) OF THE LAND TITLE ACT 1994
Example 7	Request to record notice of action pursuant to s. 126(4) of the <i>Land Title Act 1994</i> (NOA) [Caveator's notice to Registrar]	REQUEST TO RECORD NOTICE OF ACTION PURSUANT TO SECTION 126(4) OF THE LAND TITLE ACT 1994

Item 2 [11-4130]

Insert the lot on plan description and title reference of each lot over which the relevant caveat has been recorded.

¹Freehold Description

The description of the relevant lot/s should always read 'Lot [no.] on [plan reference]'. Plan references must contain the appropriate prefix (e.g. 'SP' for a survey plan, 'RP' for a registered plan, 'BUP' for a building units plan, 'GTP' for a group titles plan or the relevant letters for Crown plans). The area of the lot/s is not shown.

e.g.	Lot on Plan Description	Title reference
	Lot 27 on RP 204939	11223078

³Water Allocation Description

A water allocation should be identified as 'Water Allocation', 'Allocation' or 'WA'. All plans referring to water allocations are administrative plans. Administrative plan is abbreviated to AP as the prefix of the plan identifier.

e.g.	Lot on Plan Description	Title reference
	WA 27 on AP 7900	46012345

Item 3 [11-4140]

Insert the full name of the registered proprietor.

Item 4 [11-4150]

Insert interest – fee simple or water allocation.

Item 5 [11-4160]

Insert the full name of the applicant including capacity (e.g. John Doe as Trustee).

Form 14	Request	Item 5 completion
Example 6	Request to record notice pursuant to s. 126(2) of the <i>Land Title Act 1994</i> (NOT) [Caveatee's notification to Registrar]	Insert the full name of the caveatee including capacity (e.g. John Doe as Trustee)
Example 7	Request to record notice of action pursuant to s. 126(4) of the <i>Land Title Act 1994</i> (NOA) [Caveator's notice to Registrar]	Insert the full name of the caveator including capacity (e.g. John Doe as Trustee)

Item 6 [11-4170]

Insert full details of the request.

Form 14	Request	Item 6 Request Wording Examples
Example 6	Request to record notice pursuant to s. 126(2) of the <i>Land Title Act 1994</i> (NOT) [Caveatee's notification to Registrar]	I hereby request that: the Registrar of Titles be notified of service of notice on the caveator to start a proceeding in a court of competent jurisdiction to establish the interest claimed under caveat number 712345678, where notice in the form of a letter dated 22 January 2021 (deposited herewith) was sent by express post on that date to the caveator at the address for service of the caveator in item 1 of the caveat.*
Example 7	Request to record notice of action pursuant to s. 126(4) of the <i>Land Title Act 1994</i> (NOA) [Caveator's notice to Registrar]	I hereby request that: the Registrar of Titles be notified that proceeding number 123456/2021 (deposited herewith) has been started in the Supreme Court of Queensland seeking a declaration that Sue-Ellen Greeves holds an equitable interest in the land the subject of caveat number 712345678 pursuant to a constructive and/or implied or resulting trust arising upon the financial and nonfinancial contributions she made to the acquisition, conservation and/or improvement of the property.**

^{*} The caveat number must be clearly identified and details of the service of the notice (by hand, by fax, by post [including the date sent and service used] etc.) on the caveator must be provided to determine the application of the lapsing provisions under the *Land Title Act* 1994.

Item 7 [11-4180]

Complete and execute where indicated.

The request must be signed by the applicant or the applicant's solicitor (the solicitor's full name must be included).

^{**} The caveat number and the court action number of the proceeding must be clearly identified.

Items to be deposited

[11-4190]

Form 14	Request	Items to be deposited
Example 6	Request to record notice pursuant to s. 126(2) of the Land Title Act 1994 (NOT) [Caveatee's notification to Registrar]	A copy of the notice served on the caveator ^a (e.g. a copy of a letter sent to the caveator at the address for service of the caveator in item 1 of the caveat).
Example 7	Request to record notice of action pursuant to s. 126(4) of the <i>Land Title Act 1994</i> (NOA) [Caveator's notice to Registrar]	A copy (see [60-1030]) of the originating proceeding showing the court action number. ^b

^a The notice sent by the caveatee to the caveator must contain sufficient information to link the notice to the caveat (e.g. the notice can refer to the dealing number of the caveat).

- seek to establish the interest claimed in the caveat^c; and
- be started in a court of competent jurisdiction^d.
- For example, if the caveator is claiming an equitable interest as the beneficiary of a constructive trust (and/or implied or resulting trust), the originating proceeding must seek to establish the existence of the constructive (and/or implied or resulting) trust rather than just claiming a monetary amount.
- d Caveators should bear in mind the limited jurisdiction of inferior courts such as the Queensland Magistrates Court (particularly for equitable claims where the relief sought is not a monetary amount, see for example s. 4(c) *Magistrates Courts Act 1921*) and the Queensland Civil and Administrative Tribunal.

^b **Note**: The originating proceeding must:

Example 6 - Form 14 - General Request (Caveatee's Notice) - Request to record notice pursuant to s. 126(2) of the Land Title Act 1994 (Caveatee's notification to Registrar)

QUEENSLAND TITLES REGISTRY

GENERAL REQUEST

FORM 14 Version 4

Land Title Act 1994, Land Act 1994 and Water Act 2000

Duty Imprint

Page 1 of 1

Dealing Number



OFFICE USE ONLY

Collection of information from this form is authorised by legislation and is used to maintain publicly searchable records. For more information see the Department's website.

1. Nature of request

Lodger (Name, address, E-mail & phone number) Lodger

Code 987

REQUEST TO RECORD NOTICE PURSUANT TO SECTION 126(2) OF THE LAND TITLE ACT 1994

SMITH & CO SOLICITORS 17 Peace Street BRISBANE QLD 4000 mail@smithcosolicitors.com.au (07) 3999 1111

2. Lot on Plan Description

Title Reference LOT 10 ON RP 223344

13123066

3. Registered Proprietor/State Lessee

MICHAEL JOHN GREEVES

4. Interest

FEE SIMPLE

5. Applicant

MICHAEL JOHN GREEVES

6. Request

I hereby request that: the Registrar of Titles be notified of service of notice on the caveator to start a proceeding in a court of competent jurisdiction to establish the interest claimed under caveat number 712345678, where notice in the form of a letter dated 22 January 2021 (deposited herewith) was sent by express post on that date to the caveator at the address for service of the caveator in Item 1 of the caveat.

Execution by applicant

R E Windward ROBERTA ELIZABETH WINDWARD

25/01/2021 **Execution Date**

Applicant's or Solicitor's Signature

Note: A Solicitor is required to print full name if signing on behalf of the Applicant

NOTE:

- A copy of the notice served on the caveator must be deposited. The notice sent by the caveatee to the caveator must contain sufficient information to link the notice to the caveat (e.g. the notice can refer to the dealing number of the caveat).
- Details of the service of the notice (by hand, by fax, by post [including the date sent and service used] etc.) on the caveator must be provided to determine the application of the lapsing provisions under the Land Title Act 1994.

Example 7 - Form 14 - General Request (Notice of Action) - Request to record notice of action pursuant to s. 126(4) of the Land Title Act 1994 (Caveator's notice)

QUEENSLAND TITLES REGISTRY

GENERAL REQUEST

FORM 14 Version 4

Land Title Act 1994, Land Act 1994 and Water Act 2000

Duty Imprint

Page 1 of 1

Dealing Number



DFFICE USE ONLY

Collection of information from this form is authorised by legislation and is used to maintain publicly searchable records. For more information see the Department's website.

1. Nature of request

REQUEST TO RECORD NOTICE OF ACTION PURSUANT TO SECTION 126(4) OF THE LAND TITLE ACT 1994

Lodger (Name, address, E-mail & phone number) Lodger

Code

21

JONES & CO SOLICITORS 13 GRACE STREET BRISBANE QLD 4000 mail@jonescosolicitors.com.au (07) 3224 5555

2. Lot on Plan Description

LOT 10 ON RP 223344

Title Reference

13123066

3. Registered Proprietor/State Lessee

MICHAEL JOHN GREEVES

4. Interest

FEE SIMPLE

5. Applicant

SUE-ELLEN GREEVES

6. Request

I hereby request that: the Registrar of Titles be notified that proceeding number 123456/2021 (deposited herewith) has been started in the Supreme Court of Queensland seeking a declaration that Sue-Ellen Greeves holds an equitable interest in the land the subject of caveat number 712345678 pursuant to a constructive and/or implied or resulting trust arising upon the financial and nonfinancial contributions she made to the acquisition, conservation and/or improvement of the property.

7. Execution by applicant

R E Lee ROBERT EDWARD LEE

28/01/2021 **Execution Date**

Applicant's or Solicitor's Signature

Note: A Solicitor is required to print full name if signing on behalf of the Applicant

NOTE:

- the caveat number, the court action number of the proceeding and all relevant titles must be clearly identified.
- a copy (see [60-1030]) of the originating proceeding showing the court action number must be deposited. The originating proceeding must seek to establish the interest claimed in the caveat and be started in a court of competent jurisdiction.

Guide to Completion of Form 14 for Examples 8 to 11

[11-4200]

Lodgement fees and Duty

[11-4210]

Lodgement fees apply but a duty notation is not required.

Item 1 [11-4220]

Insert the nature of the request.

Form 14	Request	Item 1 Nature of Request Wording Examples
Example 8	Request to withdraw caveat pursuant to s. 125 of the <i>Land Title Act 1994</i>	REQUEST TO WITHDRAW CAVEAT PURSUANT TO SECTION 125 OF THE LAND TITLE ACT 1994
Example 8A and 8B	Request to partially withdraw caveat pursuant to s. 125 of the Land Title Act 1994	REQUEST TO PARTIALLY WITHDRAW CAVEAT PURSUANT TO SECTION 125 OF THE LAND TITLE ACT 1994
Example 9	² Request to remove lapsed caveat pursuant to s. 126(7) of the <i>Land Title Act 1994</i>	REQUEST TO REMOVE LAPSED CAVEAT PURSUANT TO SECTION 126(7) OF THE LAND TITLE ACT 1994
Example 10	Request to remove caveat pursuant to s. 127 of the <i>Land Title Act 1994</i> (pursuant to a court order)	REQUEST TO REMOVE CAVEAT PURSUANT TO SECTION 127 OF THE LAND TITLE ACT 1994
Example 11	Request to cancel caveat pursuant to s. 128(1) of the <i>Land Title Act</i> 1994	REQUEST TO CANCEL CAVEAT PURSUANT TO SECTION 128(1) OF THE LAND TITLE ACT 1994

Item 2 [11-4230]

Insert the lot on plan description and title reference of each lot to which the request relates.

Form 14	Request	Item 2 Completion
Example 8	Request to withdraw caveat pursuant to s. 125 of the <i>Land Title Act 1994</i>	Insert the lot on plan description and title reference of each lot over which the relevant caveat is recorded.
Example 8A and 8B	Request to partially withdraw caveat pursuant to s. 125 of the Land Title Act 1994	Only insert the lot on plan description and title reference of each lot from which the caveat is being withdrawn.
		Do not include the lot on plan description and title reference of any lots over which the caveat is to remain recorded.
Example 9	² Request to remove lapsed caveat pursuant to s. 126(7) of the <i>Land Title Act 1994</i>	Insert the lot on plan description and title reference of each lot over which the relevant caveat is recorded.

Form 14	Request	Item 2 Completion
Example 10	Request to remove caveat pursuant to s. 127 of the <i>Land Title Act 1994</i> (pursuant to a court order)	Insert the lot on plan description and title reference of each lot over which the relevant caveat is recorded.
Example 11	Request to cancel caveat pursuant to s. 128(1) of the <i>Land Title Act</i> 1994	Insert the lot on plan description and title reference of each lot over which the relevant caveat is recorded.

1,2Freehold Description

The description of the relevant lot/s should always read 'Lot [no.] on [plan reference]'. Plan references must contain the appropriate prefix (e.g. 'SP' for a survey plan, 'RP' for a registered plan, 'BUP' for a building units plan, 'GTP' for a group titles plan or the relevant letters for Crown plans). The area of the lot/s is not shown.

e.g. Lot on Plan Description Title reference Lot 27 on RP 204939 11223078

^{2,3}Water Allocation Description

A water allocation should be identified as 'Water Allocation', 'Allocation' or 'WA'. All plans referring to water allocations are administrative plans. Administrative plan is abbreviated to AP as the prefix of the plan identifier.

e.g.	Lot on Plan Description	Title reference
	WA 27 on AP 7900	46012345

^{1,3}State Tenure Description

The description of the relevant State tenure should always read 'Lot [no.] on [plan reference]'. Plan references must contain the appropriate prefix (e.g. 'CP' for crown plans).

e.g.	Lot on Plan Description	Title reference
	Lot 27 on CP LIV1234	40567123

Item 3 [11-4240]

Insert the full name of the registered proprietor/holder.

Item 4 [11-4250]

Insert interest. E.g. fee simple, water allocation or the type of State tenure e.g. State Lease.

Item 5 [11-4260]

Insert the full name of the applicant including capacity (e.g. John Doe as Trustee).

Form 14	Request	Item 5 completion
Example 8	Request to withdraw caveat pursuant to s. 125 of the <i>Land Title Act 1994</i>	Insert the full name including capacity of the caveator. (the applicant must be the caveator)

Form 14	Request	Item 5 completion	
Example 8A and 8B	Request to partially withdraw caveat pursuant to s. 125 of the <i>Land Title Act 1994</i>		
Example 9	² Request to remove lapsed caveat pursuant to s. 126(7) of the <i>Land Title Act 1994</i>	nove lapsed caveat pursuant to Insert the full name of the person	
Example 10	Request to remove caveat pursuant to s. 127 of the <i>Land Title Act 1994</i> (pursuant to a court order)	•	
Example 11	Request to cancel caveat pursuant to s. 128(1) of the <i>Land Title Act 1994</i>	Insert the full name of the person making the application.	

Item 6 [11-4270]

Insert full details of the request. The caveat number must be clearly identified.

For a Form 14 – General Request to Cancel Caveat, this item must include the legislation reference (including subsection and paragraph) for the basis being relied upon to cancel the caveat (see the table below).

Basis for cancellation of caveat	Legislation Reference	
The interest claimed by the caveator has ceased or the claim to it has been abandoned or withdrawn	s. 128(1)(a) of the <i>Land Title Act 1994</i> s. 389I(2)(a) of the <i>Land Act 1994</i>	
The claim of the caveator has been settled by agreement or otherwise satisfied	s. 128(1)(b) of the <i>Land Title Act 1994</i> s. 389I(2)(b) of the <i>Land Act 1994</i>	
The nature of the interest claimed does not entitle the caveator to prevent registration of an instrument or document that has been lodged	s. 128(1)(c) of the <i>Land Title Act 1994</i> s. 389I(2)(c) of the <i>Land Act 1994</i>	
For a caveat lodged by a person who has the benefit of an order mentioned in section 122(1)(e) of the <i>Land Title Act 1994</i> or 389D(1)(c) of the <i>Land Act 1994</i> – the proceeding in which the order was made has been discontinued or dismissed, or has otherwise ended	s. 128(1)(d) of the <i>Land Title Act 1994</i> s. 389I(2)(d) of the <i>Land Act 1994</i>	

Item 6 Request Wording Examples

Form 14	Request	Item 6 Request Wording Examples
Example 8	Request to withdraw caveat pursuant to s. 125 of the Land Title Act 1994	I hereby request that: caveat number 712345678 be withdrawn.
Example 8A and 8B	Request to partially withdraw caveat pursuant to	I hereby request that: caveat number 723456899 be partially withdrawn so far as relates to the Land described in Item 2 above.

Form 14	Request	Item 6 Request Wording Examples	
	s. 125 of the <i>Land Title Act</i> 1994		
Example 9	² Request to remove lapsed caveat pursuant to s. 126(7) of the <i>Land Title Act 1994</i>	I hereby request that: caveat number 876543219 be removed pursuant to section 126(7) of the Land Title Act 1994 as the caveator has not met the requirements of section 126(4) of the Land Title Act 1994 and the caveat has lapsed.	
Example 10	Request to remove caveat pursuant to s. 127 of the Land Title Act 1994 (pursuant to a court order)	I hereby request that: in accordance with the Supreme Court order dated 12 December 2020 deposited herewith, caveat number 777444000 be removed.	
Example 11	Request to cancel caveat pursuant to s. 128(1) of the Land Title Act 1994 (Note: Example 11 is a request pursuant to s. 128(1)(a) of the Land Title Act 1994)	I hereby request that: caveat 732165485 be cancelled pursuant to section 128(1)(a) of the Land Title Act 1994 as the claim to the interest claimed by the caveator has been abandoned or withdrawn, as evidenced by the notice of discontinuance in Supreme Court proceeding 98765/2020 filed 17 February 2021 (copy deposited herewith).	

Item 7 [11-4280]

Complete and execute where indicated.

The request must be signed by the applicant or the applicant's solicitor (the solicitor's full name must be included).

Items to be deposited

[11-4290]

For a Form 14 – General Request to Cancel Caveat, sufficient evidence must be included to satisfy the Registrar of the relevant ground from s. 128(1) of the *Land Title Act 1994* or s. 389I(2) of the *Land Act 1994* (see [11-2090]). This evidence should include:

- a Form 20 Declaration by the applicant or their solicitor setting out the grounds supporting the request; and
- any documentary evidence supporting the basis for cancellation (e.g. where the applicant is asserting that the interest claimed by the caveator has ceased or the claim to it has been abandoned or withdrawn under s. 128(1)(a) of the *Land Title Act 1994* a copy of a notice of discontinuance filed in the court by the caveator).

Items to be deposited with Examples 8 to 11

Form 14	Request	Items to be deposited
Example 8	Request to withdraw caveat pursuant to s. 125 of the Land Title Act 1994	Nil.
Example 8A and 8B	Request to partially withdraw caveat pursuant to	Nil.

Form 14	Request	Items to be deposited	
	s. 125 of the <i>Land Title Act</i> 1994		
Example 9	² Request to remove lapsed caveat pursuant to s. 126(7) of the <i>Land Title Act 1994</i>	Nil.	
Example 10	Request to remove caveat pursuant to s. 127 of the Land Title Act 1994 (pursuant to a court order)	A copy (see [60-1030]) of the court order that orders the removal of the caveat.	
Example 11	Request to cancel caveat pursuant to s. 128(1) of the Land Title Act 1994 (Note: Example 11 is a request pursuant to s. 128(1)(a) of the Land Title Act 1994)	Because Example 11 is a request for cancellation pursuant to s. 128(1)(a) of the Land Title Act 1994, evidence must be deposited to satisfy the Registrar that the interest claimed by the caveator has ceased or the claim to it has been abandoned or withdrawn. This evidence should include a Form 20 – Declaration by the applicant or their solicitor setting out the grounds supporting the request and any documentary evidence supporting the basis for cancellation (e.g. a copy of a notice of discontinuance filed in the court by the caveator).	

Example 8 – Form 14 Request to withdraw caveat (registered) pursuant to s. 125 of the *Land Title Act* 1994

QUEENSLAND TITLES REGISTRY Land Title Act 1994, Land Act 1994 and Water Act 2000 **GENERAL REQUEST**

Duty Imprint

FORM 14 Version 4 Page 1 of 1

Dealing Number



OFFICE USE ONLY

Privacy Statement

Collection of information from this form is authorised by legislation and is used to maintain publicly searchable records. For more information see the Department's website.

1. Nature of request

REQUEST TO WITHDRAW CAVEAT PURSUANT TO SECTION 125 OF THE LAND TITLE ACT 1994

Lodger (Name, address, E-mail & phone number) Lodger

Code

JONES & CO SOLICITORS 13 GRACE STREET BRISBANE QLD 4000 mail@jonescosolicitors.com.au (07) 3224 5555 21

2. Lot on Plan Description

LOT 10 ON RP 223344

Title Reference

13123066

3. Registered Proprietor/State Lessee

MICHAEL JOHN GREEVES

4. Interest

FEE SIMPLE

5. Applicant

SUE-ELLEN GREEVES

6. Request

I hereby request that: caveat number 712345678 be withdrawn.

7. Execution by applicant

R E Lee ROBERT EDWARD LEE

28/01/2021

Execution Date

Applicant's or Solicitor's Signature

Note: A Solicitor is required to print full name if signing on behalf of the Applicant

Example 8A - Form 14 Request to partially withdraw (registered) caveat (caveat registered over multiple lots on different titles and being withdrawn from all of the lots on one title)

QUEENSLAND TITLES REGISTRY

GENERAL REQUEST

FORM 14 Version 4

Land Title Act 1994, Land Act 1994 and Water Act 2000

Duty Imprint

Page 1 of 1

Dealing Number



OFFICE USE ONLY

Collection of information from this form is authorised by legislation and is used to maintain publicly searchable records. For more information see the Department's website.

1. Nature of request

REQUEST TO PARTIALLY WITHDRAW CAVEAT PURSUANT TO SECTION 125 OF THE LAND TITLE **ACT 1994**

Lodger (Name, address, E-mail & phone number) Lodger

Code

21

JONES & CO SOLICITORS 13 GRACE STREET BRISBANE QLD 4000 mail@jonescosolicitors.com.au (07) 3224 5555

2. Lot on Plan Description

LOT 120 ON RP 102421

Title Reference

13334452

Registered Proprietor/State Lessee

WILL RIPAY

Interest

FEE SIMPLE

5. Applicant

ABC BANKING CORPORATION LTD ACN 123 456 789

6. Request

I hereby request that: caveat number 723456899 be partially withdrawn so far as relates to the Land described in Item 2 above.

Execution by applicant

R E Lee ROBERT EDWARD LEE

28/02/2021

Execution Date

Applicant's or Solicitor's Signature

Note: A Solicitor is required to print full name if signing on behalf of the Applicant

NOTE:

- This partial withdrawal is based on Example 3 which was recorded over Lots 4 and 5 on RP 955211 (Title Reference 12255187) and Lot 120 on RP 102421 (Title Reference 13334452).
- This partial withdrawal withdraws the caveat only so far as relates to Lot 120 on RP 102421 (Title Reference 13334452).
- Following this partial withdrawal, the caveat will continue to be recorded over Lots 4 and 5 on RP 955211 (Title Reference 12255187).

Example 8B - Form 14 Request to partially withdraw (registered) caveat (caveat registered over one title with multiple lots and being withdrawn from one of the lots on that title)

QUEENSLAND TITLES REGISTRY

GENERAL REQUEST

FORM 14 Version 4

Land Title Act 1994, Land Act 1994 and Water Act 2000

Duty Imprint

Page 1 of 1

Dealing Number



OFFICE USE ONLY

Collection of information from this form is authorised by legislation and is used to maintain publicly searchable records. For more information see the Department's website.

1. Nature of request

REQUEST TO PARTIALLY WITHDRAW CAVEAT PURSUANT TO SECTION 125 OF THE LAND TITLE **ACT 1994**

Lodger (Name, address, E-mail & phone number) Lodger

Code

21

JONES & CO SOLICITORS 13 GRACE STREET BRISBANE QLD 4000 mail@jonescosolicitors.com.au (07) 3224 5555

2. Lot on Plan Description

LOT 5 ON RP 955211

Title Reference

12255187

Registered Proprietor/State Lessee

WILL RIPAY

Interest

FEE SIMPLE

5. Applicant

ABC BANKING CORPORATION LTD ACN 123 456 789

6. Request

I hereby request that: caveat number 723456899 be partially withdrawn so far as relates to the Land described in Item 2 above.

Execution by applicant

R E Lee ROBERT EDWARD LEE

28/02/2021

Execution Date

..... Applicant's or Solicitor's Signature

Note: A Solicitor is required to print full name if signing on behalf of the Applicant

NOTE:

- This partial withdrawal is based on Example 3 which was recorded over Lots 4 and Lot 5 on RP 955211 (Title Reference 12255187) and Lot 120 on RP 102421 (Title Reference 13334452).
- This partial withdrawal withdraws the caveat only so far as relates to Lot 5 on RP 955211 (Title Reference 12255187).
- Following this partial withdrawal, the caveat will continue to be recorded over Lot 4 on RP 955211 (Title Reference 12255187) and Lot 120 on RP 102421 (Title Reference 13334452).

Example 9 – Form 14 Request to remove lapsed caveat pursuant to s. 126(7) of the Land Title Act 1994

QUEENSLAND TITLES REGISTRY

GENERAL REQUEST

FORM 14 Version 4

Land Title Act 1994, Land Act 1994 and Water Act 2000

Duty Imprint

Page 1 of 1

Dealing Number

OFFICE USE ONLY

Collection of information from this form is authorised by legislation and is used to maintain publicly searchable records. For more information see the Department's website.

1. Nature of request

REQUEST TO REMOVE LAPSED CAVEAT PURSUANT TO SECTION 126(7) OF THE LAND TITLE ACT 1994

Lodger (Name, address, E-mail & phone number) Lodger

Code

987

SMITH & CO SOLICITORS 17 PEACE STREET BRISBANE QLD 4000 mail@smithcosolicitors.com.au (07) 3999 1111

2. Lot on Plan Description

LOT 33 ON RP 213130

Title Reference

34567112

3. Registered Proprietor/State Lessee

GRANT THOMPSON

4. Interest

FEE SIMPLE

5. Applicant

GRANT THOMPSON

6. Request

I hereby request that: caveat number 876543219 be removed pursuant to section 126(7) of the Land Title Act 1994 as the caveator has not met the requirements of section 126(4) of the Land Title Act 1994 and the caveat has lapsed.

Execution by applicant

R E Windward ROBERTA ELIZABETH WINDWARD

28/01/2021

Execution Date

Applicant's or Solicitor's Signature

Note: A Solicitor is required to print full name if signing on behalf of the Applicant

Example 10 – Form 14 Request to Remove Caveat pursuant to s. 127 of the *Land Title Act 1994* (pursuant to a court order)

QUEENSLAND TITLES REGISTRY Land Title Act 1994, Land Act 1994 and Water Act 2000

GENERAL REQUEST

Duty Imprint

Form 14 Version 4 Page 1 of 1

Dealing Number



OFFICE USE ONLY

Privacy Statement

Collection of information from this form is authorised by legislation and is used to maintain publicly searchable records. For more information see the Department's website.

1. Nature of request

REQUEST TO REMOVE CAVEAT PURSUANT TO SECTION 127 OF THE LAND TITLE ACT 1994 Lodger (Name, address, E-mail & phone number) Lodger

Code 987

SMITH & CO. SOLICITORS 17 PEACE STREET BRISBANE QLD 4000 mail@smithcosolicitors.com.au (07) 3999 1111

2. Lot on Plan Description

Title Reference

LOT 230 ON RP176

11223145

3. Registered Proprietor/State Lessee

JOHN DONALD BROWNE

4. Interest

FEE SIMPLE

5. Applicant

JOHN DONALD BROWNE

6. Request

I hereby request that: in accordance with the Supreme Court order dated 12 December 2020 deposited herewith, caveat number 777444000 be removed.

7. Execution by applicant

J D Browne

21/01/21

Execution Date

Applicant's or Solicitor's Signature

Note: A Solicitor is required to print full name if signing on behalf of the Applicant

NOTE:

· A copy (see [60-1030]) of the court order ordering the removal of the caveat must be deposited.

Example 11 – Form 14 Request to cancel caveat pursuant to s. 128(1)(a) of the Land Title Act 1994

QUEENSLAND TITLES REGISTRY

GENERAL REQUEST

FORM 14 Version 4

Land Title Act 1994, Land Act 1994 and Water Act 2000

Duty Imprint

Page 1 of 1

Dealing Number



OFFICE USE ONLY

Privacy Statement

Collection of information from this form is authorised by legislation and is used to maintain publicly searchable records. For more information see the Department's website.

1. Nature of request

REQUEST TO CANCEL CAVEAT PURSUANT TO SECTION 128(1) OF THE LAND TITLE ACT 1994

Lodger (Name, address, E-mail & phone number) Lodger

Code

987

SMITH & CO SOLICITORS 17 PEACE STREET BRISBANE QLD 4000 mail@smithcosolicitors.com.au (07) 3999 1111

2. Lot on Plan Description

LOT 6 ON RP 177662

Title Reference

19229134

3. Registered Proprietor/State Lessee

RICHARD JAMES

4. Interest

FEE SIMPLE

5. Applicant

RICHARD JAMES

6. Request

I hereby request that: caveat 732165485 be cancelled pursuant to section 128(1)(a) of the Land Title Act 1994 as the claim to the interest claimed by the caveator has been abandoned or withdrawn, as evidenced by the notice of discontinuance in Supreme Court proceeding 98765/2020 filed 17 February 2021 (copy deposited herewith).

7. Execution by applicant

R E Windward
ROBERTA ELIZABETH WINDWARD

28/02/2021

Execution Date

Applicant's or Solicitor's Signature

Note: A Solicitor is required to print full name if signing on behalf of the Applicant

NOTE:

- Evidence must be deposited with the request to satisfy the Registrar of the relevant ground from s. 128(1) of the *Land Title Act 1994* (e.g. for cancellation pursuant to s. 128(1)(a) evidence must be deposited to satisfy the registrar that the interest claimed by the caveator has ceased or the claim to it has been abandoned or withdrawn).
- This evidence should include a Form 20 Declaration by the applicant or their solicitor setting out the grounds supporting the request and any documentary evidence supporting the grounds for cancellation (e.g. for Example 11 a copy of a notice of discontinuance filed in the court by the caveator could be provided).

eConveyancing

[11-5000]

Electronic Conveyancing and Electronic Conveyancing Document [11-5010]

Electronic Conveyancing (or eConveyancing) is the term used to refer to the electronic preparation, lodgement, processing and registration of instruments and other documents (Electronic Conveyancing Documents) for the purposes of the *Land Title Act 1994*, *Land Act 1994* and other titling legislation. It is an alternative to the traditional 'paper based' conveyancing system which involves the manual completion, execution and lodgement of paper forms either at a Titles Registry lodgement office, by post or through eLodgement.

An Electronic Conveyancing Document is a document under the Electronic Conveyancing National Law (Queensland) (the ECNL) that is lodged electronically through an Electronic Lodgment Network (see s. 14B of the *Land Title Act 1994* and s. 7 of the ECNL).

For more information, refer to Part 62 – eConveyancing.

The terms Electronic Conveyancing and eConveyancing are used interchangeably in this Part and throughout the Land Title Practice Manual.

Scope Restrictions

[11-5100]

Refer to the <u>Titles Registry Electronic Conveyancing web page</u> for the list of transactions currently available through eConveyancing.

Prescribed Requirements – Form 11 (electronic)

[11-5200]

Under the Participation Rules (Queensland) a Prescribed Requirement is a published requirement of the Registrar that Subscribers to an Electronic Lodgment Network are required to comply with.

Currently there are no prescribed requirements for a Form 11 (electronic).

Attachments [11-5300]

An attachment cannot be included with an Electronic Conveyancing Document unless:

- it is in the circumstances detailed in this section; and
- the attachment only includes the stated evidence required in those circumstances.

Attachments must be uploaded in portable document format (PDF). For information regarding uploading attachments, refer to the relevant Electronic Lodgment Network Operator.

Form 11 (electronic) – Caveat

[11-5310]

Currently there is no requirement or provision for any document or evidence to be included as an attachment with a Form 11 (electronic) lodged through eConveyancing.

Form 14 (electronic) – General Request

[11-5320]

General Request to withdraw caveat (registered) pursuant to s. 125 of the Land Title Act 1994

Currently there is no requirement or provision for any document or evidence to be included as an attachment with a General Request to withdraw caveat lodged through eConveyancing.

Execution and Certification

[11-5400]

The requirements for digitally signing and making certifications for an Electronic Conveyancing Document are contained in the Participation Rules (Queensland).

Electronic Forms

[11-5600]

Approved Electronic Forms

[11-5610]

Form 11 (electronic) - Caveat

A caveat that is an Electronic Conveyancing Document (an eConveyancing caveat) must be lodged through an Electronic Lodgment Network and be in the form approved by the Registrar under the Electronic Conveyancing National Law (Queensland). The eConveyancing caveat must be digitally signed by or for each caveator as required by the approved form and Participation Rules.

A representation of the electronic form approved by the Registrar under s. 7 of the Electronic Conveyancing National Law (Queensland) is shown on the following page.

Form 14 (electronic) - General Request

A General Request that is an Electronic Conveyancing Document (an eConveyancing General Request) must be lodged through an Electronic Lodgment Network and be in the form approved by the Registrar under the Electronic Conveyancing National Law (Queensland). The eConveyancing General Request must be digitally signed by or for each applicant as required by the approved form and Participation Rules.

A representation of the electronic form approved by the Registrar under s. 7 of the Electronic Conveyancing National Law (Queensland) is shown below.

Approved Electronic Form – Form 11 (electronic) - Caveat

QUEENSLAND TITLES REGISTRY Land Title Act 1994 and Water Act 2000 FORM 11 (electronic) Version 2 Page 1 of

CAVEAT	
	Lodger Details:
Privacy Statement	
Collection of information from this form is authorised by legislation and is used to main the Department's website.	ntain publicly searchable records. For more information see
1. Caveator	
2. Lot on Plan Description	Title Reference
3. Interest being claimed	
4. Grounds of claim	
5. Registered Owners 6. Other	Parties
7. Request/Execution	
The Caveator claiming as per item 3 on the grounds detailed in item 4 and registration of an instrument affecting the land described in item 2 until this	
I certify that:	
Signed by	
Signed by:	
For On behalf of Dated:	

QUEENSLAND TITLES REGISTRY Land Title Act 1994, Land Act 1994 and Water Act 2000 FORM 14 (electronic) Version 2 Page 1 of

GENERAL REQUEST			
	Lodger Details:		
Privacy Statement Collection of information from this form is authorised by legislation and is used to ma Department's website.	intain publicly searchable records. For more information see the		
1. Nature of Request			
2. Lot on Plan Description	Title Reference		
3. Registered Proprietor/State Lessee			
4. Interest			
5. Applicant			
6. Request			
7. Execution			
I certify that:			
Signed by:			
For On behalf of Dated:			

Electronic Form Examples

[11-5620]

QUEENSLAND TITLES REGISTRY Land Title Act 1994 and Water Act 2000

CAVEAT

812345678

SY 800

21/01/2021 09:01:13

Lodger Details:

LEE WEI LAWYERS 999 OBLADI TERRACE MELBOURNE VIC 3000

Privacy Statement

Collection of information from this form is authorised by legislation and is used to maintain publicly searchable records. For more information see the Department's website.

1. Caveator

JOHN THOMAS CLARE 29 Albert Street Camp Hill QLD 4152

2. Lot on Plan Description

LOT 16 ON RP 54908

Title Reference

15432999

3. Interest being claimed

An equitable interest as purchaser of an estate in fee simple

4. Grounds of claim

Pursuant to a contract/agreement between the registered owner as vendor and the Caveator as purchaser, dated 04/01/2021

5. Registered Owners

JOHN IAN CLEWS 34 Long Street WYNNUM QLD 4178

6. Other Parties

XYZ BANKING CORPORATION ACN 123 456 789 1200 Queen Street
BRISBANE QLD 4000

7. Request/Execution

The Caveator claiming as per item 3 on the grounds detailed in item 4 and subject to the Land Title Act 1994 forbids the registration of an instrument affecting the land described in item 2 until this caveat is withdrawn by the Caveator.

I certify that:

- 1. The Certifier has taken reasonable steps to ensure that this Registry Instrument or Document is correct and compliant with relevant legislation and any Prescribed Requirement.
- The Certifier has retained the evidence supporting this Registry Instrument or Document.
- 3. The Certifier has taken reasonable steps to verify the identity of the caveator or his, her or its administrator or attorney.

Signed by:

Robert Edward Lee
For LEE WEI LAYWERS
On behalf of
JOHN THOMAS CLARE
Dated: 21/01/2021

Electronic Form Notes for Completion – Form 11 (electronic)Nil.

[11-5700]

11–54

Electronic Form Example 2 – Form 14 (electronic) – General Request to withdraw caveat (registered) pursuant to s. 125 of the *Land Title Act 1994*

QUEENSLAND TITLES REGISTRY Land Title Act 1994, Land Act 1994 and Water Act 2000 **FORM 14** (electronic) Version 2 Page 1 of 1

GENERAL REQUEST

812345678

SY 102

28/01/2021 09:01:13

Lodger Details:

JONES & CO SOLICITORS 13 GRACE STREET BRISBANE QLD 4000

Privacy Statement

Collection of information from this form is authorised by legislation and is used to maintain publicly searchable records. For more information see the Department's website.

1. Nature of Request

Withdrawal of Caveat 712345678

2. Lot on Plan Description

LOT 10 ON RP 223344

Title Reference

13123066

3. Registered Proprietor/State Lessee

MICHAEL JOHN GREEVES

4. Interest

Fee Simple

5. Applicant

SUE-ELLEN GREEVES

6. Request

I hereby request that the action described in Item 1 (Nature of request) be performed.

7. Execution

I certify that:

- 1. The Certifier has taken reasonable steps to ensure that this Registry Instrument or Document is correct and compliant with relevant legislation and any Prescribed Requirement.
- 2. The Certifier has retained the evidence supporting this Registry Instrument or Document.
- 3. The Certifier holds a properly completed Client Authorisation for the Conveyancing Transaction including this Registry Instrument or Document.
- 4. The Certifier has taken reasonable steps to verify the identity of the caveator or his, her or its administrator or attorney.

Signed by:

Robert Edward Lee For JONES & CO SOLICITORS On behalf of SUE-ELLEN GREEVES

Dated: 28/01/2021

Electronic Form Notes for Completion – Form 14 (electronic) – General Request to withdraw Caveat (registered) pursuant to s. 125 of the Land Title Act 1994 [11-5760]

Nil.

[11-6000] to [11-7060] deleted

Fees [11-8000]

Fees payable to the Titles Registry are subject to an annual review. Refer to the Titles Fee Calculator available online or see the current: [60-8000].

- 1,2 Land Title Regulation;
- 1,3 Land Regulation; or
- 2,3 Water Regulation.

Cross References and Further Reading

[11-9000]

Part 2 – Mortgage (National Mortgage Form)

Part 5, 5A, 6 – Transmission Applications

Part 14 – General Request

Part 62 – eConveyancing

Queensland Conveyancing Law and Practice, CCH Australia Limited (loose-leaf service)

<u>Christensen, Dixon and Wallace, Land Titles Law and Practice Queensland</u> (Thomson Reuters, subscription service)

Colbran and Jackson, Caveats, FT Law and Tax Asia Pacific, 1996

Duncan and Vann, *Property Law and Practice in Queensland*, (Thomson Reuters, subscription service)

Lindsay, S, Caveats Against Dealings in Australia and New Zealand, The Federation Press, 1995

Notes in text [11-9050]

Note¹ – This numbered section, paragraph or statement does not apply to water allocations.

Note² – This numbered section, paragraph or statement does not apply to State land.

Note³ – This numbered section, paragraph or statement does not apply to freehold land.

Part 12 – Request to Register Writ of Execution

Table of Contents

General Law	. [12-0000]
Legislation	. [12-1000]
^{2,3} Application of the Land Title Act 1994 to the Water Act 2000	
Reference to the registrar of titles in the Land Title Act 1994 and Land Act 1994 and reference to the	
registrar of water allocations in the Water Act 2000	
^{1,3} Reference to the Chief Executive in the <i>Land Act 1994</i>	
Practice	
General	. [12-2000]
Currency of the Writ of Execution	. [12-2010]
Court Issued Writ of Execution	
Writ of Execution issued by Registrar of the State Penalties Enforcement Registry	
General Request to Record Extension of a Writ of Execution	. [12-2020]
Effect of the Writ of Execution	[12-2025]
Request to Register Writ of Execution	. [12-2040]
Removal of Writ of Execution	
General	[12-2050]
Withdrawal of Unregistered Writ of Execution	[12-2100]
Rejection	[12-2110]
Overriding a Writ of Execution	. [12-2120]
Transfer under a Writ of Execution	. [12-2130]
Forms	
General Guide to Completion of Forms	[12-4000]
Guide to Completion of Form 12	
Item 1	[12-4010]
1,2Freehold Description	
^{2,3} Water Allocation Description	
1,3State Tenure Description	
Item 2	[12-4020]
Item 3	
Item 4	
Item 5	
1. Writ/Warrant of Execution No.	.[000]
2. Court	
3. Enforcement Debtor	
Item 6	[12-4060]
Duty	
Case Law	. [0]
Hoy and Anor v AAA Home Loans Pty Ltd and Others [1985] VR 281	[12-7000]
Fees	-
Cross References and Further Reading.	
Notes in text	
	. [5000]

Part 12 – Request to Register Writ of Execution

General Law [12-0000]

Where an unsatisfied judgment or order of a court exists for the payment of a sum of money by a defendant (enforcement debtor) to a plaintiff (enforcement creditor), enforcement proceedings may be taken to sell interests in real property owned by the debtor and to have the proceeds of the sale applied to the satisfaction of the judgment or order.

Under the *Land Title Act 1994* and *Land Act 1994*, the term 'writ of execution' means a writ or warrant of execution after judgment in any court, and includes an enforcement warrant. An enforcement warrant includes an enforcement warrant under s. 828 of the Uniform Civil Procedure Rules 1999 or under s. 63 of the *State Penalties Enforcement Act 1999*.

A writ of execution provides the means to compel an involuntary sale of the debtor's property for the satisfaction of the judgment or order. The normal procedure for enforcement is the registration of a writ of execution against the real property interests of the debtor and for the property to be sold by the relevant enforcement officer of the court that issued the writ of execution.

The Registrar is authorised by s. 116 of the Land Title Act or s. 386 of the Land Act to register the writ of execution against the title to the land or other interest described in the request, subject to:

- the lot, lease or sublease under the Land Act or other interest the subject of the writ of
 execution being registered in the name of the debtor/s at the time of lodgement or
 registration; and
- the writ of execution being issued within the previous 12 months or, if issued for more than 12 months, lodgement of court evidence of its extension.

Registration of a writ of execution against a lot or a lease or sublease under the Land Act binds the lot or lease or sublease under the Land Act as regards the interests of purchasers, lessees, mortgagees and creditors (Land Title Act), or buyers, sublessees, mortgagees and creditors (Land Act) during the binding period of six months from lodgement and any extended time allowed by the court, but only if the writ of execution is executed by the delegated court officer by selling the lot or a lease or sublease under the Land Act during that period.

Legislation [12-1000]

^{2,3}Application of the *Land Title Act 1994* to the *Water Act 2000*

Under the provisions of the Water Act, an interest or dealing may be registered in a way mentioned in the Land Title Act, subject to some exceptions.

A relevant interest or dealing may be registered in a way mentioned in the Land Title Act:

- (a) as if a reference to the freehold land register is a reference to the water allocations register; and
- (b) as if a reference to freehold land or land is a reference to a water allocation; and
- (c) as if a reference to a lot is a reference to a water allocation; and

(d) with any other necessary changes.

^{2,3}Application of the *Land Title Act 1994* to the *Water Act 2000*

Under the provisions of the Water Act, the Land Title Act applies to the registration of an interest or dealings for a water allocation on the water allocations register subject to some exceptions.

A relevant interest or dealing may be registered in a way mentioned in the Land Title Act and the Registrar of Water Allocations may exercise a power or perform an obligation of the Registrar of Titles under the Land Title Act:

- (a) as if a reference to the Registrar of Titles were a reference to the Registrar of Water Allocations and
- (b) as if a reference to the freehold land register were a reference to the water allocations register; and
- (c) as if a reference to freehold land or land were a reference to a water allocation; and
- (d) as if a reference to a lot were a reference to a water allocation; and
- (e) with any other necessary changes.

1,3 Reference to the Chief Executive in the Land Act 1994

The functions of the Chief Executive under the Land Act relating to the keeping of registers are earried out by the Registrar of Titles under delegation given under s. 393 of that Act.

Reference to the registrar of titles in the *Land Title Act 1994* and *Land Act 1994* and reference to the registrar of water allocations in the *Water Act 2000*

Refer to [0-8100] and [0-8200] and [0-8300].

Practice

General [12-2000]

It is not the responsibility of the Registrar to enquire into the nature of a writ of execution. Within Queensland, a writ of execution can be issued by the following:

- High Court of Australia
- Federal Court of Australia
- Federal Circuit Court of Australia
- Supreme Court of Queensland
- District Court
- Magistrates Court
- Registrar of the State Penalties Enforcement Registry (SPER)

• Family Court of Australia.

The above list is not necessarily exhaustive.

An interstate judgment may be enforced in Queensland by registration of the interstate judgment in the relevant Queensland court, whereupon a writ of execution is issued by the relevant State court in Queensland. Interstate judgments are registered and enforced under the provisions of the Service and Execution of Process Act 1992 (Cth).

In Queensland judgments obtained in foreign courts to which the *Foreign Judgments Act 1991* (Cth) applies may be registered in the Supreme Court.

Upon registration, the foreign judgment has the same force and effect as if it were a judgment of the Supreme Court of Queensland.

A money judgment may be enforced by the same means of execution as is available under the law of the place of registration.

A writ of execution issued on a judgment against an enforcement debtor in their own right cannot be entered against land or any interest which is held in a representative capacity or vice versa.

Currency of the Writ of Execution

[12-2010]

Court Issued Writ of Execution

A writ of execution issued by a court is valid for a period of 12 months from the date of issue (s. 820 of the Uniform Civil Procedure Rules 1999). However, a writ of execution may state that it ends at an earlier time (s. 92 of the *Supreme Court of Queensland Act 1991*). The date of issue of the document will be shown on the face of the writ of execution, regardless of the court which has issued the document. The writ of execution may be extended for a further period of 12 months by order of the court and normally that extension is endorsed upon the face of the writ of execution.

The Registrar must not register a writ of execution if it has been lodged more than 12 months after it was issued by the court and has not been further extended by order of that court.

Writ of Execution issued by Registrar of the State Penalties Enforcement Registry

A writ of execution issued by the Registrar of the State Penalties Enforcement Registry (SPER) is current for up to six months from the date of issue as stated on the writ of execution.

The Registrar of SPER may renew the writ of execution for a period of not more than six months at any one time before the writ of execution ends. However to bind the register a new Form 12 together with a copy (see ¶[60-1030]) of the renewed writ of execution must be lodged.

A writ of execution issued by the Registrar of the State Penalties Enforcement Registry may not be extended.

General Request to Record Extension of a Writ of Execution

[12-2020]

In seeking to record an extension of a writ of execution, the following matters must be attended to:

- a Form 14 General Request must be lodged;
- no fee is payable in respect of the lodgement of the Form 14;

- all items on the Form 14 must be appropriately completed;
- the affected lot or interest in the lot, or the lease or sublease under the *Land Act* 1994 must be identical to that which is contained in the writ of execution;
- a copy of the court issued order, (see ¶60-1030]) extending the binding time for the writ of execution to comply with s. 117(b) of the *Land Title Act 1994* or s. 387(b) of the *Land Act 1994* must be deposited with the Form 14; and
- the writ of execution must not have been cancelled.

If a writ of execution has been cancelled and a Form 14 – General Request to record extension of the writ of execution is subsequently lodged, it cannot be registered. The appropriate documentation is another Form 12 –Request to Register the Writ of Execution with copies of the:

- original writ of execution; and
- court issued order extending the time.

Effect of the Writ of Execution

[12-2025]

A registered writ of execution binds the interest of the enforcement debtor as regards purchasers, mortgagees, lessees and creditors from him/her for a period of six months from the date of lodgement or such extended time that is allowed by the court and notified to the Registrar. This allows the authorised court officer (generally the Bailiff or Sheriff) to auction the lot, a lease or sublease under the *Land Act 1994* or other interest and to execute a transfer to the purchaser. Any dealing other than those by purchasers, mortgagees, lessees and creditors lodged after the writ of execution and during the initial or extended binding period may be registered.

Any prior unregistered dealings are not affected by the lodgement of a writ of execution.

On registration of a transfer executed by the Bailiff or Sheriff, the transferee becomes the registered owner of the lot, or a lessee of a lease or sublessee of a sublease under the *Land Act 1994*, only subject to registered interests (s. 120(2)(a) of the *Land Title Act 1994* or s. 325(1)(b) of the Land Act), and also for a lot, any equitable mortgages notified by caveat lodged before registration of the writ of execution (s. 120(2)(b) of the Land Title Act. ^{1,2}Note: this provision is only capable of application to equitable mortgages notified by non-lapsing caveats lodged under s. 30A of the *Real Property Act 1877*.)

If a lot or a lease or sublease under the Land Act is sold by an authorised court officer under a registered writ of execution, the authorised officer is empowered to execute a Form 1 – Transfer to the purchaser under the seal of the court. Officers who affix the seal of the court must show their official designation or position adjacent to their signature.

^{1,2}If the land is subdivided after the issue of the writ of execution, but the plan is lodged prior to the writ of execution, a declaration identifying the new lots (excluding road and public use land) as being the same land as that referred to in the writ of execution is required.

¶[12-2030] deleted

Request to Register Writ of Execution

[12-2040]

To register a writ of execution, a Form 12 – Request to Register Writ of Execution or Warrant of Execution needs to be completed and lodged, together with a copy (see \$\pi 60-1030\$]) of the

court issued writ of execution. If the writ of execution (other than that issued by the Registrar of State Penalties Enforcement Register (SPER)) has been previously deposited for registration is still within its 12 month currency, it may be exhibited as evidence for the lodgement of a further writ of execution.

Separate writs of execution under different writs may be registered against a lot.

Where an enforcement debtor under a writ of execution issued by SPER has incurred multiple fines for different offences the Registrar of SPER may issue multiple writs of execution. In such instances, it is acceptable for multiple writs of execution to be lodged with one Form 12.

The following items must be attended to in the registration of a writ of execution:

- all items on the Form 12 must be appropriately completed;
- the lodgement fee must be paid;
- a copy of the court issued writ of execution (or copy issued by the Registrar of SPER), must be deposited (see ¶60-1030]) with the writ of execution;
- the lot, lease or sublease under the *Land Act 1994* or other interest described in the Form 12 must be in the name of the enforcement debtor shown in the writ of execution.

Removal of Writ of Execution

General [12-2050]

Writs of execution expire; they do not lapse in the same manner as caveats.

A writ of execution issued from a court may be removed from the register by:

- lodging a Form 14 Request to Record Discharge or Satisfaction of a Writ of Execution at any time after payment of the debt in full;
- lodging a Form 14 Request to Cancel a Writ of Execution for a writ of execution which has expired and has not been put into force and effect;
- withdrawing an unregistered writ of execution by letter from the enforcement creditor or their solicitor.

For further information see part 14 – General Request, esp. ¶14-2125].

¶[12-2060] to ¶[12-2090] deleted

Withdrawal of Unregistered Writ of Execution

[12-2100]

An unregistered writ of execution may be withdrawn by a letter from the enforcement creditor or their solicitor to the Registrar (s. 159 of the *Land Title Act 1994* or s. 308 of the *Land Act 1994*).

Rejection [12-2110]

If a writ of execution is requisitioned pursuant to s. 156(1) of the *Land Title Act 1994* or s. 305(1) of the *Land Act 1994* and the requisition is not complied with within the specified period, the writ of execution may be rejected (s. 157(1) of the Land Title Act or s. 306(1) of the Land Act). Generally, a notice of intention to reject is given by the Registrar allowing seven

days for the lodger to respond prior to rejection. However, the failure to give a seven-day courtesy notice does not give the enforcement creditor protection against rejection.

Overriding a Writ of Execution

[12-2120]

The following will be operative, notwithstanding the lodgement of a writ of execution:

- ¹A sale of a lot, or a sale of a lease or sublease under the *Land Act 1994*, or an application by a local government, under Chapter 4 Part 12 Division 3 of the Local Government Regulation 2012 overrides a writ of execution.
- 1. A resumption of land or a lease under the Land Act pursuant to s. 12(5) of the *Acquisition of Land Act 1967* by the State, a local government, or authorised constructing authority overrides a writ of execution.
- ²A caveat with a notice of action prevents registration of a transfer under a writ of execution.
- Actions taken under statutory charges by the Commonwealth or State e.g. land tax charge may take precedence over a writ of execution.
- A transfer by mortgagee exercising power of sale, executed on or after 7 June 2001, overrides a writ of execution, provided the mortgage under which the power is exercised was registered prior to the registration of the writ of execution.
- 1,3A transfer of a lease under the Land Act sold by the Chief Executive pursuant to Chapter 5, Part 4, Division 3A, Subdivision 4 of the Land Act overrides a writ of execution.

Transfer under a Writ of Execution

[12-2130]

See part 1, esp. $\P[1-2530]$ and $\P[1-2540]$.

Forms

General Guide to Completion of Forms

[12-4000]

For general requirements for completion of forms see part 59 – Forms.

QUEENSLAND TITLES REGISTRY

REQUEST TO REGISTER WRIT/ WARRANT OF EXECUTION

FORM 12 Version 4

Land Title Act 1994, Land Act 1994 and Water Act 2000

Page 1 of 1

Dealing Number



OFFICE USE ONLY

Collection of information from this form is authorised by legislation and is used to maintain publicly searchable records. For more information see the Department's website.

Lodger (Name, address, E-mail & phone number) ACE LEGAL SERVICES 89 EDWARD STREET BRISBANE QLD 4000 info@acelegalservices.com.au (07) 3227 9947

Lodger Code 858

Title Reference

10946033

1.	Lot on Plan Description	
	LOT 77 ON RP94912	

2. Registered Proprietor/Lessee

LEONARD LLEWELLYN JONES

3. Interest being bound or affected

FEE SIMPLE

Applicant

SMITH AND SMITH PTY LTD A.C.N. 123 123 123

5. **Particulars of Writ/Warrant**

Writ/Warrant of Execution No. 106

of 2007

Court - MAGISTRATES COURT, BRISBANE

Enforcement Debtor - LEONARD LLEWELLYN JONES

Request 6.

- The applicant makes this application as the enforcement creditor. a)
- The Writ/Warrant has not been wholly satisfied. An office copy of the Writ/Warrant is attached. b)
- c) The registered Owner/Lessee of the interest is identical with the enforcement debtor in the Writ/Warrant.
- It is requested that the particulars of the Writ/Warrant be registered. d)

Witnessing officer must be aware of his/her obligations under section 162 of the Land Title Act 1994

			John David Smith
	full name		Director/Secretary
	qualification	6/12/2007	
Witnessing Officer		Execution Date	Applicant's Signature

(Witnessing officer must be in accordance with Schedule 1 of Land Title Act 1994 e.g. Legal Practitioner, JP, C Dec)

Note: A Solicitor cannot execute on behalf of an applicant

Guide to Completion of Form 12

Item 1 [12-4010]

^{1,2}Freehold Description

The description of the relevant lot/s should always read 'Lot [no.] on [plan reference]'. Plan references must contain the appropriate prefix (e.g. 'SP' for a survey plan, 'RP' for a registered plan, 'BUP' for a building units plan, 'GTP' for a group titles plan or the relevant letters for crown plans). The area of the lot/s is not shown.

e.g. Lot on Plan Description Title reference

Lot 27 on RP 204939 11223078

^{2,3}Water Allocation Description

A water allocation should be identified as 'Water Allocation', 'Allocation' or 'WA'. A water allocation has no reference to County or Parish, hence these fields are not completed. All plans referring to water allocations are administrative plans. Administrative plan is abbreviated to AP as the prefix of the plan identifier.

e.g.	Lot on Plan Description	Title reference
	WA 27 on AP 7900	46012345

^{1,3}State Tenure Description

The description of the relevant State tenure should always read 'Lot [no.] on [plan reference]'. Plan references must contain the appropriate prefix (e.g. 'CP' for crown plans).

e.g.	Lot on Plan Description	Title reference
	Lot 27 on CP LIV1234	40567123

Item 2 [12-4020]

Insert the full name of the registered proprietor/lessee/sublessee. If the title for the lot, lease or sublease under the *Land Act 1994* or other interest is in the name of more than one registered proprietor or lessee or sublessee under the Land Act, but the writ was issued against only one of them, then only the name of the registered proprietor or lessee or sublessee under the Land Act against whom the writ of execution was issued should be shown. If there is a discrepancy between the name on the writ of execution and the name on the title, identification should be provided in Item 6(c).

Item 3 [12-4030]

Insert 'Fee simple', type of State tenure e.g. State lease, 'Water Allocation' or 'Lease No. [number]'.

Item 4 [12-4040]

Insert the name of the enforcement creditor as shown in the writ of execution.

Item 5 [12-4050]

Insert the relevant particulars from the writ of execution:

1. Writ/Warrant of Execution No.

Insert either the Court File Number or the handwritten Warrant Number (only if present) recorded on the Warrant (refer to the Queensland Enforcement Warrant example below).

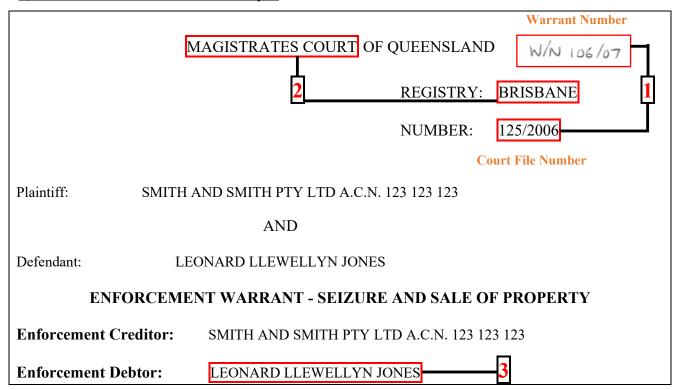
2. Court

Insert the Court issuing the Enforcement Warrant (and registry if relevant).

3. Enforcement Debtor

Insert the name of the Enforcement Debtor.

Queensland Enforcement Warrant Example:



Item 6 [12-4060]

Where the enforcement creditor is a natural person the request must be made by the enforcement creditor personally and Item 6(a) must be completed as follows 'The applicant makes this application as the Enforcement Creditor'. The signature of the enforcement creditor must be witnessed by a qualified person.

Where the Enforcement Creditor is an entity (other than a natural person) that has the capacity to hold an interest (e.g. a corporation):

- if the execution is made by the Enforcement Creditor in its own name, Item 6(a) must state 'The applicant makes this application as the Enforcement Creditor'. The execution must be by the corporation in a manner permitted by law (e.g. affixing of the seal of the corporation or stating its name and Australian Company Number and showing the designations of the signatories).
- if the execution is made by an authorised officer of the Enforcement Creditor corporation, Item 6(a) must state 'The applicant makes this application as an authorised officer of the Enforcement Creditor'. The officer's title/position within the corporation must be shown in the execution. The execution must be witnessed by a qualified person.

Where the Enforcement Creditor named on the Enforcement Warrant is an entity that does not have the capacity to hold an interest (e.g. a firm, a business or a trading name), Item 6(a) must state 'The applicant makes this application as an authorised officer of the Enforcement Creditor'. The execution must be by an authorised officer of the Enforcement Creditor and show the officer's title/position within the firm for example 'Partner' or 'Authorised officer'. The execution must be witnessed by a qualified person.

Duty [12-4070]

There is no duty payable on a Form 12 – Request to register writ of execution.

¶[12-6000] deleted

Case Law

Hoy and Anor v AAA Home Loans Pty Ltd and Others [1985] VR 281 [12-7000]

In this case, it was held that successive copies of a writ of execution may be served on the Registrar. These copies have the effect of giving priority for the binding period (under the *Land Title Act 1994*, six months) after the service of such writ of execution. However, the lodgement of a successive writ of execution is not effective against instruments lodged in the binding period (under the Land Title Act, six months).

¶[12-7010] to [12-7040] deleted

Fees [12-8000]

Fees payable to the <u>registry Titles Registry</u> are subject to an annual review. Refer to the Titles Fee Calculator available online or see <u>the current:[60-8000]</u>.

- 1,2 Land Title Regulation;
- 1,3 Land Regulation; and
- 2,3 Water Regulation.

Cross References and Further Reading

[12-9000]

Part 1 – Transfer, esp. ¶[1-2530] to ¶[1-2540]

Cairns, C, *Australian Civil Procedure*, 3rd edn, Law Book Company Limited, 1992, esp. Chapter 19

Ryan Weld & Lee, *Queensland Supreme Court Practice*, Volume 1, Butterworths (loose-leaf service)

Wiley, *District Court Practice and Procedure*, Butterworths (loose-leaf service)

Tronc & Gribbin, Civil Procedure Magistrates Court Queensland, Law Book Company Limited (loose-leaf service)

Robertson, Australian High Court and Federal Court Practice, CCH Australia Limited (loose-leaf service)

Judiciary Act 1903 (Cth)

Rules of the Federal Court of Australia (Cth)

Uniform Civil Procedure Rules 1999

Notes in text [12-9050]

Note¹ – This numbered section, paragraph or statement does not apply to water allocations.

Note² – This numbered section, paragraph or statement does not apply to State land.

Note³ – This numbered section, paragraph or statement does not apply to freehold land.

Part 13 – Amendment of Lease, Easement, Mortgage, Covenant, Profit a prendre, Building Management Statement or Carbon Abatement Interest

Table of Contents

General Law	[13-0000]
Amendment of Lease	
¹Amendment of Easement	[13-0020]
Amendment of Mortgage	[13-0030]
¹ Amendment of Covenant	[13-0041]
¹ Amendment of Profit a Prendre	[13-0050]
¹ Amendment of Building Management Statement	[13-0060]
¹ Amendment of Carbon Abatement Interest	
Legislation	
²³ Application of the <i>Land Title Act 1994</i> to the <i>Water Act 2000</i>	[
Reference to the registrar of titles in the Land Title Act 1994 and Land Act 1994 and reference to the	
registrar of water allocations in the Water Act 2000	
^{1,3} Reference to the Chief Executive in the Land Act 1994	
Practice	
Amendment of Lease	[13-2000]
¹Amendment of Easement	[13-2035]
Amendment of Mortgage	[13-2055]
¹ Amendment of Covenant	[13-2110]
¹ Amendment of Profit a Prendre	[13-2130]
¹ Amendment of a Building Management Statement	[13-2150]
¹ Amendment of Carbon Abatement Interest	[13-2160]
Forms	
General Guide to Completion of Forms	[13-4000]
Guide to Completion of Form 13	
Item 1	[13-4010]
Item 2	
Item 3	[13-4030]
Item 4	[13-4040]
Item 5	[13-4050]
Item 6	[13-4055]
Case Law	[13-7000]
Fees	[13-8000]
Cross References and Further Reading	[13-9000]
Notes in text	[13-9050]

Part 13 – Amendment of Lease, Easement, Mortgage, Covenant, Profit a prendre, Building Management Statement or Carbon Abatement Interest

General Law [13-0000]

Under the provisions of the *Land Title Act 1994* and the *Land Act 1994*, amendments to registered leases, easements, covenants, mortgages, profits a prendre and Building Management Statements may be registered. Form 13 is the appropriate form in each case. A Form 20 – Schedule setting out the amendment may be attached to the Form 13.

Amendment of Lease

[13-0010]

Unless otherwise stated in this numbered section, a reference to a lease means a lease or sublease of freehold land or a water allocation, or a sublease or trustee lease under the *Land Act* 1994.

Section 67 of the *Land Title Act 1994* and ss. 57A and 336 of the Land Act provide that a registered lease may be amended by registering an amendment of lease. However, the amendment must not:

For a lease or sublease of freehold land or a water allocation:

- increase or decrease the area leased; or
- add or remove a party to the lease; or
- be lodged after the lease's term has ended.

For a sublease or trustee lease under the *Land Act* 1994:

- increase or decrease the area leased or
- add or remove a party to the lease; or
- increase the term of the lease; or
- be lodged after the sublease's term has ended.

²Section 67(5) of the Land Title Act provides that the procedure for amendment set out in s. 67 of the Land Title Act is in addition to any other rights, provided that they are not inconsistent with the Act.

¹Amendment of Easement

[13-0020]

Section 91 of the *Land Title Act* 1994 and s. 370 of the *Land Act* 1994 provide that a registered easement (other than a high-density development easement under Part 6 Division 4AA of the Land Title Act) may be amended by registering an amendment of easement. However, the amendment must not:

- change the location of the easement; or
- increase or decrease the area of land affected by the easement; or

• change a party to the easement.

The Land Title Act and the Land Act specifically provide that s. 181 of the *Property Law Act 1974* applies to registered easements (s. 92 of the Land Title Act and s. 373 of the Land Act). Section 181 of the Property Law Act allows a person interested in the land to apply to the Supreme Court for an order that an easement be modified or wholly or partially extinguished. The court may, amongst other things:

- direct that a survey of the land be conducted and a plan of survey be prepared;
- order any person to execute any instrument or document to give effect to the order; and
- order the deposit of any other documentation to give effect to the order. (see [14-2430]).

Amendment of Mortgage

[13-0030]

Section 76 of the *Land Title Act 1994* and s. 343 of the *Land Act 1994* provide that a registered mortgage may be amended by registering an amendment of mortgage. However, the amendment must not:

For a mortgage of freehold land or a water allocation:

- increase or decrease the area of land or the number of water allocations charged by the mortgage; or
- add or remove a party to the mortgage.

For a mortgage of a lease or sublease under the Land Act:

add or remove a party to the mortgage

_¶[13-0040] deleted

¹Amendment of Covenant

[13-0041]

Section 97C of the *Land Title Act 1994* and s. 373C of the *Land Act 1994* provide that a registered covenant may be amended by registering an amendment of covenant. However the amendment must not:

- increase or decrease the area of land which is the subject of the covenant; or
- add or remove a party to the covenant.

¹Amendment of Profit a Prendre

[13-0050]

Section 97K of the *Land Title Act 1994* and s. 373N of the *Land Act 1994* provide that a profit a prendre may be amended by registering an amendment of a profit a prendre. However, the amendment must not:

- increase or decrease the area of land which is the subject of the profit a prendre; or
- add or remove a party to the profit a prendre.

¹Amendment of Building Management Statement

[13-0060]

Section 54E of the *Land Title Act 1994* and s. 294F of the *Land Act 1994* provide for the registration of an amendment of building management statement. However the amendment must not:

• change the lots to which the statement applies.

¹Amendment of Carbon Abatement Interest

[13-0070]

Section 97S of the *Land Title Act 1994* and s. 373X of the *Land Act 1994* provide that a carbon abatement interest may be amended by registering an amendment of a carbon abatement interest. However, the amendment must not:

- increase or decrease the area of land which is the subject of the carbon abatement interest; or
- add or remove a party to the carbon abatement interest.

Legislation [13-1000]

^{2,3}Application of the Land Title Act 1994 to the Water Act 2000

<u>Under the provisions of the Water Act, an interest or dealing may be registered in a way mentioned in the Land Title Act, subject to some exceptions.</u>

A relevant interest or dealing may be registered in a way mentioned in the Land Title Act:

- (a) as if a reference to the freehold land register is a reference to the water allocations register; and
- (b) as if a reference to freehold land or land is a reference to a water allocation; and
- (c) as if a reference to a lot is a reference to a water allocation; and
- (d) with any other necessary changes.

²Application of the Land Title Act 1994 to the Water Act 2000

Under the provisions of the Water Act, the Land Title Act applies to the registration of an interest or dealings for a water allocation on the water allocations register subject to some exceptions.

A relevant interest or dealing may be registered in a way mentioned in the Land Title Act and the Registrar of Water Allocations may exercise a power or perform an obligation of the Registrar of Titles under the Land Title Act:

- (a) as if a reference to the Registrar of Titles were a reference to the Registrar of Water Allocations and
- (b) as if a reference to the freehold land register were a reference to the water allocations register; and
- (c) as if a reference to freehold land or land were a reference to a water allocation; and
- (d) as if a reference to a lot were a reference to a water allocation; and

(e) with any other necessary changes.

1,3 Reference to the Chief Executive in the Land Act 1994

The functions of the Chief Executive under the Land Act relating to the keeping of registers are carried out by the Registrar of Titles under delegation given under s. 393 of that Act.

Reference to the registrar of titles in the Land Title Act 1994 and Land Act 1994 and reference to the registrar of water allocations in the Water Act 2000

Refer to [0-8100] and [0-8200] and [0-8300].

Practice

Amendment of Lease

[13-2000]

Unless otherwise stated in this numbered section, a reference to a lease means a lease or sublease of freehold land or a water allocation, or a sublease or trustee lease under the *Land Act* 1994.

A registered lease may be amended by registering a Form 13 – Amendment of Lease. However, the amendment **cannot:**

For a lease or sublease of freehold land or a water allocation:

- (a) increase or decrease the area leased; or
- (b) add or remove a party to the lease; or
- (c) be lodged after the lease's term has ended

For a sublease or trustee lease under the Land Act 1994:

- increase or decrease the area leased or
- add or remove a party to the lease; or
- increase the term of the lease; or
- be lodged after the lease's term has ended.

The covenants to be amended must be included on a Form 20 – Schedule. The covenants may be amended by deleting a particular clause, amending a particular clause or inserting a new clause. The Form 20 – Schedule need only refer to the particular clause(s) to be deleted, amended or inserted for the purpose of the amendment.

If a lease is to be amended in any of the ways above, then it will be necessary to surrender the existing lease and to enter into a new lease (see part 8 – Surrender of Lease).

A lease may be amended more than once.

^{1,3}Before an amendment of a trustee lease or a sublease under the Land Act is registered, the amendment must be endorsed with, as appropriate, either the Minister's approval under

s. 57A(1) or s. 332 of the Land Act, or the Minister's general authority to amend under s. 333 of the Land Act.

^{1,3}However, the Minister's approval is not required if the trustee lease is:

- a trustee lease (construction); or
- a construction trustee sublease; or
- a trustee lease (State or statutory body); or
- a sublease of a trustee lease (State or statutory body) (s. 57A(2) of the Land Act).

An amendment of a freehold lease, a lease of a water allocation or a sublease under the Land Act executed after the registration of a mortgage is not valid against the mortgagee unless the mortgagee consents to the amendment before it is registered (s. 66 of the *Land Title Act 1994* and s. 338 of the Land Act). The Registrar will register the amendment of lease even if the lot or interest is mortgaged and the consent of the mortgagee is not included. However, registration will not give validity to the amended lease against the mortgagee as a matter of law.

It is in the lessee's interest to obtain the consent of any mortgagee of the fee simple, a sublease under the *Land Act* 1994 or a water allocation to an amendment of lease (s. 66 of the Land Title Act and s. 338 of the Land Act); however it is not a prerequisite for registration.

An amendment of lease does not require the consents of any sublessees in order to be registered, even if the covenants in the (head) lease are being amended.

²An amendment may increase or decrease the term of the lease. However, an amendment to increase the term must be lodged during the term of the lease as defined in s. 67(3) of the Land Title Act. An amendment to extend the second or subsequent option period can only be registered if the preceding option period is the subject of a registered amendment.

²An amendment of lease can create, cancel, extend or shorten a period of a further term available under an option.

An amendment of lease **cannot** amend the commencement date of a lease that has commenced.

If the amendment of lease decreases the term, it must be for a term which is longer than the term, including those available under options, of any sublease of the lease. ²Conversely, any increase in the term, including those available under options in a sublease must not exceed the term of the head-lease. **Note:** Only the initial term and first unexercised option period of the lease are recorded on the relevant title.

²If the amendment extends the term and the lessor is a trustee, the new term, including further terms available under options, should not exceed 21 years (s. 32(1)(e) of the *Trusts Act 1973*) unless the trust deed authorises leases for a greater term.

^{1,2}If a lease is over part of the land and the term is extended, the approval of the local government is required if the new term, including further terms available under options, is for a period of over ten years (s. 65(3A) of the Land Title Act and s. 6 (Schedule 2) of the *Planning Act 2016* – reconfiguring a lot).

²Given the nature of a lease the Registrar will not enquire whether all titles subject to the lease are included in the Form 13 – Amendment of Lease.

Refer to the following table for duty requirements. The table has been compiled in consultation with the Office of State Revenue (OSR).

Amendment of Lease	
Any Form 13 that:	Duty notation required
Increases the term (where the amendment of the lease term commenced <i>prior to 1 January 2006</i>)	Yes
* Increases the term (where the amendment of the lease term commenced <i>on or after 1 January 2006</i>)	No
Increases the rental (where the amendment of the lease rental commenced <i>prior to 1 January 2006</i>)	Yes
* Increases the rental (where the amendment of the lease rental commenced <i>on or after 1 January</i> 2006)	No
Amends the covenants only	No

^{*} **Note** – From 1 January 2006 lease duty was abolished by the *Revenue Legislation Amendment Act 2005*.

Lodgement fees are payable.

For further information see part 7 – Lease.

¶[13-2010] to [13-2030] deleted

¹Amendment of Easement

[13-2035]

A registered easement (other than a high-density development easement under Part 6 Division 4AA of the *Land Title Act 1994*) may be amended by registering an amendment of the easement in Form 13 (s. 91(1) of the Land Title Act and s. 370(1) of the *Land Act 1994*). However, the amendment must not:

- (a) change the location of the easement; or
- (b) increase or decrease the area of land affected by the easement; or
- (c) change a party to the easement.

An amendment may replace, delete and/or insert provisions to the easement. If the covenants are inserted or replaced they should be included on a Form 20 – Schedule. The Form 20 need only refer to the particular clause(s) to be deleted, amended or inserted for the purpose of the amendment.

Due to the nature of an easement, all titles subject to an easement must be included in the Form 13 – Amendment of Easement.

For duty requirements refer to the following table, which has been completed in consultation with the Office of State Revenue.

Easements		
Any Form 13 that:	Duty notation required	
Increases or provides for additional consideration	Yes	
Amends the purpose	No	
Amends the covenants	No	

Lodgement fees are payable (see ¶13-8000]).

¶[13-2040] to [13-2050] deleted

Amendment of Mortgage

[13-2055]

A registered mortgage may be amended by registering an amendment of the mortgage in Form 13 (s. 76 of the *Land Title Act 1994* and s. 343 of the *Land Act 1994*). However, the amendment must not:

For a mortgage of freehold land or a water allocation:

- (a) increase or decrease the area or the number of water allocations charged by the mortgage; or
- (b) add or remove a party to the mortgage.

For a mortgage of a lease or sublease under the Land Act:

add or remove a party to the mortgage.

The covenants to be amended must be included on a Form 20 – Schedule. The covenants may be amended by deleting a particular clause, amending a particular clause or inserting a new clause. The Form 20 – Schedule need only refer to the particular clause(s) to be deleted, amended or inserted for the purpose of the amendment.

If the purpose of the amendment is a variation in accordance with s. 79 of the *Property Law Act 1974*, usually prepared prior to the commencement of the Land Title Act, the terms of the variation in the appropriate form under the Property Law Act should be deposited with a Form 13.

Given the nature of a mortgage, when an amendment of mortgage is lodged the Registrar will not enquire as to whether all the lots in the mortgage are included in the amendment.

A duty notation is not required. Lodgement fees are payable.

Section 11A of the Land Title Act and s. 288A of the Land Act places an onus on **ALL** mortgagees to adopt appropriate *due diligence* practices prior to lodging for registration any amendment of mortgage. The provisions under s. 11A of the Land Title Act and s. 288A of the Land Act apply to **ALL** amendments of mortgage lodged for registration in Queensland, whether or not the mortgagee has other business relationship with the mortgagor. For more information see ¶2-2005].

¶[13-2060] to ¶[13-2100] deleted

¹Amendment of Covenant

[13-2110]

A registered covenant may be amended by registering an amendment of the covenant provided the amendment is validly executed by all parties to the covenant (i.e. the current registered owner or lessee and the State, a statutory body representing the State or a local government). If non-freehold land is involved, written approval of the amendment by the Minister chief executive is required.

An amendment of covenant must not:

- (a) increase or decrease the area of land which is the subject of the covenant; or
- (b) add or remove a party to the covenant.

Due to the nature of a covenant an amendment of covenant must include all of the titles to which the covenant relates.

A duty notation is not required. Lodgement fees are payable.

¹Amendment of Profit a Prendre

[13-2130]

An amendment of profit a prendre must not:

- (a) increase or decrease the area of land which is the subject of the profit a prendre; or
- (b) add or remove a party to the profit a prendre.

Given the nature of a profit a prendre the Registrar will not enquire whether all titles subject to the profit a prendre are included in the Form 13 – Amendment of Profit a Prendre.

For duty requirements refer to the following table, which has been completed in consultation with the Office of State Revenue.

Profit a prendre		
Any Form 13 that:	Duty notation required	
Increases or provides for additional consideration	Yes	
Amends the covenants	No	

Lodgement fees are payable.

¶[13-2140] deleted

¹Amendment of a Building Management Statement

[13-2150]

A Form 13 that amends a building management statement (BMS) must:

- (a) include in Item 2 of the form all lots (and common property if applicable) affected by the BMS; and
- (b) be signed by:
 - the registered owners or lessees under the *Land Act 1994* of all lots to which it applies; or
 - 2the body corporate where lots affected by the BMS form part of a community titles scheme. A certified copy of the resolution agreeing to the amendment of the BMS must be deposited with the amendment; or
 - both of the abovementioned, if relevant.

Lots may not be added to or removed from a building management statement by an amendment.

A duty notation is not required. Lodgement fees are payable.

¹Amendment of Carbon Abatement Interest

[13-2160]

A registered carbon abatement interest may be amended by registering a Form 13 – Amendment of Carbon Abatement Interest provided the amendment is validly executed by all parties to the carbon abatement interest.

If non-freehold land is involved, the Minister administering the Act must consent to the amendment on a Form 18—General Consent. Alternatively, if the State is a party to the

Amendment of the Carbon Abatement Interest (i.e. a grantor), the consent on a Form 18 is not required.

An amendment of carbon abatement interest must not:

- (a) increase or decrease the area of land which is the subject of the carbon abatement interest; or
- (b) add or remove a party to the carbon abatement interest.

Given the nature of a carbon abatement interest, when an amendment of a carbon abatement interest is lodged the Registrar will not enquire as to whether all the lots in the carbon abatement interest are included in the Form 13 – Amendment of Carbon Abatement Interest.

For duty requirements refer to the following table, which has been completed in consultation with the Office of State Revenue.

Carbon Abatement Interest		
Any Form 13 that:	Duty notation required	
Increases or provides for additional consideration	Yes	
Amends the carbon abatement interest	No	

Lodgement fees are payable.

Forms

General Guide to Completion of Forms

[13-4000]

For general requirements for completion of forms see part 59 – Forms.

QUEENSLAND TITLES REGISTRY

AMENDMENT

Land Title Act 1994, Land Act 1994 and Water Act 2000

Duty Imprint

FORM 13 Version 7 Page 1 of 2



Dealing Number

OFFICE USE ONLY

Privacy Statement

Collection of information from this form is authorised by legislation and is used to maintain publicly searchable records. For more information see the Department's website.

Print one-sided only

		•			
1.	Type/Dealing No of Instrument	:/Document being amended	Lodger (Name, address, E-mail 8	& phone number)	Lodger Code
	Type of Instrument/Document	EASEMENT	D A McCALLUM		
			1 OCEAN DRIVE		
	Dealing Number	700004070	SURFERS PARADISE QLD	4217	
			(07) 5202 1495		
2.	Lot on Plan Description			Title Referen	се
	LOT BURDENED			11462065	
	LOT BURDENED			12356047	

3. Grantor/Mortgagor/Lessor/Covenantor

ANDREW DOUGLAS BARTON

4. Grantee/Mortgagee/Lessee/Covenantee

DOUGLAS ANGUS McCALLUM

- 5. Amendment of Lease Details (Both parts (a) AND (b) must be completed. Do not complete if amending covenants only)
 - (a) Expiry date (DD/MM/YYYY):

of Land Title Act 1994 eg Legal Practitioner, JP,C Dec)

AND/OR

Event (if applicable):

(b) Option/s#:

Insert NIL if no option or insert option period (e.g. 2 years or 2 x 3 years)

6. Request/Execution

The parties identified in items 3 and 4 agree that the instrument/document in item 1 is amended in accordance with:*item 5; *item 5 and attached schedule; *attached schedule.

Witnessing officer must be aware of his/her obligations under section 162 of the Land Title Act 1994

A D Lein		
signature		
ARNOLD DOUGLAS LEIN		
full name		
JUSTICE OF THE PEACE (C.DEC) #27345		A D Barton
qualification	n 11/11/2007	
Witnessing Officer	Execution Date	Grantor's/Mortgagor's/Lessor's/
(Witnessing officer must be in accordance with Schedule 1 of Land Title Act 1994 eg Legal Practitioner JP, C Dec)		Covenantor's Signature
P J Writ		
signature		
PETER JOHN WRIT		
full name		
SOLICITOR		D A McCallum
qualification	n 17/11/2007	
Witnessing Officer	Execution Date	Grantee's/Mortgagee's/Lessee's/
(Witnessing officer must be in accordance with Schedule 1		Covenantee's Signature

^{*} rule through or delete if not applicable

QUEENSLAND TITLES REGISTRY Land Title Act 1994, Land Act 1994 and Water Act 2000

SCHEDULE

Form 20 Version 2 Page 2 of 2

Title Reference [11462065]

(Changes to clauses of the easement to be set out here)



AMENDMENT

Land Title Act 1994, Land Act 1994 and Water Act 2000

Duty Imprint

I Thomas Director

FORM 13 Version 7 Page 1 of 2

Dealing Number

QUEENSLAND TITLES REGISTRY

OFFICE USE ONLY

Privacy Statement

Collection of information from this form is authorised by legislation and is used to maintain publicly searchable records. For more information see the Department's website.

Print one-sided only

1.	Type/Dealing No of Instrument/Document being amended		Lodger (Name, address, E-mail & phone number) Lod SACHS & CO Cod	
	Type of Instrument/Document	LEASE	. SOLICITORS.	102
	Dealing Number	601447298	5 ALBERT STREET . BRISBANE QLD 4000 mail@sachs.com.au (07) 3227 4149	
2.	Lot on Plan Description			Title Reference
	LOT 42 ON RP99332			13131166
3.	Grantor/Mortgagor/Lessor/Cov	venantor		
	SUBURBAN SHOPPING CO PT	Y LTD ACN 685 742 321		
4.	Grantee/Mortgagee/Lessee/Co	venantee		_
	PARKER JAMES SCHRIVNER	and AQUILLA NEIL SCHRIV	IER	
	Amendment of Lease Details (Both parts (a) AND (b) must be	completed. Do not complete	e if amending covenants only
	(a) Expiry date (DD/MM/YYYY):	31/12/2013 AND/OR <u>E</u>	vent (if applicable): ON T LESS	
	(b) Option/s#: NIL			
	# Insert NIL if no option or insert option p	period (e.g. 2 years or 2 x 3 years)		

6. Request/Execution

The parties identified in items 3 and 4 agree that the instrument/document in item 1 is amended in accordance with:-*item 5; *item 5 and attached schedule; *attached schedule.

of Land Title Act 1994 eg Legal Practitioner, JP,C Dec)

Witnessing officer must be aware of his/her obligations under section 162 of the Land Title Act 1994

signaturefull name		JOHN PETER THOMAS P Dean, Secretary PAUL IAN DEAN	
qualification Witnessing Officer (Witnessing officer must be in accordance with Schedule 1 of Land Title Act 1994 eg Legal Practitioner JP, C Dec)	4/9/2007 Execution Date	Grantor's/Mortgagor's/Lessor's/ Covenantor's Signature	
E E Shield			
EGERTON ELI SHIELDfull name		P J Schrivner	
JUSTICE OF THE PEACE (QUALIFIED) #39145qualification	5/9/2007	A N Schrivner	
Witnessing Officer (Witnessing officer must be in accordance with Schedule 1	Execution Date	Grantee's/Mortgagee's/Lessee's/ Covenantee's Signature	

^{*} rule through or delete if not applicable

SCHEDULE

Form 20 Version 2 Page 2 of 2

QUEENSLAND TITLES REGISTRY Land Title Act 1994, Land Act 1994 and Water Act 2000

Title Reference [13131166]

(Changes to clauses of the lease to be set out here)



Guide to Completion of Form 13

Item 1 [13-4010]

Insert the dealing number of the document being amended.

¶[13-4020] deleted

Item 2 [13-4021]

^{1,2}Freehold Description

The description of the relevant lot/s should always read "Lot [no.] on [plan reference]". Plan references must contain the appropriate prefix (eg "SP" for a survey plan, "RP" for a registered plan, "BUP" for a building units plan, "GTP" for a group titles plan or the relevant letters for crown plans).

e.g.	Lot on Plan Description	Title reference
	Lot 27 on RP 204939	11223078

For an amendment of an easement the descriptions of both the lot/s benefited and lot/s burdened must be shown.

^{2,3}Water Allocation Description

A water allocation should be identified as "Water Allocation", "Allocation" or "WA". A water allocation has no reference to County or Parish, hence these fields are not completed. All plans referring to water allocations are administrative plans. Administrative plan is abbreviated to AP as the prefix of the plan identifier.

e.g.	Lot on Plan Description	Title reference
	WA 27 on AP 7900	46012345

^{1,3}State Tenure Description

The description of the relevant State tenure should always read 'Lot [no.] on [plan reference]'. Plan references must contain the appropriate prefix (e.g. 'CP' for a crown plan).

e.g.	Lot on Plan Description	Title reference
	LOT 27 on CP LIV1234	40567123

Item 3 [13-4030]

Insert the full name of the grantor/mortgagor/lessor/covenantor.

Item 4 [13-4040]

Insert the full name of the grantee/mortgagee/lessee/covenantee.

Item 5 [13-4050]

This item is not to be completed for an amendment of a mortgage, easement, profit a prendre, building management statement, covenant or carbon abatement interest.

^{1, 2}This item is to be completed only where the term and/or the option of a lease is being amended.

Where only the terms and conditions (covenants) of a lease are being amended, this item is to be left blank.

Where Item 5 is to be completed <u>BOTH</u> parts (a) and (b) must be completed <u>in every instance</u>:

- For part (a) insert the date (in DD/MM/YYYY format) and/or event on which the lease term or amended lease term is to expire; and
- For part (b) insert the details of all option/s or if there are no options *NIL* must be inserted.

Where Item 5 is to be completed – if part (a) or (b) is not completed a requisition will issue for the completion of the relevant part.

Item 6 [13-4055]

Complete where indicated. The amendment document or a completed Form 20 that sets out the amendments must be attached.

Execute as required.

¶[13-4060] deleted

¶[13-4070] deleted

¶[13-6000] deleted

Case Law [13-7000]

Nil.

Fees [13-8000]

Fees payable to the <u>registries Titles Registry</u> are subject to an annual review. Refer to the Titles Fee Calculator available online or see <u>the current:[60-8000]</u>.

- 1,2 Land Title Regulation;
- 1,3 Land Regulation; and
- 2,3 Water Regulation.

Cross References and Further Reading

[13-9000]

Part 2 – Mortgage (National Mortgage Form)

Part 3 – Release of Mortgage

- Part 7 Lease
- Part 8 Surrender of Lease
- Part 9 Easement
- Part 10 Surrender of Easement
- Part 14 General Requests (Removal of Profit a prendre)
- Part 29 Profit a prendre
- Part 31 –Covenants
- Part 32 Building Management Statements
- Part 33 Release of Covenant/Profit a prendre
- Part 34 Extinguishment of Building Management Statement
- Part 36 Carbon Abatement Interest

Part 48 State Land

Queensland Conveyancing Law and Practice, CCH Australia Limited (loose-leaf service)

Property Law and Practice, Duncan and Vann, Law Book Company Limited (loose-leaf service)

Notes in text [13-9050]

- Note¹ This numbered section, paragraph or statement does not apply to water allocations.
- Note² This numbered section, paragraph or statement does not apply to State land.
- Note³ This numbered section, paragraph or statement does not apply to freehold land.

Part 14 - General Request

Table of Contents

General Law	[14-0000]
1,2Body Corporate and Community Management Requests	[14-0100]
^{1,2} Reservation of Name	[14-0110]
1,2Community Management Statement	[14-0120]
^{1,2} Change of address of Body Corporate	[14-0130]
Legislation	[14-1000]
^{2,3} Application of the Land Title Act 1994 to the Water Act 2000	
^{1,3} Reference to the Chief Executive in the Land Act 1994 Reference to the registrar of titles in the Land Title Act 1994 and Land Act 1994 and reference to the registrar of water allocations in the Water Act 2000	!
Practice	
	[14 2000]
Request to Record Correction or Change of Name	-
Corporation	
Documents to be Deposited When Requesting Change or Correction of Name	
Incorporated Association	
·	[14-2030]
Transition from an Incorporated Association to a Company Registered under the Corporations Act 2001 (Cth)	[14-2035]
Request to Remove Expired Lease from Title	-
Request to Register Merger of Interest	
² Merger of Mortgage	
² Merger of Lease	
¹ Merger of Easement (Extinguishment under s. 87A of the <i>Land Title Act 1994</i> or s. 368(2)	[14-2070]
of the Land Act 1994)	[14-2080]
Withdrawal of Caveat and Discharge, Satisfaction, Cancellation and Withdrawal of Writ of Execution	[14 2000]
Withdrawal, Removal and Cancellation of Caveat	
Withdrawal of registered Caveat by Caveator	[14-2100]
Withdrawal of Inegistered Caveat by Caveator Withdrawal of unregistered Caveat by Caveator	
Removal by Supreme Court order after application by Caveatee	
Removal of lapsed caveat Cancellation of Caveat	
	[44 0440]
Partial Withdrawal of registered Caveat by Caveator	-
² Instalment Contract Caveat	
Discharge, Satisfaction or Cancellation of Writ of Execution	[14-2125]
Discharge	
Satisfaction	
Cancellation	
Withdrawal of Writ of Execution Issued by the Registrar of SPER	
Partial Discharge, Satisfaction or Cancellation of Writ of Execution	
Extension of Writ of Execution	
Standard Terms Document Forming Part of Instrument/Document	
Request to Record Transmission by Bankruptcy	
Bankruptcy of Debtor or Deceased Debtor's Estate	[14-2180]
Trustee by Part IV Composition or Arrangement, Part IX Debt Agreement or Part X	[44 0040]
Personal Insolvency Agreement	
Bankruptcy Legislation Amendment Act 2004 (Cth)	
Part X arrangement entered into prior to 1 December 2004	
Controlling Trustee under Part X of the Bankruptcy Act 1966 (Cth)	-
Powers of a Trustee	
Annulment of Bankruptcy	-
Disclaimer	[14-2260]
Disclaimer of Freehold Land under the <i>Land Title Act 1994</i> or a Lease or Licence under the <i>Land Act 1994</i> by a Trustee of a Bankrupt	
Disclaimer of a Freehold Lease or a Sub-Lease under the <i>Land Act 1994</i> by a Trustee of a Bankrupt	
Disclaimer of Freehold Land under the <i>Land Title Act 1994</i> or a Lease or Licence under the <i>Land Act 1994</i> by a Company Liquidator	
Disclaimer of a Freehold Lease under the Land Title Act 1994 or a Sub-Lease under	
the Land Act 1994 by a Company Liquidator	

i

Charge under s. 139ZN or 139ZR of the Bankruptcy Act 1966 (Cth)	
.2Interest for Life	[14-22
Death of life tenant	
Relinquishment	
.2Application for Title by Adverse Possession	-
Deregistered Company	[14-23
1,2Company Deregistered Prior to the <i>Companies Act 1961</i>	
Company Deregistered under the Australian Securities and Investments Commission (ASIC)	
Proreclosure and Vesting	_
-2Dedication of Road by Notice	•
Resumption	[14-23
Generally Resumption of an Easement	
² Resumption of Freehold Land by a Constructing Authority	
³ Resumption of a Lease under the <i>Land Act 1994</i>	
Revocation of Resumption	
Vesting Order	
By Proclamation	[14-23
By Order of the Court	-
Vesting in a Trustee	-
Request for Determination of Lease	[14-23
Under s. 124 of the <i>Property Law Act 1974</i>	
Company Deregistered under the Australian Securities and Investments Commission (ASIC)	
Re-entry by Lessor by Repudiation	
Recording Vesting in an Incorporated Association	[14-23
Recording Vesting under the Returned & Services League of Australia (Queensland) Branch)	
Act 1956	-
Trustee	-
Legal and Beneficial Interests Merge	t
Regulation 2012	
Removal of a Profit a prendre	-
Order of the Court Modifying or Extinguishing an Easement	-
^{1,2} Request to Record Reservation of Name for a Community Titles Scheme	[17-27
1.2Reservation of Name for Community Titles Scheme	[14-25
^{1,2} Duplication of Names.	-
^{1,2} Extension of Reservation of Name	-
1,2Withdrawal of Reservation of Name	[14-25
Request to Record Community Management Statement	-
^{1,2} Community Management Statements	[14-26
Request to Record Change of Address for a Community Titles Scheme	
1,2Change of Address of Body Corporate	
Jpdate of a Registered Power of Attorney	-
.2Charge under the Land Tax Act 2010	_
^{1,2} Removal of Charge under the <i>Land Tax Act 2010</i>	[14-28
Statutory Charge under the South-East Queensland Water (Distribution and Retail Restructuring) Act 2009	-
Removal of Statutory Charge under the South-East Queensland Water (Distribution and Reta	
Restructuring) Act 2009	
Creation of Statutory Charge over Retirement Village Land	[14-28
Additional Retirement Village Land	F4 4 60
¹² Release of Statutory Charge under the <i>Retirement Villages Act</i> 1999	
Charge under the First Home Owners Grant Act 2000	_
Removal of Charge under the <i>First Home Owners Grant Act 2000</i>	-
onarye unuci ne <i>Duncs Ali 2001</i>	_
Removal of Charge under the Duties Act 2001	۵∠-4۱]
Removal of Charge under the <i>Duties Act 2001</i>	[1/ 20

^{1,2} Statutory Charge under the Building Industry Fairness (Security of Payment) Act 2017 Recording a Charge	[14-2905]
Extension of Charge	
^{1,2} Removal of Charge under the Building Industry Fairness (Security of Payment) Act 2017	[14-2906]
Release of Charge	
Request by Claimant	
Request by Registered Owner	
Setting aside a Charge	
^{1,2} Request for separate indefeasible title for a lot	[14-2910]
² Request for separate title for a tenant in common	
¹ Local government charge	
¹Registration of a charge	•
¹Removal of a charge	•
· · · · · · · · · · · · · · · · · · ·	
^{2,3} Subdivision of a Water Allocation	
^{2,3} Amalgamation of Water Allocations	-
^{2,3} Change of Water Allocation	
^{1,2} Charge under the <i>Water Supply (Safety and Reliability) Act 2008</i>	
^{1,2} Release of Charge under the Water Supply (Safety and Reliability) Act 2008	
^{1,2} Amendment of Charge under the Water Supply (Safety and Reliability) Act 2008	[14-3000]
^{1,3} Condition under s. 362 of the Water Supply (Safety and Reliability) Act 2008	[14-3010
¹ Removal of a Carbon Abatement Interest	[14-3015
Forms	-
General Guide to Completion of Forms	[14-4000
Guide to Completion of Form 14 for Examples 1 to 25	
Item 1	[14-4010
Item 2	•
Item 3	
	•
Item 4	•
Item 5	
Item 6	[14-4060
Item 7	[14-4070
¹ Guide to Completion of Form 14 for Example 26	
Item 1	[14-4090]
Item 2	[14-4100
Item 3	[14-4110
Item 4	[14-4120
Item 5	[14-4130
Item 6	[14-4133
Item 7	•
^{1, 2} Guide to Completion of Form 14 for Example 27	
Item 1	[14 4140
Item 2	_
	•
Item 3	
Item 4	
Item 5	
Item 6	[14-4190
Item 7	[14-4200
^{1, 2} Guide to Completion of Form 14 for Example 28	
Lodger Details	[14-4218
Louger Details	_
Item 1	[14-4220
Item 1	[14-4230
Item 1	[14-4230
Item 1	[14-4230 [14-4240 [14-4250
Item 1 Item 2 Item 3 Item 4 Item 5	[14-4230 [14-4240 [14-4250 [14-4260
Item 1	[14-4230 [14-4240 [14-4250 [14-4260
Item 1	[14-4230 [14-4240 [14-4250 [14-4260
Item 1 Item 2 Item 3 Item 4 Item 5 Item 6 Item 7	[14-4230 [14-4240 [14-4250 [14-4260 [14-4270 [14-4280
Item 1 Item 2 Item 3 Item 4 Item 5 Item 6 Item 7 1, 2Guide to Completion of Form 14 for Example 29 Lodger Details	[14-4230 [14-4240 [14-4250 [14-4260 [14-4270 [14-4280
Item 1 Item 2 Item 3 Item 4 Item 5 Item 6 Item 7 1,2Guide to Completion of Form 14 for Example 29 Lodger Details Item 1	[14-4230 [14-4240 [14-4250 [14-4260 [14-4280 [14-4290 [14-4300
Item 1 Item 2 Item 3 Item 4 Item 5 Item 6 Item 7 1,2Guide to Completion of Form 14 for Example 29 Lodger Details Item 1 Item 2	[14-4230 [14-4240 [14-4250 [14-4260 [14-4280 [14-4290 [14-4300 [14-4310
Item 1 Item 2 Item 3 Item 4 Item 5 Item 6 Item 7 1,2Guide to Completion of Form 14 for Example 29 Lodger Details Item 1	[14-4230 [14-4240 [14-4250 [14-4260 [14-4280 [14-4290 [14-4300 [14-4310
Item 1 Item 2 Item 3 Item 4 Item 5 Item 6 Item 7 1,2Guide to Completion of Form 14 for Example 29 Lodger Details Item 1 Item 2	[14-4230 [14-4240 [14-4250 [14-4260 [14-4280 [14-4280 [14-4300 [14-4310 [14-4320
Item 1 Item 2 Item 3 Item 4 Item 5 Item 6 Item 7 1,2Guide to Completion of Form 14 for Example 29 Lodger Details Item 1 Item 2 Item 3	[14-4230 [14-4250 [14-4260 [14-4270 [14-4280 [14-4300 [14-4310 [14-4320 [14-4320
Item 1 Item 2 Item 3 Item 4 Item 5 Item 6 Item 7 1,2Guide to Completion of Form 14 for Example 29 Lodger Details Item 1 Item 2 Item 3 Item 3 Item 4	[14-4230] [14-4240] [14-4250] [14-4260] [14-4280] [14-4280] [14-4300] [14-4310] [14-4320] [14-4330] [14-4340]

	Completion of Form 14 for Example 30	
		-
		-
		[14-4430]
	ompletion of Form 14 for Example 31	14 44401
Item 7		[14-4500]
^{2, 3} Guide to	Completion of Form 14 for Example 32	
Item 1		[14-4510]
Item 2		[14-4520]
Item 3		[14-4530]
Item 4		[14-4540]
		-
	Ourseleting of France Addition France to 20	[14-4570]
	Completion of Form 14 for Example 33	14 45001
Item 7		[14-4640]
	Completion of Form 14 for Example 34	
Item 1		[14-4650]
		-
	Completion of Form 14 for Example 35	[14-47 10]
		14-47201
Item 5		14-4740]
Item 6		[14-4745]
		[14-4750]
	Completion of Form 14 for Example 36	
	Completion of Form 14 for Example 37	+100]
		14-47901
Item 5		[14-4810]
Duty	· · · · · · · · · · · · · · · · · · ·	14 55001

Fees	[14-8000]
Cross References and Further Reading	
Notes in text	[14-9050]

Part 14 - General Request

General Law [14-0000]

A General Request is used to notify the Registrar of certain matters that impact on the registries.

Form 14 is the prescribed form for General Requests or for where no other specific form has been approved. Some of the many uses of this Form are outlined in this Part.

^{1,2}Body Corporate and Community Management Requests

[14-0100]

The *Body Corporate and Community Management Act 1997* provides for the establishment, operation and management of community titles schemes.

^{1,2}Reservation of Name

[14-0110]

On receipt of an application, the Registrar may reserve a name for a proposed community titles scheme. The proposed scheme land must be properly identified in the application. The period of reservation is two years, however, that may be extended for a further one year if the person who reserved the name applies during the initial two year period. The reservation ends if the person withdraws the reservation or the community titles scheme is established.

^{1,2}Community Management Statement

[14-0120]

A First Community Management Statement (First CMS) must accompany a plan of subdivision (survey plan) to establish a community titles scheme and takes effect when it is recorded in the Titles Registry.

A First CMS may only be recorded if a properly completed Form 18C – Planning Body Community Management Statement Notation (Form 18C) signed by the planning body is deposited with the request to record the First CMS.

However, a New CMS may be recorded if either:

- A properly completed Form 18C signed by the planning body is deposited with the request to record the New CMS; or
- if Item 7 is endorsed by the body corporate as follows:

'not applicable – see s. 60(6) of the Body Corporate and Community Management Act 1997.'

A CMS cannot be amended. It can only be replaced by a New CMS that has the endorsement and consent of the body corporate. A New CMS may also only be recorded if it has been consented to by the body corporate and is lodged within three months after the **relevant event** happens (s. 65(1) and (3) of the Body Corporate and Community Management Act).

A CMS is not an instrument under the *Land Title Act 1994*. However, s. 115K(3) of the Land Title Act provides that a request to record a CMS is an instrument. Section 115L(2) of the Land Title Act also provides that the recording of a CMS in the registry does not guarantee that it is valid or enforceable. The Registrar is not obliged to, but may, examine a CMS before it is recorded.

^{1,2}Change of address of Body Corporate

[14-0130]

The *Body Corporate and Community Management Act 1997* stipulates that notices, legal processes and documents are served on the body corporate for a community titles scheme if served personally on the secretary or another member of the committee if the secretary is absent. It also stipulates that the address for service of the body corporate is the address recorded on the indefeasible title for the common property as notified to the Registrar from time to time.

The address of the original owner as shown on the First CMS for the scheme is the address for service of the body corporate if the Registrar has not been advised otherwise. Similarly, the address for service of an owner of a lot in the scheme is either the address in the records of the body corporate or the address of the lot if no address has been recorded by the body corporate.

The address of a body corporate that is recorded by the Registrar can be changed by making a formal application to have it changed.

For further information see [14-2700].

Legislation

[14-1000]

^{2,3}Application of the Land Title Act 1994 to the Water Act 2000

<u>Under the provisions of the Water Act</u>, an interest or dealing may be registered in a way mentioned in the Land Title Act, subject to some exceptions.

A relevant interest or dealing may be registered in a way mentioned in the Land Title Act:

- (a) as if a reference to the freehold land register is a reference to the water allocations register; and
- (b) as if a reference to freehold land or land is a reference to a water allocation; and
- (c) as if a reference to a lot is a reference to a water allocation; and
- (d) with any other necessary changes.

²Application of the Land Title Act 1994 to the Water Act 2000

Under the provisions of the Water Act, the Land Title Act applies to the registration of an interest or dealing for a water allocation on the water allocations register subject to some exceptions.

A relevant interest or dealing may be registered in a way mentioned in the Land Title Act and the Registrar of Water Allocations may exercise a power or perform an obligation of the Registrar of Titles under the Land Title Act:

- (a) as if a reference to the Registrar of Titles were a reference to the Registrar of Water Allocations; and
- (b) as if a reference to the freehold land register were a reference to the water allocations register; and
- (c) as if a reference to freehold land or land were a reference to a water allocation; and
- (d) as if a reference to a lot were a reference to a water allocation; and

(e) with any other necessary changes.

1,3 Reference to the Chief Executive in the Land Act 1994

The functions of the Chief Executive under the Land Act relating to the keeping of registers are carried out by the Registrar of Titles under delegation given under s. 393 of that Act.

Reference to the registrar of titles in the Land Title Act 1994 and Land Act 1994 and reference to the registrar of water allocations in the Water Act 2000

Refer to [0-8100] and [0-8200] and [0-8300].

Practice

Request to Record Correction or Change of Name

[14-2000]

A name on a title may be recorded incorrectly, due to an error by either the lodging party or the registry. In other situations, the name of a party may have changed. Other than for departmental errors, a Form 14 – General Request is the correct form to use to change or correct names recorded on a title. Throughout this topic, this Form is also referred to as a Form 14 – Request to Change Name or a Form 14 – Request to Correct Name.

While no duty notation is required on this Form 14 – General Request, lodgement fees apply.

The Registrar allows a change or correction of the registered proprietor or holder of an interests name of multiple secondary interests (for example, a mortgage or a lease) by registration of a single Form 14, rather than a separate form for each interest, provided the parties are the same and a lodgement fee is paid for each interest.

Natural Person [14-2010]

To correct or change the name of a natural person, a Form 14 – General Request must be lodged with a Form 20 – Declaration (statutory) setting out the circumstances that warrant a change or correction of name.

However, where an error was made by the registry, an internal request under s. 15 of the *Land Title Act 1994* or s. 291 of the *Land Act 1994* will be used to correct the name.

When a person or persons acquire an interest in a lot or a State tenure, the Registrar assumes that the name(s) provided is/are the legal name(s) of the proprietors or holders of the interest. The Registrar makes no inquiry to ascertain whether the name supplied is the legal name.

On marriage or entering into a civil partnership a person has the choice as to whether he or she will:

- (a) retain his or her previous legal name (e.g. birth name); or
- (b) adopt the surname of his or her partner.

For example, if Mary Green marries Tom Brown:

- Mary can choose to retain the surname of Green; or
- Mary can adopt the surname of Brown;

- Tom can choose to retain the surname of Brown;
- Tom can adopt the surname of Green;
- Mary and/or Tom may adopt a surname of Green-Brown as his/her/their legal name;
- Mary and/or Tom may adopt a surname of Brown-Green as his/her/their legal name.

Conversely, when a person who adopted his or her partner's surname after marriage or entering into a civil partnership and had title to an interest in a lot or a State tenure registered in that name and subsequently divorces his or her partner or ends the civil partnership, he or she may revert to his or her previous legal name as his or her legal name.

To the knowledge of the Registrar, apart from marriage, entering into a civil partnership or divorce the only mechanisms whereby a person can change his/her name are by:

- (1) Deed Poll, if the name was changed prior to 1 February 2004, or
- on or after 1 February 2004, a request to change name registered in the Registry of Births, Deaths and Marriages, which is the formal means by which a change of name is recorded, or
- (3) by assumption of a name and use of that name in keeping with common law.

Persons who use other than their legal names when acquiring interests in a lot or a State tenure could experience difficulty when attempting to deal with that interest as a result of the provisions of the Land Title Act or Land Act relating to 'obligations of witnesses for individuals'.

Section 162 of the Land Title Act and s. 311 of the Land Act provide, in part, that 'a person who witnesses an instrument or document executed by an individual must:

- (a) first take reasonable steps to ensure that the individual is the person entitled to sign the instrument or document; and
- (b) have the individual execute the document in the presence of the person...'.

Witnesses may find it impossible to fulfil their obligation of 'ensuring that the individual is the person entitled to sign the instrument or document' if the person is not registered as the proprietor in their legal name.

When totally different names are used as aliases, it will be extremely difficult, if not impossible, to satisfy a witness's requirements to subsequently register an instrument or document.

On making a request to change or correct the name of a registered proprietor or holder of an interest, evidence that the new name is the registered proprietor's legal name will be required to be deposited.

Generally, acceptable proof of legal name is:

- a copy of a birth certificate; or
- a copy of a certificate of marriage (to adopt a different surname as a result of marriage);
- a copy of a civil partnership certificate (to adopt a different surname as a result of registering a civil partnership)

- a copy of a certificate of change of name; or
- a copy of a Court issued recorded Deed Poll; or
 - **Note** Where an office copy is required the copy must be certified by the issuing authority. For further information on depositing supporting evidence see part 60 Miscellaneous, esp. [60-1030].
- comprehensive documentation to the satisfaction of the Registrar evidencing the change of name by assumption based on use of that name. The following documentation generally will be required:
 - (1) a statutory declaration by the applicant that states:
 - their previous and current names;
 - the applicant is the owner/holder of the registered interest;
 - the duration of exclusive use of the current name;
 - it is the intention of the applicant to use only the current name in all matters;
 - they are aware of the potential privacy issues associated with private documentation being deposited in a publicly accessible register; and
 - they are aware that all evidence deposited in support of the application will remain a part of the public register and will be available to any interested party that searches the register.
 - (2) evidence of exclusive use of a new name (e.g. driver licence, passport, etc.); and
 - if relevant (i.e. hyphenated name comprising previous name and partner's surname), copy of a marriage certificate or civil partnership certificate; and
 - (4) sufficient supporting documentary evidence to satisfy that the new name is used exclusively (e.g. local government rates notice, receipts for mortgage and/or home insurance payments, etc.); and
 - (5) a statutory declaration by a reliable, independent person in a position to state that they knew the applicant prior to the adoption of their new name and are able to corroborate that the owner of the registered interest is the same person as the applicant (e.g. bank manager).

If there is more than one correction to be made on a title (e.g. where two registered owners hold as joint tenants and both their names are incorrect or have changed), only one Form 14 – General Request is required.

If only one registered proprietor's or holder's name requires correction, the Request may only be made by that person.

A registered proprietor or holder of an interest whose name requires correction (e.g. due to a misspelling) and change (e.g. due to marriage/entering into a civil partnership) need only lodge one document. The Request must be to change the name and a statutory declaration, together with documentary evidence (e.g. copies of a birth certificate and certificate of marriage/civil partnership certificate certified by the Registrar-General of Births, Death and Marriages), must be provided concerning the correction and the change of name.

Example 1 — Request to correct name (Natural Person) supported by a declaration from the solicitor's firm that prepared the original instrument or document.

Example 1A — Request to correct name (Natural Person) supported by a declaration by the registered owner.

Example 2 — Request to change name.

Corporation [14-2020]

A Form 14 – General Request is lodged to record the change or correction of a name of a corporation. Where an incorrect name is recorded due to an error by the registry, an internal request will be used to correct the name.

Where a corporation desires to record a change of name which has already been effected under the *Corporations Act 2001* (Cth), a Form 14 – General Request should be used.

Either an office copy of the certificate of change of name certified by the Australian Securities and Investments Commission (ASIC) or a search extracted from the ASIC database through an authorised information broker must be deposited with the Form 14.

Where a corporation's name has been changed in compliance with or by legislation, no evidence is required, provided the relevant Act is cited in the Request. A lodgement fee is payable unless an exemption is included in the legislation.

When an amalgamation of companies creates a new company, a change of name is not the proper instrument to record such a transaction. A Form 1 – Transfer should be used in this case.

Where a company has had several changes of name, the Form 14 – General Request need only identify the present name as the new name and the name on the title as the former name. However, documentary evidence is required to illustrate the chain of changes of name.

See Example 3.

Documents to be Deposited When Requesting Change or Correction of Name

[14-2025]

Documentation required to be deposited with a Form 14 – Request to Change or Correct Name is as follows:

- Where the ownership of a fee simple, a water allocation or a State tenure is concerned:
 - For a corporation:
 - (a) a copy of the certificate of change of name; or
 - (b) a search from the ASIC database that shows both the current name and the former name (**Note**: For an update of a registered power of attorney to record a change of a company name, the evidence provided must contain the date the change of name of the company was effective from, as this date is required to be entered into the power of attorney register (see [14-2800]);

For a natural person:

(a) a statutory declaration declaring the facts; and

(b) documentary evidence in support of the change of name, e.g. certificate of marriage certified by relevant issuing agency (see [14-2010]).

For more information about depositing supporting documentation see [60-1030].

However, if a statutory declaration, made by a lawyer, is deposited stating that:

- (1) the error was made in the document that recorded the owner's or the holder's name/s; and
- (2) the document was prepared by him/her,

then no further evidence is required.

- Where a lessee's interest is concerned the same evidence as shown above as well as the following requirement:
 - A request to record the correction or change of name of a lessee, which is executed after the initial term of the lease has expired, will not be registered unless a Form 13 Amendment of Lease is lodged prior to the Form 14 Request to Change Name of the lessee.

Incorporated Association

[14-2030]

Where an incorporated association has changed its name, a Form 14 – General Request must be lodged. The Form 14 should be lodged with:

- (a) a certified copy of the certificate of incorporation in the new name of the association; or
- (b) (if applicable) a search from the Australian Government Business Register that shows both the current name and the former name (**Note**: For an update of a registered power of attorney to record a change of an incorporated association name, the evidence provided must contain the date the change of name of the associated corporation was effective from, as this date is required to be entered into the power of attorney register (see [14-2800]).

After lodgement, land held by the association will be recorded as being held by the association in its new name. For further information about depositing supporting documentation see [60-1030].

See Example 3.

For the manner of execution or the recording of vestings in incorporated associations, see [14-2360].

[14-2040] deleted

Transition from an Incorporated Association to a Company Registered under the *Corporations Act 2001* (Cth)

[14-2035]

Part 11A of the *Associations Incorporation Act 1981* and Part 5B.1 of the Corporations Act provide for an incorporated association to transition to a company registered under the Corporations Act.

A Form 14 – General Request to Record Change of Name, with appropriate evidence must be lodged to record the transition. Appropriate evidence will consist of:

- (a) a copy of the notice of authority to transfer incorporation provided by the chief executive under s. 106E of the Associations Incorporations Act; and
- (b) a copy of the certificate issued by ASIC pursuant to s. 601BD of the Corporations Act, or a search from the ASIC database that shows the current name of the corporation.

For further information about depositing supporting information see [60-1030].

Item 6 of the Form 14 – General Request to Record Change of Name should include wording similar to the following:

I hereby request that the change of name of the registered owner from XYZ Inc. to XYZ Pty Ltd A.C.N. 001 311 711 be recorded following the transition from an incorporated association to a company registered under the *Corporations Act 2001* (Cth) pursuant to Part 11A of the *Associations Incorporation* Act 1981 and part 5B.1 of the *Corporations Act 2001* (Cth) be recorded.

Lodgement fees apply to the Form 14 – General Request, but a duty notation is not required.

Request to Remove Expired Lease from Title

[14-2045]

See part 7 – Lease, esp. [7-2200]. See Example 4.

Request to Register Merger of Interest

[14-2050]

A merger of interest may occur in the following circumstances:

- ²merger of mortgage see [14-2060];
- ²merger of lease see [14-2070];
- ¹merger of easement see [14-2080]; and
- 1,2merger of profit a prendre.

The merger of an interest with the fee simple or water allocation cannot occur where the two interests are held by the same party in different capacities. For example, a lessee of the freehold may hold the interest as a trustee for another and may then become the registered owner of the fee simple in his/her own right, i.e. not as trustee. In that situation, the leasehold interest cannot merge with the freehold interest.

²Merger of Mortgage

[14-2060]

Where a mortgagee becomes the registered owner of the land over which the mortgagee holds a mortgage, s. 63(2) of the *Land Title Act 1994* requires that the Registrar register the mortgagee as the registered owner free from the mortgage. Upon registration (of the transfer to the mortgagee), the mortgage ceases to exist. In this situation a Form 14 – General Request is **not** required to merge a mortgage with the freehold or water allocation.

Where a transferee and mortgagee are **not** one and the same person (i.e. where their names are the same, but they are different people such that no merger is taking place), a statutory declaration of identity should be lodged with the Form 1- Transfer stating that the transferee and the mortgagee are not the same person. Without such declaration, a merger will be automatically recorded.

However, the mortgagee may request, pursuant to s. 63(3) of the Land Title Act, that the two interests not be merged. If such a request is made, the Registrar cannot cancel the mortgage. This request is to be made when the mortgagee lodges the transfer for registration by including in Item 5 of the Form 1 the words 'do not cancel Mortgage No. [number]'.

If the mortgagee decides to merge the mortgage after previously advising the Registrar not to merge the mortgage in accordance with s. 63(3) of the Land Title Act, a Form 14 – General Request will be required to merge the mortgage.

Lodgement fees apply to the Form 14 – General Request, but a duty notation is not required.

²Merger of Lease [14-2070]

Where a lessee becomes the registered owner of:

- a lot; or
- ¹part of the lot;

the lessee may lodge a Form 14 – General Request to merge the two interests. The lease is then cancelled. The merger of the two interests does not occur automatically.

Where a lessee's interest in a lease merges with the fee simple or water allocation and there is a sub-lease registered over the land, the sub-lease remains in place and becomes the head-lease (s. 115 of the *Property Law Act 1974*). The consent of the sub-lessee is not required.

Lodgement fees apply to the Form 14 – General Request, but a duty notation is not required.

See Example 5.

Where the lease being merged with the fee simple or water allocation is mortgaged under a registered mortgage, the consent of the mortgagee in Form 18 is required to effect the cancellation of the mortgage or, alternatively, a Form 3 – Release of Mortgage may be lodged.

¹Merger of Easement (Extinguishment under s. 87A of the *Land Title Act 1994* or s. 368(2) of the *Land Act 1994*)

When the dominant tenement (the land benefited by the easement) and the servient tenement (the land burdened by the easement) come into the ownership of the same party, the easement may be merged. If the registered owner or a trustee, lessee or licensee under the *Land Act* 1994 requires the easement to be merged, a Form 14 – General Request requesting the merger should be deposited. Once the Request is registered, the easement is extinguished.

See Example 6.

Merger of an easement is not automatic, as the registered owner or a trustee, lessee or licensee under the Land Act may subsequently transfer their interest, either in the dominant or servient tenement. The easement would then continue to exist. However, where a plan of survey has the effect of amalgamating the dominant and servient tenements so that they are both contained in the one lot, the easement is automatically merged as there are no longer two separate titles necessary to support the easement. A merger of this type is the subject of internal documentation.

Withdrawal of Caveat and Discharge, Satisfaction, Cancellation and Withdrawal of Writ of Execution [14-2090]

A caveat that has been registered over a title may be withdrawn, whereas a registered writ of execution issued from a Court may be discharged, satisfied or cancelled. A registered writ of execution issued by the Registrar of the State Penalties Enforcement Registry may be withdrawn.

Withdrawal, Removal and Cancellation of Caveat

[14-2100]

Withdrawal of registered Caveat by Caveator

A caveator can withdraw a registered caveat by lodging a Form 14 – General Request to Withdraw Caveat which must be signed by the caveator or by the caveator's current solicitor.

Lodgement fees apply to the Form 14 – General Request to Withdraw Caveat, but a duty notation is not required.

Refer to Part 11 (esp. [11-0210], [11-2060], [11-4200] and Part 11 Example 8).

Withdrawal of unregistered Caveat by Caveator

A caveator can withdraw an unregistered caveat by way of a letter signed by the caveator or the caveator's current solicitor.

Removal by Supreme Court order after application by Caveatee

The caveatee may apply to the Supreme Court for an order that the caveat be removed (s. 127 of the *Land Title Act 1994* or s. 389H of the *Land Act 1994*).

If an order is obtained, the Caveatee can remove the caveat by lodging a Form 14 – General Request to Remove Caveat together with the court order.

Lodgement fees apply to the Form 14 – General Request to Remove Caveat, but a duty notation is not required.

Refer to Part 11 (esp. [11-0200], [11-2080], [11-4200] and Part 11 Example 10).

Removal of lapsed caveat

Any person can make a request remove a lapsed caveat by lodging a Form 14 – General Request to Remove Lapsed Caveat (no fee applies). A lapsed caveat can be removed whether it is registered or unregistered.

Refer to Part 11 (esp. [11-0170], [11-2050], [11-4200] and Part 11 Example 9).

Cancellation of Caveat

Under s. 128 of the *Land Title Act 1994* or s. 389I of the *Land Act 1994* any person can make request that a caveat be cancelled by lodging a Form 14 – General Request to Cancel Caveat. The person must be able to demonstrate that:

- the interest claimed by the caveator has ceased or the claim to it has been abandoned or withdrawn; or
- the claim of the caveator has been settled by agreement or otherwise satisfied; or

- the nature of the interest claimed does not entitle the caveator to prevent registration of an instrument that has been lodged; or
- for a caveat lodged by a person who has the benefit of an order mentioned in section 122(1)(e) of the Land Title Act or 389D(1)(c) of the Land Act the proceeding in which the order was made has been discontinued or dismissed, or has otherwise ended.

The Registrar is obliged to notify the caveator of the intention to cancel the caveat seven days before cancelling it (s. 128(2) of the Land Title Act or s. 389I (3) of the Land Act).

Normal lodgement fees apply to the request.

Refer to Part 11 (esp. [11-0230], [11-2090], [11-4200] and Part 11 Example 11).

Partial Withdrawal of registered Caveat by Caveator

[14-2110]

A partial withdrawal of a registered caveat may occur:

- where the caveat is registered over several lots, or leases or licences under the *Land Act* 1994 contained in separate titles and is subsequently withdrawn in relation to one or more, but not all, of the lots, or leases or licences under the Land Act; or
- where the caveat is registered over one title that contains more than one lot and the withdrawal is for less than all the lots in that title.

A caveator can partially withdraw a registered caveat by lodging a Form 14 – Request to Partially Withdraw Caveat.

Refer to Part 11 (esp. [11-0210], [11-2065], [11-4200] and Part 11 Example 8A and 8B).

Lodgement fees apply to the Form 14 – General Request, but a duty notation is not required.

²Instalment Contract Caveat

[14-2120]

A caveat lodged to protect a purchaser's interest under an instalment contract pursuant to s. 74 of the *Property Law Act 1974*, may be removed or withdrawn by a Form 14 – General Request. Lodgement fees are payable, however, a duty notation is not required.

Discharge, Satisfaction or Cancellation of Writ of Execution

[14-2125]

Discharge

A Form 14 – General Request to Record Discharge of Writ of Execution must be used by an enforcement creditor to remove the writ where it has been satisfied by payment of the debt and appropriate costs or otherwise satisfied.

If the Form 14 is executed by:

- (a) the enforcement **creditor** personally, no evidence of satisfaction of the debt is required to be deposited; or
- (b) a solicitor on behalf of the enforcement creditor, either evidence of satisfaction of the debt or a letter from the enforcement creditor's solicitor (on the solicitor firm's letterhead) confirming that the solicitor is acting on behalf of the enforcement creditor in discharging the writ, must be deposited.

Appropriate evidence must be:

- (a) a certificate of search issued by the Court that issued the writ; or
- (b) a statutory declaration stating that the debt, costs and interest have been repaid in full together with a copy of the original receipt(s) for the repayment. The copy of the receipt must comply with one of the options in [60-1030].

All items on the Form 14 must be appropriately completed. Applicable lodgement fees must be paid. See Example 7.

Satisfaction

Where the enforcement creditor cannot be contacted or refuses to provide a request to record a discharge the enforcement debtor may lodge a Form 14 – General Request for Satisfaction of Writ of Execution to have the writ removed from the title. Evidence of satisfaction of the debt must be deposited with the Form 14.

Appropriate evidence must be:

- (a) a certificate of search issued by the Court that issued the writ; or
- (b) a statutory declaration stating that the debt, costs and interest have been repaid in full together with a copy of the original receipt(s) for the repayment. The copy of the receipt must comply with one of the options in [60-1030].

All items on the Form 14 must be appropriately completed. Applicable lodgement fees must be paid. See Example 9.

Cancellation

A writ of execution can be removed by anyone by lodgement of a Form 14 – Request to Cancel a Writ of Execution. The following criteria must be satisfied:

- Six months (and any appropriate extension time as notified to the Registrar) must have expired.
- The request must be accompanied by evidence of non-enforcement. The evidence must be:
 - (a) for the Supreme Court or District Court a certificate of search issued by the Court that issued the writ.
 - (b) for the Magistrates Court either:
 - (i) a certificate of search issued by the Court that issued the writ; or
 - (ii) if the Court refuses to issue a certificate of search, the Registrar of Titles will accept a statutory declaration stating that the Court refused to issue a certificate of search and that a search of the Court has been completed and the result of the search revealed that the time for the writ has expired or has not been executed.

All items on the Form 14 must be appropriately completed. No lodgement fees are payable.

Withdrawal of Writ of Execution Issued by the Registrar of SPER

[14-2127]

To withdraw a registered writ of execution issued by the Registrar of the State Penalties Enforcement Registry (SPER) a Form – 14 General Request signed by the Registrar of SPER or a delegate must be registered. The term 'discharge' may be used in lieu of 'withdrawal'.

Lodgement fees are not applicable.

Partial Discharge, Satisfaction or Cancellation of Writ of Execution

[14-2130]

Partial discharge, satisfaction or cancellation of a writ of execution may occur:

- where a writ of execution is registered over several lots, or leases or licences under the *Land Act 1994* contained in separate titles and is subsequently discharged in relation to one or more, but not all, of the lots, or leases or licences under the Land Act; or
- 1,2where a writ of execution is registered over a number of lots in one title and the discharge is for less than all of the lots.

²Where a writ of execution is registered over a lot which is subsequently subdivided, the writ then affects the new titles created by the:

- 1, plan of subdivision for freehold land; or
- 3subdivision of a water allocation;

and can be discharged, satisfied or cancelled so far as relates to individual lots.

Lodgement fees are payable, however, there is no duty notation required.

See Example 7.

[14-2140] deleted

Extension of Writ of Execution

[14-2150]

Refer to part 12, esp. [12-2010] and [12-2020]. See Example 10.

Standard Terms Document Forming Part of Instrument/Document [14-2160]

Section 169 of the *Land Title Act 1994* or s. 318 of the *Land Act 1994* enables standard terms documents to be registered.

A registered standard terms document sets out the provisions, covenants and conditions of other instruments or documents, such as mortgages, leases, statutory covenants and easements.

Referring to a registered standard terms document removes the need to repeat all the provisions, covenants and conditions in instruments or documents to be lodged. For example, a mortgagee may register a standard terms document setting out its common mortgage covenants. For each subsequent mortgage, it need only prepare and lodge a *National Mortgage Form* which refers to the dealing number of the standard terms document.

Section 171(1) of the Land Title Act or s. 320(1) of the Land Act provides that, in addition to incorporating the terms of a standard terms document, an instrument or document may incorporate other terms into the instrument or document.

Under s. 168A of the Land Title Act, references to standard terms documents in ss. 170 and 171 include a standard terms document that has been or is taken to be registered under the Land Act.

Under s. 317A of the Land Act, reference to standard terms documents in ss. 319 and 320 include a standard terms document that has been or is taken to be, registered under the Land Title Act.

A Form 20 is used to set out the content of a standard terms document which must include the class of instrument or document to which it applies. A completed Form 14 – General Request to Register a Standard Terms Document must be lodged accompanied by the Form 20.

Practitioners and financiers are encouraged to register standard terms documents in instances where the terms and/or conditions and/or covenants are the same or very similar for multiple instruments or documents that they will lodge.

No fees are payable for lodgement.

See Example 11.

Request to Record Transmission by Bankruptcy

[14-2170]

Where a registered owner of a lot or the holder of an interest becomes bankrupt, that lot or interest will immediately vest in that person's trustee in bankruptcy. The person's trustee in bankruptcy will be a registered trustee where he/she has consented to act as the trustee in bankruptcy or, if no registered trustee has so consented, the trustee in bankruptcy will be the Official Trustee. The trustee in bankruptcy will deal with the lot or interest in accordance with the *Bankruptcy Act 1966* (Cth) to try to satisfy the bankrupt's creditors. A bankrupt cannot hold or deal with land or an interest in land in their personal capacity. See sections 58(1)(a), 58(1)(b) and 58(6) of the Bankruptcy Act.

Note: In accordance with ss. 160 and 161 of the Bankruptcy Act, the prescribed name for a private trustee is "The Trustee (or Trustees) of the Property of [Name of Bankrupt], a Bankrupt"; or if the property vests in the Official Trustee in Bankruptcy, the prescribed name is "Official Trustee in Bankruptcy".

A Form 14 – General Request must be lodged to register a transmission by bankruptcy pursuant to s. 115 of the *Land Title Act 1994* or s. 381 of the *Land Act 1994*. An extract from the National Personal Insolvency Index that is dated less than two weeks before, or any time after, execution of the Form 14, that evidences that the trustee has been appointed must be deposited with the request (see [60-1030]). Upon the transmission occurring, it is recorded on the title that the lot or interest is vested in the trustee in bankruptcy.

Throughout this topic, this Form is also referred to as a Form 14 – Request to Record Transmission by Bankruptcy.

Under the Bankruptcy Act, a transmission may be sought by:

- a trustee in bankruptcy (whether it be a registered trustee or the Official Trustee);
- a trustee in bankruptcy of a deceased debtor.

Lodgement fees are applicable and a duty notation is required.

Where the bankruptcy of a joint tenant severs a joint tenancy, a tenancy in common is created. ²However, a separate title is not created unless it is required or evidenced by payment of the relevant fee by the trustee.

Where a trustee is registered on the title in the registry and a new trustee has been appointed but not registered on title, a new Form 14 – Request to Record Transmission by Bankruptcy to the

new trustee must be lodged to precede a dealing with the bankrupt's interest by the new trustee. An extract from the National Personal Insolvency Index that is dated less than two weeks before, or any time after, execution of the Form 14, that evidences that the trustee has been appointed must be deposited with the request (see [60-1030]). This is supported by s. 58(2) of the Bankruptcy Act which is taken to mean that the trustee must be registered on title before they may deal with the property. Until registered, the trustee only has an equitable interest and therefore has no authority to deal with the property. This is also in line with s. 181 of the Land Title Act and s. 301 of the Land Act.

Bankruptcy of Debtor or Deceased Debtor's Estate

[14-2180]

A person may become bankrupt:

- On the acceptance of their own petition (Debtor's Petition) by the Official Receiver through the Insolvency and Trustee Service Australia (s. 55; s. 56A; and s. 57 of the *Bankruptcy Act* 1966 (Cth)).
- When the court makes a sequestration order on the application of a creditor (Creditor's Petition) (s. 52 of the Bankruptcy Act).
- When the court makes a sequestration order on the application of a trustee or a creditor of a Part IV Composition or Arrangement (s. 76B); Part IX Debt Agreement (s. 185Q(5)); or a Part X Personal Insolvency Agreement (ss. 221(1), 222(10) and 222C(5) (from 1 December 2004). Prior to 1 December 2004 there were three types of Part X arrangements (Compositions, Deeds of Assignment or Deeds of Arrangement). An application for a sequestration order in these cases is equivalent to filing a creditor's petition.
- An administration order may be made by the court against the estate of a deceased debtor on the application of a creditor or a person administering the estate of a deceased person (s. 244 and s. 247 of the Bankruptcy Act).

The operation of s. 58 of the Bankruptcy Act serves to transfer or 'vest' the bankrupt's or deceased person's property in the trustee of the bankrupt (subject to exceptions detailed in s. 116(2) of the Bankruptcy Act). All property acquired by or devolved on bankrupts after the date of their bankruptcy and before being discharged from bankruptcy also vests in the trustee of the bankrupt (subject to s. 116(2) of the Bankruptcy Act). The vested property is 'divisible property' and includes any interest in fee simple, a water allocation or a lease, sublease or licence under the *Land Act 1994* where the person entitled to the interest is bankrupt.

The trustee of a bankrupt may be the Official Trustee in Bankruptcy or a private bankruptcy trustee or 'registered trustee'.

The names and contact details for all registered trustees are available from the Insolvency and Trustee Service Australia internet site.

The Official Trustee in Bankruptcy (Official Trustee) is a body corporate created by s. 18 of the *Bankruptcy Act 1966* (Cth)). It has perpetual succession; may acquire, hold and dispose of real and personal property; and may sue and be sued in its corporate name. The Official Trustee has a seal.

An Official Receiver is a natural person who holds a statutory position under s. 15 of the Bankruptcy Act.

The Official Receiver for the Bankruptcy District of the State of Queensland may delegate all or any powers and functions of the Official Receiver, e.g., to a Deputy Official Receiver.

The Official Receiver or delegate exercises powers and performs functions of the Official Trustee that relate to matters originating in the District including execution of documents in the name of the Official Trustee, e.g., execution of a transfer by affixing the seal of the Official Trustee.

The National Personal Insolvency Index (NPII) is an Index of natural persons who have been subject to a proceeding or administration under the Bankruptcy Act. It is maintained by Official Receivers through the Insolvency and Trustee Service Australia (ITSA) pursuant to Part 13 of the Bankruptcy Regulations 1996 (Cth). The Index contains names, status of administration and the current trustees.

The content of an extract of the National Personal Insolvency Index includes:

- type of administration or proceeding;
- date of administration or proceeding;
- petition type (Debtor or Creditor Petition);
- identification number;
- full name of the debtor, including aliases;
- date of birth of the debtor;
- name of the trustee or controlling trustee; and
- the current status, e.g. a statement that the debtor is bankrupt or has been discharged from bankruptcy.

The types of administration or proceedings reported on an extract of the Index are:

- interim receiving orders;
- bankruptcy;
- post bankruptcy scheme or composition;
- Part X s. 188 authority;
- Part X Personal Insolvency Agreements (from 1 December 2004);
- Part X deed or composition (prior to 1 December 2004);
- Part IX debt agreement proposal/acceptance; and
- Part XI deceased estate.

In the absence of proof to the contrary, the information extracted from the Index is evidence of the truth of the information (r 13.10 of the Bankruptcy Regulations).

A Form 14 – General Request must be lodged to register a transmission by bankruptcy based upon a debtor's petition, sequestration order or administration order, together with the following:

• an extract from the NPII current at the time of execution of the Form 14;

- a statutory declaration by the trustee identifying the bankrupt as the registered owner or holder of the interest;
- 1,2 if a trustee of a bankrupt estate seeks to enter a transmission by bankruptcy over property affected by the *Defence Service Homes Act 1918* (Cth), a certified copy of the approval given by the Secretary of the Department of Veterans' Affairs must also be lodged (s. 45A of the Defence Service Homes Act).

See Examples 12 and 13.

[14-2190] to [14-2200] deleted

Trustee by Part IV Composition or Arrangement, Part IX Debt Agreement or Part X Personal Insolvency Agreement [14-2210]

A person who desires to make non-divisible property available to a trustee to be dealt with under Part IV, Div 6 – Composition or Arrangement with Creditors may, pursuant to a composition proposal or scheme of arrangement, assign that property to a registered trustee or the Official Trustee in Bankruptcy (s. 73(1) of the *Bankruptcy Act 1966* (Cth)). Acceptance of the composition or scheme of arrangement by creditors annuls the bankruptcy.

A person who desires that their affairs be dealt with under Part IX (debt agreement) or Part X (personal insolvency agreement) of the Bankruptcy Act may assign their property to a registered trustee, or the Official Trustee in Bankruptcy or any other person referred to as an administrator. In either case the property may be assigned to another party (s. 185C; s. 188A of the Bankruptcy Act). Agreements under Part IX and Part X avoid bankruptcy or sequestration.

On acceptance by creditors of a composition proposal or scheme of arrangement under Part IV, a debt agreement under Part IX or a personal insolvency agreement under Part X the specified property is capable of being transferred to the trustee or administrator. Alternatively the agreement with creditors under these provisions may authorise for the property to be transferred to a purchaser under direction from the trustee or the property may be transferred directly from the debtor to a creditor again under direction from the trustee.

If the property is sold to a third party under direction from the trustee/administrator the debtor may be required to execute all documents relating to property as directed by the trustee/administrator. In any transfer executed by the debtor, the consideration clause should indicate that the purchase moneys were paid to the trustee/administrator under the agreement reached with creditors, e.g.:

for a Part X

'[Amount] paid to [name] as trustee of [name] (a debtor) under a deed of personal insolvency agreement pursuant to s. 188A of the *Bankruptcy Act 1966* (Cth) on the [day] day of [month] [year] by [name], the receipt of which sum is acknowledged by the trustee'.

• for a Part IV Composition or Scheme

'[Amount] paid to [name] as trustee of [name] (a debtor) under a composition pursuant to s. 73 of the *Bankruptcy Act 1966* (Cth) on the [day] day of [month] [year] by [name], the receipt of which sum is acknowledged by the trustee'.

• for a Part IX debt agreement

'[Amount] paid to [name] as trustee of [name] (a debtor) under a debt agreement pursuant to s. 185C of the *Bankruptcy Act 1966* (Cth) on the [day]

day of [month] [year] by [name], the receipt of which sum is acknowledged by the trustee'.

A copy of the composition, scheme of arrangement, debt agreement or personal insolvency agreement must be deposited.

A consent and direction by the trustee in Form 18 – General Consent is also required.

Bankruptcy Legislation Amendment Act 2004 (Cth)

[14-2220]

The Bankruptcy Legislation Amendment Act introduced significant changes to Part X of the Bankruptcy Act taking effect from 1 December 2004. From that date authorities given under s. 188 by a debtor result in just one type of matter known as a personal insolvency agreement (PIA). Unlike a bankruptcy or a Deed of Assignment under the pre-1 December 2004 provisions property does not vest automatically by operation of law in the trustee of a PIA. So there is no transmission of title, however PIAs are flexible arrangements negotiated with creditors and may involve the debtor assigning property to the trustee or third parties.

Authorities executed by debtors prior to 1 December 2004 may have resulted in one of three types of arrangements:

- A deed of assignment which resulted in the vesting of the debtor's property in the trustee and which may require transmission.
- A composition which typically involved the periodic payments to the trustee from the debtor's income but could also include the assignment of property.
- A deed of arrangement which could involve the assignment of property.

Part X arrangement entered into prior to 1 December 2004

[14-2225]

On the execution of a deed of assignment or composition proposal under Part X of the *Bankruptcy Act 1966* (Cth), all of the debtor's divisible property vests in the trustee of the deed of assignment.

If a trustee needs to be recorded on a title, they will be registered as 'The trustee of the property of [name]'.

A Form 14 – General Request must be lodged with the following:

- an extract from the NPII current at the time of execution of the Form 14;
- a statutory declaration by the trustee identifying the debtor as the registered owner or holder of the interest.

If a trustee under a Part X deed of assignment or composition proposal does not seek to be registered on the title, s. 268(2)(f) of the Bankruptcy Act requires the debtor to execute all documents relating to property assigned by the deed of assignment or its disposal as directed by the trustee or by order of a court of competent jurisdiction. In any transfer executed by the debtor, the consideration clause should indicate that the purchase moneys were paid to the trustee under the deed of assignment pursuant to s. 214 of the Bankruptcy Act, e.g.:

'[Amount] paid to [name] as trustee of [name] (a debtor) under deed of assignment executed pursuant to s. 214 of the *Bankruptcy Act 1966* (Cth) on the [day] day of [month] [year] by [name], the receipt of which sum is acknowledged by the trustee'.

The deed of assignment must be deposited.

A consent and direction by the trustee in Form 18 – General Consent is also required.

Controlling Trustee under Part X of the Bankruptcy Act 1966 (Cth)

[14-2230]

A person who does not want their estate to be sequestrated may enter into a deed of assignment or arrangement or a composition under Part X of the Bankruptcy Act. The person may sign an authority in favour of a trustee or solicitor in accordance with Form 13 (Administrative Forms) of the Bankruptcy Regulations 1996 (Cth). That authority empowers the trustee, solicitor or the Official Trustee to call a meeting of their creditors and to take control of their property (s. 188 of the Bankruptcy Act). Once the authority becomes effective the trustee or solicitor becomes a controlling trustee by force of s. 188(6) of the Bankruptcy Act.

The controlling trustee may deal with the debtor's property in any way that is in the interest of the creditors (s. 190(2)(d) of the Bankruptcy Act). The controlling trustee has the same powers as a duly constituted attorney of the debtor.

Any instrument or document executed by the controlling trustee under this section will be treated as if the controlling trustee had been appointed by the debtor as their lawful attorney (s. 190(4) of the Bankruptcy Act).

²Section 189AB of the Bankruptcy Act creates a statutory charge. That charge is a caveatable interest and a caveat may be lodged by the controlling trustee (see part 11). The grounds of claim in Item 4 of the Form 11 – Caveat should make reference to s. 189AB of the Bankruptcy Act.

Powers of a Trustee [14-2240]

Section 134 of the *Bankruptcy Act 1966* (Cth) authorises the trustee of a bankrupt to sell, lease or mortgage property or to execute a power of attorney. ¹While there are no specific provisions to grant or accept an easement, this is regarded as acceptable if it improves the value of the property. The Registrar will register these instruments or documents without enquiry.

Section 190 of the Bankruptcy Act authorises the controlling trustee of a debtor to act in the name of the debtor as if duly appointed as the debtor's attorney to deal with relevant property of the debtor in any way that will be in the interests of creditors in the opinion of the controlling trustee.

Transfers by trustees to themselves are improper without leave of the court (Schedule 2, s. 60-20 of the Bankruptcy Act).

Annulment of Bankruptcy

[14-2250]

Where a bankruptcy is annulled, the property which has not been sold by the trustee in bankruptcy reverts to the bankrupt, subject to any order of the court directing that the property should vest in an appropriate person.

The former bankrupt or the person in whom the property is vested by the court order must lodge a Form 14 – General Request accompanied by an extract from the NPII current at the time of execution of the Form 14.

See Example 15.

If the trustee of a bankrupt or their solicitor executes the Form 14 no further evidence is required to be deposited.

If the former bankrupt or their solicitor executes the Form 14, the following evidence must also be deposited:

- (i) A Form 18 General Consent to the instrument or document, executed by the trustee; or
- (ii) A statutory declaration, by the trustee, stating that the former bankrupt is entitled to be registered as owner or holder of the property.

Disclaimer [14-2260]

Disclaimer of Freehold Land under the *Land Title Act 1994* or a Lease or Licence under the *Land Act 1994* by a Trustee of a Bankrupt

Pursuant to s. 133 of the *Bankruptcy Act 1966* (Cth), notwithstanding the trustee of a bankrupt (trustee) has or has not become the registered owner of land or the holder of a lease or licence of a bankrupt under the Land Act, the trustee may disclaim freehold land or a lease or licence under the Land Act which is unsaleable or not readily saleable or burdened with onerous covenants.

If the trustee is disclaiming freehold land or a lease or licence under the Land Act, the trustee must notify the Registrar by lodging a Form 14 – General Request (deposited as an Administrative Noting Miscellaneous). This request must be signed by the trustee or a solicitor for the trustee and supported by a notice of the disclaimer pursuant to s. 133 of the Bankruptcy Act.

Evidence by way of a current National Personal Insolvency Index extract that is dated less than two weeks before, or any time after execution of the Form 14 to validate the trustee's right to disclaim must be deposited.

The administrative advice will alert interested parties that all rights, interest and liabilities of the bankrupt in the freehold land or the lease or licence under the Land Act are terminated.

Lodgement fees are not applicable. A duty notation is not required.

Disclaimer of a Freehold Lease or a Sub-Lease under the Land Act 1994 by a Trustee of a Bankrupt

A trustee of a bankrupt (trustee) may disclaim a freehold lease or a sub-lease under the Land Act, which is unsaleable or not readily saleable or burdened with onerous covenants, without the leave of the court only if:

- the trustee has given written notice of the intention to disclaim the freehold lease or the sub-lease under the Land Act to the lessor and any sub-lessees; and
- the notified persons have not, within 28 days of the notice, required the trustee to apply to the court for leave to disclaim the freehold lease or the sub-lease under the Land Act.

To give effect to s. 133(2) of the *Bankruptcy Act 1966* (Cth), a Form 14 – General Request to register the disclaimer must be lodged. The request may be made by the lessor.

The following must be deposited with the request:

- Evidence by way of a current National Personal Insolvency Index extract that is dated less than two weeks before or any time after execution of the Form 14 to validate the trustee's right to disclaim.
- A statutory declaration where the trustee declares that:
 - (1) the bankrupt is one and the same person as the registered lessee of the freehold lease or sub-lessee of the sub-lease under the Land Act being disclaimed;

- (2) the trustee has given notice of intention to disclaim the freehold lease or the sub-lease under the Land Act to all interested parties pursuant to s. 133(4) and regulation 6.10 of the Bankruptcy Act, and
- (3) no interested party has, within 28 days of the notice to disclaim, served notice requiring the trustee to apply to the court for leave to disclaim the freehold lease or the sub-lease under the Land Act.

Lodgement fees are applicable.

A duty notation is required if the term of the lease commenced prior to 1 January 2006.

Disclaimer of Freehold Land under the *Land Title Act 1994* or a Lease or Licence under the *Land Act 1994* by a Company Liquidator

If the company liquidator is disclaiming freehold land or a lease or licence under the Land Act, the liquidator may notify the Registrar by lodging a Form 14 – General Request (deposited as an Administrative Noting Miscellaneous), supported by a copy of the Notice of Disclaimer (a Form 525 under the Corporations Regulations 2001 (Cth)).

A statutory declaration by the liquidator as to the service of notice of the disclaimer and any response received (s. 568A(1)(b) of the *Corporations Act 2001* (Cth)) must be deposited with the Form 14.

The administrative advice will alert interested parties that all rights, interest and liabilities of the company in the freehold land or the lease or licence under the Land Act are terminated.

Lodgement fees are not applicable. A duty notation is not required.

Disclaimer of a Freehold Lease under the *Land Title Act 1994* or a Sub-Lease under the *Land Act 1994* by a Company Liquidator

If a company liquidator is disclaiming a freehold lease or a sub-lease under the Land Act, a Form 14 – General Request, supported by a copy of the Notice of Disclaimer (a Form 525 under the Corporations Regulations 2001 (Cth)) must be lodged to notify the Registrar of the disclaimer. The request may be made by the lessor.

A statutory declaration by the liquidator as to the service of notice of the disclaimer and any response received (s. 568A(1)(b) of the *Corporations Act 2001* (Cth)) must be deposited with the Form 14. A lessor may make this declaration if the liquidator is unwilling to do so provided the relevant lease has no affected interests e.g. mortgages and sub-leases.

Where a lease being disclaimed has an affected interest, evidence that the Notice of Disclaimer was served on that party is also required to be deposited. A period of 14 days from when the Notice of Disclaimer was served is required to have elapsed before registration of the Form 14 under s. 568C(3) of the Corporations Act.

Lodgement fees are applicable.

A duty notation is required if the term of the lease commenced prior to 1 January 2006.

Note: The Corporations Act does not provide authority for a notice under s. 443B by a person acting in the capacity of an administrator (Form 509B) or a notice under ss. 419A(3) by a controller for a company (Form 503) to disclaim a lease. Where the lessor is unable to obtain a Notice of Disclaimer (Form 525) from a person acting in the capacity of liquidator, then a copy of the Form 509B or Form 503 may be used by the lessor as part of the basis for determining the lease instead.

Court Order to vest Disclaimed Freehold Land under the *Land Title Act 1994* or a Lease or Licence under the *Land Act 1994*

The court may order that freehold land or a lease or licence under the Land Act disclaimed by a trustee of a bankrupt or a company liquidator (s. 568F(1) of the *Corporations Act 2001* (Cth)) is vested in a person considered to be entitled. The freehold land or a lease or licence under the Land Act is vested by lodging a Form 14 – General Request supported by a copy of the court order vesting the property (see [60-1030]). The applicant must be the person in whom the court has ordered that the property be vested.

Lodgement fees are applicable. A duty notation is required.

Charge under s. 139ZN or 139ZR of the Bankruptcy Act 1966 (Cth)

[14-2270]

A request to register a charge under s. 139ZN or 139ZR of the Bankruptcy Act is required to be lodged in Form 14.

The certificate required under ss. 139ZN(4) or 139ZR(4) that identifies the property the subject of the charge and the name of the current appointed Trustee of the Bankrupt must be deposited with the request.

The applicant must be the current appointed Trustee identified in the certificate. An extract from the National Personal Insolvency Index that is dated less than two weeks before, or any time after, execution of the Form 14 that evidences that the applicant is the trustee for the bankrupt referred to in the certificate must be deposited with the request (see [60-1030]).

Lodgement fees are payable, however, a duty notation is not required.

^{1,2}Interest for Life [14-2280]

To record that the holder of an interest for life has died or relinquished all rights, a completed Form 14 - General Request must be registered. On registration of the Request, the trust created for the life of the beneficiary ends and the title reverts to the registered owner.

Death of life tenant

Where the holder has died, the request must be completed to advise of the death and a copy of the death certificate deposited (see [60-1030] for information about depositing supporting documentation).

Lodgement fees are payable.

See Example 16.

Relinquishment

Where the holder relinquishes all rights, the request must be completed to advise the details of the relinquishment and a copy of the executed document of relinquishment deposited (see [60-1030] for information about depositing supporting documentation).

Lodgement fees are applicable and a duty notation is required.

^{1,2}Application for Title by Adverse Possession

[14-2290]

In certain circumstances, a party may claim title to land, although that party is not the registered owner.

The authority to make an application for title by adverse possession and the provisions governing it are to be found in ss. 98 to 108B (Division 5 of Part 6) of the *Land Title Act 1994*.

Reference material regarding the common law requirements for adverse possession include the following texts (or later editions of these texts):

- (1) Megarry & Wade *The Law of Real Property*, 6th edn, Thomson Sweet & Maxwell, 2003.
- (2) Butt, P, *Land Law*, 5th edn, Thomson Lawbook Co, 2005.
- (3) Bradbrook, A, MacCallum, S and Moore, AP, *Australian Real Property Law*, 4th edn, Thomson Lawbook Co, 2007.
- (4) Wallace et al, *Real Property Law in Queensland*, 4th edn, Thomson Reuters, 2015.

The time for bringing an action to recover a lot is 12 years from the accrual of the right of action where the person entitled to recover possession is *sui juris* (s. 13 of the *Limitation of Actions Act 1974*) and where such person is not *sui juris*, six years from his or her ceasing to be under a disability, up to a maximum of 30 years from the accrual of the right of action (s. 29 of the Limitation of Actions Act). If the true owner's identity is not established it will not expire until 30 years after the adverse possessor went into possession.

In this regard s. 29 of the Limitation of Actions Act simply extends the limitation period until any possible claim to true ownership has been barred. See *Re Johnson* [2000] Qd R 502.

Therefore, in most cases, due to the operation of s. 29 of the Limitation of Actions Act an applicant for title by adverse possession will have to establish that he or she has been in adverse possession of the lot for 30 years.

An applicant must demonstrate that the common law requirements for adverse possession are satisfied.

In general it is possible to determine if possession is adverse from the circumstances under which possession was taken, the acts of user relied upon by the applicant and the intention of the adverse possessor. This latter consideration is important, especially where the acts relied upon as constituting adverse possession are equivocal. A person claiming to have taken adverse possession must be more than a persistent trespasser.

The control exercised over the land must be continuous and uninterrupted for the whole of the limitation period. If this is not the case, the limitation period ceases to run against the person to whom it accrues (s. 19(2) of the Limitation of Actions Act).

Acts of control include the payment of rates, the construction of improvements, the erection of fencing and the carrying out of maintenance.

The applicant's statutory declaration in support of the Form 14 – General Request should declare to the following facts, giving sufficient detail to allow an assessment to be made as to whether the common law requirements for adverse possession are met:

- (1) The particulars of the possession upon which the application is based.
- (2) The manner and extent to which the land has been used and occupied.
- (3) The nature of all improvements of the land.
- (4) The extent and manner in which the land is enclosed.

- (5) The acts of ownership upon which the adverse possession is based.
- (6) The time when the improvements and fencing were erected and by whom and the persons who maintained such improvements, fencing etc.
- (7) Whether the applicant has been assessed as owner and/or paid the rates on the land.
- (8) Whether there are any documents or evidence of title affecting the said land under the control or possession of the applicant other than those listed in an attached schedule.
- (9) That no person other than the registered owner has any claim, estate or interest at law or in equity in the said land, save and except those mentioned in an attached schedule.
- (10) The names and addresses of the owners and occupiers of all lands contiguous to the subject land as far as is known to the applicant in an attached schedule.

The application should be supported by:

- (1) A statutory declaration by at least two disinterested persons who are familiar with the history of the land for the required period setting out, from their own knowledge and observation, the actual use and occupation of the land by the applicant and his/her predecessors in title during the period.
- (2) A letter from the local authority stating in whose name the rates were assessed and by whom the rates were paid for the period in question, or other documentary evidence of payment of rates for that period. If the documentary evidence consists of rates notices and/or receipts, the information should also be summarised in the form of a table showing rating periods, amounts and payment dates in chronological order.

Lodgement fees apply to the Request and any **successful application** executed after 1 March 2002 will require a notation of the payment of transfer duty before it can be registered. To facilitate this requirement a notification will be forwarded to the lodger of the application during the advertising period to allow for a transfer duty notation to be endorsed.

Before registering the applicant as an adverse possessor, the Registrar requires the applicant to give public notice of their request. For information about advertising see [60-0830].

A successful application requires the creation of an indefeasible title in the applicant's name and the prescribed fee for the creation of the new title is payable.

A person claiming an interest in a lot which is the subject of an application by adverse possessor may lodge a caveat pursuant to s. 104 of the Land Title Act.

See Example 17.

Deregistered Company

[14-2300]

^{1,2}Company Deregistered Prior to the *Companies Act 1961*

Pursuant to s. 300 of the Companies Act, when a company was dissolved, all property and rights whatsoever vested in the company immediately before its dissolution shall be 'deemed to be *bona vacantia*, and shall accordingly belong to the Crown'.

However, during this period the Crown could not hold freehold land or an interest in freehold land. It was not until the *Queensland Government Land Holding Amendment Act 1992*, which inserted s. 15A into the *Real Property Act 1861*, that "The Crown in right of the State may, under this Act, acquire, hold and deal with land under the name 'Queensland Government'."

When dealing with the property of a company that was deregistered prior to 1 July 1962, a Form 14 – General Request executed by a person authorised to sign on behalf of the Crown, together with evidence of the dissolution, may be lodged to vest the property in the name of the State of Queensland (represented by the Department of Justice and Attorney General).

Upon registration the title is fully cancelled and the property becomes unallocated State Land under the *Land Act 1994*.

Lodgement fees are not applicable.

When dealing with the lease of a company that was deregistered prior to 1 July 1962, see part 8, esp. [8-2040].

Company Deregistered under the Australian Securities and Investments Commission (ASIC)

The property of a deregistered company vests in ASIC pursuant to s. 601AD of the *Corporations Act 2001* (Cth). If it is intended that the vesting be recorded on the title, a Form 14 – General Request is lodged to notify the Registrar. The property is then registered in the name of the ASIC. Upon registration, ASIC has power to deal with the property in any way (s. 601AE of the Corporations Act).

When dealing with the property of a deregistered company that has vested in ASIC, an instrument may be lodged which disposes of the property of the company, executed by ASIC, together with evidence that the company is deregistered, without the necessity of vesting the property in the name of ASIC on the title. Lodgement fees are payable.

²Foreclosure and Vesting

[14-2310]

A mortgagee, upon default by the mortgagor under the mortgage, may, subject to the terms of the mortgage, seek a foreclosure order under s. 78(2)(c)(ii) of the *Land Title Act 1994*. If the Court grants a foreclosure order, the mortgagor is no longer able to exercise its right of redemption and the title vests in the mortgagee.

Usually, such orders stipulate a time by which the mortgagor must repay the total amount owing under the mortgage and if the mortgagor defaults, foreclosure occurs and the title vests in the mortgagee.

The mortgagee then lodges a Form 14 – General Request to Register Order of Foreclosure and Vesting (also called a Request to Vest).

The following practice requirements apply:

- the applicant in Item 5 must be the mortgagee in whom the title will vest;
- a copy of the order certified by the Court must be deposited with the Form 14;
- if the court order stipulates conditions for foreclosure and vesting to occur a statutory declaration from the mortgagee or their solicitor declaring that the conditions have been met must be deposited; and
- the Form 14 must have a duty notation.

Registry lodgement fees are payable.

See Example 18.

^{1,2}Dedication of Road by Notice

[14-2315]

Section 54(1) of the *Land Title Act 1994* allows for the dedication of the whole of a lot as a road for public use, by registration of a dedication notice. The form of a dedication notice is by way of a Form 14 – General Request.

Part of a lot may **not** be dedicated as a road for public use under s. 54 of the Land Title Act.

Item 6 of the Form 14 must request that 'the within land be dedicated as road pursuant to s. 54(1) of the Land Title Act. The form must be executed by registered owner or their solicitor.

A dedication notice (Form 14) must be accompanied by the approval of the relevant planning body, and typically this will be by way of a Form 18 – General Consent. Alternatively a letter on the appropriate letterhead from the relevant planning body may be deposited with the Form 14.

If the land to be dedicated is subject to any interests e.g. easements, leases, profits, etc., consent by way of a Form 18 – General Consent of the grantee/lessee of that interest is also required to be deposited with the Form 14.

The dedication of the lot as road takes effect from the day the dedication notice is registered.

Lodgement fees apply. A duty notation is not required.

A constructing authority having acquired fee simple land for road purpose under s. 12B of the *Acquisition of Land Act 1967* may dedicate a lot as road by registering a dedication notice. A dedication notice must be made on a Form 14 –General Request and be for the whole of a lot.

Item 6 of the form must request that 'the within land be dedicated as road pursuant to s. 12B of the *Acquisition of Land Act 1967*'. The form must be executed by the constructing authority or their solicitor.

Lodgement fees do not apply. A duty notation is not required.

¹Resumption [14-2320]

Generally

A constructing authority, within the meaning of the *Acquisition of Land Act 1967* has power to take land or an interest in land (for example, an easement) for a purpose stated in the schedule of the Act.

If a resumption relates to only part of a lot or the interest being taken cannot be described by reference to an existing description, a plan identifying the land or interest is required to be registered.

Registration of the Form 14 – General Request records the resumption of land or interest in the freehold land register or the relevant State land register.

The consent of any registered proprietor e.g. mortgagee whose interest is affected by a resumption is not required.

Lodgement fees apply to forms except where the constructing authority is the State. (s. 6(7)(a) of the Land Title Regulation 2015 or s. 87(5)(a) of the Land Regulation 2020). The form must have a duty notation.

Resumption of an Easement

A Form 14 – General Request to record the resumption and a copy of the taking of easement notice are required to be lodged.

Where an interest in land, being an easement is resumed and the resumed easement intersects or follows an existing easement registered under the *Land Title Act 1994* or *Land Act 1994*, the prior registered easement continues to exist and the resumed easement is subject to the former's covenants.

²Resumption of Freehold Land by a Constructing Authority

A Form 14 – General Request to record a resumption of freehold land and a copy of the taking of land notice (gazette notice) are required to be lodged.

Once land has been resumed, there may be a following action to dedicate the land as road.

The publishing in the gazette of the taking of land notice cancels all registered interests in the land including mortgages, leases and easements and identifies the land taken and the manner in which the land is to be held by the constructing authority.

If, for example the wording of the taking of land notice states:

'the land is taken by [Name of Department] as constructing authority for the State of Queensland for [a public purpose] as from [Date] and vests in the State of Queensland'

the lot becomes unallocated State land and is no longer recorded in the Freehold Land Register. Or, if for example the wording of the taking of land notice states:

'the land is taken by [Name of Department] as constructing authority for the State of Queensland for [a public purpose] as from [Date] and vests in the State of Queensland' for an estate in fee simple'

the lot taken will be recorded in the Freehold Land Register in the name of the State with reference to the representative department.

³Resumption of a Lease under the *Land Act 1994*

A Form 14 – General Request to record the resumption of a lease under Chapter 5 Part 3 Division 1 of the Land Act and a copy of the taking of leasehold interests in land notice (gazette notice) are required to be lodged.

Once the lease has been resumed the land becomes unallocated State land.

The publishing in the gazette of the taking of leasehold interests in land notice cancels all registered interests in the land including mortgages, leases and easements.

Revocation of Resumption

A revocation can only be considered if compensation has not been determined or paid.

A resumption may be revoked by publishing a revocation proclamation in the government gazette. To give effect to the revocation in the register, a Form 14 – General Request by the constructing authority to request revocation of resumption must be registered. A copy of the revocation notice must be deposited with the request.

See Example 19.

Vesting Order

By Proclamation [14-2330]

A proclamation may vest land in the State, a statutory body representing the State or a local government.

A Form 14 – General Request to Vest must be lodged to vest the land in the name identified in the proclamation.

The following practice requirements apply:

- the applicant in Item 5 must be the person in whom the land is vested by the proclamation;
- a copy of the proclamation must be deposited with the Form 14; and
- the Form 14 must have a duty notation.

Registry lodgement fees are payable unless exempted by the legislation that authorises the vesting.

By Order of the Court

[14-2332]

A Court may order that a lot or an interest be vested in a person other than the registered owner or holder.

To record such an order on the register a Form 14 – General Request to Register Order of the Court (also called a Request to Vest) must be lodged.

The following practice requirements apply:

- the applicant in Item 5 must be the person in whom the lot or interest is vested;
- a copy of the order certified by the Court must be deposited with the Form 14; and
- the Form 14 must have a duty notation.

Registry lodgement fees are payable.

Vesting in a Trustee

[14-2335]

A Form 14 – General Request to Register Order of the Court (also called a Request to Vest) must be lodged to give effect to a vesting order made under the *Trusts Act 1973* or another Act.

The following practice requirements apply:

- the applicant(s) in Item 5 must be the trustee(s) in whom the land is vested by the vesting order;
- a copy of the vesting order certified by the Court must be deposited with the Form 14; and
- either:
 - an original Form 20 Trust Details Form (see [51-4100]); or

all documents that create the trust upon which the interest is vested;

must be deposited with the Request. For information about depositing supporting documentation see [60-1030].

[14-2340] deleted

Request for Determination of Lease

[14-2350]

In this numbered section a reference to a lease is taken to include a reference to a lease or sublease under the *Land Title Act 1994* or a sublease or sub sublease under the *Land Act 1994*.

Under s. 124 of the Property Law Act 1974

Usually, a lessor has an express power granted in the lease to re-enter and take possession of the premises where the lessee has defaulted under the terms of the lease. Section 107 of the Property Law Act implies into the lease a provision that the lessor may re-enter. Section 68 of the Land Title Act or s. 339 of the Land Act may also be invoked for this purpose. A Form 14 – General Request for Determination of the lease is required to be lodged to remove the lease from the title.

Proof of the re-entry and taking of possession by the lessor must be provided to the Registrar.

If a court order for re-entry and possession has been issued, a copy of the order must be deposited with the Form 14. If court action has not been taken, a declaration by the lessor or a person authorised by the lessor is required, together with evidence of the lessee's default under the lease and the demand for remedy of that default. Appropriate evidence is a photocopy of the completed Form 7 under the Property Law Act – Notice to Remedy Breach of Covenant. The declaration must set out the circumstances of repudiation by the lessee or the facts and circumstances of the re-entry and possession.

The Request must have a duty notation if the lease commenced before 1 January 2006. Lodgement fees are applicable.

The interests of existing sub-lessees or sub-sub lessees may also be determined by being included in the same Request, providing the relevant evidence is deposited.

Company Deregistered under the Australian Securities and Investments Commission (ASIC)

If the lessor re-enters and takes possession of premises leased to a company that has been deregistered, a Form 14 – General Request should be lodged to record the re-entry, supported by a Form 20 – Declaration detailing the facts and circumstances of the default; including:

- the lessee has defaulted;
- the lessor has re-entered and taken possession;
- the lessee company is deregistered; and
- notices have been served on the ASIC.

Copies of notices served on ASIC and a search from ASIC evidencing the defunct status of the lessee company are also required to be deposited.

Note – The unreported decision of Dowsett J in the matter of the *Corporations* (Queensland) Act 1990 and Hassell Holdings Pty Ltd (Supreme Court of Queensland,

No 20 of 1994) held that a mortgagee exercising a power of sale could serve notice of default on ASIC.

Lodgement fees are payable. The Request must have duty notation if the lease commenced before 1 January 2006.

Re-entry by Lessor by Repudiation

A request to record the re-entry by the lessor for repudiation is made in Form 14 – General Request. Item 6 of the Form 14 should state the lease is determined for common law repudiation. The request must be supported by statutory declaration/s, which must clearly:

- (1) State that the lease was determined for common law repudiation and not pursuant to a right of re-entry in the lease.
- (2) Provide evidence of the conduct of the lessee that amounted to a repudiation (for example, the lessee left the premises (in the case of land) or abandoned the water allocation on a particular date without consent and has not returned. The lessee may have also removed or abandoned some or all of its fixtures, fittings and stock).
- (3) Provide evidence of the conduct of the landlord that amounted to an acceptance of the repudiation (for example the lessor re-took possession of the premises or water allocation on a particular date after the lessee abandoned. The lessor may have also relet premises or water allocation/s to a new lessee etc.).

Lodgement fees are payable. The Request must have duty notation if the lease commenced before 1 January 2006.

There is no requirement to provide a copy of a notice of default under s. 124 of the Property Law Act to the Registrar where the lease is determined for repudiation at common law.

Recording Vesting in an Incorporated Association

[14-2360]

A Form 14 – General Request is lodged in relation to incorporated associations in the following situations:

• Where land or an interest formerly held by trustees is to be vested in the name of an incorporated association under the *Associations Incorporation Act 1981* (as amended) a Form 14 – General Request is required.

See Example 24 and notations.

- Where two or more incorporated associations amalgamate, a Form 14 General Request is lodged by the secretary of the new association requesting that the land or interest held by the previous associations be vested in the name of the new association. The Form 14 General Request is executed by the secretary of the new association and is lodged, together with a certified copy of the certificate of incorporation of the new, amalgamated association. Land or interests previously held by the prior associations will now be recorded as being in the name of the new association. A duty notation is not required.
- Where a body which holds letters patent under the (now repealed) *Religious Educational and Charitable Institutions Act 1861* (repealed by No 74 of 1981, s. 4, sch 1) incorporates, a request to vest the land or interest so held in the association is lodged. The Form 14 General Request is executed by the secretary of the association and is lodged with a certified copy of the certificate of incorporation of that body. A duty notation is not required.

- Where an incorporated association is cancelled, a Form 14 General Request is lodged requesting the property of the association to be vested in the Public Trustee of Queensland. The Form 14 General Request is lodged with a copy of the Order in Council vesting the property in the Public Trustee. Alternatively, the Governor in Council may, by an Order in Council, vary the trusts and vest the property in another body or party. In this case, a Form 14 General Request is lodged, together with a copy of the Order in Council. A duty notation is not required in either case.
- Where a receiver and manager appointed by a mortgagee executes an instrument or document for an association under the Associations Incorporation Act, a copy of the deed of appointment certified by a solicitor is required as evidence of the appointment.

Recording Vesting under the Returned & Services League of Australia (Queensland) Branch) Act 1956

The Returned & Services League of Australia (Queensland Branch) Act provides that upon the passing of a resolution by any district branch or sub-branch adopting the Act, any land held by that district branch or sub-branch or by any person/s on behalf of the district branch or sub-branch becomes vested in the branch or sub-branch in the name of 'Trustees of the Returned & Services League of Australia, (Queensland Branch) [name of sub-branch/district branch, as the case may be] Sub-Branch/District Branch [as the case may be]'. To record such a vesting, a Form 14 – Request to Vest must be lodged, together with a certificate that a resolution adopting the Act has been passed by the district branch or sub-branch, showing the **date of adoption** of the Act and signed by the president and secretary of the district branch or sub-branch (s. 3 of the Returned & Services League of Australia (Queensland Branch) Act).

No lodgement fees are payable and a duty notation is not required.

[14-2370] and [14-2380] deleted

Trustee [14-2390]

A lot or an interest can be held by a registered owner or holder as trustee for one or more other parties. If no appointment of a new trustee is involved, the instruments or documents required to be lodged for registration in the registry in certain circumstances are as follows:

- where a trustee dies: a Form 4 Record of Death (see part 51 Trusts, esp. [51-2060] to [51-2090]); and
- where a trustee retires or is discharged: a Form 14 General Request to record retirement or discharge, together with an original Form 20 Trust Details Form (see [51-4100]) or documentary evidence, see Example 22.

Lodgement fees apply.

A duty notation is required on a retirement or discharge.

If the appointment of a new trustee is to be simultaneously recorded, the appropriate instrument or document is a Form 1 – Transfer (see part 1 – Transfer, esp. [1-2400] to [1-2420]).

Legal and Beneficial Interests Merge

[14-2400]

From time to time the situation will arise where a person (A), being registered on the title as 'devisee in trust' or 'personal representative', is also the sole beneficiary under the will of the deceased or is the only person entitled to the deceased's estate under the rules of intestacy.

Where A has discharged all required executorial duties, other than having effected the transfer, then the property is held by A as trustee. The law is well settled that one cannot be a trustee for oneself, and so the doctrine of merger operates to merge the beneficial and legal estates.

Where A is registered as 'devisee in trust' or 'personal representative' and is alive, but is the sole beneficiary under the will and is entitled to be registered as 'devisee', the property may be dealt with in the following manner:

A Form 14 – Request to Record a Merger of estates should be lodged, supported by a declaration by A to the effect that he/she (as 'personal representative') has effected all executorial duties in respect of the administration of the estate of the deceased proprietor, but has not effected a transfer to himself/herself. See Example 23. A duty notation is required.

When A is registered as 'devisee in trust' or 'personal representative' and is deceased, but is the sole beneficiary under the will and is entitled to be registered as 'devisee' a Transmission Application must be lodged (see Part 5 [5-2030]).

¹Application by Local Government under Chapter 4 Part 12 Division 3 of the Local Government Regulation 2012 [14-2410]

Where land, or a lease under the Land Act 1994 with overdue rates is:

- submitted for sale by auction but the land is not sold, the land is taken to have been sold to the local government; or
- valueless or not worth selling;

a local government can apply to be registered as owner of the land, or holder of the lease under the Land Act.

An application to register land, or a lease under the Land Act in the name of a local government must be in a Form 14 – General Request.

Lodgement fees are payable and a duty notation is required.

²If the application is over the whole of the land, a new indefeasible title will not be created. However, if the land is held in separate titles by tenants in common, or is part of an existing indefeasible title, a new indefeasible title must be requested and applicable fees paid.

See Example 25.

¹Change of Department Representing the State of Queensland

[14-2420]

A change of a title from one representative department to another, within the State of Queensland, is **not** a transfer of title. As no interest is passing, a Form 1 – Transfer is **not** appropriate.

A Form 14 – General Request to record a change of the department representing the State is the appropriate form even where there is a shift of responsibilities to a different department.

The address for service of notices to the applicant must be inserted in Item 5.

Item 6 of the Request must provide the full circumstances of the change and include where applicable:

- a reference to the relevant legislative authority, if the change is by way of a statutory vesting; or
- details of relevant Administrative Arrangements Order(s), if the change is by way of a machinery of government change; or
- details of any agreement, the payment of money or other arrangement, if there is a shift of responsibilities to a different department.

Lodgement fees are not applicable. A duty notation is required for only a statutory vesting.

¹Removal of a Profit a prendre

[14-2425]

If the specified period of time has expired or the event upon which it is based has happened, then a profit a prendre may be removed under the provision of s. 97L(3) of the *Land Title Act* 1994 or s. 373O(3) of the *Land Act* 1994.

The removal is lodged in a Form 14 – General Request. Any interested party can apply. If the removal is based upon the happening of an event then evidence that clearly establishes the occurrence of that event must be deposited.

Lodgement fees are not applicable. A duty notation is not required.

See Example 26.

¹Order of the Court Modifying or Extinguishing an Easement

[14-2430]

If the court makes a direct order for the extinguishment of an easement or modification of the covenants to an easement, without requiring the participation of the parties to the court application to execute appropriate documentation to give effect to the order (pursuant to s. 181 of the *Property Law Act 1974*), the appropriate instrument or document to be lodged is a Form 14 – Request to Record an Order of the Court, made by either the grantor or the grantee of the easement.

^{1, 2}Request to Record Reservation of Name for a Community Titles Scheme

^{1,2}Reservation of Name for Community Titles Scheme

[14-2500]

A plan for a community titles scheme may not be accepted for lodgement if the name has been reserved or used for another community titles scheme.

An application to reserve, extend or withdraw a reservation of name for a proposed community titles scheme must be made by lodging a Form 14 – General Request. Only one name is to be reserved over any one parcel of land unless the Registrar is satisfied that an appropriate reason is given for example, the names being reserved are for a layered scheme. However, a name may be recorded over more than one parcel if all the parcels are to be included in the same scheme.

The Request may be made by the registered owner of the land or by another party on behalf of the proposed development. It must specify the name to be reserved for the proposed scheme and should also clearly identify the parcels to be included in the scheme land.

Prior to applying for reservation of a name for a community titles scheme, a search of previously reserved and registered names should be undertaken to ensure the envisaged name is available for reservation.

The reservation period is initially two years from the date of lodgement, however, it may be extended by a further one year if an application for extension is lodged during the initial two year period. A reservation ends if the applicant withdraws the reservation or a community titles scheme is established on the scheme land using the reserved name.

See Example 27.

[14-2510] to [14-2520] deleted

^{1,2}Duplication of Names

[14-2530]

Names may be duplicated or similar only with the prior written approval of the Registrar. Depending on the circumstances, approval may be given subject to either:

- the written consent of the body corporate of the existing scheme; or
- a declaration stating that:
 - the name for the scheme being reserved is not in the same locality as the
 existing scheme, i.e. not in the same town or city or is not within 100 kilometres
 of the existing scheme; and
 - the existing scheme has been established for some time and is not currently being marketed.

The circumstances may also require other special conditions to be complied with before approval is given.

^{1,2}Extension of Reservation of Name

[14-2540]

The period of reservation of name for a proposed scheme may be extended for a further period of one year provided the request to extend the reservation of name is lodged before the expiry of the term of the original reservation of name.

The request to extend reservation of a name must be made by the person who originally requested reservation of that name.

If the period of time for the original reservation of a name has expired a new request for reservation of the name may be lodged using the name previously reserved, providing a scheme has not been established using that name.

1,2Withdrawal of Reservation of Name

[14-2550]

A name that has been reserved for a proposed community titles scheme may be withdrawn. The person who originally requested that the name be reserved must be the applicant for the request to withdraw the reservation of that name.

Request to Record Community Management Statement

^{1,2}Community Management Statements

[14-2600]

The following items are required to be lodged to record a CMS:

- Form 14 General Request with:
 - the CMS in the appropriate form;

- Schedules A to E that have been completed as they apply to the community titles scheme; and
- if planning body notation to the CMS is required (i.e. if an exemption does not apply) a properly completed Form 18C Planning body community management statement notation signed by the planning body; and
- the related plan of subdivision (if applicable).

A Request to Record a First CMS must show the name of the community titles scheme in the following style: 'Brighton Villa community titles scheme'. A Request to Record a New CMS must show the name of the community titles scheme including the community titles scheme number in the following style: 'Brighton Villa community titles scheme 1246'.

It is very important that each CMS is accurate, complete and reliable for the benefit of the owners and other interested parties. As community management statements are important, the Registrar will examine them diligently to ensure they comply with the *Body Corporate and Community Management Act 1997* and the regulations that apply under the Act. The schedules comprise an integral part of the CMS and their compliance will also be examined thoroughly.

There are a number of variations in the appropriate information to be provided in a Form 14 – Request to Record a First or New CMS explained below.

When completing Item 2 in the Request to Record First CMS, the 'Lot [number] on [Plan reference]' and 'Title Reference(s)' of the lots being surveyed to create the scheme and any other lot/s intended to become scheme land must be inserted. However, for a New CMS, the Request to Record New CMS is recorded only on the title for the common property for the scheme land which should be referred to in Item 2 as follows: 'Common property of Brighton Villa community titles scheme 1246' followed by the title reference only. However, if additional lots are being added to the existing scheme land, the full description and title reference of the additional lots must also be shown.

Both the registered owner(s) and the applicant in a request to register a First CMS are the owner(s) shown on the titles for the scheme land shown in Item 2 of the Request. However, in a New CMS, the body corporate for the community titles scheme is the registered owner and the applicant and should be shown as follows: 'Body corporate for Brighton Villa community titles scheme 1246'.

The request to record a First CMS must also include the address for service of notices on the body corporate. This is not required in a New CMS unless the address is also being changed. The wording of the request in a First CMS should be as follows:

'I hereby request that the first community management statement deposited herewith be recorded as the community management statement for (for example) Brighton Villa community titles scheme and that... (insert full address and postcode)... be recorded as the address for service on the body corporate for the scheme.'

For a request to record a New CMS, the request should be stated as follows:

'I hereby request that the new community management statement deposited herewith which amends schedule(s)... and/or Item 2 regulation module of the existing community management statement be recorded as the community management statement for (for example) Brighton Villa community titles scheme 1246.'

Where a request to record a change of address is included in a request to record a New CMS an additional current <u>regulated prescribed</u> fee is also payable.

The CMS and all sheets that comprise schedules to it must be numbered sequentially beginning with the CMS as 'Page 1 of ... pages'. More than one schedule may be contained on a sheet. With the exception of any sketch plans that are included and which may be prepared on international A3 paper folded to A4 size, the CMS must conform to the requirements set out in part 59 esp. [59-2000] to [59-2060]. See part 45 for detail of CMS, esp. [45-2140] to [45-2320].

See also Example 28.

[14-2610] deleted

Request to Record Change of Address for a Community Titles Scheme

^{1,2}Change of Address of Body Corporate

[14-2700]

This address for service of the body corporate is an integral component of every Request to Record First CMS that is lodged for a community titles scheme. The address disclosed in the First CMS is recorded on the indefeasible title for the common property.

That address may be changed by the body corporate lodging either a Request to Record Change of Address for Body Corporate in a Form 14 – General Request or as part of a request to record a New CMS.

A lodgement fee is applicable; however, there is no additional fee for lodging through the post.

See Examples 29, 30 and [14-2600].

Update of a Registered Power of Attorney

[14-2800]

A registered power of attorney may require updating following a change of name of a principal and/or an attorney, or following a change to the description of the property identified in the power of attorney. For an update of a registered power of attorney to record a change of a company name, the evidence provided must contain the date the change of name of the company was effective from, as this date is required to be entered into the power of attorney register. Updating the power of attorney will facilitate prompt registration of later transactions signed under the power of attorney.

Note: *Changed* names of attorneys resulting from incorrectly prepared documentation cannot be corrected. A new Power of Attorney must be lodged. The incorrect power of attorney should be revoked.

A power of attorney may be updated by the registration of an instrument or document to record the change. Form 14 – General Request is appropriate for the purpose. Copies of supporting evidence certified by the issuing agency must be deposited with the request. For information about options for deposit of supporting evidence see [60-1030]. If an update is required to be recorded against more than one registered power of attorney, separate requests are required to update each registered power of attorney. Evidence that has already been deposited in the registry may be referred to in item 5 in the following manner 'Certificate of change of name [or other evidence] deposited with dealing number [number]'.

A lodgement fee applies for each power of attorney being updated. A duty notation is not required.

See Example 31.

^{1,2}Charge under the *Land Tax Act 2010*

[14-2810]

Section 60 of the Land Tax Act provides that unpaid land tax is a first charge on land and has priority over all other encumbrances. The Commissioner of State Revenue may lodge and register a charge under Part 4, Division 5 of the *Taxation Administration Act 2001*.

Under s. 47B of the Taxation Administration Act, a Form 14 – General Request executed by the Commissioner or delegate must be lodged. A certificate of the Commissioner stating there is a charge over the land for a stated outstanding amount of tax must be deposited with the request.

A duty notation is not required however lodgement fees are applicable.

^{1,2}Removal of Charge under the *Land Tax Act 2010*

[14-2820]

A charge under s. 60 of the Land Tax Act registered against an indefeasible title may be removed only by lodgement of a Form 14 – General Request to remove the charge executed by the Commissioner of State Revenue or delegate.

A duty notation is not required however lodgement fees are applicable.

¹Statutory Charge under the *South-East Queensland Water (Distribution and Retail Restructuring) Act 2009* [14-2825]

Under the provisions of s. 53AX of the South-East Queensland Water (Distribution and Retail Restructuring) Act, the Northern SEQ Distributor-Retailer Authority, the Central SEQ Distributor-Retailer Authority and the Southern SEQ Distributor-Retailer Authority may record a charge over land for overdue water and sewerage charges.

Form 14 – General Request is appropriate for the purpose and should be executed by an authorised delegate of the relevant Distributor-Retailer Authority or a solicitor.

A certificate signed by the Chief Executive Officer stating the distributor-retailer's charge exists over the land must accompany the charge.

A duty notation is not required however lodgement fees are applicable.

¹Removal of Statutory Charge under the *South-East Queensland Water* (Distribution and Retail Restructuring) Act 2009

A charge under s. 53AX of the South-East Queensland Water (Distribution and Retail Restructuring) Act registered against a title may be removed only by the lodgement of a Form 14 – General Request to remove the charge executed by an authorised delegate of the relevant Distributor-Retailer Authority or a solicitor.

A certificate signed by the Chief Executive Officer stating the amount has been paid must be deposited with the release of the charge.

A duty notation is not required however lodgement fees are applicable.

^{1,2}Statutory Charge under the *Retirement Villages Act 1999*

[14-2830]

Creation of Statutory Charge over Retirement Village Land

Section 116 of the Retirement Villages Act (the Act) provides for the creation of a statutory charge over the whole of retirement village land immediately the chief executive of the department administrating the Act registers a retirement village.

The provisions require the chief executive to give written notice of the registration of a retirement village to the Registrar. Section 116(4) of the Act requires that the Registrar must record the charge in the register under the *Land Title Act 1994*.

The charge once recorded in the registry will not be removed from the indefeasible title without lodgement of appropriate documentation. This includes cases where retirement village land the subject of a charge is subdivided to create indefeasible titles for new lots.

Form 14 – General Request is appropriate for the purpose of recording the statutory charge. The Form 14 must identify the retirement village land and be executed by the chief executive or delegate.

No lodgement fees are payable and a duty notation is not required.

Additional Retirement Village Land

Section 117 of the Act provides that when any new land becomes retirement village land additional to the original retirement village land the charge over the original land is released and a charge is created over the original land and the new land. The chief executive as soon as practical after receiving notice by the scheme operator of the change to retirement village land must notify the Registrar of Titles.

A request to release the charge over the original land and a request to register a new charge over all land must be lodged. Form 14 – General Request is appropriate for each purpose. The request to register the new charge must identify all the retirement village land and the day on which the new land became retirement village land. The chief executive or delegate must execute each instrument.

No lodgement fees are payable and a duty notation is not required.

^{1,2}Release of Statutory Charge under the *Retirement Villages Act* 1999

[14-2840]

A statutory charge under s. 116 of the Retirement Villages Act registered against an indefeasible title may only be removed by lodgement of a Form 14 – General Request to remove the charge. The chief executive or delegate must execute the request to remove the charge.

No lodgement fees are payable and a duty notation is not required.

¹Charge under the *First Home Owners Grant Act 2000*

[14-2850]

Section 48 of the First Home Owners Grant Act provides for the Commissioner of State Revenue to recover an amount of money paid in error to an applicant or a former applicant for a first home owner grant. Section 49 authorises the Commissioner of State Revenue to register a charge over an interest in the land on which the home, for which the grant was sought, is fixed.

Form 14 – General Request is appropriate for the purpose and must be executed by the Commissioner or delegate. A certificate, issued by the Commissioner of State Revenue or

delegate, stating that there is a charge over the land under s. 49 of the First Home Owners Grant Act and the amount owed in relation to the charge must be deposited as evidence of the charge.

Lodgement fees apply but a duty notation is not required.

¹Removal of Charge under the *First Home Owners Grant Act 2000* [14-2860]

A charge under s. 49 of the First Home Owners Grant Act registered against a title may only be removed by lodgement of a Form 14 – General Request to remove the charge. A certificate, issued by the Commissioner of State Revenue or delegate, stating the amount owed in relation to the charge over the land has been paid must be deposited as evidence of the payment of the charge. The Commissioner of State Revenue or delegate must execute the request.

Lodgement fees apply but a duty notation is not required.

Charge under the *Duties Act 2001*

[14-2870]

Section 198 of the Duties Act provides that the Commissioner of State Revenue may register a charge over land owned by a corporation to pay outstanding land rich duty payable by a land rich corporation.

Form 14 – General Request is appropriate for the purpose and must be executed by the Commissioner or delegate. A certificate, issued by the Commissioner of State Revenue or delegate, stating that there is a charge under s. 198 of the Duties Act and the amount of land rich duty owed in relation to the charge over the land must be deposited as evidence of the charge.

Lodgement fees apply but a duty notation is not required.

Removal of Charge under the *Duties Act 2001*

[14-2880]

A charge under s. 198 of the Duties Act registered against a title may only be removed by lodgement of a Form 14 – General Request to remove the charge. The Commissioner of State Revenue or delegate must execute the request.

Lodgement fees apply but a duty notation is not required.

1,2 Charge by utility service provider under the *Body Corporate and*Community Management Act 1997 [14-2890]

Section 197 of the Body Corporate and Community Management Act (the BCCM Act) provides for a utility service provider, other than the Urban Land Development Authority or a local government, to ask the Registrar to register a charge for unpaid fees for services delivered to a body corporate. The unpaid amount is payable proportionately by each lot owner according to the contribution schedule lot entitlement for the lot and under the BCCM Act the amount payable by a lot owner is a charge on the lot.

Form 14 – General Request is appropriate for the purpose and the applicant must be the utility service provider. The request may be signed in accordance with the execution requirements for the applicant or by a solicitor for the applicant. A certificate signed by the utility service provider stating that there is a charge on all the lots under s. 196(10)(b) of the BCCM Act must be deposited with the request.

Normal lodgement fees apply but a duty notation is not required.

^{1,2}Removal of Charge by utility service provider under the *Body Corporate and Community Management Act 1997*

[14-2900]

Immediately after the amount secured by a charge registered pursuant to s. 197 of the Body Corporate and Community Management Act is paid the utility service provider must remove the charge. The charge may only be removed by lodgement of a Form 14 – Request to remove charge and must be removed from all the lots in the scheme. A partial removal of a charge is not permitted. The applicant must be the utility service provider and the request may be signed in accordance with the execution requirements for the applicant or by a solicitor for the applicant.

Normal lodgement fees apply but a duty notation is not required.

^{1,2}Statutory Charge under the *Building Industry Fairness (Security of Payment) Act 2017* [14-2905]

Chapter 3 of the Building Industry Fairness (Security of Payment) Act (the BIF Act) provides for an adjudication process in relation to disputed progress payments. If an adjudicator decides that a respondent is required to pay an amount (the adjudicated amount) to the claimant an adjudication certificate providing details of the adjudicated amount is issued.

Section 100B of the BIF Act provides for a claimant (who must be a head contractor) to ask the Registrar to register a charge for the unpaid adjudicated amount over a relevant property if the respondent (or their related entity) is the registered owner of that relevant property. Pursuant to s. 100B(1)(d) of the BIF Act, prior to lodging a request to register the charge with the Registrar, the claimant is required to file the adjudication certificate as a judgement for debt in a court of competent jurisdiction.

Recording a Charge

Form 14 – General Request is the appropriate form and the applicant must be the claimant. The request may be signed in accordance with the execution requirements for the applicant or by a solicitor for the applicant.

The following must be deposited with the request:

- a copy of the adjudication certificate; and
- a statutory declaration that includes the following:
 - the lot on plan description of the relevant property;
 - a statement that the adjudicated amount has not been paid; and
 - if applicable confirmation that the registered owner of the relevant property is a 'related entity' for the respondent.

Normal lodgement fees apply but a duty notation is not required.

Extension of Charge

The charge expires 24 months after the day it is registered, however section 100C(3) of the BIF Act provides for a charge to be extended. The claimant can apply to a court of competent jurisdiction for an extension (of an additional period of not more than 24 months), prior to the expiry of the charge.

The claimant must notify the Registrar of Titles of the extension.

Form 14 – General Request is the appropriate form. A copy of the Court Order extending the charge must be deposited with the request.

^{1,2}Removal of Charge under the *Building Industry Fairness (Security of Payment) Act 2017* [14-2906]

The Building Industry Fairness (Security of Payment) Act (the BIF Act) provides for a charge under Section 100B of the BIF Act to be released or set aside.

Release of Charge

Request by Claimant

The claimant must release the charge as soon as practicable under section 100D(2) of the BIF Act when the charge expires or when the adjudicated amount is paid.

Form 14 – General Request is the appropriate form. The dealing number of the charge must be provided.

Normal lodgement fees apply but a duty notation is not required.

Request by Registered Owner

The registered owner of the relevant property can apply for a charge to be released under section 100D(4) of the BIF Act if the registered owner is satisfied the charge has expired or the adjudicated amount has been paid and the claimant has not released the charge.

Form 14 – General Request is the appropriate form. The dealing number of the charge must be provided. The request must be accompanied by a statutory declaration by the registered owner. The statutory declaration must include:

- 1. the lot on plan description of the relevant property; and
- 2. either:
 - (a) where the charge has expired:
 - (i) a statement that the charge has expired under:
 - s. 100C(1) of the BIF Act (24 months after the charge is registered); or
 - s. 100C(5)(a) of the BIF Act (adjudication decision set aside); or
 - s. 100C(5)(b) of the BIF Act (security payment by respondent); or
 - s. 100C(5)(c) of the BIF Act (court dismisses proceedings); and
 - (ii) if the charge expired under section 100C(1) of the BIF Act a statement that a search of court records indicates that the claimant has not applied for an extension under section 100C(2) of the BIF Act; or
 - (b) confirmation that the adjudicated amount the subject of the charge has been paid to the claimant.

Normal lodgement fees apply but a duty notation is not required.

Setting aside a Charge

Section 100E of the BIF Act provides for the registered owner of the relevant property to apply to a court of competent jurisdiction to have a charge under Section 100B of the BIF Act set aside. If the court orders that the charge be set aside, the owner may request that the Registrar removes the charge.

Form 14 – General Request is the appropriate form. The request must be accompanied by a copy of the court order which sets aside the charge.

Normal lodgement fees apply but a duty notation is not required.

^{1,2}Request for separate indefeasible title for a lot

[14-2910]

Under provisions of s. 40 of the *Land Title Act 1994*, where the Registrar has created a single indefeasible title for two or more lots, the registered owner may request the Registrar to create separate indefeasible titles for any of the lots. Separate indefeasible titles can only issue for lots that:

- have the following depicted on the relevant survey plan:
 - a separate surveyed area;
 - dimensions;
 - a unique identifier; and
- have not been re-surveyed or cancelled.

A Form 14 – General Request is the appropriate form and must be signed by all of the registered owners. On registration of the request, a separate indefeasible title will be created for each of the lots contained in the title. The Registrar will not create an indefeasible title for multiple lots.

A duty notation is not required on the Request. Lodgement and creation of indefeasible title fees are applicable.

Where multiple parcels of land are compulsorily held in one title only by virtue of a condition of a local government consent on a plan, separate titles may be issued if the appropriate local government grants approval to the removal of the conditional consent and submits this decision in writing to the Registrar.

Prior to 1948 there was no legislative authority for local governments to conditionally consent to a plan of subdivision. The *Local Government Act 1936* was amended in 1948 to add s. 34A(3) (12 Geo. VI No 49, 1948, assented to and commenced 9 December 1948), and provide this authority. Accordingly, conditions placed on plans prior to 1948 are invalid. A common noting on these plans was 'lots to be held in the one ownership'.

Where an application is lodged requesting separate indefeasible titles for lots over a plan that bears a notation of this nature the Registrar will:

- On plans with the local government approval dated on or after 9 December 1948, require local government consent before the titles can be issued. As a minimum, the council will have to provide their consent in writing on paper that contains their letterhead. The plan will then be noted that the conditional consent no longer applies.
- On plans with the local government approval dated before 9 December 1948, issue the titles with no further action.

²Request for separate title for a tenant in common

[14-2915]

A tenant in common of a share in a lot may request the Registrar to create a separate title for the share. A Form 14 – General Request is the appropriate form and must be signed by the tenant in common.

A duty notation is not required on the Request. Lodgement and creation of new title fees are applicable.

¹Local government charge

[14-2920]

Section 95 of the *Local Government Act 2009* provides that a local government may register a charge over land or a lease under the *Land Act 1994*, for the payment of overdue rates or charges.

¹Registration of a charge

[14-2930]

To register a charge a Form 14 – General Request is appropriate for the purpose and must be executed by the local government or by a lawyer. A certificate signed by chief executive of the local government stating that there is a charge over the land or the lease under the *Land Act* 1994 must be deposited with the request.

A charge registered pursuant to s. 95 of the *Local Government Act 2009* has priority over all encumbrances over the land or the lease under the Land Act other than encumbrances in favour of the State or a government entity.

Lodgement fees are applicable. A duty notation is not required.

¹Removal of a charge

[14-2940]

A registered charge under s. 95 of the *Local Government Act 2009* against a title may only be removed by lodgement of a Form 14 – General Request to remove the charge and must be executed by the local government or by a lawyer. A certificate signed by the chief executive officer or delegate of the local government stating that the overdue rates or charges have been paid must be deposited with the request.

Lodgement fees are applicable. A duty notation is not required.

[14-2495] and [14-2947] deleted

^{2,3}Subdivision of a Water Allocation

[14-2950]

A registered owner of a water allocation seeking to subdivide it into two or more smaller allocations must first apply to the Chief Executive (s. 159(1) of the *Water Act 2000*) for the issue of a Water Allocation Dealing Certificate, whether or not the water allocation is managed under a Resource Operations Licence (ROL).

When the certificate approving the subdivision has been obtained, it must be deposited with a Form 14 – General Request Subdivision of a Water Allocation. Certificates are valid for 40 business days or until the expiry date shown on the certificate. A separate Form 14 – General Request is required to be lodged for each Water Allocation to be subdivided.

In addition for a subdivision of a water allocation managed under a ROL, a W2F152 – Notice of existence of water supply contract must also be deposited.

Lodgement fees (including a fee for each new water allocation title to be issued) apply. A duty notation is not required.

Where the water allocation is subject to a mortgage, the consent of the mortgagee in Form 18 – General Consent is required to be deposited with the request.

When a subdivision is lodged, no other dealings affecting the relevant title will be accepted for lodgement, until after the subdivision is registered.

See Example 32.

^{2,3}Amalgamation of Water Allocations

[14-2960]

A registered owner of two or more water allocations seeking to amalgamate them into a single water allocation must first apply to the Chief Executive (s. 159(1) of the *Water Act 2000*) for the issue of a Water Allocation Dealing Certificate, whether or not the water allocations are managed under a Resource Operations Licence (ROL).

When the certificate approving the amalgamation has been obtained, it must be deposited with a Form 14 – General Request Amalgamation of Water Allocations. Certificates are valid for 40 business days or until the expiry date shown on the certificate. A separate Form 14 – General Request is required to be lodged for each amalgamation request.

In addition for an amalgamation of water allocations managed under a ROL, a W2F152 – Notice of existence of water supply contract must also be deposited.

Lodgement fees (including a fee for each new water allocation title to be issued) apply. A duty notation is not required.

Where the water allocation is subject to a mortgage, the consent of the mortgagee in Form 18 – General Consent is required to be deposited with the request.

When an amalgamation is lodged, no other dealings affecting the relevant title will be accepted for lodgement, until after the amalgamation is registered. This includes a collateral mortgage (see part 2 – Mortgage (National Mortgage Form), esp. [2-2080])

Where any resource related element of the water allocations to be amalgamated are not the same, the holder must change to the elements so that the water allocations being amalgamated have the same attributes. See [49-2970]. The Request to Change Water Allocation must be lodged prior to the Request to Amalgamate Water Allocations.

See Example 33.

^{2,3}Change of Water Allocation

[14-2970]

A registered owner of a water allocation seeking to change a resource related element must apply to the Chief Executive (s. 159(1) of the *Water Act 2000*) for a Water Allocation Dealing Certificate approving such change to the resource related elements.

When the certificate approving the change has been obtained, it must be deposited with a Form 14 – General Request Change of a Water Allocation. Certificates are valid for 40 business days or until the expiry date shown on the certificate. A separate Form 14 – General Request is required to be lodged for each Water Allocation to be changed.

In addition, where the water allocation is managed by a Resource Operations Licence (ROL) holder a Form W2F152 – Notice of Existence of Water Supply Contract – issued by the ROL holder, is also required to be deposited with the request for change. See part 49 – Water Allocations, esp. [49-0030].

Lodgement fees are applicable. A duty notation is not required.

See Example 34.

^{1,2}Charge under the *Water Supply (Safety and Reliability) Act 2008* [14-2980]

Under s. 361 of the Water Supply (Safety and Reliability) Act where the Chief Executive gives a debt notice in relation to land that is not leased from the State under the *Land Act 1994*, the debt becomes a charge on the land. The Chief Executive must lodge a request to register a charge. The request must be on a Form 14 – General Request and state that the request is under Chapter 4 Part 1 Division 4 of the Water Supply (Safety and Reliability) Act. The request must be accompanied by:

- a certificate signed by the Chief Executive stating the debt is a charge over the land under Chapter 4 Part 1 Division 4 of the Water Supply (Safety and Reliability) Act; and
- a copy of the debt notice.

The request will usually be signed by the Director Water Allocations.

Lodgement fees are not applicable.

The charge once registered on the title will not impede registration of other dealings. However, the charge attaches to the land and binds the owner and the owner's successors.

^{1,2}Release of Charge under the *Water Supply (Safety and Reliability) Act* 2008

A charge under Chapter 4 Part 1 of Division 4 of the Water Supply (Safety and Reliability) Act (the Act) registered over land that is not leased from the State under the *Land Act 1994* may be released on the payment of the debt (s. 361(2) of the Act).

A request to release a charge under the above provision must be on a Form 14 – General Request which:

- shows the dealing number to be released; and
- is accompanied by a certificate stating that the debt has been paid.

The request will usually be signed by the Director Water Allocations.

Lodgement fees are not applicable.

The Chief Executive is also authorised to lodge at any time a request to release a charge (s. 361(3) of the Act). A request to release the charge under s. 361(3) of the Act must be on a Form 14 – General Request which states:

- the dealing number to be released; and
- that the release is under s. 361(3) of the Water Supply (Safety and Reliability) Act 2008.

The request requires no supporting evidence.

The request will usually be signed by the Director Water Allocations.

Lodgement fees are not applicable.

^{1,2}Amendment of Charge under the *Water Supply (Safety and Reliability)*Act 2008

A charge under Chapter 4 Part 1 Division 4 of the Water Supply (Safety and Reliability) Act (the Act) registered over land that is not leased from the State under the *Land Act 1994* may be varied at any time by the Chief Executive under s. 361(3) of the Act.

A request to record a variation of charge must be on a Form 14 – General Request which:

- states the dealing number of the charge being varied; and
- is accompanied by a certificate stating the type of variation requested.

The request will usually be signed by the Director Water Allocations.

Lodgement fees are not applicable.

^{1,3}Condition under s. 362 of the *Water Supply (Safety and Reliability) Act* 2008

Under s. 362 of the Water Supply (Safety and Reliability) Act where the Chief Executive gives a debt notice in relation to land leased from the State under the *Land Act 1994*, the debt is a condition of the lease. The Chief Executive must lodge a request to register the condition. The request must be on a Form 14 – General Request and state the details of the condition and that the request is under Chapter 4 Part 1 Division 4 of the Water Supply (Safety and Reliability) Act. The request must be accompanied by:

- a certificate signed by the Chief Executive stating the details of the debt; and
- a copy of the debt notice.

The request will usually be signed by the Director Water Allocations.

Lodgement fees are not applicable.

¹Removal of a Carbon Abatement Interest

[14-3015]

Under the provision of s. 97U(3) of the *Land Title Act 1994* or s. 373Y(3) of the *Land Act 1994*, a carbon abatement interest may be removed if:

- (a) a request to remove the carbon abatement interest is lodged, and the request establishes that—
 - (i) the period of time for which the carbon abatement interest was intended to exist has ended; or
 - (ii) an event upon which the carbon sequestration was intended to end has happened; or
- (b) the registrar receives a request to remove the interest under an Act of the Commonwealth.

The removal is lodged in a Form 14 – General Request. Any interested party can apply. If the removal is based upon the happening of an event then evidence that clearly establishes the occurrence of that event must be deposited.

If non-freehold land is involved, the Minister administering the Act must consent to the removal on a Form 18 – General Consent.

Lodgement fees are applicable. A duty notation is not required.

Forms

General Guide to Completion of Forms

[14-4000]

For general requirements for completion of forms see part 59.

Guide to Completion of Form 14 for Examples 1 to 25

Item 1 [14-4010]

Insert nature of request.

Item 2 [14-4020]

1,2Freehold Description

The description of the relevant lot/s should always read 'Lot [no.] on [plan reference]'. Plan references must contain the appropriate prefix (e.g. 'SP' for a survey plan, 'RP' for a registered plan, 'BUP' for a building units plan, 'GTP' for a group titles plan or the relevant letters for Crown plans). The area of the lot/s is not shown.

e.g. Lot on Plan Description Title reference Lot 27 on RP 204939 11223078

^{2,3}Water Allocation Description

A water allocation should be identified as 'Water Allocation', 'Allocation' or 'WA'. All plans referring to water allocations are administrative plans. Administrative plan is abbreviated to AP as the prefix of the plan identifier.

e.g.	Lot on Plan Description	Title reference
	WA 27 on AP 7900	46012345

1, 3State Tenure Description

The description of the relevant State tenure should always read 'Lot [no.] on [plan reference]'. Plan references must contain the appropriate prefix (e.g. 'CP' for a crown plan).

e.g.	Lot on Plan Description	Title reference
	Lot 27 on CP LIV1234	40567123

Item 3 [14-4030]

Insert, as the case requires, the full name of the person/entity owning or holding the interest which is the subject of the request and shown in Item 4, for example:

- the registered owner of a freehold lot; or the holder of a lease or licence under the *Land Act 1994*, or the holder of a water allocation; or
- the registered proprietor or holder of a secondary interest (e.g. mortgagee or lessee of a lease of freehold).

Item 4 [14-4040]

Insert interest, either fee simple, water allocation, the type of State tenure e.g. State Lease, or lease or mortgage number.

Item 5 [14-4050]

Insert full name of applicant.

Complete the postal address of the applicant for service of notice for a request that changes:

- the registered owner of a freehold lot; or
- the holder of a lease or licence under the *Land Act 1994*; or
- the holder of a water allocation; or
- the name or any part of the name of the above, for example a Request to Change Name or Request to Correct Name.

Item 6 [14-4060]

Insert details of the Request.

Item 7 [14-4070]

Complete and execute where indicated.

Example 1 – Request to Record Correction of Name (Natural Person) supported by a declaration from the solicitor's firm that prepared the original instrument or document

QUEENSLAND TITLES REGISTRY

GENERAL REQUEST

Land Title Act 1994, Land Act 1994 and Water Act 2000

Duty Imprint

Form 14 Version 4 Page 1 of 2

Dealing Number



OFFICE USE ONLY

Privacy Statement

Collection of information from this form is authorised by legislation and is used to maintain publicly searchable records. For more information see the Department's website.

1. Nature of request

Lodger (Name, address, E-mail & phone number) Lodger

Code

REQUEST TO RECORD CORRECTION OF NAME

SMITH & CO. SOLICITORS 218 EDWARD STREET BRISBANE QLD 4000 mail@smithco.com.au (07) 3278 5943 21

2. Lot on Plan Description

LOT 14 ON RP238942

Title Reference

11345070

3. Registered Proprietor/State Lessee

WAYNE KYLE PEARSON and MEREDITH JULIE PEARSON

4. Interest

FEE SIMPLE

5. Applicant

DWAYNE KYLE PEARSON

ADDRESS FOR SERVICE OF NOTICES TO THE APPLICANT: 22 REAL STREET, ASHGROVE, QLD 4060

6. Request

I hereby request that: the name of one of the Registered Owners be corrected from Wayne Kyle Pearson to Dwayne Kyle Pearson in accordance with the declaration deposited herewith.

7. Execution by applicant

L J Fung LOIS JANE FUNG

21/11/2007

Execution Date

Applicant's or Solicitor's Signature

Example 1 (contd)

QUEENSLAND TITLES REGISTRY Land Title Act 1994, Land Act 1994 and Water Act 2000

DECLARATION

FORM 20 Version 2 Page 2 of 2

Title Reference [11345070]

- I, **LOIS JANE FUNG** of 24 Logan Road, Logan in the State of Queensland, Solicitor, do solemnly and sincerely declare as follows:
- 1. My firm, Smith & Co prepared a Form 1 Transfer in the name of WAYNE Kyle Pearson and Meredith Julie Pearson lodged under Dealing No. 710478823.
- 2. The name WAYNE Kyle Pearson in item 5 of the transfer was shown incorrectly.
- 3. The name should have been shown as DWAYNE Kyle Pearson.

DECLARED AND SIGNED before me at Brisbane this 21st day of November 2007	}	L J Fung
		(Signature of Declarant)
W J Brown JP(Qual.) #12345		
(Signature of a Justice of the Peace/Solicitor)		
WILLIAM JOHN BROWN		
(Name of Witness in Full)		

Example 1A – Request to Record Correction of Name (Natural Person) supported by a declaration by the registered owner

QUEENSLAND TITLES REGISTRY

GENERAL REQUEST

Duty Imprint

Form 14 Version 4 Page 1 of 2

Land Title Act 1994, Land Act 1994 and Water Act 2000

Dealing Number



OFFICE USE ONLY

Privacy Statement

Collection of information from this form is authorised by legislation and is used to maintain publicly searchable records. For more information see the Department's website.

1. Nature of request

Lodger (Name, address, E-mail & phone number) Lodger

Code

REQUEST TO RECORD CORRECTION OF NAME

SMITH & CO. SOLICITORS 218 EDWARD STREET BRISBANE QLD 4000 mail@smithco.com.au (07) 3278 5943 21

2. Lot on Plan Description

LOT 14 ON RP238942

Title Reference

11345070

3. Registered Proprietor/State Lessee

WAYNE KYLE PEARSON and MEREDITH JULIE PEARSON

4. Interest

FEE SIMPLE

5. Applicant

DWAYNE KYLE PEARSON

ADDRESS FOR SERVICE OF NOTICES TO THE APPLICANT: 22 REAL STREET, ASHGROVE, QLD 4060

6. Request

I hereby request that: the name of one of the Registered Owners be corrected from Wayne Kyle Pearson to Dwayne Kyle Pearson in accordance with the declaration deposited herewith.

7. Execution by applicant

L J Fung LOIS JANE FUNG

21/11/2007

Execution Date

Applicant's or Solicitor's Signature

Example 1A (contd)

QUEENSLAND TITLES REGISTRY Land Title Act 1994, Land Act 1994 and Water Act 2000

DECLARATION

FORM 20 Version 2 Page 2 of 2

Title Reference [11345070]

- I, **DWAYNE KYLE PEARSON** of 24 Hideaway Close, Narangba in the State of Queensland, do solemnly and sincerely declare as follows:
- 1. On 20 May 2003 a transfer to Wayne Kyle Pearson and Meredith Julie Pearson was lodged under dealing 710478823.
- 2. My name in item 5 on the transfer was shown incorrectly as WAYNE Kyle Pearson.
- 3. My name should have been shown as DWAYNE Kyle Pearson as evidenced by the name shown in the copy of my certificate of birth deposited herewith.

DECLARED AND SIGNED before me at Brisbane) this 21 st day of November 2007	D K Pearson
	(Signature of Declarant)
W J Brown JP(Qual.) #12345	
(Signature of a Justice of the Peace/Solicitor)	
WILLIAM JOHN BROWN	
(Name of Witness in Full)	

Example 2 - Request to Record Change of Name of Registered Owner (Natural Person)

QUEENSLAND TITLES REGISTRY

GENERAL REQUEST

Land Title Act 1994, Land Act 1994 and Water Act 2000

Duty Imprint

Form 14 Version 4 Page 1 of 2

Dealing Number



OFFICE USE ONLY

Privacy Statement

Collection of information from this form is authorised by legislation and is used to maintain publicly searchable records. For more information see the Department's website.

1. Nature of request

 $\textbf{Lodger} \ (\textbf{Name}, \ \textbf{address}, \ \textbf{E-mail} \ \& \ \textbf{phone} \ \textbf{number}) \quad \textbf{Lodger}$

Code

REQUEST TO RECORD A CHANGE OF NAME

SMITH & CO. SOLICITORS 218 EDWARD STREET BRISBANE QLD 4000 mail@smithco.com.au (07) 3278 5943 21

2. Lot on Plan Description

Title Reference

LOT 10 ON RP225533

17688021

3. Registered Proprietor/State Lessee

GEOFFREY MATTHEW WINDSOR and LAURA MARGARET BARNARD

4. Interest

FEE SIMPLE

5. Applicant

LAURA MARGARET WINDSOR

ADDRESS FOR SERVICE OF NOTICES TO THE APPLICANT: 22 REAL STREET, ASHGROVE, QLD 4060

6. Request

I hereby request that: in accordance with the declaration dated 21 November 2007 deposited herewith, the change of name of Laura Margaret Barnard to Laura Margaret Windsor be registered.

7. Execution by applicant

L M Windsor

21/11/07

Execution Date

Applicant's or Solicitor's Signature

Example 2 (contd)

QUEENSLAND TITLES REGISTRY Land Title Act 1994, Land Act 1994 and Water Act 2000

DECLARATION

FORM 20 Version 2 Page 2 of 2

Title Reference [17688021]

I, LAURA MARGARET WINDSOR, do solemnly and sincerely declare as follows:

I am the person identical with Registered Owner **LAURA MARGARET BARNARD** named in Item 3 on the attached Form 14 – General Request.

My true and correct name is as shown in Item 5 on the Form 14 – General Request as **LAURA MARGARET WINDSOR** as on the 14th day of August 2007 I married **GEOFFREY MATTHEW WINDSOR**, as evidenced by the office copy Certificate of Marriage deposited herewith.

DECLARED AND SIGNED before me at Brisbar this 21 st day of November 2007	ne)	L M Windsor
W J Brown JP(Qual.) #12345		(Signature of Declarant)
(Signature of a Justice of the Peace/Solicitor)		
WILLIAM JOHN BROWN		
(Name of Witness in Full)		

Example 3 - Request to Record Change of Name of Registered Owner (Corporation)

QUEENSLAND TITLES REGISTRY

GENERAL REQUEST

Land Title Act 1994, Land Act 1994 and Water Act 2000

Duty Imprint

Form 14 Version 4 Page 1 of 1

Dealing Number



OFFICE USE ONLY

Privacy Statement

Collection of information from this form is authorised by legislation and is used to maintain publicly searchable records. For more information see the Department's website.

1. Nature of request

Lodger (Name, address, E-mail & phone number) **Lodger**

Code

21

REQUEST TO RECORD CHANGE OF NAME

SMITH & CO. SOLICITORS 218 EDWARD STREET BRISBANE QLD 4000 mail@smithco.com.au (07) 3278 5943

2. Lot on Plan Description

Title Reference

LOT 14 ON RP977000

11326072

3. Registered Proprietor/State Lessee

XYZ CORPORATION LIMITED ACN 001 311 711

4. Interest

FEE SIMPLE

5. Applicant

EXIT CORPORATION LIMITED ACN 001 311 711

ADDRESS FOR SERVICE OF NOTICES TO THE APPLICANT: 22 REAL STREET, ASHGROVE, QLD 4060

6. Request

I hereby request that: the change of name of the registered owner from XYZ Corporation Limited ACN 001 311 711 to Exit Corporation Limited ACN 001 311 711 be recorded.

7. Execution by applicant

(seal) or full name of company to be shown S Brown, Director SAMUEL DENIS BROWN

G Wolfe, Director/Secretary GERALD JOSEPH WOLFE

21/11/07

Execution Date

Applicant's or Solicitor's Signature

Example 4 - Request to Record Removal of Expired Lease from Title

QUEENSLAND TITLES REGISTRY

GENERAL REQUEST

Land Title Act 1994, Land Act 1994 and Water Act 2000

Duty Imprint

Form 14 Version 4 Page 1 of 2

Dealing Number



OFFICE USE ONLY

Privacy Statement

Collection of information from this form is authorised by legislation and is used to maintain publicly searchable records. For more information see the Department's website.

1. Nature of request

REQUEST TO RECORD REMOVAL OF EXPIRED LEASE FROM TITLE

Lodger (Name, address, E-mail & phone number) Lodger

Code

21

SMITH & CO. SOLICITORS 218 EDWARD STREET BRISBANE QLD 4000 mail@smithco.com.au (07) 3278 5943

2. Lot on Plan Description

LOT 27 ON RP131121

Title Reference

18329006

3. Registered Proprietor/State Lessee

SWANSDOWN PTY LTD ACN 020 777 420

4. Interest

LEASE NO. 300290364 (L336621P)

5. Applicant

BLACKDON PTY LTD ACN 030 662 421

6. Request

I hereby request that: the dealing noted in the attached statutory declaration marked Annexure "A" be removed from the title.

7. Execution by applicant

(seal) or full name of

company to be shown

21/11/07 **Execution Date**

D A Smith, Director
DIANNE ALLYSON SMITH

M Hudson, Director/Secretary
MARGARET ALICE HUDSON

Applicant's or Solicitor's Signature

Example 4 (contd)

QUEENSLAND TITLES REGISTRY Land Title Act 1994, Land Act 1994 and Water Act 2000

ANNEXURE "A"

FORM 20 Version 2 Page 2 of 2

Title Reference [18329006]

This is annexure "A" referred to in the Form 14 – General Request executed for Blackdon Pty Ltd ACN 030 662 421 dated 21 November 2007.

- I, **DIANNE ALLYSON SMITH** of Brisbane, in the State of Queensland, Director of Blackdon Pty Ltd ACN 030 662 421 do hereby solemnly and sincerely declare as follows:
- 1. I am duly authorised to make this declaration.
- 2. Lease registered under Dealing No 600290364 (L336621P) on Title Reference 18329006 may be removed, as the option to renew has not been exercised.

DECLARED AND SIGNED before me at Brisbane) this 21 st day of November 2007	D A Smith
	(Signature of Declarant)
W J Brown JP(Qual.) #12345	
(Signature of a Justice of the Peace/Solicitor)	
WILLIAM JOHN BROWN	
(Name of Witness in Full)	

Example 5 - Request to Register Merger of Lease

QUEENSLAND TITLES REGISTRY

GENERAL REQUEST

Land Title Act 1994, Land Act 1994 and Water Act 2000

Duty Imprint

Form 14 Version 4 Page 1 of 1

Dealing Number



FFICE USE ONLY

Privacy Statement

Collection of information from this form is authorised by legislation and is used to maintain publicly searchable records. For more information see the Department's website.

1. Nature of request

Lodger (Name, address, E-mail & phone number) Lodger

Code

21

REQUEST TO REGISTER MERGER OF LEASE

SMITH & CO. **SOLICITORS** 218 EDWARD STREET BRISBANE QLD 4000 mail@smithco.com.au (07) 3278 5943

Title Reference

LOT 1 ON RP112233 11223244

3. Registered Proprietor/State Lessee

JANE ELIZABETH SMITH

2. Lot on Plan Description

4. Interest

FEE SIMPLE

5. Applicant

JANE ELIZABETH SMITH

6. Request

I hereby request that: Lease No. 600555333 be merged in the fee simple.

7. Execution by applicant

J E Smith

21/11/07

Execution Date Applicant's or Solicitor's Signature

Example 6 - Request to Register Merger of Easement

QUEENSLAND TITLES REGISTRY

GENERAL REQUEST

Land Title Act 1994, Land Act 1994 and Water Act 2000

Duty Imprint

Form 14 Version 4 Page 1 of 1

Dealing Number



OFFICE USE ONLY

Privacy Statement

Collection of information from this form is authorised by legislation and is used to maintain publicly searchable records. For more information see the Department's website.

1. Nature of request

REQUEST TO REGISTER MERGER OF EASEMENT NO. 623456789 **Lodger** (Name, address, E-mail & phone number) **Lodger**

Code

21

SMITH & CO. SOLICITORS 218 EDWARD STREET BRISBANE QLD 4000 mail@smithco.com.au (07) 3278 5943

2. Lot on Plan Description

Title Reference

DOMINANT TENEMENT

LOT 3 ON RP877500

21138062

SERVIENT TENEMENT

EASEMENT A IN LOT 4 ON RP877500

21138063

3. Registered Proprietor/State Lessee

XYZ CORPORATION LIMITED ACN 001 222 349

4. Interest

FEE SIMPLE

5. Applicant

XYZ CORPORATION LIMITED ACN 001 222 349

6. Request

I hereby request that: Easement No. 623456789 be merged in the fee simple of the land described above.

7. Execution by applicant

(seal) or full name of company to be shown P D Mazwell, Director PETER DOUGLAS MAZWELL

M S Hudson, Director/Secretary
MATTHEW STANLEY HUDSON

21/11/07 Execution Date

Applicant's or Solicitor's Signature

Example 7 - Request to Register Discharge of Writ of Execution

QUEENSLAND TITLES REGISTRY

GENERAL REQUEST

Land Title Act 1994, Land Act 1994 and Water Act 2000

Duty Imprint

Form 14 Version 4 Page 1 of 1

Dealing Number



OFFICE USE ONLY

Privacy Statement

Collection of information from this form is authorised by legislation and is used to maintain publicly searchable records. For more information see the Department's website.

1. Nature of request

Lodger (Name, address, E-mail & phone number) Lodger

Code

REQUEST TO REGISTER DISCHARGE OF WRIT OF EXECUTION BY ENFORCEMENT CREDITOR

SMITH & CO. SOLICITORS 218 EDWARD STREET BRISBANE QLD 4000 mail@smithco.com.au (07) 3278 5943 21

2. Lot on Plan Description
LOT 10 ON RP100006

Title Reference

16679023

3. Registered Proprietor/State Lessee

DALE RAYMOND WHITE

4. Interest

FEE SIMPLE

5. Applicant

ERICA JUNE JONES

6. Request

I hereby request that: the discharge of Writ of Execution No 700334991 be registered.

7. Execution by applicant

E J Jones

21/11/07 **Execution Date**

Applicant's or Solicitor's Signature

Note: A Solicitor is required to print full name if signing on behalf of the Applicant

NOTE: If executed by the enforcement creditor no evidence is required

If executed by a solicitor for the enforcement credit, evidence of satisfaction of the debt is required see Part 12 esp. clause [12-2060]



Example 9 - Request to Register Satisfaction of Writ of Execution

QUEENSLAND TITLES REGISTRY

GENERAL REQUEST

Land Title Act 1994, Land Act 1994 and Water Act 2000

Duty Imprint

Form 14 Version 4 Page 1 of 1

Dealing Number



OFFICE USE ONLY

Privacy Statement

Collection of information from this form is authorised by legislation and is used to maintain publicly searchable records. For more information see the Department's website.

1. Nature of request

REQUEST TO REGISTER SATISFACTION OF WRIT OF EXECUTION

Lodger (Name, address, E-mail & phone number) **Lodger**

Code

21

SOLICITORS 218 EDWARD STREET BRISBANE QLD 4000 mail@smithco.com.au (07) 3278 5943

SMITH & CO.

2. Lot on Plan Description

LOT 2 ON RP223311

Title Reference

12255187

3. Registered Proprietor/State Lessee

JANET DESLEY BROWNE

4. Interest

FEE SIMPLE

5. Applicant

JANET DESLEY BROWNE

6. Request

I hereby request that: Writ of Execution No 600721789 be discharged upon the grounds that the writ of execution has been satisfied, as evidenced by the [certificate of search issued by the Supreme Court Registrar or other evidence] deposited herewith.

7. Execution by applicant

J D Browne

21/11/07

Execution Date

Applicant's or Solicitor's Signature

Note: A Solicitor is required to print full name if signing on behalf of the Applicant

NOTE: Evidence of satisfaction of the debt is required to be deposited see Part 12 esp. clause [12-2070]

Example 10 - Request to Record Extension of Writ of Execution

QUEENSLAND TITLES REGISTRY

GENERAL REQUEST

Land Title Act 1994, Land Act 1994 and Water Act 2000

Duty Imprint

Form 14 Version 4 Page 1 of 1

Dealing Number



OFFICE USE ONLY

Privacy Statement

Collection of information from this form is authorised by legislation and is used to maintain publicly searchable records. For more information see the Department's website.

1. Nature of request

REQUEST TO RECORD EXTENSION OF WRIT OF EXECUTION

Lodger (Name, address, E-mail & phone number) **Lodger**

Code

21

SMITH & CO. SOLICITORS

218 EDWARD STREET BRISBANE QLD 4000 mail@smithco.com.au (07) 3278 5943

Title Reference

2. Lot on Plan Description

LOT 2 ON RP223311

ille ivererence

15023186

3. Registered Proprietor/State Lessee

DALE RODNEY CROSS

4. Interest

FEE SIMPLE

5. Applicant

CREDIT QUICK CORPORATION PTY LTD ACN 002 390 480

6. Request

I hereby request that: in accordance with the court order dated 13 April 2007 deposited herewith, you record an extension for a period of three months of Writ of Execution No. 634882911.

7. Execution by applicant

(seal) or full name of

or full name of company to be shown

M P Laidlaw, Director
MARTIN PETRIE LAIDLAW

D T Wright, Director/Secretary DOUGLAS THOMAS WRIGHT

21/11/07

Execution Date

Applicant's or Solicitor's Signature

Example 11 - Request to Register Standard Terms Document

QUEENSLAND TITLES REGISTRY Land Title Act 1994, Land Act 1994 and Water Act 2000

GENERAL REQUEST

Duty Imprint

Form 14 Version 4 Page 1 of 1

Dealing Number



OFFICE USE ONLY

Privacy Statement

Collection of information from this form is authorised by legislation and is used to maintain publicly searchable records. For more information see the Department's website.

1. Nature of request

REQUEST TO REGISTER STANDARD TERMS DOCUMENT FOR LEASE

Lodger (Name, address, E-mail & phone number) Lodger

Code

21

SMITH & CO. SOLICITORS 218 EDWARD STREET BRISBANE QLD 4000 mail@smithco.com.au (07) 3278 5943

2. Lot on Plan Description

NOT APPLICABLE

Title Reference

3. Registered Proprietor/State Lessee

NOT APPLICABLE

4. Interest

NOT APPLICABLE

5. Applicant

ADVANCED LIFE PTY LTD ACN 010 330 730

6. Request

I hereby request that: pursuant to s.169 of the Land Title Act 1994 the attached Standard Terms Document containing Lease covenants for Advanced Life Pty Ltd ACN 010 330 730 be registered.

7. Execution by applicant

F B Chan

FRED BRIAN CHAN

21/11/07

Execution Date

Applicant's or Solicitor's Signature

Example 12 - Request to Record Transmission by Bankruptcy (Request by Official Trustee)

QUEENSLAND TITLES REGISTRY

GENERAL REQUEST

Land Title Act 1994, Land Act 1994 and Water Act 2000

Duty Imprint

Form 14 Version 4 Page 1 of 3

Dealing Number



FFICE USE ONLY

Privacy Statement

Collection of information from this form is authorised by legislation and is used to maintain publicly searchable records. For more information see the Department's website.

Nature of request

REQUEST TO RECORD TRANSMISSION BY BANKRUPTCY Lodger (Name, address, E-mail & phone number) Lodger

Code

21

SMITH & CO. SOLICITORS

218 EDWARD STREET BRISBANE QLD 4000 mail@smithco.com.au (07) 3278 5943

Lot on Plan Description

LOT 2 ON RP571535

Title Reference

30066134

3. Registered Proprietor/State Lessee

EDWARD ROBERT SULLIVAN

4. Interest

FEE SIMPLE

5. Applicant

THE OFFICIAL TRUSTEE IN BANKRUPTCY

Address for the service of notices to the applicant: USE CURRENT RECORDED ADDRESS

6. Request

I hereby request that: the applicant be registered as a proprietor of the estate or interest specified in Item 4 in the and described in Item 2 in consequence of the bankruptcy of EDWARD ROBERT SULLIVAN as evidenced by the National Personal Insolvency index extract and declaration deposited herewith.

7. Execution by applicant

The seal of the Official Trustee in Bankruptcy was hereto affixed by me, **Digby Nicholas Bartholomew Ross**, the Official Receiver for the Bankruptcy District of the State of Queensland

(seal)

21/10/07

D N B Ross

Execution Date

Applicant's or Solicitor's Signature Note: A Solicitor is required to print full name if signing on behalf of the Applicant

NOTE: Items to be deposited:

- Extract from the National Personal Insolvency Index;
- Supporting declaration/s.

Example 12 (contd)

QUEENSLAND TITLES REGISTRY Land Title Act 1994, Land Act 1994 and Water Act 2000

DECLARATION

FORM 20 Version 2 Page 2 of 3

Title Reference [3006134]

- I, **DIGBY NICHOLAS BARTHOLOMEW ROSS** of c/- 13th Level, 340 Adelaide Street, Brisbane in the State of Queensland, a Commonwealth Public Servant, do solemnly and sincerely declare that:
- 1. I am the Official Receiver for the Bankruptcy District of the State of Queensland under the *Bankruptcy Act 1966* (Cth) and am authorised to act on behalf of the Official Trustee in Bankruptcy pursuant to s. 18(8) of the Act.
- 2. Edward Robert Sullivan is registered as proprietor of an estate in fee simple in that land comprised in Indefeasible Title 30066334 being Lot 2 RP571535.
- 3. The said Edward Robert Sullivan registered as proprietor in the said Indefeasible Title is one and the same person as and identical with the Edward Robert Sullivan mentioned in extract from the National Personal Insolvency Index deposited herewith who disclosed his interest in the said land as an asset of his estate.
- 4. I am advised and verily believe that by virtue of section 58 of the *Bankruptcy Act 1966* (Cth) the Official Trustee in Bankruptcy is entitled to be registered as proprietor of the interest of Edward Robert Sullivan in the said land.

SIGNED AND DECLARED by DIGBY NICHOLAS) BARTHOLOMEW ROSS at Brisbane in the State of)	
Queensland this 21st day of October 2007	D B N Ross
H P Thomas JP (Qual.) #19833	(Signature of Declarant)
(Signature of a Justice of the Peace/Solicitor)	
HAROLD PETER THOMAS	
(Name of Witness in Full)	



National Personal Insolvency Index Insolvency Trustee Service Australia Extract as at 04:18 pm 21-Nov-2007

Name	SULLIVAN.	EDMADD	DODEDT
Name	SULLIVAN.	EDWARD	RUDERI

Date of Birth16-Sep-1942Administration TypeBankruptcyAdministration NumberQLD 2541/3/0Petition TypeDebtor PetitionDate Filed20-Oct-2006

Date SA Filed 20-Oct-2006
Entered on NPII 20-Oct-2006
Date Ended <No Data Held>
Result <No Result>

Address 1 Choonda Street CORINDA

QLD 4075

Occupation UNEMPLOYED

Business Name <No Data Held>

Business Address <No Data Held>

Trustee OFFICIAL TRUSTEE IN BANKRUPTCY

Overall Summary This individual is an undischarged bankrupt.

End of Report

The information in this extract comes from ITSA's National Personal Insolvency Index database as at the time and date indicated in this document. If you consider that the information contains errors, please promptly advice ITSA.

Example 13 - Request to Record Transmission by Bankruptcy (Request by Trustee other than Official Trustee)

QUEENSLAND TITLES REGISTRY

GENERAL REQUEST

Land Title Act 1994, Land Act 1994 and Water Act 2000

Duty Imprint

Form 14 Version 4 Page 1 of 2

Dealing Number



OFFICE USE ONLY

Privacy Statement

Collection of information from this form is authorised by legislation and is used to maintain publicly searchable records. For more information see the Department's website.

1. Nature of request

REQUEST TO RECORD
TRANSMISSION BY BANKRUPTCY

Lodger (Name, address, E-mail & phone number) **Lodger**

Code

21

SMITH & CO. SOLICITORS 218 EDWARD STREET BRISBANE QLD 4000

mail@smithco.com.au (07) 3278 5943

2. Lot on Plan Description

Title Reference

34567112

LOT 33 ON RP213130

3. Registered Proprietor/State Lessee

ROBERT TIMOTHY McCARTHY and ANNA JANE McCARTHY

4. Interest

THE ½ SHARE OF AN ESTATE IN FEE SIMPLE HELD BY ROBERT TIMOTHY MCCARTHY IN THE LOT DESCRIBED IN ITEM 2.

5. Applicant

THE TRUSTEE OF THE PROPERTY OF ROBERT TIMOTHY MCCARTHY (a bankrupt)

ADDRESS FOR THE SERVICE OF NOTICES TO THE APPLICANT: LEVEL 30, 1 EAGLE STREET, BRISBANE, 4000

6. Request

I hereby request that the applicant be registered as proprietor of the estate or interest specified in Item 4 in the land described in item 2 in consequence of the bankruptcy of ROBERT TIMOTHY MCCARTHY as evidenced by the National Personal Insolvency Index extract and in accordance with the declaration of Arthur Wayne Lachlan deposited herewith.

7. Execution by applicant

A W Lachlan
Arthur Wayne Lachlan as Trustee in Bankruptcy

21/11/07

Applicant's or Solicitor's Signature

Execution Date Applicant's or Solicitor's Signature

Note: A Solicitor is required to print full name if signing on behalf of the Applicant

NOTE: Items to be deposited:

- Extract from the National Personal Insolvency Index (see Example 12);
- Supporting documentation.

Example 13 (contd)

QUEENSLAND TITLES REGISTRY Land Title Act 1994, Land Act 1994 and Water Act 2000

DECLARATION

FORM 20 Version 2 Page 2 of 2

Title Reference [34567112]

- I, **ARTHUR WAYNE LACHLAN,** Chartered Accountant of c/- Level 30, Waterfront Place, 1 Eagle Street, Brisbane, Queensland do solemnly declare as follows:
- 1. On 1 November 2006 I became the trustee in bankruptcy of the estate of Robert Timothy McCarthy pursuant to a sequestration order made that day in the Federal Court by District Registrar McPherson sitting in the General Division of the Bankruptcy Division of the State of Queensland, the order having been made after all requirements of s. 52 of the *Bankruptcy Act 1966* (Cth) were satisfied.
- 2. Pursuant to s58 of the *Bankruptcy Act 1966* (Cth), upon the making of the said sequestration order, all the divisible property of Robert Timothy McCarthy vested in me. That divisible property includes the right title and interest of Robert Timothy McCarthy.
- 3. The said Robert Timothy McCarthy is one and the same person and identical with the Robert Timothy McCarthy mentioned in the extract from the National Personal Insolvency Index deposited herewith.
- 4. The said Robert Timothy McCarthy disclosed his interest in the property described as Lot 33 on RP 213130 contained in Indefeasible Title 34567112 as an asset of his estate.

SIGNED AND DECLARED by ARTHUR WAYNE LACHLAN at Brisbane in the State of Queensland this 21st day of November 2007	A W Lachlan
WJ Brown JP(Qual.) #12345	(Signature of Declarant)
(Signature of a Justice of the Peace/Solicitor)	
WILLIAM JOHN BROWN	
(Name of Witness in Full)	



Example 15 - Request to Record Annulment of Bankruptcy

QUEENSLAND TITLES REGISTRY

GENERAL REQUEST

Land Title Act 1994, Land Act 1994 and Water Act 2000

Duty Imprint

Form 14 Version 4 Page 1 of 1

Dealing Number



FFICE USE ONLY

Privacy Statement

Collection of information from this form is authorised by legislation and is used to maintain publicly searchable records. For more information see the Department's website.

Nature of request

Lodger (Name, address, E-mail & phone number) Lodger

Code

REQUEST TO RECORD ANNULMENT OF BANKRUPTCY

SMITH & CO. SOLICITORS 218 EDWARD STREET BRISBANE QLD 4000 mail@smithco.com.au (07) 3278 5943

21

Lot on Plan Description

Title Reference

13182248

LOT 811 ON RP993662

3. Registered Proprietor/State Lessee

TRUSTEE OF THE PROPERTY OF KAREN ELIZABETH JOHNSTONE (A BANKRUPT)

Interest

FEE SIMPLE

5. Applicant

KAREN ELIZABETH JOHNSTONE

ADDRESS FOR THE SERVICE OF NOTICES TO THE APPLICANT: 160 MARSDEN ROAD KALINGA QLD 4030

6. Request

I hereby request that: the above land be vested in the applicant in consequence of the annulment of the bankruptcy of KAREN ELIZABETH JOHNSTONE as evidenced by the extract from the National Personal Insolvency deposited herewith.

7. Execution by applicant

K E Johnstone

21/11/07

Execution Date Applicant's or Solicitor's Signature

Note: A Solicitor is required to print full name if signing on behalf of the Applicant

NOTE: Items to be deposited:

- Extract from the National Personal Insolvency Index (see Example 12);
- If executed by the trustee, no further evidence. If executed by the former bankrupt or a solicitor a Form 18 General Consent from the trustee or a statutory declaration by the trustee authorising the transaction (see clause [14-2250])

Example 16 - Request to Record Removal of Life Estate Charge

QUEENSLAND TITLES REGISTRY

GENERAL REQUEST

Land Title Act 1994, Land Act 1994 and Water Act 2000

Duty Imprint

Form 14 Version 4 Page 1 of 1

Dealing Number



OFFICE USE ONLY

Privacy Statement

Collection of information from this form is authorised by legislation and is used to maintain publicly searchable records. For more information see the Department's website.

1. Nature of request

Lodger (Name, address, E-mail & phone number) Lodger

Code

21

REQUEST TO RECORD REMOVAL OF LIFE ESTATE CHARGE

SMITH & CO. SOLICITORS 218 EDWARD STREET BRISBANE QLD 4000 mail@smithco.com.au (07) 3278 5943

2. Lot on Plan Description

Title Reference

17317021

LOT 10 ON RP224436

3. Registered Proprietor/State Lessee

JAMES EDWARD CORNWALL AS PERSONAL REPRESENTATIVE

4. Interest

ESTATE FOR LIFE

5. Applicant

JAMES EDWARD CORNWALL

6. Request

I hereby request that: in accordance with the copy of the death certificate of the life tenant deposited herewith, the life estate charge under instrument No. 611223345 entered against the above lot be removed.

7. Execution by applicant

J E Cornwall

21/11/07 **Execution Date**

Applicant's or Solicitor's Signature

Note: A Solicitor is required to print full name if signing on behalf of the Applicant

NOTE: Items to be deposited:

Certified copy of certificate of death, or evidence of relinquishment of life interest, as applicable.

Example 17 - Request for Title by Adverse Possession

QUEENSLAND TITLES REGISTRY

GENERAL REQUEST

Land Title Act 1994, Land Act 1994 and Water Act 2000

Duty Imprint

Form 14 Version 4 Page 1 of 4

Dealing Number



OFFICE USE ONLY

Privacy Statement

Collection of information from this form is authorised by legislation and is used to maintain publicly searchable records. For more information see the Department's website.

1. Nature of request

Lodger (Name, address, E-mail & phone number) **Lodger**

Code

21

REQUEST FOR TITLE BY ADVERSE POSSESSION

SMITH & CO. SOLICITORS 218 EDWARD STREET BRISBANE QLD 4000 mail@smithco.com.au (07) 3278 5943

Lot on Plan DescriptionLOT 4 ON RP955211

Title Reference

19229134

3. Registered Proprietor/State Lessee

ANGUS THOMAS BLACK

4. Interest

FEE SIMPLE

5. Applicant

LAWRENCE FABIAN FORBES

ADDRESS FOR SERVICE OF NOTICES TO THE APPLICANT: 3 Brisbane Road, Brisbane 4000

6. Request

I hereby request that: pursuant to Part 6, Division 5 of the Land Title Act 1994 and in accordance with the declarations and the other evidence deposited herewith, I be recorded as Registered Owner in fee simple by adverse possession of the land described above.

7. Execution by applicant

L F Forbes

8/10/07

Execution Date Applicant's or Solicitor's Signature

Note: A Solicitor is required to print full name if signing on behalf of the Applicant

NOTE: Items to be deposited:

Supporting declaration and evidence.

Example 17 (contd)

QUEENSLAND TITLES REGISTRY Land Title Act 1994, Land Act 1994 and Water Act 2000

CIONED AND DECLARED - (

DECLARATION

FORM 20 Version 2 Page 2 of 4

Title Reference [19229134]

- I, LAWRENCE FABIAN FORBES, of 3 Brisbane Road, Brisbane in the State of Queensland do solemnly and sincerely declare that:
- 1. I am the applicant in an application for title by adverse possession dated 8 October 2007 lodged with the Registrar of Titles.
- 2. I began occupying the subject land on or about 7 January 1975. To the best of my knowledge the land had not been occupied for some time. The land was vacant.
- 3. On 30 June 1975 I completed construction of a dwelling house on the land. I have continued to use the land for residential purposes up to the date of this application.
- 4. Since 30 June 1975 I have paid rates on the land to the Brisbane City Council as evidenced by the attached certificate.
- 5. I enclose declaration by Edith Dora Leary and Francis Terrence Darville, residents of No. 2 and No. 7 Brisbane Road, Brisbane respectively testifying as to my occupation of the land.
- 6. There is no person in possession or occupation of the land adversely to my estate or interest therein.
- 7. I am not aware of any mortgage, encumbrance or claim affecting the land or that any person other than the registered owner has any claim, estate or interest in the land in law or in equity.
- 8. I have never been the tenant of the registered owner of the land and I have never been contacted by him or anyone acting on his behalf.
- 9. I have no documents, receipts or contracts in my possession or under my control from the registered owner of any other person deriving title thereunder relating to the land.
- 10. In consequence of the evidence herein set forth I verily believe and claim that I am entitled to be registered as owner of the land described above under Part 6, Division 5 of the *Land Title Act 1994*.

this 8th day of October 2007)) LF Forbes
WJ Brown JP(Qual.) #12345	(Signature of Declarant)
(Signature of a Justice of the Peace/Solicitor)	
WILLIAM JOHN BROWN	
(Name of Witness in Full)	

Example 17 (contd)

QUEENSLAND TITLES REGISTRY Land Title Act 1994, Land Act 1994 and Water Act 2000

DECLARATION

FORM 20 Version 2 Page 3 of 4

Title Reference [19229134]

- I, EDITH DORA LEARY, of 2 Brisbane Road, Brisbane in the State of Queensland do solemnly and sincerely declare that:
- 1. I have occupied 2 Brisbane Road, Brisbane since 1972.
- 2. I recall that Lawrence Fabian Forbes commenced occupation of the property at 3 Brisbane Road, Brisbane on or about January 1975.
- 3. I remember that shortly after that time Lawrence Fabian Forbes constructed a home on the land.
- 4. Since that time Lawrence Fabian Forbes has used the land for his residence.
- 5. To the best of my knowledge at no time has any person come forward claiming an interest in the land.

this 8 th day of October 2007	E D Leary
WJ Brown JP(Qual.) #12345	(Signature of Declarant)
(Signature of a Justice of the Peace/Solicitor)	
WILLIAM JOHN BROWN	
(Name of Witness in Full)	

Example 17 (contd)

QUEENSLAND TITLES REGISTRY Land Title Act 1994, Land Act 1994 and Water Act 2000

DECLARATION

FORM 20 Version 2 Page 4 of 4

Title Reference [19229134]

- I, **FRANCIS TERRENCE DARVILLE** of 7 Brisbane Road, Brisbane in the State of Queensland do solemnly and sincerely declare that:
- 1. On 13 September 1970 I purchased 7 Brisbane Road, Brisbane. I have lived at that address since that time.
- 2. I remember that around January 1975 Lawrence Fabian Forbes was occupying 3 Brisbane Road, Brisbane. I remember that in the winter of 1975 Lawrence Fabian Forbes built a home on the land.
- 3. I have not noticed any other person come forward claiming an interest in that land.
- 4. Lawrence Fabian Forbes has occupied the land since 1975.

this 8 th day of October 2007	le)	F T Darville
WJ Brown JP(Qual.) #12345		(Signature of Declarant)
(Signature of a Justice of the Peace/Solicitor)		
WILLIAM JOHN BROWN		
(Name of Witness in Full)		

Example 18 - Request to Register Order of Foreclosure and Vesting

QUEENSLAND TITLES REGISTRY

GENERAL REQUEST

Land Title Act 1994, Land Act 1994 and Water Act 2000

Duty Imprint

Form 14 Version 4 Page 1 of 1

Dealing Number



OFFICE USE ONLY

Privacy Statement

Collection of information from this form is authorised by legislation and is used to maintain publicly searchable records. For more information see the Department's website.

1. Nature of request

Lodger (Name, address, E-mail & phone number) Lodger

Code

21

REQUEST TO REGISTER ORDER OF FORECLOSURE AND VESTING

SMITH & CO. SOLICITORS 218 EDWARD STREET BRISBANE QLD 4000 mail@smithco.com.au (07) 3278 5943

2. Lot on Plan Description

Title Reference

13352117

LOT 6 ON RP177662

3. Registered Proprietor/State Lessee

XYZ CORPORATION PTY LTD ACN 003 976 423 (IN LIQUIDATION)

4. Interest

FEE SIMPLE

5. Applicant

BRISBANE BANKING CORPORATION LIMITED ACN 003 421 600

ADDRESS FOR SERVICE OF NOTICES TO THE APPLICANT: 22 REAL STREET, ASHGROVE QLD 4060

6. Request

I hereby request that: in accordance with the court order dated 20 July 2007 deposited herewith you register the order for foreclosure and vesting of the interest of the Registered Owner shown in Item 4 above in the applicant.

7. Execution by applicant

(seal)

or full name of company to be shown

M J Kendall, Director MARCUS JOHN KENDALL

K M Chan, Director/Secretary KEVIN MICHAEL CHAN

21/11/07

Execution Date

Applicant's or Solicitor's Signature

Note: A Solicitor is required to print full name if signing on behalf of the Applicant

NOTE: Items to be deposited:

- Court issued copy of the order;
- If the court order stipulates conditions for foreclosure and vesting to occur a statutory declaration from the mortgagee or their solicitor declaring that the conditions have been met.

Example 19 - Request to Record Revocation of Resumption

QUEENSLAND TITLES REGISTRY

GENERAL REQUEST

Land Title Act 1994, Land Act 1994 and Water Act 2000

Duty Imprint

Form 14 Version 4 Page 1 of 1

Dealing Number



OFFICE USE ONLY

Privacy Statement

Collection of information from this form is authorised by legislation and is used to maintain publicly searchable records. For more information see the Department's website.

1. Nature of request

Lodger (Name, address, E-mail & phone number) **Lodger**

Code

REQUEST TO RECORD REVOCATION OF RESUMPTION

SMITH & CO. SOLICITORS 218 EDWARD STREET BRISBANE QLD 4000 mail@smithco.com.au (07) 3278 5943 21

2. Lot on Plan Description

Title Reference

13123066

LOT 10 ON RP223344

3. Registered Proprietor/State Lessee

MORETON BAY REGIONAL COUNCIL (FORMERLY CABOOLTURE SHIRE COUNCIL)

4. Interest

FEE SIMPLE

5. Applicant

MORETON BAY REGIONAL COUNCIL

ADDRESS FOR SERVICE OF NOTICES: 22 REAL STREET, NARANGBA QLD 4460

6. Request

I hereby request that: in accordance with the gazette notice dated 11 May 2007 revoking a previous gazette notice registered under dealing 6032214/88 you record the revesting of the above described land in the name of DEVELOPMENT CO PTY LTD ACN 003 520 397 for an estate in fee simple.

7. Execution by applicant

S Jones,

MORETON BAY REGIONAL COUNCIL Stephen James Jones Chief Executive Officer

21/11/07

Execution Date

Applicant's or Solicitor's Signature

Note: A Solicitor is required to print full name if signing on behalf of the Applicant

NOTE: Items to be deposited:

Proclamation revoking resumption.



Example 21 - Request to Record Determination of Lease

QUEENSLAND TITLES REGISTRY

GENERAL REQUEST

Land Title Act 1994, Land Act 1994 and Water Act 2000

Duty Imprint

Form 14 Version 4 Page 1 of 2

Dealing Number



OFFICE USE ONLY

Privacy Statement

Collection of information from this form is authorised by legislation and is used to maintain publicly searchable records. For more information see the Department's website.

1. Nature of request

Lodger (Name, address, E-mail & phone number) **Lodger**

Code

21

REQUEST TO RECORD DETERMINATION OF LEASE

SMITH & CO. SOLICITORS 218 EDWARD STREET BRISBANE QLD 4000 mail@smithco.com.au (07) 3278 5943

2. Lot on Plan Description

Title Reference

13088190

LOT 12 ON RP674555

3. Registered Proprietor/State Lessee

XYZ COPORATION LIMITED ACN 003 976 423

4. Interest

LEASE NO. 718654213

5. Applicant

ABC CORPORATION LTD ACN 011 632 911

6. Request

I hereby request that: Lease No. 718654213 be determined and cancelled from the above title in accordance with the attached statutory declaration.

7. Execution by applicant

(seal) or full name of company to be shown J Smith, Director/Secretary
JORDAN RAYMOND SMITH

21/11/07

Execution Date

Applicant's or Solicitor's Signature

L Blundell, Director

Note: A Solicitor is required to print full name if signing on behalf of the Applicant

NOTE: Items to be deposited:

· Supporting documentation.

Example 21 (contd)

QUEENSLAND TITLES REGISTRY Land Title Act 1994, Land Act 1994 and Water Act 2000

DECLARATION

FORM 20 Version 2 Page 2 of 2

Title Reference [13088190]

- I, LAUREL BLUNDELL of 122 Edward Street, Brisbane, Queensland do solemnly and sincerely declare as follows:
- 1. I am a director of ABC Corporation Ltd ACN 011 632 911 and am duly authorised to make this declaration on its behalf.
- On 5 November 2002 ABC Corporation Ltd as lessor entered into Lease No. 718654213 with XYZ Corporation Limited ACN 003 976 423 as lessee of the premises known as Sunshine Place situated at 14 Sunny Street, Brisbane and described as Lot 12 on RP674555.
- 3. On 1 March 2007 ABC Corporation Ltd served the two notices annexed hereto ("**Notices**") claiming breaches of the lease on the Principal Executive Officer, Richard Manuel Morrow at the lessee's registered office at 222 Bowen Road, Manly.
- 4. The breaches stated in the Notices were not remedied by the lessee and the lease was subsequently determined by the Registered Owner who re-entered and took possession of the premises.

SIGNED AND DECLARED before me at Brisbane) this 21st day of November 2007)	L Blundell
	(Signature of Declarant)
WJ Brown JP(Qual.) #12345	
(Signature of a Justice of the Peace/Solicitor)	
WILLIAM JOHN BROWN	
(Name of Witness in Full)	

Example 22 - Request to Record Retirement (or Discharge) of Trustee

QUEENSLAND TITLES REGISTRY

GENERAL REQUEST

Land Title Act 1994, Land Act 1994 and Water Act 2000

Duty Imprint

Form 14 Version 4 Page 1 of 1

Dealing Number



OFFICE USE ONLY

Privacy Statement

Collection of information from this form is authorised by legislation and is used to maintain publicly searchable records. For more information see the Department's website.

1. Nature of request

REQUEST TO RECORD THE RETIREMENT (OR DISCHARGE) OF TRUSTEE

Lodger (Name, address, E-mail & phone number) **Lodger**

Code 21

SMITH & CO. SOLICITORS 218 EDWARD STREET BRISBANE QLD 4000 mail@smithco.com.au (07) 3278 5943

2. Lot on Plan Description

Title Reference

13088190

LOT 17 ON RP113268

3. Registered Proprietor/State Lessee

JONATHON MATTHEW BRADY AS TRUSTEE UNDER INSTRUMENT NO. 732468931

4. Interest

FEE SIMPLE

5. Applicant

ANTHEA NICOLA RICHARDS

ADDRESS FOR SERVICE OF NOTICES TO THE APPLICANT: 22 REAL STREET, ASHGROVE QLD 4060

6. Request

I hereby request that: you record the retirement/discharge of the above named Jonathon Matthew Brady in accordance with terms of the deed of retirement (or discharge) deposited.

7. Execution by applicant

A N Richards

21/11/07

Execution Date

Applicant's or Solicitor's Signature

Note: A Solicitor is required to print full name if signing on behalf of the Applicant

NOTE: Items to be deposited:

• Certified copy of original deed of retirement (or discharge).

Example 23 - Request to Record Merger of Estates

QUEENSLAND TITLES REGISTRY

GENERAL REQUEST

Land Title Act 1994, Land Act 1994 and Water Act 2000

Duty Imprint

Form 14 Version 4 Page 1 of 2

Dealing Number



OFFICE USE ONLY

Privacy Statement

Collection of information from this form is authorised by legislation and is used to maintain publicly searchable records. For more information see the Department's website.

1. Nature of request

Lodger (Name, address, E-mail & phone number) Lodger

Code

21

REQUEST TO RECORD MERGER OF ESTATES

SMITH & CO. SOLICITORS 218 EDWARD STREET BRISBANE QLD 4000 mail@smithco.com.au (07) 3278 5943

2. Lot on Plan Description

Title Reference

22383085

3. Registered Proprietor/State Lessee

LOT 3 ON RP32044

JONATHAN COLIN MIDDLETON AS DEVISEE IN TRUST

4. Interest

FEE SIMPLE

5. Applicant

JONATHAN COLIN MIDDLETON

ADDRESS FOR SERVICE OF NOTICES TO THE APPLICANT: 30 INALA AVENUE, BROWNS PLAINS QLD 4060

6. Request

I hereby request that: you register the applicant as the registered owner of the lot pursuant to a merger of the beneficial and legal estate.

7. Execution by applicant

J C Middleton

10/11/07

Execution Date

Applicant's or Solicitor's Signature

Note: A Solicitor is required to print full name if signing on behalf of the Applicant

NOTE: Items to be deposited:

Supporting declaration.

N.B. – The request requires a duty notation.

Example 23 (contd)

QUEENSLAND TITLES REGISTRY Land Title Act 1994, Land Act 1994 and Water Act 2000

DECLARATION

FORM 20 Version 2 Page 2 of 2

Title Reference [23383085]

- I, JONATHAN COLIN MIDDLETON of 30 Inala Avenue, Browns Plains in the State of Queensland do solemnly and sincerely declare as follows:
- I am the executor of the estate of Rose Middleton, and the registered owner of the lot described in the attached Form 14 - General Request as devisee in trust.
- Pursuant to the will of Rose Middleton, deposited with Transmission by Death No. 700015762, Joyce Elva Middleton is the life tenant of the said lot, and I am the devisee in trust.
- 3. The life tenant, Joyce Elva Middleton, died on 14 September 2007 as appears by the certificate of death deposited herewith. I am the sole beneficiary.
- I have effected all executorial duties in respect of the administration of the estate of Rose Middleton deceased. 4.
- The legal and beneficial estates have merged and are vested in me.

AND I make this solemn declaration conscientiously believing the same to be true and by virtue of the provisions of the Oaths Act 1867.

SIGNED AND DECLARED before me at Brisbane) this 10 th day of November 2007	J C Middleton
WJ Brown JP(Qual.) #12345	(Signature of Declarant)
(Signature of a Justice of the Peace/Solicitor)	
WILLIAM JOHN BROWN	
(Name of Witness in Full)	

Example 24 - Request to Record Incorporated Association

QUEENSLAND TITLES REGISTRY

GENERAL REQUEST

Land Title Act 1994, Land Act 1994 and Water Act 2000

Duty Imprint

Form 14 Version 4 Page 1 of 1

Dealing Number



FFICE USF ONLY

Privacy Statement

Collection of information from this form is authorised by legislation and is used to maintain publicly searchable records. For more information see the Department's website.

Nature of request

Lodger (Name, address, E-mail & phone number) Lodger

Code

RECORDING UNDER THE ASSOCIATIONS **INCORPORATION ACT 1981**

JOHN WATERHEAD. 24 FLATHEAD COURT SURFHAVEN QLD 4999 (07) 3278 5943

2. Lot on Plan Description

Title Reference

14399224

LOT 999 ON RP999999

3. Registered Proprietor/State Lessee

WILLIAM SANDMAN and NORMAN BEACHCOMBER AS TRUSTEE OF THE COASTAL GOLF CLUB UNDER NOMINATION OF TRUSTEES 666655554

Interest

FEE SIMPLE

5. Applicant

COASTAL GOLF CLUB INCORPORATED

ADDRESS FOR SERVICE OF NOTICES TO THE APPLICANT: 22 REAL STREET, ASHGROVE QLD 4060

6. Request

I hereby request that: the Registrar of Titles record the interest of the above registered proprietors in the name of the applicant in accordance with s. 24 of the Associations Incorporation Act 1981 and certify that the applicant is incorporated as evidenced by the certificate of incorporation deposited.

7. Execution by applicant

J D Surfboard JOHN DAVID SURFBOARD Secretary, Coastal Golf Club Incorporated

21/11/07

Execution Date

Applicant's or Solicitor's Signature

Note: A Solicitor is required to print full name if signing on behalf of the Applicant

NOTE: It should be noted that:

- the registered proprietor/State Lessee in Item 3 should be as shown on the current title/lease; and
- the applicant in Item 5 is the incorporated association; and
- the request in Item 6 should be substantially as shown in the example; and
- the signing of Item 7 must be by the secretary of the association (see ss24(1), (2) and (3) of the Associations Incorporation Act 1981; and
- these Requests attract normal lodgement fees; and
- there is no duty payable; and
- a copy of the certificate of incorporation, issued by the relevant agency and certified by an appropriate officer of that agency is to be
- the alternative arrangements whereby the original certificate and a photocopy are presented, checked and the photocopy noted by the Receiving Officer as being a true copy of the original, the noted copy retained and the original returned to the lodger is acceptable.

Example 25 – Application by Local Government under Chapter 4 Part 12 Division 3 of the Local Government Regulation 2012

QUEENSLAND TITLES REGISTRY

GENERAL REQUEST

Land Title Act 1994, Land Act 1994 and Water Act 2000

Duty Imprint

Form 14 Version 4 Page 1 of 1

Dealing Number



OFFICE USE ONLY

Privacy Statement

Collection of information from this form is authorised by legislation and is used to maintain publicly searchable records. For more information see the Department's website.

1. Nature of request

APPLICATION BY LOCAL GOVERNMENT UNDER CHAPTER 4 PART 12 DIVISION 3 OF THE LOCAL GOVERNMENT REGULATION 2012

Lodger (Name, address, E-mail & phone number) Lodger

Code

21

SMITH & CO. SOLICITORS 218 EDWARD STREET BRISBANE QLD 4000 mail@smithco.com.au (07) 3278 5943

2. Lot on Plan Description

LOT 10 ON RP120610

Title Reference

11223134

3. Registered Proprietor/State Lessee

JOHN DAVID BROWN

4. Interest

FEE SIMPLE

5. Applicant

SMITHSON CITY COUNCIL

ADDRESS FOR SERVICE OF NOTICES TO THE APPLICANT: PO BOX 31 SMITHSON QLD 4878

6. Request

I hereby request that: under Chapter 4 Part 12 Division 3 of the Local Government Regulation 2012 the land in item 2 be registered in the name of the applicant in Item 5.

7. Execution by applicant

(local government seal)

J Bloggs Authorised Officer

22/11/07

Execution Date Applicant's or Solicitor's Signature

Note: A Solicitor is required to print full name if signing on behalf of the Applicant

Example 26 - Request to Remove a Profit a Prendre

QUEENSLAND TITLES REGISTRY

GENERAL REQUEST

Land Title Act 1994, Land Act 1994 and Water Act 2000

Duty Imprint

Form 14 Version 4 Page 1 of 1

Dealing Number



OFFICE USE ONLY

Privacy Statement

Collection of information from this form is authorised by legislation and is used to maintain publicly searchable records. For more information see the Department's website.

1. Nature of request

Lodger (Name, address, E-mail & phone number) Lodger

Code

21

REQUEST TO REMOVE PROFIT A PRENDRE

SMITH & CO. SOLICITORS 218 EDWARD STREET BRISBANE QLD 4000 mail@smithco.com.au (07) 3278 5943

2. Lot on Plan Description

LOT 5 ON RP900432

Title Reference

50008710

3. Registered Proprietor/State Lessee

KRISTINA MARIA JOHNSON

4. Interest

PROFIT A PRENDRE NO. 700258637

5. Applicant

KRISTINA MARIA JOHNSON

6. Request

I hereby request that: Profit a Prendre No. 700258637 be removed as the term specified in instrument expired on 20/09/2007.

7. Execution by applicant

F B Chan FRED BRIAN CHAN

21/9/07

Execution Date App

Applicant's or Solicitor's Signature

Note: A Solicitor is required to print full name if signing on behalf of the Applicant

¹Guide to Completion of Form 14 for Example 26

Item 1 [14-4090]

Insert the nature of the request.

Item 2 [14-4100]

Insert the 'Lot on Plan' descriptions and identify all burdened and, if applicable, benefited lots comprised in the profit a prendre.

Item 3 [14-4110]

Insert the full name(s) of the registered proprietor(s) or holder(s) of the lot(s) affected by the profit a prendre.

Item 4 [14-4120]

Insert the profit a prendre number.

Item 5 [14-4130]

Insert the full name of the applicant.

Item 6 [14-4133]

Insert the appropriate words for the relevant request.

Item 7 [14-4136]

Example 27 - Request to Record Reservation of Name for a Community Titles Scheme

QUEENSLAND TITLES REGISTRY

GENERAL REQUEST

Land Title Act 1994, Land Act 1994 and Water Act 2000

Duty Imprint

Form 14 Version 4 Page 1 of 1

Dealing Number



OFFICE USE ONLY

Privacy Statement

Collection of information from this form is authorised by legislation and is used to maintain publicly searchable records. For more information see the Department's website.

1. Nature of request

Lodger (Name, address, E-mail & phone number) **Lodger**

Code

21

REQUEST TO RECORD RESERVATION OF NAME FOR COMMUNITY TITLES SCHEME

SMITH & CO. SOLICITORS 218 EDWARD STREET BRISBANE QLD 4000 mail@smithco.com.au (07) 3278 5943

2. Lot on Plan Description

Title Reference

50046270

LOT 70 ON SP900432

3. Registered Proprietor/State Lessee

BRIGHTON PTY LTD ACN 007 768 903

4. Interest

FEE SIMPLE

5. Applicant

BRIGHTON PTY LTD ACN 007 768 903

6. Request

I hereby request that: the name Brighton Villa be reserved for the community titles scheme proposed for the land described in item 2.

7. Execution by applicant

(seal) or full name of company to be shown C Johns, Director CHARLES ANTHONY JOHNS

K Brown, Director/Secretary KENNETH ROBERT BROWN

21/9/07

Execution Date

Applicant's or Solicitor's Signature

Note: A Solicitor is required to print full name if signing on behalf of the Applicant

^{1, 2}Guide to Completion of Form 14 for Example 27

Item 1 [14-4140]

Insert the nature of the request (i.e. 'Request for reservation of name/extension of reservation of name/withdrawal of reservation of name').

Item 2 [14-4150]

Insert the full description of:

- the land for the proposed scheme; or
- the common property, if the name is to be reserved over an existing scheme.

Item 3 [14-4160]

Insert the full name(s) of the registered owner(s).

Item 4 [14-4170]

Insert fee simple.

Item 5 [14-4180]

Insert the full name of the applicant.

Item 6 [14-4190]

Insert the appropriate words for the relevant request.

Item 7 [14-4200]

Example 28 - Request to Record "First" Community Management Statement

QUEENSLAND TITLES REGISTRY

GENERAL REQUEST

Land Title Act 1994, Land Act 1994 and Water Act 2000

Duty Imprint

Form 14 Version 4 Page 1 of 1

Dealing Number



OFFICE USE ONLY

Privacy Statement

Collection of information from this form is authorised by legislation and is used to maintain publicly searchable records. For more information see the Department's website.

1. Nature of request

REQUEST TO RECORD FIRST COMMUNITY MANAGEMENT STATEMENT FOR BRIGHTON VILLA COMMUNITY TITLES SCHEME

Lodger (Name, address, E-mail & phone number) Lodger

Code

21

SMITH & CO. SOLICITORS 218 EDWARD STREET BRISBANE QLD 4000 mail@smithco.com.au

(07) 3278 5943

Title D

2. Lot on Plan Description

LOT 70 ON SP900432

Title Reference

50046270

3. Registered Proprietor/State Lessee

BRIGHTON PTY LTD ACN 007 768 903

4. Interest

NOT APPLICABLE

5. Applicant

BRIGHTON PTY LTD ACN 007 768 903

6. Request

I hereby request that: the first CMS deposited herewith be recorded as the CMS for Brighton Villa Community Titles Scheme and that 32 This Rd Indooroopilly Qld 4068 be recorded as address for service on the body corporate for the scheme.

7. Execution by applicant

(seal) or full name of company to be shown C Johns, Director
CHARLES ANTHONY JOHNS

K R Brown, Director/Secretary KENNETH ROBERT BROWN

21/10/07

Execution Date

Applicant's or Solicitor's Signature

Note: A Solicitor is required to print full name if signing on behalf of the Applicant

^{1, 2}Guide to Completion of Form 14 for Example 28

Lodger Details [14-4218]

The name, address, contact phone number and lodger code (if applicable) should be completed by the person/firm actually lodging the request for registration.

Item 1 [14-4220]

Insert the nature of the request.

Example:

'Request to record first community management statement for Brighton Villa community titles scheme'.

Item 2 [14-4230]

Insert the lot on plan description and title reference for each current parcel which will be subdivided to create the scheme land.

Example:

2. Lot on Plan Description Title Reference
Lot 70 on RP885798 50046270

Item 3 [14-4240]

Insert the name(s) of the registered owner(s) as per the title(s).

Item 4 [14-4250]

Insert not applicable.

Item 5 [14-4260]

Insert the name of the applicant – registered owner(s).

Item 6 [14-4270]

Insert the appropriate words of request including the address for service.

Example:

"... the first CMS deposited herewith be recorded as the CMS for Brighton Villa community titles scheme and that (show postal address) be recorded as the address for the service of the body corporate for the scheme".

Item 7 [14-4280]

Execution may be by the applicant or applicant's solicitor. If signed by a solicitor print the full name of the solicitor signing.

Example 29 - Request to Record "New" Community Management Statement

QUEENSLAND TITLES REGISTRY

GENERAL REQUEST

Land Title Act 1994, Land Act 1994 and Water Act 2000

Duty Imprint

Form 14 Version 4 Page 1 of 1

Dealing Number



OFFICE USE ONLY

Privacy Statement

Collection of information from this form is authorised by legislation and is used to maintain publicly searchable records. For more information see the Department's website.

1. Nature of request

REQUEST TO RECORD NEW COMMUNITY MANAGEMENT STATEMENT FOR FAWLTY TOWERS COMMUNITY TITLES SCHEME 2345

Lodger (Name, address, E-mail & phone number) Lodger

Code

21

SMITH & CO. SOLICITORS 218 EDWARD STREET BRISBANE QLD 4000 mail@smithco.com.au (07) 3278 5943

Title Reference

19203231

2. Lot on Plan Description

COMMON PROPERTY OF FAWLTY TOWERS COMMUNITY TITLES SCHEME 2345

3. Registered Proprietor/State Lessee

BODY CORPORATE FOR FAWLTY TOWERS COMMUNITY TITLES SCHEME 2345

4. Interest

NOT APPLICABLE

5. Applicant

BODY CORPORATE FOR FAWLTY TOWERS COMMUNITY TITLES SCHEME 2345

6. Request

I hereby request that: the new CMS deposited herewith which amends (insert appropriate Item and schedule e.g. Item 2 (regulation module) and Schedule C) of the existing CMS be recorded as the CMS for Fawlty Towers Community Titles Scheme 2345.

7. Execution by applicant

(seal of body corporate)

J Cleese, Chairperson JASON JOHN CLEESE

C Booth, Secretary/Treasurer CELESTE SYBIL BOOTH

.....

21/10/07

Execution Date

Applicant's or Solicitor's Signature

Note: A Solicitor is required to print full name if signing on behalf of the Applicant

^{1, 2}Guide to Completion of Form 14 for Example 29

Lodger Details [14-4290]

The name, address, contact phone number and lodger code (if applicable) should be completed by the person/firm actually lodging the request for registration

Item 1 [14-4300]

Insert the nature of the request.

Example:

'Request to record new community management statement for Fawlty Towers community titles scheme 2345.'

Item 2 [14-4310]

19201331

Insert the description and title reference for the common property for the scheme.

Example:

Item 3

2. Lot on Plan Description Title Reference

Common property of Fawlty Towers community titles scheme 2345

Insert the name of the body corporate e.g. 'Body corporate for Fawlty Towers community titles scheme 2345'.

Item 4 [14-4330]

Insert not applicable.

Item 5 [14-4340]

Insert the name of the body corporate e.g. 'Body corporate for Fawlty Towers community titles scheme 2345'.

Item 6 [14-4350]

Insert the appropriate words of request.

Example:

"... the new CMS deposited herewith which amends (for example) Schedule(s) (A etc) and/or (for example) Item 2 (regulation module) of the existing CMS be recorded as the CMS for Fawlty Towers community titles scheme 2345."

Item 7 [14-4360]

Execution may be by the applicant or applicant's solicitor. If signed by a solicitor print the full name of the solicitor signing.

[14-4320]

Example 30 - Request to Record Change of Address for Body Corporate

QUEENSLAND TITLES REGISTRY

GENERAL REQUEST

Land Title Act 1994, Land Act 1994 and Water Act 2000

Duty Imprint

Form 14 Version 4 Page 1 of 1

Dealing Number



OFFICE USE ONLY

Privacy Statement

Collection of information from this form is authorised by legislation and is used to maintain publicly searchable records. For more information see the Department's website.

1. Nature of request

REQUEST TO RECORD CHANGE OF ADDRESS FOR THE BODY CORPORATE

Lodger (Name, address, E-mail & phone number) Lodger

Code

21

SMITH & CO. SOLICITORS

218 EDWARD STREET BRISBANE QLD 4000 mail@smithco.com.au (07) 3278 5943

2. Lot on Plan Description

COMMON PROPERTY OF BRIGHTON VILLA COMMUNITY TITLES SCHEME 1246

Title Reference

50055887

3. Registered Proprietor/State Lessee

BODY CORPORATE FOR BRIGHTON VILLA COMMUNITY TITLES SCHEME 1246

4. Interest

NOT APPLICABLE

5. Applicant

BODY CORPORATE FOR BRIGHTON VILLA COMMUNITY TITLES SCHEME 1246

6. Request

I hereby request that: the address for the service of body corporate under s. 315 of the Body Corporate and Community Management Act 1997 be recorded as 32 Any Road, Indooroopilly Q 4068.

7. Execution by applicant

(seal)

C Johns, Chairperson CHARLES ANTHONY JOHNS

K R Brown, Secretary KENNETH ROBERT BROWN

21/10/07

Execution Date

Applicant's or Solicitor's Signature

Note: A Solicitor is required to print full name if signing on behalf of the Applicant

^{1, 2}Guide to Completion of Form 14 for Example 30

Item 1 [14-4370]

Insert the nature of the request.

Item 2 [14-4380]

Insert the description and title reference of the common property e.g. 'Common property of Brighton Villa community titles scheme 1246'.

Item 3 [14-4390]

Insert the name of the body corporate e.g. 'Body corporate for Brighton Villa community titles scheme 1246'.

Item 4 [14-4400]

Insert not applicable.

Item 5 [14-4410]

Insert the name of the body corporate.

Item 6 [14-4420]

Insert the appropriate request which includes the new address for service of the body corporate.

Item 7 [14-4430]

Example 31 - Request to Record Update of Power of Attorney

QUEENSLAND TITLES REGISTRY

GENERAL REQUEST

Land Title Act 1994, Land Act 1994 and Water Act 2000

Duty Imprint

Form 14 Version 4 Page 1 of 1

Dealing Number



OFFICE USE ONLY

Privacy Statement

Collection of information from this form is authorised by legislation and is used to maintain publicly searchable records. For more information see the Department's website.

1. Nature of request

REQUEST TO RECORD UPDATE OF POWER OF ATTORNEY

Lodger (Name, address, E-mail & phone number) **Lodger**

Code

21

SMITH & CO. SOLICITORS 218 EDWARD STREET BRISBANE QLD 4000 mail@smithco.com.au (07) 3278 5943

2. Lot on Plan Description

NOT APPLICABLE

Title Reference

3. Registered Proprietor/State Lessee

ABC PTY LTD ACN 001 002 003

4. Interest

POWER OF ATTORNEY NO. 701234567

5. Applicant

XYZ PTY LTD ACN 001 002 003

6. Request

I hereby request that: XYZ Pty Ltd ACN 001 002 003 be recorded as the principal [or attorney] in Power of Attorney No 701234567 in accordance with the certified copy of the certificate of change of name [or other relevant evidence] deposited herewith.

7. Execution by applicant

W G Smith
WILLIAM GRAHAME SMITH

21/9/07

Execution Date

Applicant's or Solicitor's Signature

Note: A Solicitor is required to print full name if signing on behalf of the Applicant

NOTE: Items to be deposited:

Copy of evidence certified by the relevant issuing agency

Guide to Completion of Form 14 for Example 31

Item 1 [14-4440]

Insert the nature of the request.

Item 2 [14-4450]

Insert not applicable.

Item 3 [14-4460]

Insert the name of the principal/attorney as registered.

Item 4 [14-4470]

Insert the reference to the power of attorney to be updated.

Item 5 [14-4480]

Insert full name of principal/attorney to be registered.

Item 6 [14-4490]

Insert details of the request.

Item 7 [14-4500]

Example 32 - Subdivision of Water Allocation

QUEENSLAND TITLES REGISTRY

GENERAL REQUEST

Land Title Act 1994, Land Act 1994 and Water Act 2000

Duty Imprint

Form 14 Version 4 Page 1 of 1

Dealing Number



FFICE USE ONLY

Privacy Statement

Collection of information from this form is authorised by legislation and is used to maintain publicly searchable records. For more information see the Department's website.

Nature of request

Lodger (Name, address, E-mail & phone number) Lodger

Code

SUBDIVISION OF WATER ALLOCATION

A. Water-Owner PO Box 999 ANYTOWN QLD 4999 (07) 4999 9999

Lot on Plan Description

LOT 1234 ON AP1234

Title Reference

46009999

3. Registered Proprietor/State Lessee

ALFRED BRIAN WATER-OWNER and BETTY BEATRICE WATER-OWNER

4. Interest

WATER ALLOCATION

5. Applicant

ALFRED BRIAN WATER-OWNER and BETTY BEATRICE WATER-OWNER

6. Request

I hereby request that: the Water Allocation shown in Item 2 be subdivided in accordance with Dealing Certificate No. 199999 deposited herewith.

7. Execution by applicant

A B Water-Owner B B Water-Owner

21/9/07

Execution Date

Applicant's or Solicitor's Signature

Note: A Solicitor is required to print full name if signing on behalf of the Applicant

NOTE: Items to be deposited:

- Water Allocation Dealing Certificate
- If managed under a Resource Operations Plan: Notice to registrar of water allocations of Existence of Supply Contract (W2F152)

^{2, 3}Guide to Completion of Form 14 for Example 32

Item 1 [14-4510]

Insert the nature of the request.

Item 2 [14-4520]

Insert Lot/Plan description of water allocation to be subdivided. Only one Water Allocation is permitted on each Form 14 –General Request.

Item 3 [14-4530]

Insert the full name(s) of the registered owner(s).

Item 4 [14-4540]

Insert: Water Allocation.

Item 5 [14-4550]

Insert the full name of the applicant.

Item 6 [14-4560]

Insert the appropriate words for the relevant request.

For example:

I hereby request that: the water allocation shown in Item 2 be subdivided in accordance with Dealing Certificate No. 199999 deposited herewith.

Item 7 [14-4570]

QUEENSLAND TITLES REGISTRY

GENERAL REQUEST

Land Title Act 1994, Land Act 1994 and Water Act 2000

Duty Imprint

Form 14 Version 4 Page 1 of 1

Dealing Number



OFFICE USE ONLY

Privacy Statement

Collection of information from this form is authorised by legislation and is used to maintain publicly searchable records. For more information see the Department's website.

1. Nature of request

Lodger (Name, address, E-mail & phone number) Lodger

Code

AMALGAMATION OF WATER ALLOCATION

A. Water-Owner PO Box 999 ANYTOWN QLD 4999 (07) 4999 9999

2. Lot on Plan Description

Title Reference

LOT 1234 ON AP1234

46009999

LOT 1235 ON AP1234

46008888

3. Registered Proprietor/State Lessee

AQUA OWNERS PTY LTD A.C.N. 999 999 999

4. Interest

WATER ALLOCATION

5. Applicant

AQUA OWNERS PTY LTD A.C.N. 999 999 999

6. Request

I hereby request that: the Water Allocations shown in Item 2 be amalgamated in accordance with Dealing Certificate No. 199998 deposited herewith.

7. Execution by applicant

(seal)
or full name of
company to be shown

A Water-Owner, Director ALFRED BRIAN WATER-OWNER

B Water-Owner, Director/Secretary BETTY BEATRICE WATER-OWNER

21/9/07

Execution Date

Applicant's or Solicitor's Signature

Note: A Solicitor is required to print full name if signing on behalf of the Applicant

NOTE: Items to be deposited:

- · Water Allocation Dealing Certificate
- If managed under a Resource Operations Plan: Notice to registrar of water allocations of Existence of Supply Contract (W2F152)

^{2, 3}Guide to Completion of Form 14 for Example 33

Item 1 [14-4580]

Insert the nature of the request.

Item 2 [14-4590]

Insert Lot/Plan description of all Water Allocations to be amalgamated. Only one amalgamation request is permitted on each Form 14 – General Request.

Item 3 [14-4600]

Insert the full name(s) of the registered owner(s).

Item 4 [14-4610]

Insert: Water Allocation.

Item 5 [14-4620]

Insert the full name of the applicant.

Item 6 [14-4630]

Insert the appropriate words for the relevant request.

For example:

I hereby request that: the water allocations shown in Item 2 be amalgamated in accordance with Dealing Certificate No. 199998 deposited herewith.

Item 7 [14-4640]

Example 34 - Change of Water Allocation

QUEENSLAND TITLES REGISTRY Land Title Act 1994, Land Act 1994 and Water Act 2000

GENERAL REQUEST

Duty Imprint

Form 14 Version 4 Page 1 of 1

Dealing Number



FFICE USE ONLY

Privacy Statement

Collection of information from this form is authorised by legislation and is used to maintain publicly searchable records. For more information see the Department's website.

Nature of request

Lodger (Name, address, E-mail & phone number) Lodger

Code

CHANGE OF WATER ALLOCATION

B. F. Pioneer PO Box 999 ANYTOWN QLD 4999 (07) 4999 9999

Lot on Plan Description

Title Reference

LOT 1234 ON AP1234

46009999

3. Registered Proprietor/State Lessee

BURNETT FITZROY PIONEER

Interest

WATER ALLOCATION

5. Applicant

BURNETT FITZROY PIONEER

6. Request

I hereby request that: the Water Allocation shown in Item 2 be changed in accordance with Dealing Certificate No. 199998 deposited herewith.

7. Execution by applicant

B F Pioneer

21/9/07

Execution Date

Applicant's or Solicitor's Signature

Note: A Solicitor is required to print full name if signing on behalf of the Applicant

NOTE: Items to be deposited:

- Water Allocation Dealing Certificate
- If managed under a Resource Operations Plan: Notice to registrar of water allocations of Existence of Supply Contract (W2F152)

^{2, 3}Guide to Completion of Form 14 for Example 34

Item 1 [14-4650]

Insert the nature of the request.

Item 2 [14-4660]

Insert Lot/Plan description of the water allocation to be changed. Only one Water Allocation is permitted on each Form 14 –General Request.

Item 3 [14-4670]

Insert the full name(s) of the registered owner(s).

Item 4 [14-4680]

Insert: Water Allocation.

Item 5 [14-4690]

Insert the full name of the applicant.

Item 6 [14-4700]

Insert the appropriate words for the relevant request.

For example:

I hereby request that: the water allocation shown in Item 2 be changed in accordance with Dealing Certificate No. 199998 deposited herewith.

Item 7 [14-4710]

Example 35 – Statutory Charge under the Building Industry Fairness (Security of Payment) Act 2017

QUEENSLAND TITLES REGISTRY Land Title Act 1994, Land Act 1994 and Water Act 2000

GENERAL REQUEST

Duty Imprint

Form 14 Version 4 Page 1 of 1

Dealing Number



OFFICE USE ONLY

Privacy Statement

Collection of information from this form is authorised by legislation and is used to maintain publicly searchable records. For more information see the Department's website.

1. Nature of request

Lodger (Name, address, E-mail & phone number) Lodger

Code

RECORD STATUTORY CHARGE

TR CONSTRUCTIONS P/L PO BOX 53 **BRISBANE 4001**

trconstructions@email.com

2. Lot on Plan Description

Title Reference

51099977

LOT 9876 ON SP 313131

3. Registered Proprietor/State Lessee

CHRISTOPHER ROGER TAYLOR

4. Interest

FEE SIMPLE

5. Applicant

TR CONSTRUCTIONS PTY LIMITED A.C.N. 111 999 555

6. Request

I hereby request that: A Charge under section 100B of the Building Industry Fairness Act (Security of Payment) Act 2017 and as set out in the attached evidence be recorded against the land referred to in item 2

Execution by applicant

TR CONSTRUCTIONS PTY LTD A.C.N. 111 999 555

Trevor Roberts

Sole Director and Sole Secretary

1 / 10 / 2020

Execution Date Applicant's or Solicitor's Signature Note: A Solicitor is required to print full name if signing on behalf of the Applicant

NOTE: Items to be deposited:

- Adjudication Certificate
- Statutory Declaration

^{1,2}Guide to Completion of Form 14 for Example 35

Item 1 [14-4720]

Insert the nature of the request.

Item 2 [14-4725]

Insert Lot/Plan description/s and title reference/s.

Item 3 [14-4730]

Insert the full name(s) of the registered owner(s) (the respondent).

Item 4 [14-4735]

Insert: Fee Simple.

Item 5 [14-4740]

Insert the full name of the applicant (the claimant). If the applicant is a company include the Australian Company Number.

Item 6 [14-4745]

Insert the appropriate words for the relevant request.

For example:

I hereby request that: A Charge under section 100B of the Building Industry Fairness Act (Security of Payment) Act 2017 and as set out in the attached evidence be recorded against the land referred to in item 2.

Item 7 [14-4750]

Example 36 – Extension of Charge under the Building Industry Fairness (Security of Payment) Act

QUEENSLAND TITLES REGISTRY Land Title Act 1994, Land Act 1994 and Water Act 2000

GENERAL REQUEST

Duty Imprint

Form 14 Version 4 Page 1 of 1

Dealing Number



OFFICE USE ONLY

Privacy Statement

Collection of information from this form is authorised by legislation and is used to maintain publicly searchable records. For more information see the Department's website.

1. Nature of request

RECORD THE EXTENSION OF STATUTORY CHARGE 960000677

Lodger (Name, address, E-mail & phone number) Lodger

Code

TR CONSTRUCTIONS P/L PO BOX 53 **BRISBANE 4001**

trconstructions@email.com

2. Lot on Plan Description

LOT 9876 ON SP 313131

Title Reference

51099977

3. Registered Proprietor/State Lessee

CHRISTOPHER ROGER TAYLOR

4. Interest

STATUTORY CHARGE 960000677

5. Applicant

TR CONSTRUCTIONS PTY LIMITED A.C.N. 111 999 555

6. Request

I hereby request that: Statutory Charge dealing number 960000677 be extended pursuant to section 100C(2) and (4) of the Building Industry Fairness (Security of Payment) Act 2017 and in accordance with the attached evidence.

Execution by applicant

TR CONSTRUCTIONS PTY LTD A.C.N. 111 999 555

Trevor Roberts

Sole Director and Sole Secretary

1 / 10 / 2020

Execution Date

Applicant's or Solicitor's Signature

Note: A Solicitor is required to print full name if signing on behalf of the Applicant

NOTE: Items to be deposited:

· Copy of Court Order extending the charge

^{1,2}Guide to Completion of Form 14 for Example 36

Item 1 [14-4755]

Insert the nature of the request.

Item 2 [14-4760]

Insert Lot/Plan description/s and title reference/s.

Item 3 [14-4765]

Insert the full name(s) of the registered owner(s) (the respondent).

Item 4 [14-4770]

Insert: the dealing number of the Statutory Charge to be extended.

Item 5 [14-4775]

Insert the full name of the applicant (the claimant). If the applicant is a company include the Australian Company Number.

Item 6 [14-4780]

Insert the appropriate words for the relevant request.

For example:

Statutory Charge dealing number XXXXXXXXX be extended pursuant to section 100C(2) and (4) of the Building Industry Fairness Act (Security of Payment) Act 2017 and in accordance with the attached evidence.

Item 7 [14-4785]

Example 37 – Removal of a Charge under the Building Industry Fairness (Security of Payment) Act

QUEENSLAND TITLES REGISTRY Land Title Act 1994, Land Act 1994 and Water Act 2000

GENERAL REQUEST

Duty Imprint

Form 14 Version 4 Page 1 of 1

Dealing Number



OFFICE USE ONLY

Privacy Statement

Collection of information from this form is authorised by legislation and is used to maintain publicly searchable records. For more information see the Department's website.

1. Nature of request

RECORD THE RELEASE OF STATUTORY CHARGE 960000677 Lodger (Name, address, E-mail & phone number) Lodger

Code

RHODES AND ASSOCIATES **SOLICITORS** PO BOX 99 **BRISBANE 4001**

Nicholas.Rhodes@rhodesandassoc.com.au

2. Lot on Plan Description

LOT 9876 ON SP 313131

Title Reference

51099977

3. Registered Proprietor/State Lessee

CHRISTOPHER ROGER TAYLOR

4. Interest

STATUTORY CHARGE 960000677

5. Applicant

CHRISTOPHER ROGER TAYLOR

Request

I hereby request that: Statutory Charge dealing number 960000677 be removed pursuant to section 100D(4) of the Building Industry Fairness Act (Security of Payment) Act 2017 and in accordance with the attached statutory declaration.

Execution by applicant 7.

Nícholas Rhodes

SOLICITOR

15 / 1/ 2021

Execution Date

Applicant's or Solicitor's Signature

Note: A Solicitor is required to print full name if signing on behalf of the Applicant

NOTE: Items to be deposited:

- For a Release where the request is made by the registered owner: Statutory Declaration by Applicant (respondent/registered owner)
- For a Setting Aside: Copy of Court Order setting the Statutory Charge aside.

^{1,2}Guide to Completion of Form 14 for Example 37

Item 1 [14-4790]

Insert the nature of the request. (Either Release or Setting Aside)

Item 2 [14-4795]

Insert Lot/Plan description/s and title reference/s.

Item 3 [14-4800]

Insert the full name(s) of the registered owner(s) (the respondent(s)).

Item 4 [14-4805]

Insert: the dealing number of the Statutory Charge.

Item 5 [14-4810]

Insert the full name of the applicant. If the applicant is a company include the Australian Company Number.

The applicant will be:

- For a Release request by claimant the claimant;
- For a Release request by registered owner the registered owner;
- For a Setting Aside the registered owner.

Item 6 [14-4815]

Insert the appropriate words for the relevant request.

For example:

- For a Release request by claimant:
 - Statutory Charge dealing number XXXXXXXXXX be removed pursuant to section 100D(2) of the Building Industry Fairness Act (Security of Payment) Act 2017.
- For a Release request by registered owner:
 - Statutory Charge dealing number XXXXXXXXX be removed pursuant to section 100D(4) of the Building Industry Fairness Act (Security of Payment) Act 2017 and in accordance with the attached statutory declaration.
- For a Setting Aside:
 - Statutory Charge dealing number XXXXXXXXX be removed pursuant to section 100E(4) of the Building Industry Fairness Act (Security of Payment) Act 2017 and in accordance with the attached court order.

Item 7 [14-4820]

Duty [14-5500]

Set out below is an alphabetical list of likely Form 14 – General Requests, with information as to whether a request requires a Queensland duty notation. The list was prepared in consultation with the Office of State Revenue.

Form 14 – General Request list of likely requests	Duty Notation Required
Abolishment of council and vesting in another	yes
Acquisition of land by Commonwealth	no
Agreement – River Improvement Trust Act 1940	no
Amalgamation of Water Allocation	no
Annulment of bankruptcy	yes
Application for title by possession (executed after 1 March 2002)	yes
Application under Chapter 4 Part 12 Division 3 of the Local Government Regulation 2012	yes
Cancellation of a caveat	no
Cancellation of expired lease of freehold or water allocation lodged in the first unexercised option period see part 7, esp. [7-2200])	Yes*
Cancellation of expired lease over freehold or water allocation lodged after the first unexercised option period see part 7, esp_ [7-2200])	no
Cancellation of an Agreement – Local Government (Planning and Environment) Act 1990	no
Cessation of Public Trustee as administrator	no
Change or correction of name of corporation	no
Change or correction of name of natural person	no
Change of Water Allocation	no
Correction of deed of grant (s. 359 of the Land Act 1994)	no
Determination of lease	Yes*
Discharge of trustee only	yes
Discharge/Satisfaction/Cancellation of Writ	no
Disclaimer of lease	Yes*
Divest and Vest – changing registered proprietor details	yes
Divest and Vest – no change to registered proprietor details	yes
Extinguishment of lease other than surrender	yes
Merger of lease	no
Notice of forfeiture, foreclosure and vesting	yes
Order of the court – changing registered proprietor details	yes
Order of the court –no change to registered proprietor details	yes
Order in Council	no
Proclamation resuming land (State)	yes
Proclamation resuming easement (State)	yes
Realignment of a road – notification	no
Realignment of a road – determination	no
Removal of trustee only	yes
Resignation of trustee only	yes
Retirement of trustee only	yes
Register any direction, licence or order of the Supreme Court not being a vesting order	no

Form 14 – General Request list of likely requests	Duty Notation Required
Removal of carbon abatement interest	no
Removal of charge created by a will	yes
Removal of instalment contract caveat	no
Revocation of proclamation resuming land	no
Revocation of proclamation resuming easement	no
Request for separate indefeasible titles	no
Request to record change of name by a corporation	no
Request to record change of name by a natural person	no
Request to record correction of name	no
Request to record first CMS	no
Request to record new CMS	no
Request to record reservation of name for a community titles scheme	no
Request to record change of address of a body corporate	no
Request to record removal of profit a prendre	no
Request to register standard terms document (s. 169 of the Land Title Act 1994 or s. 317 of the Land Act 1994)	no
Subdivision of Water Allocation	no
Transmission by bankruptcy – registered proprietor	yes
Transmission by bankruptcy – lessee, etc	yes
Vesting order – land	yes
Vesting order – not land	yes
Withdrawal of caveat (by equitable mortgagee)	no
Withdrawal of caveat (other than by equitable mortgagee)	no

*only where the lease commenced before 1 January 2006 and no Form 13 – Amendment of Lease altering the commencement date has been registered.

[14-6000] deleted

[14-7000] deleted

Fees [14-8000]

Fees payable to the Titles Registry are subject to an annual review. Refer to the Titles Fee Calculator available online or see the current: [60-8000].

- 1,-2 Land Title Regulation;
- 1,3 Land Regulation
- 2,3 Water Regulation.

Cross References and Further Reading

[14-9000]

Part 1 - Transfer

Part 2 – Mortgage (National Mortgage Form)

Part 11 – Caveat

Part 12 – Request to Register Writ or Warrant of Execution

Part 20 – Schedule, Enlarged Panel, Additional Page, Declaration or Standard Terms Document

Part 45 – Body Corporate and Community Management Schemes

Part 48 - State Land

Part 49 – Water Allocations

Megarry, RE and Wade, WHR, The Law of Real Property, 5th edn, London Stevens, 1984

Butt, P, Land Law, 2nd edn, Law Book Company, 1988

Bradbrook, A, MacCallum, S and Moore, AP, *Australian Real Property Law*, Law Book Company, 1990

Darvall, C and Fernon, NT, McDonald, Henry and Meek: Australian Bankruptcy Law and Practice, Law Book Company (loose-leaf service)

Notes in text [14-9050]

Note¹ – This numbered section, paragraph or statement does not apply to water allocations.

Note² – This numbered section, paragraph or statement does not apply to State land.

Note³ – This numbered section, paragraph or statement does not apply to freehold land.

^{1, 2}Part 15 – Request for Amalgamation

Table of Contents

General Law	[15-0000]
Amalgamation of Lots	
Adjoining Lots Amalgamated into One Indefeasible Title	[15-0010]
Legislation	[15-1000]
Reference to the registrar of titles in the Land Title Act 1994	
Practice	
Amalgamation of Lots	
Adjoining Lots Amalgamated into One Indefeasible Title	[15-2000]
Amalgamation of Interests Held by Tenants in Common in Separate Titles	[15-2020]
Forms	
General Guide to Completion of Forms	[15-4000]
Guide to Completion of Form 15	
Item 1	[15-4010]
Item 2	[15-4020]
Item 3	[15-4030]
Item 4	[15-4040]
Item 5	[15-4050]
Item 6	[15-4060]
Item 7	[15-4070]
Case Law	[15-7000]
Fees	[15-8000]
Cross References and Further Reading	[15-9000]
Notes in text	[15-9050]

^{1, 2}Part 15 – Request for Amalgamation

General Law [15-0000]

There are two relevant types of amalgamations:

- amalgamation of lots; and
- amalgamation of interests held by tenants in common.

Amalgamation of Lots

Adjoining Lots Amalgamated into One Indefeasible Title

[15-0010]

Section 39(1) of the Land Title Act 1994 enables the Registrar to create a single indefeasible title for two or more lots having the same registered owner. However, the Registrar must be satisfied that special circumstances make it appropriate to have the one indefeasible title (s. 39(2) of the Land Title Act). The Registrar is expressly authorised to act under s. 39 where the lots either share a common boundary or have a boundary that adjoins the same part of a road or watercourse (s. 39(3) of the Land Title Act).

¶[15-0020] to [15-0030] deleted

<u>Legislation</u>

[15-1000]

Reference to the registrar of titles in the Land Title Act 1994

Refer to [0-8100].

Practice

Amalgamation of Lots

Adjoining Lots Amalgamated into One Indefeasible Title

[15-2000]

Section 39(2) of the *Land Title Act 1994* provides for two or more lots to have a single indefeasible title if the Registrar of Titles considers this to be appropriate. The intent of the section is to allow the Registrar latitude in unusual circumstances and the section will be used only where it is considered necessary for efficient registry operations.

In keeping with this rationale, it is not intended that this option will be available to registered owners.

For the issue of indefeasible titles for lots created on a plan of amalgamation see part 21 – Plans and Associated documents, esp. ¶[21-2300].

¶[15-2010] deleted

Amalgamation of Interests Held by Tenants in Common in Separate Titles [15-2020]

Where separate titles have been created and one tenant in common acquires the interest of another, the following documentation should be lodged:

For a fee simple title:

- Form 1 Transfer;
- Form 24 Property Transfer Information;
- Form 25 Foreign Ownership Information (if applicable); and
- Form 15 Request to Amalgamate.

Those parts of Item 7 of the Form 15 – Request to Amalgamate which are not applicable to this type of amalgamation must be ruled through.

It should be noted that the consolidation of shares already held by a tenant in common on existing titles should be the subject of a Form 14 – General Request.

Forms

General Guide to Completion of Forms

[15-4000]

For general requirements for completion of forms see part 59 – Forms.

REQUEST TO AMALGAMATE

FORM 15 Version 4 Page 1 of 1

Note: A Solicitor is required to print full name

if signing on behalf of the Applicant

Dealing Number



OFFICE USE ONLY

Privacy Statement

Collection of information from this form is authorised by legislation and is used to maintain publicly searchable records. For more information see the Department's website.

(Witnessing officer must be in accordance with Schedule 1

of Land Title Act 1994 eg Legal Practitioner, JP, C Dec)

Lodger (Name, address, E-mail & phone number) SMITH & CO SOLICITORS 38 ANN STREET BRISBANE QLD 4000 mail@smithco.com.au

(07) 3227 5943

Lodger Code 902

1.	Lot on Plan Description		Title Reference
	LOT 17 ON RP817618		50035826
2.	Applicant		
	JOHN VICTOR COOK and JANE ALEX COOK		
3.	How land/shares in item 1 is held		
	1/4 SHARE AS JOINT TENANTS INTER-SE		
4.	Instrument by which land to be amalgamated was	acquired	
	Dealing Type TRANSFER FROM PETER SMALL TO TENANTS		K AND JANE ALEX COOK AS JOINT BER, 2007
	Dealing No. 700901236	Share acquired 1/4	ļ
5.	Lot on Plan Description of land acquired		Title Reference
	LOT 17 ON RP817618		10035127
6.	Amalgamated Lot on Plan description		Title Reference (if amalgamation of shares)
	LOT 17 ON RP817618		10035126
			10035127
7.	Request/Execution by applicant		
It is	requested that:		
iten		ınd an indefeasible til	le be created for the land described in
OR			
	e shares of the applicant specified in item 3 and item 4	•	
	/2 SHARE AS JOINT TENANTS INTER-SE		
	the land described in item 6.		
	ete if not applicable ate share and tenancy		
Wit	nessing officer must be aware of his/her obligations	s under section 162	of the Land Title Act 1994
НΙ	Newton		
HE	NRY ISAAC NEWTON		J V Cook
SO	full name LICITOR		J A Cook
	qualification	11/9/2007 Execution Date	Applicant's or Solicitor's Signature

Guide to Completion of Form 15

Item 1 [15-4010]

Freehold Description

The description of the relevant lot/s should always read 'Lot [no.] on [plan reference]'. Plan references must contain the appropriate prefix (eg 'SP' for a survey plan, 'RP' for a registered plan, 'BUP' for a building units plan, 'GTP' for a group titles plan or the relevant letters for crown plans). The area of the lot/s is not shown.

e.g. Lot on Plan Description

Title reference

Lot 27 on RP 204939

11223078

Item 2 [15-4020]

Insert full name of the registered owner.

Item 3 [15-4030]

Insert tenancy and or interests of land or shares if more than one applicant.

Item 4 [15-4040]

Insert particulars of the instrument by which the lot or share was acquired. In the case of a share, identify the share acquired.

Item 5 [15-4050]

See Item 1 above.

If amalgamation is in accordance with a new plan of survey then insert the new plan description.

Item 6 [15-4060]

Insert title references from Items 1 and 5 for amalgamation of shares and new amalgamated 'Lot... on Plan...' reference. Identify share as applicable.

Item 7 [15-4070]

Complete where indicated and delete sentence that is not applicable. Execute as required.

_¶[15-6000] deleted

Case Law [15-7000]

Nil.

Fees [15-8000]

Fees payable to the <u>registry Titles Registry</u> are subject to an annual review. <u>Refer to the Titles Fee Calculator online or see [60-8000]. See the current Land Title Regulation in relation to the fee for "any other instrument" and the fee for creating an indefeasible title.</u>

Cross References and Further Reading

[15-9000]

Part 18 – General Consent

Part 21 – Plans and Associated Documents

Notes in text [15-9050]

Note ¹ – This part does not apply to water allocations.

Note 2 – This part does not apply to State land.

Part 16 – Request to Register Power of Attorney or Revocation of Power of Attorney

Table of Contents

	[16-0000
General Rules Relating to Powers of Attorney	[16-0010
Capacity of Principal	[16-0020
Prisoners	[16-0040
Dual Capacity Powers	[16-0050
Request to record principal in less than all of the capacities in the power of attorney	
Trustee	
Power under s. 56 of the Trusts Act 1973	[16-0060
Statutory Trustee Company	[16-0070
Corporation	[16-0080
Receiver/Manager	[16-0090
Liquidator	[16-0100
Effect of Winding Up on Receiver	[16-0110
Power of Attorney Granted by Way of Security – Irrevocable Powers	[16-0120
Joint and Several Attorneys	[16-0130
Successive Power of Attorney	[16-0140
Alternative Attorney	[16-0145
Substitutionary Power of Attorney	[16-0160
Supplementary Power of Attorney	[16-0170
Power of Attorney Affecting State Tenure and Water Allocations	[16-0180
Interstate or International Power of Attorney	[16-0190
Queensland Powers of Attorney made outside Queensland	[16-019
Certified Copy of Power of Attorney under the Powers of Attorney Act 1998	[16-0195
General Powers of Attorney	[16-0196
Enduring Powers of Attorney	[16-0198
Certifications on or after 30 November 2020	
Certifications prior to 30 November 2020	
Restrictions in Power of Attorney	[16-0200
Revocation of Power of Attorney	-
Revocation of Joint and Several Principals	[16-0220
Revocation of Joint and Several Attorneys	[16-0230
Revocation of Substituted Attorney	_
Revocation of a Power of Attorney Granted by a Corporation	_
Revocation by Operation of Law	_
gislationgislation	[16-1000
^{2,3} Application of the <i>Land Title Act 1994</i> to the <i>Water Act 2000</i>	•
Application of the Land Title Act 1994 to the Water Act 2000	
The state of the s	
Land Act 1994	
	erence to the
Reference to the registrar of titles in the Land Title Act 1994 and Land Act 1994 and reference	erence to the
	erence to the
Reference to the registrar of titles in the Land Title Act 1994 and Land Act 1994 and referegistrar of water allocations in the Water Act 2000 actice	erence to the
Reference to the registrar of titles in the Land Title Act 1994 and Land Act 1994 and referegistrar of water allocations in the Water Act 2000	
Reference to the registrar of titles in the Land Title Act 1994 and Land Act 1994 and reference to the registrar of water allocations in the Water Act 2000 actice Registration of Power of Attorney General Registration Requirements	[16-2000
Reference to the registrar of titles in the Land Title Act 1994 and Land Act 1994 and reference to the registrar of water allocations in the Water Act 2000 actice Registration of Power of Attorney General Registration Requirements	[16-2000
Reference to the registrar of titles in the Land Title Act 1994 and Land Act 1994 and reference to the registrar of water allocations in the Water Act 2000 actice Registration of Power of Attorney General Registration Requirements	[16-2000 [16-2010 [16-2015
Reference to the registrar of titles in the Land Title Act 1994 and Land Act 1994 and reference to the registrar of water allocations in the Water Act 2000 actice Registration of Power of Attorney General Registration Requirements	[16-2000 [16-2010] [16-2015] [16-2020]
Reference to the registrar of titles in the Land Title Act 1994 and Land Act 1994 and referegistrar of water allocations in the Water Act 2000 actice Registration of Power of Attorney General Registration Requirements Duty Lodgement Power of Attorney under s. 56 of the Trusts Act 1973 Power to Appoint an Attorney under the Trusts Act 1973 or under a trust instrument.	[16-2000 [16-2010 [16-2015 [16-2020 [16-2030
Reference to the registrar of titles in the Land Title Act 1994 and Land Act 1994 and referegistrar of water allocations in the Water Act 2000 actice Registration of Power of Attorney General Registration Requirements Duty Lodgement Power of Attorney under s. 56 of the Trusts Act 1973 Power to Appoint an Attorney under the Trusts Act 1973 or under a trust instrument Joint and Several Principals or Attorneys	[16-2000 [16-2010 [16-2020 [16-2030 [16-2040
Reference to the registrar of titles in the Land Title Act 1994 and Land Act 1994 and referegistrar of water allocations in the Water Act 2000 actice Registration of Power of Attorney General Registration Requirements	[16-2000 [16-2010 [16-2020 [16-2030 [16-2040 ent[16-2050
Reference to the registrar of titles in the Land Title Act 1994 and Land Act 1994 and reference to the registrar of water allocations in the Water Act 2000 actice Registration of Power of Attorney General Registration Requirements Duty Lodgement Power of Attorney under s. 56 of the Trusts Act 1973 Power to Appoint an Attorney under the Trusts Act 1973 or under a trust instrument. Joint and Several Principals or Attorneys Registration of Power of Attorney Clause in Mortgage or Other Instrument or Docum Error in Power of Attorney	[16-2000 [16-2010 [16-2020 [16-2030 [16-2040 ent[16-2050
Reference to the registrar of titles in the Land Title Act 1994 and Land Act 1994 and reference to the registrar of water allocations in the Water Act 2000 actice Registration of Power of Attorney General Registration Requirements Duty Lodgement Power of Attorney under s. 56 of the Trusts Act 1973 Power to Appoint an Attorney under the Trusts Act 1973 or under a trust instrument. Joint and Several Principals or Attorneys Registration of Power of Attorney Clause in Mortgage or Other Instrument or Docum Error in Power of Attorney Types of Power of Attorney	[16-2000] [16-2010] [16-2010] [16-2020] [16-2030] [16-2040] [16-2050] [16-2060]
Reference to the registrar of titles in the Land Title Act 1994 and Land Act 1994 and reference to the registrar of water allocations in the Water Act 2000 actice Registration of Power of Attorney General Registration Requirements Duty Lodgement Power of Attorney under s. 56 of the Trusts Act 1973 Power to Appoint an Attorney under the Trusts Act 1973 or under a trust instrument. Joint and Several Principals or Attorneys Registration of Power of Attorney Clause in Mortgage or Other Instrument or Docum Error in Power of Attorney Types of Power of Attorney Form 1 under s. 11 of the Powers of Attorney Act 1998.	[16-2000] [16-2010] [16-2010] [16-2010] [16-2030] [16-2040] [16-2050] [16-2060] [16-2060]
Reference to the registrar of titles in the Land Title Act 1994 and Land Act 1994 and reference to the registrar of water allocations in the Water Act 2000 actice Registration of Power of Attorney General Registration Requirements Duty Lodgement Power of Attorney under s. 56 of the Trusts Act 1973 Power to Appoint an Attorney under the Trusts Act 1973 or under a trust instrument. Joint and Several Principals or Attorneys Registration of Power of Attorney Clause in Mortgage or Other Instrument or Docum Error in Power of Attorney Types of Power of Attorney	[16-2000][16-2010][16-2015][16-2020][16-2030][16-2040] ent[16-2050][16-2060]

Registration under the Property Law Act 1974	[16-2135]
Certified copy	
Original	
Interstate or international power of attorney	[16-2137]
Queensland Powers of Attorney made outside Queensland	[16-2138]
Execution of Power of Attorney	
Individual	[16-2140]
Corporation	[16-2150]
Attestation	[16-2160]
Execution of Instrument by Attorney	[16-2170]
Revocation of Power of Attorney	[16-2180]
Update of a Registered Power of Attorney	[16-2190]
Forms	
General Guide to Completion of Forms	[16-4000]
Guide to Completion of Form 16	
Item 1	[16-4010]
Item 2	[16-4020]
Item 3	[16-4030]
Item 4	[16-4040]
Case Law	
Tobin v Broadbent (1947) 75 CLR 378	[16-7000]
Fees	[16-8000]
Cross References and Further Reading	
Notes in text	[16-9100]

Part 16 – Request to Register Power of Attorney or Revocation of Power of Attorney

General Law [16-0000]

The *Powers of Attorney Act 1998* was proclaimed to commence on 1 June 1998. This Act consolidated the law about general powers of attorney and enduring powers of attorney and also provides for advance health directives.

By Chapter 9 Part 5 (ss. 181 and 182) of the Powers of Attorney Act, Part 9 (Powers of Attorney) of the *Property Law Act 1974* was repealed. However, s. 163 of the Powers of Attorney Act clarifies that every power of attorney made under the Property Law Act prior to 1 June 1998 is a power of attorney under the Powers of Attorney Act.

Any power of attorney executed prior to 1 June 1998 and pursuant to the Property Law Act must comply with the provisions of the Property Law Act to be registered in the Power of Attorney Register.

A power of attorney is an authority in writing given by one or more persons or corporations (the 'principal' or 'donor') to another or others (the 'attorney' or 'donee') to act in his/her/its/their name and on his/her/its/their behalf in dealings with third parties. The power of attorney may or may not be restricted in some way.

A power of attorney may subsequently be revoked (except in circumstances where it is made irrevocable in accordance with s. 10 of the Powers of Attorney Act) either expressly by the principal or on the happening of an event or occurrence. In the case of 'general' powers of attorney, one such event is the incapacity of the principal(s). 'Enduring' powers of attorney are not revoked by the incapacity of the principal (s. 32(2) of the Powers of Attorney Act). However, powers of attorney, other than irrevocable powers of attorney, are revoked on the death of the principal(s) (ss. 19 and 51 of the Powers of Attorney Act).

If an attorney dies, the power of attorney is revoked to the extent it gives power to that attorney (ss. 24 and 58 of the Powers of Attorney Act). Section 59A of the Powers of Attorney Act commenced from 21 April 2000 and provides that where joint attorneys have been appointed, the power for one or more of the attorney's may be revoked provided that at least one attorney remains.

However, this provision only applies to enduring powers of attorney. If only one of joint attorneys remains after the death or disqualification of another/others he/she may exercise the powers. If two or more joint attorneys remain, they must exercise the powers jointly.

Prior to 21 April 2000, s. 68 of the Powers of Attorney Act provided for the revocation of one or more joint attorneys. This provision applied to any power of attorney, provided that the revocation instrument has been executed during the period from 1 June 1998 to and including 20 April 2000. If only one of joint attorneys remains after the death or disqualification of another/others he/she may exercise the powers. If two or more joint attorneys remain, they must exercise the powers jointly.

Sections 132 and 133 of the *Land Title Act 1994* provide for the registration of powers of attorney, and for the subsequent registration of instruments or documents executed by an attorney under a power of attorney. The provisions recognise that restrictions may be placed on an attorney's powers under a power of attorney.

The provisions include a requirement for the Registrar to keep a register of powers of attorney known as the 'Power of Attorney Register'. The provisions also prescribe how the Registrar registers a power of attorney. The provisions do not discern between 'general' and 'enduring' powers of attorney.

Section 134 of the Land Title Act details the effect of registering powers of attorney and revocations. Section 135 of the Land Title Act provides for registration of a revocation of any registered power of attorney.

Section 383 of the *Land Act 1994* provides that a power of attorney registered under the Land Title Act is also taken to be a power of attorney registered for that Act.

General Rules Relating to Powers of Attorney

[16-0010]

An attorney for a financial matter may only enter into a conflict transaction if the principal or a court of competent jurisdiction has authorised the transaction, conflict transactions of that type or conflict transactions generally (s. 73(1) of the *Powers of Attorney Act 1998*). A conflict transaction is defined as a transaction in which there may be conflict, or which results in conflict, between—

- (a) the duty of an attorney towards the principal; and
- (b) either—
 - (i) the interests of the attorney, or a relation, business associate or close friend of the attorney; or
 - (ii) another duty of the attorney.

The principal (if they still have capacity) or the Supreme Court (and the Queensland Civil and Administrative Tribunal for an enduring power of attorney) can retrospectively authorise an unauthorised conflict transaction for a financial matter (ss. 73(2) and 118(3) of the Powers of Attorney Act).

Attorneys also cannot act on behalf of the principal in dealings with themselves in their personal capacities unless expressly authorised by and with informed consent of the principal (*Tobin v Broadbent* (1947) 75 CLR 378).

An instrument or document executed by an attorney may only be registered if the power of attorney is registered in the registry (s. 132 of the *Land Title Act 1994*).

Powers of attorney should have the powers clearly expressed. General words do not confer a general power, but confer such additional authority necessary to carry out any specified powers expressly conferred by the power of attorney.

It is possible for the principal to ratify acts done by an attorney, even retrospectively. A ratification clause which provides for a principal to ratify and confirm acts done by an attorney does not extend the authority given by the power of attorney and cannot be relied on to justify a transaction not otherwise expressly authorised.

An attorney may be appointed retrospectively. For example, an instrument that has been signed by an attorney on behalf of a principal may be dated prior to the power of attorney. However, the power of attorney document would need to include a ratification clause authorising the attorney's actions. For the purposes of registering instruments or documents in the registry, the ratification may be specific as to the instrument or document or general, for example, to sell any land owned by the principal in the State. The dealing number of the power of attorney would

need to be inserted in the instrument or document following registration of the power of attorney.

Generally, attorneys are not authorised to make gifts or donations. Authority to make a gift or donation may be provided in addition to any other powers. However, unless there is a contrary intention expressed in an enduring power of attorney, an attorney for financial matters may make a gift or donation if the gift or donation is:

- of the nature the principal made when the principal had capacity; or
- of the nature the principal might reasonably be expected to make; and
- the value of the gift or donation is not more than what is reasonable having regard to all the circumstances and in particular, the principal's financial circumstances.

The attorney or a charity with which the attorney has a connection is not precluded from receiving a gift or donation mentioned above.

A trustee may appoint the only other co-trustee of a trust to act as their attorney if:

- the co-trustee is a statutory corporation under the *Trustee Companies Act 1968*. That is, there must be at least two trustees acting, unless one is a trustee company; or
- there is specific authority in the trust document allowing the trustees to appoint the only other co-trustee as their attorney.

A trustee cannot appoint the only other co-trustee of a trust to act as their attorney if relying on s. 56 of the *Trusts Act 1973*.

An attorney may only delegate administrative actions, powers or duties to another person if there is express authority in the power of attorney. If authorised by the power of attorney, an attorney can, by a substitutionary power of attorney, appoint substitutes to act in his/her stead for part or all of the duties (see [16-0160]).

Capacity of Principal

[16-0020]

The principal must have legal capacity to delegate to an attorney and must not be under any duress, disability, lacking mental capacity or younger than 18 years of age. A minor, therefore, cannot delegate powers to an attorney.

Prior to 1 March 1975 a person under the age of 21 years had not attained the age of majority and could not execute documents on their own behalf. After 1 March 1975, a person of the age of 18 years is considered to have attained majority (*Age of Majority Act 1974* repealed by the *Statute Law Revision (No 2) Act 1995*). These provisions are now contained in Part 6 of the *Law Reform Act 1995*. Any power of attorney executed after 1 March 1975 by a person 18 years or older (in the absence of any evidence that the person was not otherwise legally incapable) is legal and capable of registration.

If an enduring power of attorney is only to begin on the incapacitation of the principal, and the principal has lost capacity and is unable to conduct their financial affairs, a letter from a registered medical practitioner (on the practitioner's letterhead) stating that the principal has lost capacity and is unable to conduct their financial affairs must be deposited with the Form 16 – Request to Register Power of Attorney when initially lodged.

If the principal has capacity at the time of lodgement of the power of attorney and subsequently loses capacity, evidence, as stated above, should be deposited with all dealings executed under the power of attorney.

[16-0030] deleted

Prisoners [16-0040]

Persons serving a prison sentence of three or more years, or subject to an indefinite sentence within the meaning of part 10 of the *Penalties and Sentences Act 1992*, or detained pursuant to Part 3 of the *Criminal Law Amendment Act 1945* have no control over their affairs (such control being vested in the Public Trustee of Queensland) and cannot therefore execute a lawful power of attorney without the consent in writing of the public trustee.

A letter from the lodging solicitor advising the term of the sentence should be deposited with the Form 16 – Request to Register Power of Attorney. If the term is longer than three years, a statutory declaration from the Public Trustee stating that it has no objection to the attorney acting for the principal must be deposited. Alternatively, the Public Trustee may consent to the power of attorney. This consent may be given in a Form 18 – General Consent.

Dual Capacity Powers

[16-0050]

A principal, acting in two or more capacities, can appoint an attorney in respect of those various capacities in the one power of attorney. For example:

In a Form 1 (under the *Powers of Attorney Act 1998*) and at Item 1 in a Form 16 – Request to Register Power of Attorney (under the *Land Title Act 1994*) it would be stated as follows:

- 'John Doe (both in his personal capacity and as director of ABC Pty Ltd)'; or
- 'John Doe (both in his personal capacity and as trustee for the John Doe Family Trust)'; or
- 'John Doe Pty Ltd (both in its personal capacity and as trustee for the John Doe Family Trust)'.

Refer to [16-2030] for the specific requirements that apply to a Form 16 – Request to Register Power of Attorney lodged to record a principal in the principal's capacity as trustee.

Request to record principal in less than all of the capacities in the power of attorney Where:

- a power of attorney is granted by the principal in two or more capacities (e.g. in personal capacity and as trustee); and
- Item 1 of the Form 16 Request to Register Power of Attorney lodged to register the power of attorney requests that the principal be recorded in less than all the capacities in the power of attorney (e.g. personal capacity only);

a letter must be deposited to confirm that the intention is to record the principal in less than all the capacities in the power of attorney. If a letter is not deposited a requisition will be issued to confirm that the intention is to only record the principal in the capacities stated in Item 1 of the Form 16 - Request to Register Power of Attorney.

For example:

- A Form 16 Request to Register Power of Attorney is lodged to register a power of attorney by which John Doe (both in his personal capacity and as trustee for the John Doe Family Trust) appoints Peter Smith as his attorney
- Item 1 of the Form 16 Request to Register Power of Attorney only records John Doe in his personal capacity (i.e. "John Doe")
- A letter must be deposited to confirm that the intention is to only record John Doe in his personal capacity (and not also in his capacity as trustee of the John Doe Family Trust)

Please note that for the principal to execute an instrument or document under the power of attorney in another capacity that is not recorded (e.g. for John Doe to execute as trustee of the John Doe Family Trust), a further Form 16 – Request to Register Power of Attorney requesting that the principal be recorded in that other capacity would need to be lodged for registration along with the payment of the regulated prescribed fee.

Trustee

Power under s. 56 of the Trusts Act 1973

[16-0060]

Section 56 of the Trusts Act authorises a trustee who is absent from the State or is about to leave the State or become physically incapable, to appoint an attorney who is a Queensland resident. This can only apply to trustees who are natural persons, and not to corporate trustees.

This section applies even if the trust deed is silent on the point. The attorney has the same powers as the original trustee except for the power of delegation.

A power of attorney granted under s. 56 of the Trusts Act does not come into operation until the donor is actually out of the State or is physically incapable and is revoked upon his/her return or recovery.

Any instrument or document executed under this type of power of attorney requires a statutory declaration by the attorney stating that:

- the donor has left the State or is incapable; and
- that he/she has not returned or recovered; and
- that pursuant to s. 56(7) of the Trusts Act the power has come into operation.

A trustee cannot appoint the only other co-trustee of a trust to act as their attorney if relying on this section of the Trusts Act.

Statutory Trustee Company

[16-0070]

Notwithstanding s. 56 of the *Trusts Act 1973* or the provisions of any particular trust deed, the Public Trustee and trustee companies under the *Trustee Companies Act 1968*, may appoint attorneys to transact on behalf of the particular trustee company in respect of trusts administered by it.

Corporation [16-0080]

A corporation may appoint a person or another corporation to act as its attorney.

A power of attorney by or to a corporation must include the corporation's ACN, ARBN or ABN (see part 50 – Corporations and Companies).

A power of attorney given by corporations and executed in a way permitted by law does not require a witness.

The power of attorney need not be registered in the registry for execution of an instrument or document by the attorney to bind the company, however, it must be registered in the registry to enable instruments or documents dealing with land to be registered.

Section 52 of the *Corporations Act 2001* (Cth) allows a director of a company to appoint an attorney to execute a dealing for the principal in his/her capacity as director of that company.

Receiver/Manager [16-0090]

A receiver/manager of a company can execute instruments or documents on behalf of the company either with or without the company seal.

Section 420(2)(q) of the *Corporations Act 2001* (Cth) authorises a receiver/manager to appoint an agent to do business that he/she cannot do in person. Evidence of appointment of the receiver/manager by way of a current Australian Securities and Investments Commission (ASIC) certified copy of the appointment must be deposited with the power of attorney.

An attorney appointed by the company prior to the appointment of a receiver/manager may continue to execute instruments or documents on behalf of the company in relation to charged assets **only** with the consent of the receiver/manager. This consent may be given in a Form 18 – General Consent.

See part 50 – Corporations and Companies for further details on receiver/managers.

Liquidator [16-0100]

A liquidator executes instruments or documents in the name of the company and uses the company's common seal when necessary. Section 477(2)(k) of the *Corporations Act 2001* (Cth) authorises a liquidator to appoint an agent to do business that the liquidator is unable to do in person. Usual evidence of appointment by way of Australian Securities and Investments Commission (ASIC) certified copy of the appointment must be deposited with the power of attorney.

An attorney appointed by the company prior to the appointment of the liquidator may continue to execute instruments or documents on behalf of the company **only** with the consent of the liquidator. This consent may be given in a Form 18 – General Consent.

See part 50 – Corporations and Companies for further details on company liquidators.

Effect of Winding Up on Receiver

[16-0110]

Under the *Corporations Act 2001* (Cth), a receiver of property of a corporation that is being wound up may, with the written approval of the corporation's liquidator or the approval of the court, carry on the corporation's business, either generally or as otherwise specified in the approval, and do whatever is necessarily incidental to carrying on the business under this provision (s. 420C of the Corporations Act (Cth)). The approval may be given in a Form 18 – General Consent.

Where this approval is not granted, the receiver's authority as agent of the company terminates. This does not, however, terminate the receiver's power to control and deal with property over which the receiver is appointed.

The receiver's authority as agent is limited to exercising the rights of the security holder as agent of the security holder and to deal with the property which is the subject of the charge. If necessary, the receiver may use the name of the company in the exercise of such rights.

Power of Attorney Granted by Way of Security – Irrevocable Powers

[16-0120]

Where a power is expressed to be irrevocable, it must be in terms of s. 10 of the *Powers of Attorney Act 1998*. If the power is not in those terms, it may be requisitioned to have any reference to 'irrevocable' contained in the document removed.

Under s. 10 of the Powers of Attorney Act, an irrevocable power of attorney clause in a security, granted to secure a proprietary interest in a donor's asset together with the performance of an obligation owed to the donee (attorney), confers an authority to the security holder or donee. This continues regardless of the commencement of a winding up of a company or the death of the principal (donor).

Joint and Several Attorneys

[16-0130]

Where a power of attorney has appointed two or more attorneys to act jointly, then both or all of the attorneys must act on behalf of the principal. Where two or more attorneys have been appointed jointly and severally (or 'jointly and/or severally'), then any one of the attorneys may act on behalf of the principal.

For a Queensland enduring power of attorney made on or after 30 November 2020 a principal may not appoint more than 4 joint attorneys for a matter (s. 43(3) of the *Powers of Attorney Act 1998*).

If a power of attorney appoints more than one attorney and fails to disclose whether the attorneys are to act jointly or severally, it is presumed that the attorneys are to act jointly and the power will be examined and registered accordingly.

Successive Power of Attorney

[16-0140]

A successive power of attorney is a power of attorney that:

- defines two or more attorneys that will be appointed successively (i.e. creates a chain of succession so that when the power of one attorney ends the power of the next attorney begins); and
- defines when the power of one attorney will end and the power of the following attorney in the chain of succession will begin (e.g. death, incapacity or another prescribed event).

Examples:

• Example 1 - A power of attorney appoints John Smith as attorney and provides that on the death or incapacity of John Smith then Mary Jones is appointed as attorney.

Chain of succession:

First named attorney

John Smith

→

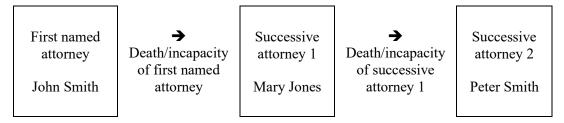
Death/incapacity of first named attorney

Successive attorney

Mary Jones

• Example 2 – A power of attorney appoints John Smith, Mary Jones and Peter Smith successively in the order named (**Note:** if more than one attorney is appointed 'successively' and the power does not specify 'in the order named', the Registrar will assume that they are appointed 'successively in the order named').

Chain of succession:



A successive power of attorney is only effective as it relates to the attorney that currently has power in accordance with the terms of the power of attorney. For example, while the first named attorney still has power, the power of attorney is only effective as it relates to the first named attorney and any Form 16 lodged to record the power of attorney must only include the first named attorney in Item 2.

In addition to the general practice requirements, the following specific practice requirements apply to a Form 16 lodged to record a successive power of attorney:

- Item 2 must only include the name of the attorney that currently has power*; and
- if the attorney listed in Item 2 is a successive attorney evidence must be deposited with the Form 16 to demonstrate that the power of all of the previous attorneys in the chain of succession has ended (e.g. evidence of death, incapacity or another prescribed event).
- * Unless the intention is to record the power of attorney for an attorney that previously executed a Titles Registry form under the power of attorney when they had power and subsequent to the execution their power ended. In this situation, a suitable explanation must be provided with the Form 16 and evidence must be deposited to show that the execution occurred prior to the attorney losing power.

Please note the following:

- a Form 16 to record the power of attorney for a successive attorney must still be lodged even if a previous Form 16 has been lodged to record the power of attorney for a previous attorney in the chain of succession; and
- there is no requirement to lodge a Form 16 to record the power of attorney for any of the previous attorneys in the chain of succession if they have not been previously recorded (i.e. only the Form 16 to record the power of attorney for the successive attorney and evidence to demonstrate that the power of all previous attorneys in the chain of succession has ended is required).

Alternative Attorney

[16-0145]

Section 43(2)(d) of the *Powers of Attorney Act 1998* states that an alternative attorney may be appointed by a principal for a matter or all matters, so that a power is given to a particular attorney to act only in the circumstance stated in the enduring document.

Although the Powers of Attorney Act does not make specific reference to an alternative attorney in a general power of attorney, ss. 8 and 9 allow for a principal to specify a time or circumstance in which a power is exercisable.

An alternative attorney may act only temporarily unlike a successive attorney who is appointed permanently in the circumstances stated in the power of attorney, for example the prior attorney is unwilling or unable to act.

For an attorney to be an alternative attorney it must be identified that the appointment is a temporary appointment whilst the first named attorney is unable to act. Once the first named attorney can resume duty as the attorney for the principal, the powers of the alternative attorney cease.

A statutory declaration must be deposited with any dealing executed by an alternative attorney stating why the first named attorney is unable to act.

Item 2 of the Form 16 – Request to Register Power of Attorney must show the first named attorney and the alternative attorney, and must state that the appointment is as an alternative attorney.

[16-0150] moved to [16-0175]

Substitutionary Power of Attorney

[16-0160]

The general rule is that an attorney cannot delegate his/her powers or duties to another, in part or in whole, without the express authority of the principal. Therefore, if authorised by the power of attorney, the attorney can, by a substitutionary power of attorney, appoint a substitute to act in his/her stead, for part or all of the duties delegated to him/her by the power of attorney. In this case, the power of attorney granted by an attorney that nominates and appoints another person to be the attorney's substitute for specified purposes is registrable.

To record the substitutionary power of attorney, the Registrar requires the lodgement of a Form 16 – Request to Register the appointment of a substitute attorney together with the substitutionary power of attorney document.

Item 1 of the Form 16 – Request should show the principal in the capacity of attorney under the head power of attorney dealing number. Item 3 of the Form 16 – Request should state the clause in the head power of attorney document that authorises the appointment of the substitute attorney.

Refer to [61-3050] for the practice requirements when a substitute attorney is executing an instrument or document.

The *Powers of Attorney Act 1998* does not provide for the attorney to have power to appoint a substitute attorney under an enduring power of attorney.

Supplementary Power of Attorney

[16-0170]

A principal can, by a power of attorney, appoint a person to be his/her attorney, and at a later date and by a separate power of attorney, appoint another person to act in addition to, or jointly with, the first attorney.

This is called a 'supplementary power of attorney' and the Power of Attorney Register is cross referenced with details of the supplementary power. An attorney, if authorised by the power, can also appoint supplementary attorneys to carry out part of the original duties as attorney for the principal.

Where an attorney with conferred power has appointed a substitute, it should always be first ascertained whether the authority is to appoint an additional (or supplementary) attorney to:

- (a) act 'under the attorney' in a supplementary capacity; or
- (b) make a substitutionary appointment 'in the attorney's stead'.

In the former case (a), the original attorney is to be regarded as still continuing in office, notwithstanding his/her appointment of a supplementary attorney. On the death of the original attorney or on his/her ceasing to hold office, the supplementary attorney will also terminate.

In the latter case (b), however, the appointment by the original attorney would prevent him/her acting in the position again. In effect, it creates his/her own retirement in favour of the substitute.

[16-0175] deleted

Power of Attorney Affecting State Tenure and Water Allocations

[16-0180]

All powers of attorney registered in the Power of Attorney Register can be applied to dealings with either freehold land, State tenures or water allocations.

Interstate or International Power of Attorney

[16-0190]

Interstate (including Australian territories) or international powers of attorney (including enduring powers of attorney) prepared and executed according to the laws of another state, territory or country may be registered in the power of attorney register under the *Land Title Act 1994*. However, the power of attorney must be valid under the laws of the relevant state, territory or country.

Refer to [16-2137] for specific practice requirements for interstate or international powers of attorney.

Queensland Powers of Attorney made outside Queensland

[16-0191]

A person who is interstate or overseas can make a power of attorney under the *Powers of Attorney Act 1998* using a Form 1 (General Power of Attorney), Form 2 (Enduring Power of Attorney – Short Form) or Form 3 (Enduring Power of Attorney – Long Form).

However, the requirements under the Powers of Attorney Act and *Land Title Act 1994* must be complied with including applicable witnessing requirements (e.g. an eligible witness must hold a prescribed qualification such as a Queensland justice of the peace, an Australian lawyer or a notary public).

Refer to [16-2138] for specific practice requirements for Queensland powers of attorney made outside Queensland.

Certified Copy of Power of Attorney under the *Powers of Attorney Act 1998*

General Powers of Attorney

[16-0196]

[16-0195]

Section 14 of the *Powers of Attorney Act 1998* provides that a general power of attorney may be proved by a copy of the power of attorney certified under the section (a "section 14 certified copy") but does not prevent a general power of attorney being proved in another way.

The Titles Registry will accept a copy of a general power of attorney as a section 14 certified copy if it meets the following requirements:

- Each page of the copy must be on a single-sided A4 sheet of paper (for scanning purposes).
- Each page, other than the last page, must be certified to the effect that the copy is a true and complete copy of the corresponding page of the original.
- The last page must be certified to the effect that the copy is a true and complete copy of the original.
- 4 The certification must be by one of the following persons
 - (a) the principal;
 - (b) a justice of the peace;
 - (c) a commissioner for declarations;
 - (d) a notary public;
 - (e) a lawyer (lawyer means an Australian lawyer within the meaning of the *Legal Profession Act 2007*—see the *Acts Interpretation Act 1954*, schedule 1);
 - (f) a trustee company under the *Trustee Companies Act 1968*;
 - (g) a stockbroker.
- The certification must contain sufficient information to clearly identify the certifier and the position/qualification that makes them eligible to certify the copy (e.g. the Principal must legibly print their full name and "Principal", a Justice of the Peace (Qualified) must legibly print their full name or registration number and a lawyer must legibly print their full name and qualification).

Section 14(5) of the Powers of Attorney Act provides that if a copy of a power of attorney has been certified under section 14, the original power of attorney may also be proved by a copy, certified under section 14, of the certified copy (a *section 14 certified copy*) of a *section 14 certified copy*).

Enduring Powers of Attorney

[16-0198]

Certifications on or after 30 November 2020

Section 45 of the *Powers of Attorney Act 1998* (as amended by the *Guardianship and Administration and Other Legislation Amendment Act 2019*) provides that an enduring power of attorney may be proved by a copy of the power of attorney certified under the section (a "section 45 certified copy") but does not prevent an enduring power of attorney being proved in another way.

The Titles Registry will accept a copy of an enduring power of attorney as a *section 45 certified copy* if it meets the following requirements:

- Each page of the copy must be on a single-sided A4 sheet of paper (for scanning purposes).
- 2 The certifier must have:

- (a) either:
 - (i) certified each page of the copy; or
 - (ii) signed or initialled each page of the copy; and
- (b) signed an appropriate certification clause on the face of the copy that:
 - (i) contains words to the effect that the document is a true and complete copy of the original;
 - (ii) contains sufficient information to clearly identify the certifier and the position/qualification that makes them eligible to certify the copy (e.g. the Principal must legibly print their full name and "Principal", a Justice of the Peace (Qualified) must legibly print their full name or registration number and a lawyer must legibly print their full name and qualification); and
 - (iii) is capable of being clearly and legibly reproduced when scanned into an image by the Titles Registry.

Example Certification Clauses:

This is to certify that this document is a true and complete copy of the original document.

Date

Signed

Full name

Position/Qualification

This is to certify that this [number of pages] page document (each page of which I have signed) is a true copy of the original [number of pages] page document that I have sighted.

Date

Signed

Full name

Position/Qualification

- 3 The certifier must be one of the following persons
 - (a) the principal;
 - (b) a justice of the peace;
 - (c) a commissioner for declarations;
 - (d) a notary public;
 - (e) a lawyer (lawyer means an Australian lawyer within the meaning of the *Legal Profession Act 2007*—see the *Acts Interpretation Act 1954*, schedule 1);
 - (f) a trustee company under the *Trustee Companies Act 1968*;
 - (g) a stockbroker.

Section 45(4) of the Powers of Attorney Act provides that if a copy of a power of attorney has been certified under section 45, the original power of attorney may also be proved by a

copy, certified under section 45, of the certified copy (a section 45 certified copy of a section 45 certified copy). Each section 45 certified copy must comply with the section 45 requirements that applied on the date the certification was carried out.

Certifications prior to 30 November 2020

Any certified copy of an enduring power of attorney made prior to 30 November 2020 must comply with the requirements of the former section 45 of the *Powers of Attorney Act 1998* which are the same as those detailed above for the certification of a copy of a general power of attorney under section 14 of the *Powers of Attorney Act 1998*.

Section 45(4) of the Powers of Attorney Act provides that if a copy of a power of attorney has been certified under section 45, the original power of attorney may also be proved by a copy, certified under section 45, of the certified copy (a section 45 certified copy of a section 45 certified copy). Each section 45 certified copy must comply with the section 45 requirements that applied on the date the certification was carried out.

Restrictions in Power of Attorney

[16-0200]

A principal may limit the powers given to an attorney by specifically defining the functions the attorney may perform. For example, attorneys who do not have the power to purchase land cannot sign transfers as transferee.

An enduring power of attorney under Chapter 3 of the *Powers of Attorney Act 1998* must be in or substantially comply with Form 2 or 3 under the Powers of Attorney Act.

Revocation of Power of Attorney

[16-0210]

A power of attorney, other than an enduring power of attorney, may be revoked in accordance with the provisions of Chapter 2 Part 3 of the *Powers of Attorney Act 1998*.

An enduring power of attorney may be revoked in accordance with Chapter 3 Part 5 of the Powers of Attorney Act.

A Form 16 – Request to Register Revocation of Power of Attorney, with the necessary amendment to Item 3, is appropriate to register the revocation of a power of attorney, but is not the revocation itself.

A revocation cannot be registered in the registry if the power of attorney is not registered in the registry.

A principal that has complied with s. 16 or s. 46 of the Powers of Attorney Act may register a revocation of a registered power of attorney. The revocation of power of attorney in the appropriate form as approved in keeping with s. 161 of the Powers of Attorney Act together with a Form 16 – Request to Register Revocation of Power of Attorney (Form 16 under the Land Title Act 1994) must be lodged in the registry.

A Form 5 – Revocation of General Power of Attorney (approved in keeping with the Powers of Attorney Act) is appropriate to revoke any general power of attorney. A Form 6 – Revocation of an Enduring Power of Attorney (approved in keeping with the Powers of Attorney Act) is appropriate to revoke an enduring power of attorney. A registered enduring power of attorney may only be revoked in Form 6. See also [16-0260] in relation to enduring powers of attorney.

The revocation of a general power of attorney may be in the form of a deed made by the principal. The deed of revocation is deposited with the Form 16 – Request to Register Revocation of Power of Attorney (under the Land Title Act).

If a revocation of a power of attorney is executed in another state or country and the laws of that state or country provide specific requirements for the execution of a revocation, the execution must be undertaken in accordance with those laws.

The date of revocation of a power of attorney is recorded in the Power of Attorney Register to notify interested parties of the time the attorney's power ended. Any substitutionary power of attorney is also revoked from that time.

For the purpose of registration in the registry a power of attorney that revokes a previously registered power of attorney **and** appoints one or more attorneys, is taken to be two instruments and requires lodgement of two Forms 16 under the Land Title Act.

If more than one power of attorney is being revoked, separate revocations are required for each power of attorney. Separate lodgement fees are payable for revocation of each power of attorney.

Revocation of Joint and Several Principals

[16-0220]

Where two or more principals severally appoint an attorney, it is possible for only one principal to revoke his/her power of attorney.

Revocation of Joint and Several Attorneys

[16-0230]

Where two or more attorneys have been appointed jointly or jointly and/or severally the power given to one or more of them may be revoked separately.

Revocation of Substituted Attorney

[16-0240]

The principal of an original power of attorney can revoke the power of attorney so far as it relates to a substituted attorney. Revocation of the original power of attorney is sufficient for the revocation of the substitutionary power of attorney.

Revocation of a Power of Attorney Granted by a Corporation

[16-0250]

If a corporation has given a power of attorney to any person and an official manager is subsequently appointed, the power of attorney will cease to operate from the date that the official manager is appointed, unless the official manager directs that the power of attorney is to continue in force (see also [16-0090]).

Revocation by Operation of Law

[16-0260]

Generally speaking, a power of attorney is revoked upon the (a) death or (b) loss of capacity of the principal. The exceptions are:

- (a) where the power of attorney is stated to be irrevocable pursuant to s. 10 of the *Powers* of Attorney Act 1998; and
- (b) enduring powers of attorney pursuant to Chapter 3 Part 5 of the Powers of Attorney Act, although an enduring power of attorney **is** revoked by the death of the principal.

An enduring power of attorney is revoked in the circumstances set out in Chapter 3 Part 5 of the Powers of Attorney Act or s. 135 of the *Land Title Act 1994*. In the case of revocation pursuant to an order of the court, a copy of the court order is required to be lodged. Where revocation is due to the bankruptcy of the principal or attorney, a copy of the extract from the National Personal Insolvency Index is required to be lodged. Where revocation is due to the winding up, dissolution or appointment of a receiver or administrator to a corporate attorney, a copy of the appointment of liquidator, receiver or administrator is required to be lodged. Where the

revocation results from the death of either a joint tenant principal or a sole principal, an office copy of the certificate of death is required to be lodged.

The above evidence should be deposited with a Form 16 – Request to Register Revocation of Power of Attorney when lodged for registration in the titles registry. See [60-1030] for information about depositing supporting documentation.

[16-0270] deleted

Legislation [16-1000]

^{2,3}Application of the Land Title Act 1994 to the Water Act 2000

Under the provisions of the Water Act, an interest or dealing may be registered in a way mentioned in the Land Title Act, subject to some exceptions.

A relevant interest or dealing may be registered in a way mentioned in the Land Title Act:

- (a) as if a reference to the freehold land register is a reference to the water allocations register; and
- (b) as if a reference to freehold land or land is a reference to a water allocation; and
- (c) as if a reference to a lot is a reference to a water allocation; and
- (d) with any other necessary changes.

Application of the Land Title Act 1994 to the Water Act 2000

Under the provisions of the Water Act, the Land Title Act applies to the registration of an interest or dealings for a water allocation on the water allocations register subject to some exceptions.

A relevant interest or dealing may be registered in a way mentioned in the Land Title Act and the Registrar of Water Allocations may exercise a power or perform an obligation of the Registrar of Titles under the Land Title Act:

- (a) as if a reference to the Registrar of Titles were a reference to the Registrar of Water Allocations and
- (b) as if a reference to the freehold land register were a reference to the water allocations register; and
- (c) as if a reference to freehold land or land were a reference to a water allocation; and
- (d) as if a reference to a lot were a reference to a water allocation; and
- (e) with any other necessary changes.

Land Act 1994

Section 383 of the Land Act provides that a donee under a power of attorney registered in the powers of attorney register under the Land Title Act 1994 may deal with any interest in land under the Land Act as authorised by the principal (donor) pursuant to the relevant power of attorney and the Land Act. states that, a Power of Attorney registered under the Land Title Act 1994 is taken to be a Power of Attorney registered under the Land Act and authorises the donee

to deal with any interest in land that may be dealt with by the donor under the power of attorney under the this Act

Section 383(3) of the Land Act <u>forbids prohibits</u> a trustee of trust land from authorising a<u>nother</u> person <u>under a power of attorney</u> to deal with an interest in trust land <u>that may be dealt with by the trustee</u>. <u>that the trustee may deal with</u>. Trust land in this part would refer to reserves, deeds of grant in trust and similar land held for community purposes.

Reference to the registrar of titles in the Land Title Act 1994 and Land Act 1994 and reference to the registrar of water allocations in the Water Act 2000

Refer to [0-8100] and [0-8200] and [0-8300].

Practice

NOTE! From this point on and for simplicity, 'donees' will only be referred to as 'attorneys' and 'donors' will only be referred to as 'principals'.

Registration of Power of Attorney

General Registration Requirements

[16-2000]

The *Powers of Attorney Act 1998* was proclaimed on 1 June 1998. This Act consolidated the law about general powers of attorney and enduring powers of attorney and also provides for advance health directives.

The Powers of Attorney Act does not prevent a person from executing and registering what is referred to as a common law form of **general** power of attorney. However, for these powers of attorney to be registered they must be executed under the provisions of s. 161 and s. 162 of the *Land Title Act 1994*.

The table below shows the forms that have been approved under the Powers of Attorney Act for use when making or revoking powers of attorney and may assist in determining how any of the forms may be registered.

Form	Purpose	Register – Land Title Act	Register – Property Law Act
1	General Power of Attorney	Yes	Yes
2	Enduring Powers of Attorney – Short Form (same attorney(s) for financial and personal matters)	Yes, if financial matters included	Yes
3	Enduring Powers of Attorney – Long Form (different attorneys for financial and personal matters)	Yes, if financial matters included	Yes
4	Advance Health Directive	No	Yes
5	Revocation of General Power of Attorney	If p/a registered	Yes
6	Revocation of Enduring Power of Attorney	If p/a registered	Yes
7	Interpreter's/Translator's Statement	Only with power	Only with power
8	Additional page (for use with an Enduring Power of Attorney or Advance Health Directive)	Only with power	Only with power

Form	Purpose	Register – Land Title Act	Register – Property Law Act
9	Enduring power of attorney explanatory guide	No guide only	No guide only

All powers of attorney lodged for registration under the Land Title Act are registered in the Power of Attorney Register in the Automated Titles System.

A power of attorney may confer on the attorney(s) authority of a general nature or it may authorise only specific actions and these may not relate to land. If there is no power for an attorney to deal with land or an interest in land under the Land Title Act, the power of attorney cannot be registered in the Power of Attorney Register.

However, it may be registered in the registry under the *Property Law Act 1974* (see [16-2135]).

If a printed power of attorney form specifically sets out the powers of the attorney and has additional powers typed in, the additional powers will be read in addition to the printed powers. For example:

If the following clause is added to a pre-printed power of attorney:

'I hereby specifically declare that my attorney can execute transfer documentation for the sale of my property'

then the implication is **not**:

'I hereby specifically declare that my attorney can **only** execute transfer documentation for the sale of my property'.

Any power of attorney that authorises an attorney to deal with an interest in land may be registered in the Power of Attorney Register.

A power of attorney registered in the Power of Attorney Register may be quoted as authority for execution of an instrument or document to be registered under the Land Title Act or the *Land Act 1994*.

Form 16 is not a power of attorney in itself but the vehicle by which registration of a power of attorney or revocation of power attorney is requested. A completed Form 16 must accompany any power of attorney, including a power of attorney contained in a lease, mortgage or agreement, or a revocation of a power of attorney to be registered in the Power of Attorney Register.

Form 16 – Request to Register must be signed by the person making the request, for example the principal or attorney, or the solicitor for the principal or attorney. A witness to the signature is not required.

Duty [16-2010]

There is no duty notation required on a power of attorney executed after 1 November 1989. Powers of attorney executed prior to 1 November 1989 should be referred to the Office of State revenue for duty payment.

Lodgement [16-2015]

Section 133 of the *Land Title Act 1994* provides for either of the following to be deposited with a Form 16 – Request to Register Power of Attorney:

- The original power of attorney; or
- a copy of the power of attorney certified under s. 14 (general) or s. 45 (enduring) of the *Powers of Attorney Act 1998*.

A copy is retained in the registry after registration and the deposited original power of attorney or certified copy is returned to the lodger.

For the requirements of certifying a power of attorney under s. 14 or s. 45 of the Powers of Attorney Act see [16-0195].

Power of Attorney under s. 56 of the Trusts Act 1973

[16-2020]

The power given should include a reference to s. 56 of the Trusts Act, if applicable, and to the 'estate' being administered as is appropriate to the specific case.

This section does not apply to corporate trustees.

A power of attorney under this section cannot be exercised until the principal (trustee) is out of the State or is incapable by reason of physical infirmity. It can no longer be exercised once the principal (trustee) returns to the State or recovers.

It is a requirement under s. 56(7) of the Trusts Act that the attorney lodge a statutory declaration with any document executed under the power of attorney to the effect that the principal has left the State or is physically incapable and that under s. 56(5) of the Trusts Act, the power of attorney has come into operation. For example, a statutory declaration in the following form is acceptable:

'QUEENSLAND TO WIT

I, BILL JONES of 22 Klume Street, Red Hill in the State of Queensland do solemnly and sincerely declare as follows:

- 1 KEITH JONES of 22 Klume Street, Red Hill aforesaid did execute power of attorney Dealing No F567861 to me prior to departing from the State of Queensland in or about April 1985.
- I am the donee mentioned and referred to in the said power of attorney and reside in Queensland.
- The said Keith Jones has not returned to Queensland at the time of making this declaration.
- I further declare that pursuant to s. 56(5) of the *Trusts Act 1973* the aforementioned power of attorney has come into operation.

AND I MAKE this solemn declaration conscientiously believing the same to be true and by virtue of the provisions of the *Oaths Act 1867* as amended.

SIGNED AND DECLARED by)	
the KEITH JONES at Brisbane)	K Jones
in the State of Queensland this 3rd)	
day of July 1985, before me:)	
T. Tallis		
THOMAS TALLIS		

A Justice of the Peace'

Power to Appoint an Attorney under the *Trusts Act 1973* or under a trust instrument [16-2030]

Trustees (including corporate trustees) can appoint an attorney:

- for certain purposes under the *Trusts Act 1973* if there is no restriction contained within the Trusts Act or the trust instrument appointing the trustee; and/or
- under a power provided by the trust instrument (e.g. a trust deed or will) appointing the trustee (s. 4(4) of the Trusts Act).

In addition to the other general practice requirements, the following specific practice requirements apply to a Form 16 – Request to Register Power of Attorney lodged to record the principal in the principal's capacity as trustee:

- Item 1 must specifically state that the trustee 'as trustee/personal representative of [name of trust/deceased]' is granting the power;
- Item 3 must state the paragraph/clause in the trust instrument (e.g. trust deed or will) or the section of the *Trusts Act 1973* authorising the appointment of the attorney; and
- a copy of the original trust instrument must be deposited with the power of attorney (see [51-2043] about the deposit of a trust document and [60-1030] for information about depositing supporting documentation).

Joint and Several Principals or Attorneys

[16-2040]

In a general power of attorney 2 or more principals may jointly appoint an attorney, in which case the attorney can only act for both or all of the principals jointly. A power given jointly by two or more people is revoked upon the death or loss of legal capacity of any one of the principals. In cases where powers of attorney fail to disclose how the multiple principals hold their interests, they will be assumed to be and will be registered as granting the power jointly.

Where two or more principals jointly and severally (or jointly and/or severally) appoint an attorney or multiple attorneys jointly and severally (or jointly and/or severally) to act, then the attorney may act for any or all of the principals. It is possible to register the power from only one principal to one attorney.

For an enduring power of attorney, the *Powers of Attorney Act 1998* and the Queensland enduring power of attorney forms (Form 2 and Form 3) do not make provision for multiple principals to jointly and/or severally appoint an attorney.

Registration of Power of Attorney Clause in Mortgage or Other Instrument or Document

[16-2050]

By a specific clause in most leases, mortgages, etc, it is usual for the lessee or mortgagor to appoint the lessor or mortgagee as their attorney. While these appointments are usually granted in the event of default under the terms and conditions, this is not always the case.

Exercise of these powers is confined to the land referred to in the lease or mortgage, unless otherwise specified in the instrument or document.

Where the power of attorney clause is only able to be invoked upon default of some kind, evidence of such default must be deposited at the time of lodgement of the power of attorney.

For example, the following clause is effective to grant an immediate power of attorney under s. 132 of the *Land Title Act 1994*:

"... and to secure payment to you of any amounts outstanding whether debt, interest or costs, I charge all my property, both real and personal, present and future, with the amount of my indebtedness until discharged, such indebtedness to include all matters referred to in Clause [number] hereof and I hereby appoint as my duly constituted attorney your manager for the State in which the said debt was payable...".

A power of attorney clause in a mortgage that has been discharged may only be registered if the mortgagor has not been discharged from personal covenants under the mortgage. A power of attorney clause of this nature and one in an unregistered short term lease, an instrument or document that has not been registered in the registry or certain deeds and agreements is capable of registration as a power of attorney.

In order to register a power of attorney clause, the following documentation must be produced with the registry Form 16 – Request to Register Power of Attorney:

- (a) a copy of the registered instrument or document obtained from the Titles Registry (which need not be a certified copy); or
- (b) an unregistered, executed copy of the registered instrument or document (e.g. an unregistered duplicate or triplicate); or
- (c) an original executed deed or agreement (e.g. a mortgage debenture containing a power of attorney clause).

In all cases the documentation produced will be returned to the lodger after registration (s. 133(3) of the Land Title Act).

If default is a pre-requisite of the power of attorney, evidence of default (i.e. a declaration as to default having occurred and service of notices on the defaulting proprietor(s)) and a copy of the notice(s) must be deposited. In these instances the date of default is the date of the power of attorney. If default is not a pre-requisite, the date of the document that contains the power of attorney clause or event specified is the date of the power of attorney.

Error in Power of Attorney

[16-2060]

If an attorney executes an instrument or document and a minor difference in the name of the principal or the attorney is detected (e.g. a typographical error), a declaration of identity is required.

Types of Power of Attorney

Form 1 under s. 11 of the *Powers of Attorney Act 1998*

[16-2063]

A Form 1 – General Power of attorney (non-enduring) (under the Powers of Attorney Act) operates to confer on attorneys (acting jointly or severally if more than one), authority to do anything that an Attorney can lawfully do on behalf of a principal or it may contain terms or information about exercising the power (s. 8 of the Powers of Attorney Act). A general power of attorney must be in the approved form (s. 11 of the Powers of Attorney Act), however, strict compliance with the form is not necessary and substantial compliance is sufficient (s. 49 of the *Acts Interpretation Act 1954*).

These are capable of being registered in the Power of Attorney Register provided they do not specifically exclude the attorney from dealing with land owned by the principal.

A general power of attorney is capable of being registered as a deed under the *Property Law Act* 1974.

Forms 2 and 3 under s. 44 of the Powers of Attorney Act 1998

[16-2066]

A Form 2 (short form) or Form 3 (long form) – Enduring Power of Attorney (under the Powers of Attorney Act) operates to confer on the attorney authority to do, on behalf of the principal, anything that the principal may lawfully authorise an attorney to do. However, enduring powers of attorney can only be registered in the Power of Attorney Register if they contain powers in relation to financial matters and do not exclude dealings with both interests in land or water allocations owned by the principal.

These powers of attorney continue to operate and have full force and effect even if the principal becomes incapable. However, the attorney's authority ceases on the death of the principal.

Forms 2 and 3 – Enduring Powers of Attorney, may give a general authority, a specific authority or a general and specific authority with restrictions or conditions, without affecting its enduring status. An enduring power of attorney must be in the approved form. If a power of attorney is not in substantial compliance with Form 2 or 3, it will be ineffective as an **enduring** power of attorney in Queensland (see [16-0190]).

Section 44(3)(b) of the Powers of Attorney Act states that an enduring document must—

- (a) be signed—
 - (i) by the principal; or
 - (ii) if the principal instructs—for the principal and in the principal's presence, by an eligible signer; and
- (b) be signed and dated by an eligible witness.

Section 44(4) states that if an enduring document is signed by the principal, it must include a certificate signed by the witness. This section sets out that the eligible witness is required to sign and date an enduring power of attorney in both the Statement of Understanding and the Certificate of Witness clauses.

An enduring power of attorney is capable of being registered as a deed under the *Property Law Act 1974*.

[16-2070] to [16-2090] deleted

Form 13 or Form 14 under the *Property Law Act 1974*

[16-2100]

A Form 13 – (General Power of Attorney) or Form 14 – (Enduring Power of Attorney) under the Property Law Act may be registered in the Power of Attorney Register if executed prior to 1 June 1998.

[16-2110] and [16-2120] deleted

Power of Attorney under Common Law

[16-2130]

No form is prescribed for a common law power of attorney. However, every power of attorney, to be registered in the registry, must be presented for lodgement with a Form 16 – Request to Register Power of Attorney.

Registration under the Property Law Act 1974

[16-2135]

Note: At present, this service is only available at the Brisbane Office. For registration of a power of attorney as a deed under Part 18 Division 3 of the Property Law Act, the original and a photocopy (printed one-side on international A4 sized white paper) that has been certified as required by s. 242 of the Property Law Act and has provision for endorsements as required by s. 244 of the Property Law Act must be provided. Section 242 of the Property Law Act requires the certification to be made by a credible person and the oath to be taken before a witness as prescribed by schedule 1 of the *Land Title Act 1994*.

The certification of the copy by a credible person should be made on the last page and in the following format:

'I (insert full name), of (insert full address) in the State of (insert State), (insert profession), certify that this (insert number) and the preceding pages is a true copy of the original power of attorney given by (insert full name of principal) dated (insert date of power).

```
Sworn by (insert full name) at
(insert place) in the State of
(insert State) on this (insert date)
before me:
(signature of witness)

(print full name of witness)

(insert qualification of witness)
```

Provision for endorsement by the Registrar or delegate on the original power of attorney and the certified photocopy in keeping with s. 244 of the Property Law Act should be on last page of both the original and the certified copy and in the following formats:

Certified copy

'Received in the registry as No. (leave space to insert number) Book (leave space to insert book number) at the time and date recorded on the document.

(leave space for signature of Registrar)

Registrar of Titles and Registrar of Water Allocations, Queensland'

Original

'Received in the registry as No. (leave space to insert number) Book (leave space to insert book number) at (leave space to insert time) am/pm on (leave space to insert date).

(leave space for signature of Registrar)

Registrar of Titles and Registrar of Water Allocations, Queensland'

Note: The above receipts (which comprise registration under the Property Law Act) may only be given by the Registrar personally or by a delegate.

Interstate or international power of attorney

[16-2137]

Interstate (including Australian territories) and international powers of attorney (including enduring powers of attorney) prepared and executed according to the laws of another state, territory or country may be registered in the power of attorney register under the *Land Title Act*

1994. However, the power of attorney must be valid under the laws of the relevant state, territory or country.

A power of attorney prepared and executed according to the laws of another state, territory or country (the "applicable jurisdiction" of the power of attorney) must be accompanied by evidence of compliance with the laws of the applicable jurisdiction of the power of attorney in the form of either:

- (a) a notation, memorial or other evidence to show that the power has been recorded in:
 - (i) the applicable jurisdiction; or
 - (ii) another Australian jurisdiction (i.e. New South Wales, Victoria, South Australia, Western Australia, Tasmania, Australian Capital Territory or Northern Territory); or
- (b) a statement in writing by a solicitor or the attorney confirming that the power of attorney complies with the laws of the applicable jurisdiction, including any execution and witnessing requirements.

A power of attorney that has been witnessed outside Australia must be accompanied by evidence of genuine and legitimate execution by the principal in the form of:

- (a) a notation, memorial or other evidence to show that the power has been recorded in another Australian jurisdiction (i.e. New South Wales, Victoria, South Australia, Western Australia, Tasmania, Australian Capital Territory or Northern Territory); or
- (b) a statement in writing by a solicitor stating that the solicitor has made enquiries and has no reason to believe that the power of attorney has not been genuinely and legitimately executed by the principal; or
- (c) if the execution has been witnessed by a witness that also holds a qualification as a legal practitioner a statement in writing by the witness stating that the witness has made enquiries and has no reason to believe that the power of attorney has not been genuinely and legitimately executed by the principal; or
- (d) a witness certification completed by the witness in accordance with [61-2500].

For Australian and foreign corporations, refer to [16-2150], [16-2160] and Part 50 – Corporations and Companies (in particular [50-0140] (foreign corporations) and [50-2000]) for information about execution and practice requirements.

If a power of attorney or any supporting documentation is written in a foreign language, a suitable English translation must be deposited (see [60-1020]).

Queensland Powers of Attorney made outside Queensland

[16-2138]

A person who is interstate or overseas can make a power of attorney under the *Powers of Attorney Act 1998* using a Form 1 (General Power of Attorney), Form 2 (Enduring Power of Attorney – Short Form) or Form 3 (Enduring Power of Attorney – Long Form).

However, the requirements under the Powers of Attorney Act and *Land Title Act 1994* must be complied with including applicable witnessing requirements (e.g. for an enduring power of attorney an eligible witness must hold a prescribed qualification such as a Queensland justice of the peace, an Australian lawyer or a notary public).

A Queensland power of attorney that has been witnessed outside Australia must be accompanied by evidence of genuine and legitimate execution by the principal in the form of:

- (a) a notation, memorial or other evidence to show that the power has been recorded in another Australian jurisdiction (i.e. New South Wales, Victoria, South Australia, Western Australia, Tasmania, Australian Capital Territory or Northern Territory); or
- (b) a statement in writing by a solicitor stating that the solicitor has made enquiries and has no reason to believe that the power of attorney has not been genuinely and legitimately executed by the principal; or
- (c) if the execution has been witnessed by a witness that also holds a qualification as a legal practitioner a statement in writing by the witness stating that the witness has made enquiries and has no reason to believe that the power of attorney has not been genuinely and legitimately executed by the principal; or
- (d) a witness certification completed by the witness in accordance with [61-2500].

For Australian and foreign corporations, refer to [16-2150], [16-2160] and Part 50 – Corporations and Companies (in particular [50-0140] (foreign corporations) and [50-2000]) for information about execution and practice requirements.

Execution of Power of Attorney

Individual [16-2140]

Execution of powers of attorney is governed by s. 45 of the *Property Law Act 1974* for individuals and s. 46 of the Property Law Act for corporations.

Note: A principal may place his/her mark on the power of attorney where, for example, the principal does not have the physical strength to make the signature. A marksman clause is required (see Part 61 – Witnessing and Execution of Instrument or Documents, esp. [61-3040]).

In the case of physical incapacity, it is possible also for another person (apart from the principal) to execute the power at the direction of the principal. For example, where a principal is unable to physically sign the power of attorney, the following execution would be acceptable:

'SIGNED SEALED AND DELIVERED by LEE ROBERT ERNEST at the direction of PHYLLIS MURIEL and in the presence of PHYLLIS MURIEL on the grounds that PHYLLIS MURIEL was unable to execute this document personally by reason of infirmity and physical incapacity, LEE ROBERT ERNEST having read the contents of this document to PHYLLIS MURIEL who appeared to understand the same and the nature and effect thereof.

L R Ernest	
Lee Robert Ernest	
P Smith	
Paul Smith (A Justice of the Peace)	

Corporation [16-2150]

A power of attorney given by a corporation may be executed either with or without the common seal provided the execution is in a way permitted by law.

If a corporation subsequently changes its name, a Request to Update power of attorney is required to be lodged (see [16-2190]).

It is possible for two or more corporations or a corporation and a natural person to appoint a common attorney in one instrument.

Where several corporations appoint a common attorney and registration is required in respect of less than all the principals, the Form 16 – Request to Register must specify which of the powers requires registration.

Attestation [16-2160]

Every power of attorney lodged in the registry must be witnessed in accordance with:

- (a) ss. 161 and 162 of the *Land Title Act 1994*, or
- (b) the requirements for execution of powers of attorney of the state or country to which the form relates.

The exception to this is in the case of a corporation and these powers of attorney are sufficiently attested if executed in a way permitted by law.

Execution of Instrument by Attorney

[16-2170]

See part 61, esp. [61-3050].

Revocation of Power of Attorney

[16-2180]

Any dealing executed under a power of attorney after registration of the revocation of the power cannot be registered (see s. 134(4) of the *Land Title Act 1994*). The Registrar may register a dealing executed under the power of attorney where the execution was before the time of registration of the revocation, even if the dealing was lodged after registration of the revocation. It is crucial that the time of execution of the dealing for which registration is sought precedes the time of registration of the revocation. The time of lodgement of the dealing and the time of lodgement of the revocation are immaterial.

Update of a Registered Power of Attorney

[16-2190]

A registered power of attorney may require updating following a change of name of a principal and/or an attorney, or following a change to the description of the property identified in the power of attorney. Updating the power of attorney will facilitate prompt registration of later transactions signed under the power of attorney. See part 14, esp. [14-2800].

Forms

General Guide to Completion of Forms

[16-4000]

For general requirements for completion of forms see part 59 – Forms.

QUEENSLAND TITLES REGISTRY Land Title Act 1994 and Land Act 1994

REQUEST TO REGISTER POWER OF ATTORNEY/ **REVOCATION OF POWER OF ATTORNEY**

FORM 16 Version 4

Page 1 of 1

Land Title Act 1994 and Water Act 2000

Page 1 of 1

Dealing Number

OFFICE USE ONLY

1.

Collection of information from this form is authorised by legislation and is used to maintain publicly searchable records. For more information see the Lodger (Name, address, E-mail & phone number) LINCON & LEE **SOLICITORS 48 TURBOT STREET**

Lodger Code 725

Department's website.

Given names

Principal (Donor) **IVOR DENIS**

SALLY ENID

Surname/Company name and number

BRISBANE QLD 4000

mail@linconlee.com.au

(07) 3227 4562

DREAME DREAME

and as Trustee/Responsible Entity for

* jointly and/or severally

*delete if not applicable

Attorney (Donee) Given names

RICHARD LEO

Surname/Company name and number

MURRAY

*iointly and/or severally

*delete if not applicable

3. Request

It is requested that you register:

*Power of Attorney produced with this request

*Power of Attorney Clause no. in Dealing no.

*Power of Attorney Clause no. in Document dated produced with this request

*Power of Attorney Pursuant to Section (name of legislation)

*the attached Revocation of Power of Attorney Dealing no.

*delete if not applicable

4. **Execution**

R B Lee ROBERT BRUCE LEE

9/10/2007

Execution Date

Applicant's or Solicitor's Signature

Note: A Solicitor is required to print full name if signing on behalf of the Applicant

Guide to Completion of Form 16

Item 1 [16-4010]

Insert the full name of the principal (donor) and either:

```
'as Trustee/Responsible Entity for ...'; or if more than one
```

'jointly'; or

'severally; or

'jointly and severally'

which ever is applicable.

Item 2 [16-4020]

Insert the full name of the attorney (donee) and if more than one, either:

```
'jointly'; or
```

'severally; or

'jointly and severally'; or

as a majority; or

any two jointly.

which ever is applicable.

Item 3 [16-4030]

Delete the statement that is not applicable. If the power of attorney is only partially revoked, then set out the details in this panel.

Item 4 [16-4040]

Execute as required. No witness is required to the execution of the Form 16.

[16-6000] deleted

Case Law

Tobin v Broadbent (1947) 75 CLR 378

[16-7000]

However widely a power of attorney is expressed, it should not be construed as authorising the attorney to deal with the property of the principal for the attorney's own benefit, unless it is expressed that the attorney is specifically authorised to do so.

Fees [16-8000]

Fees payable to the <u>registry Titles Registry</u> are subject to an annual review. Refer to the Titles Fee Calculator available online or see <u>the current Land Title Regulation[60-8000]</u>.

Cross References and Further Reading

[16-9000]

Part 50 – Corporations and Companies

Part 51 – Trusts

Part 60 – Miscellaneous

Part 61 – Witnessing and Execution of Instruments or Documents

Halsbury's Laws of Australia, Volume 1, Title 15, Agency

Notes in text [16-9100]

Note¹ – This numbered section, paragraph or statement does not apply to water allocations.

Note² – This numbered section, paragraph or statement does not apply to State land.

Note³ – This numbered section, paragraph or statement does not apply to freehold land.

Part 18 - General Consent

Table of Contents

General Law	[18-0000]
Lease	
Mortgagee's Consent	
Grant of Lease	[18-0010]
Amendment	
Surrender	
Sublessee's Consent	
	[10-0040]
Local Government's Approval	[40,0050]
¹Lease of Part of Land	[18-0050]
Easement	[40,0000]
¹Lessee's/Mortgagee's Consent	
¹ Local Government's Approval	
¹ Lessee's Consent	[18-0100]
Building Management Statement	
¹ Mortgagee's Consent	[18-0110]
^{2, 3} Subdivision or Amalgamation of a Water Allocation	
Mortgagee's Consent	[18-0170]
^{1, 2} High-density Development Easement	
Lessee's Consent	[18-0180]
^{1, 2} Surrender of High-density Development Easement	
Lessee's/Mortgagee's Consent	[18-0190]
Legislation	
· ·	[10 1000]
2.3Application of the <i>Land Title Act</i> 1994 to the <i>Water Act</i> 2000	
Application of the Land Title Act 1994 to the Water Act 2000	
Reference to the registrar of titles in the Land Title Act 1994 and Land Act 1994 and reference to registrar of water allocations in the Water Act 2000	<u>the</u>
Practice	[18-2000]
Forms	
General Guide to Completion of Forms	[18-4000]
Guide to Completion of Form 18	
Item 1	[18-4010]
^{1, 2} Freehold Description	
^{2, 3,} Water Allocation Description	
¹³ State Tenure Description	
Item 2	[18_4020]
Item 3	
Item 4	
Duty	[18-4050]
¹ Guide to Completion of Form 18A	
Item 1	[18-4060]
Survey Plan being consented to	
Item 2	[18-4070]
Consent by Registered Owner/Lessee	
¹ Guide to Completion of Form 18B	
Item 1	[18-4080]
Survey Plan being approved	
Item 2	[18-4090]
Approval by Planning Body	
Item 3	[18-4100]
Planning Body Approval Exemption	[.000]
1, 2Guide to Completion of Form 18C	
Item 1	[18_4200]
Item 2	
Item 3	[18-4220]
Case Law	140 0005
Fees	[18-8000]

Cross References and Further Reading	[18-9000]
Notes in text	[18-9050]

Part 18 - General Consent

General Law [18-0000]

Form 18 – General Consent is provided specifically for the purpose of recording consents to instruments or documents by parties not directly involved in a transaction. The relevant part of the manual should be consulted to clarify circumstances where consent may be required.

A Form 18A – Registered Owners/Lessees Consent to Survey Plan is exclusively used for the consent of the registered owner or lessee to a survey plan.

A Form 18B – Planning Body Approval of Survey Plan is exclusively used for the approval of the planning body to a survey plan.

A Form 18C – Planning Body Community Management Statement Notation is exclusively used by the planning body to provide a community management statement notation.

The following paragraphs identify common examples where consent is required.

Lease

Mortgagee's Consent

Grant of Lease [18-0010]

See part 7 – Lease [7-0040] and [7-2030].

Amendment [18-0020]

See part 7 – Lease [7-0040] and [7-2030] and part 13 – Amendment [13-0010] and [13-2000].

Surrender [18-0030]

See part 8 – Surrender of Lease [8-0030] and [8-2000].

Sublessee's Consent [18-0040]

See part 8 – Surrender of Lease [8-0030] and [8-2000].

Local Government's Approval

¹Lease of Part of Land [18-0050]

See part 7 – Lease [7-0050].

[18-0060] and [18-0070] deleted

Easement

¹Lessee's/Mortgagee's Consent

ee part 10 _ Surrender of Easement [10-2000]

See part 10 – Surrender of Easement [10-2000].

¹Local Government's Approval [18-0090]

See part 9 – Easement [9-2080].

[18-0080]

¹Lessee's Consent [18-0100]

See part 9 – Easement [9-2082].

See part 10 – Surrender of Easement [10-2000].

Building Management Statement

¹Mortgagee's Consent

[18-0110]

See part 34 – Building Management Statement [34-2000].

[18-0120] and [18-0160] deleted

^{2, 3}Subdivision or Amalgamation of a Water Allocation

Mortgagee's Consent

[18-0170]

See part 49 – Water Allocations [14-2950] and [14-2960].

^{1, 2}High-density Development Easement

Lessee's Consent [18-0180]

See part 39 – High-density Development Easement [39-2020].

^{1, 2}Surrender of High-density Development Easement

Lessee's/Mortgagee's Consent

[18-0190]

See part 40 – Surrender of High-density Development Easement [40-2000].

Legislation [18-1000]

^{2,3}Application of the Land Title Act 1994 to the Water Act 2000

Under the provisions of the Water Act, an interest or dealing may be registered in a way mentioned in the Land Title Act, subject to some exceptions.

A relevant interest or dealing may be registered in a way mentioned in the Land Title Act:

- (a) as if a reference to the freehold land register is a reference to the water allocations register; and
- (b) as if a reference to freehold land or land is a reference to a water allocation; and
- (c) as if a reference to a lot is a reference to a water allocation; and
- (d) with any other necessary changes.

Application of the Land Title Act 1994 to the Water Act 2000

Under the provisions of the Water Act, the Land Title Act applies to the registration of an interest or dealings for a water allocation on the water allocations register subject to some exceptions.

A relevant interest or dealing may be registered in a way mentioned in the Land Title Act and the Registrar of Water Allocations may exercise a power or perform an obligation of the Registrar of Titles under the Land Title Act:

- (a) as if a reference to the Registrar of Titles were a reference to the Registrar of Water Allocations and
- (b) as if a reference to the freehold land register were a reference to the water allocations register; and
- (c) as if a reference to freehold land or land were a reference to a water allocation; and
- (d) as if a reference to a lot were a reference to a water allocation; and
- (e) with any other necessary changes.

Reference to the registrar of titles in the *Land Title Act 1994* and *Land Act 1994* and reference to the registrar of water allocations in the *Water Act 2000*

Refer to [0-8100] and [0-8200] and [0-8300].

Practice [18-2000]

Where a consent or approval is required pursuant to the *Land Title Act 1994* or another Act it must be given on a Form 18 – General Consent except where the form has appropriate provision or another practice is permitted.

A Form 18 – General Consent cannot be lodged on its own. It must be attached to, form part of and be deposited with the instrument or document that is being consented to.

The Registrar does not enforce the contractual arrangements of individuals, therefore if a dealing creating an interest is registered without obtaining the necessary consent required by the contract, the parties are at the risk of the interest being defeated by the party who is entitled to the consent.

All registered owners/lessees must consent to a survey plan, by way of a duly executed Form 18A – Registered Owners/Lessees Consent to Survey Plan (Form 18A) (see [21-2220]).

Where an approval to a plan of subdivision is required to be given by a planning body, a Form 18B – Planning Body Approval of Survey Plan (Form 18B) is the appropriate form (see [21-2130]).

A Form 18A or Form 18B cannot be lodged on its own. It must be attached to, form part of and be deposited with a survey plan.

- ^{1, 2}Where a planning body community management statement notation is required for a community management statement, a Form 18C Planning Body Community Management Statement Notation is the appropriate form (see [14-0120], [14-2600], [45-2200] and [45-2220]).
- ^{1, 2}A Form 18C cannot be lodged on its own. It must be attached to, form part of and be deposited with a Form 14 Request to record a community management statement (along with the community management statement).

[18-2010] to [18-2050] deleted

Forms

General Guide to Completion of Forms

[18-4000]

For general requirements for completion of forms see part 59 – Forms.

QUEENSLAND TITLES REGISTRY Land Title Act 1994, Land Act 1994 and Water Act 2000

GENERAL CONSENT

FORM 18 Version 5 Page 1 of 1

1.	Lot on Plan Description LOT 75 ON RP20478	Title Reference 16494203
2.	Instrument/document being consented to Instrument/document type SURRENDER OF EASEMENT	
	Dated 17/10/2007 Names of parties EVELYN ALICE WAUGH and ROBERT JOHN WAUG	Н
3.	Instrument/document under which consent required Instrument/document type MORTGAGE Dealing No. 700000203 Name of consenting party SUNPAC FINANCE PTY LTD ACN 123 456 789	
4 .	Execution by consenting party e party identified in item 3 consents to the registration of the instrument/document Witnessing officer must be aware of his/her obligations under section	
 Wit (Wit		A P Lincoln Sunpac Finance Pty Ltd by its duly constituted attorney Allan Peter Lincoln under Power of Attorney 700000222 Consenting Party's Signature

Privacy StatementCollection of this information from this form is authorised by legislation and is used to maintain publicly searchable records. For more information see the department's website.

REGISTERED OWNERS/LESSEES CONSENT TO SURVEY PLAN

QUEENSLAND TITLES REGISTRY Land Title Act 1994 and Land Act 1994 FORM 18A Version 1 Page 1 of 1

1.	Survey Plan being consented to
	Survey Plan Number SP333333
	Registered Owners/Lessees Roger John Taylor and Robyn Joy Taylor (names in full)
2.	Consent by Registered Owner/Lessee
	*As registered owner/s of this land, I/we agree to this plan and dedicate the Public Use Land as shown on this plan i accordance with Section 50 of the Land Title Act 1994.
	*As lessee/s of this land, I/we agree to this plan.
	*(rule through or delete whichever is not applicable)
	Roger Taylor Robyn Taylor
Pr	Registered Owner/Lessee Signature/s

Collection of information from this form is authorised by legislation and is used to maintain publicly searchable records. For more information see the Department's website.

PLANNING BODY APPROVAL OF SURVEY PLAN

QUEENSLAND TITLES REGISTRY Land Title Act 1994 and Land Act 1994 FORM 18B Version 1 Page 1 of 1

1.	Survey Plan being appr	oved	
	Survey Plan Number	SP333333	
	Carvey Francisco		
	Name of Planning Body	BIG CITY COUNCIL	
2.	Approval by Planning B	ody	
	BIG CITY COUNCIL		approves this plan in accordance with the:
	[insert name of Planning l	BodyJ	
	PLANNING ACT 2016		
	[insert applicable approvi	ng legislation]	
			PETER JONES
			MAYOR
			BIG CITY COUNCIL Peter Jones
			Ferei youce
		01 / 05 / 2020 Approval Date) Planning Body Authority
		Approval Date	(including designations of signatories)
	Planning Body Reference	Number: 123XYZ	
3.	Planning Body Approva	l exemption	
	Insert appropriate exemp	tion clause and authorisation.	

Privacy Statement

N/A

Collection of information from this form is authorised by legislation and is used to maintain publicly searchable records. For more information see the Department's website.

PLANNING BODY COMMUNITY MANAGEMENT STATEMENT NOTATION

QUEENSLAND TITLES REGISTRY
Body Corporate and Community Management Act 1997

FORM 18C Version 1 Page 1 of 1

DDIOLITON VIII A COMMUNITY TITLED COLIEME		
BRIGHTON VILLA COMMUNITY TITLES SCHEME		
Reference to survey plan to be lodged with statement (if applicable)		
Planning body community management statement notation		
	9 Hope	signed
IAN HOPE – CHIEF EXECUTIVE OFFICER	name ar	nd designation
BRISBANE CITY COUNCIL	name of	planning body
•	Planning body community management statement notation IAN HOPE – CHIEF EXECUTIVE OFFICER	Planning body community management statement notation 9 Hope IAN HOPE – CHIEF EXECUTIVE OFFICER name ar

Guide to Completion of Form 18

Item 1 [18-4010]

1, 2 Freehold Description

The description of the relevant lot/s should always read 'Lot [no.] on [plan reference]'. Plan references must contain the appropriate prefix (e.g. 'SP' for a survey plan, 'RP' for a registered plan, 'BUP' for a building units plan, 'GTP' for a group titles plan or the relevant letters for crown plans). The area of the lot/s is not shown.

e.g. Lot on Plan Description

Title reference

Lot 27 on RP 204939

11223078

^{2, 3,}Water Allocation Description

A water allocation should be identified as 'Water Allocation', 'Allocation' or 'WA'. All plans referring to water allocations are administrative plans. Administrative plan is abbreviated to AP as the prefix of the plan identifier.

e.g. Lot on Plan Description

Title reference

WA 27 on AP 7900

46012345

^{13,}State Tenure Description

The description of the relevant State tenure should always read Lot [no.] on [plan reference]'. Plan references must contain the appropriate prefix (e.g. 'CP' for a crown plan).

e.g. Lot on Plan Description

Title reference

Lot 27 on CP LIV1234

40567123

Item 2 [18-4020]

Insert type and date of instrument or document to which the consent is to be bound and the full names of both parties involved in the matter.

Item 3 [18-4030]

Insert the type and dealing number of the instrument or document under which the consent is required (if applicable). Insert the full name of the consenting party.

Item 4 [18-4040]

Execute as required.

Duty [18-4050]

A duty notation is not required

[18-6000] deleted

¹Guide to Completion of Form 18A

Item 1 [18-4060]

Survey Plan being consented to

Survey Plan Number

Insert the number of the survey plan being consented to.

Registered Owners/Lessees

Insert the full name and trust capacity (if applicable) of each registered owner/lessee. For a corporation the name and ACN or ARBN must be shown (see [21-2220]).

Item 2 [18-4070]

Consent by Registered Owner/Lessee

The clause that is not applicable should be ruled through or otherwise deleted.

Execute as required.

¹Guide to Completion of Form 18B

Item 1 [18-4080]

Survey Plan being approved

Survey Plan Number

Insert the number of the survey plan being approved.

Name of Planning Body

Insert the name of the Planning Body giving approval to the survey plan.

Item 2 [18-4090]

Approval by Planning Body

Where an approval to a plan of subdivision is required to be given by a planning body, Item 2 must be completed by:

- Stating the name of the relevant planning body and the legislative authority relevant to the approval; and
- Being signed and dated by an appropriately authorised person with their authority stated.

Completion of the Planning Body Reference Number is optional. It can be completed if required by the Planning Body.

Item 3 [18-4100]

Planning Body Approval Exemption

Where a plan is exempt from Planning Body approval this item must be completed. It must be signed by an appropriately authorised person, citing the relevant statutory authority for the exemption (See [21-2130]).

^{1, 2}Guide to Completion of Form 18C

Item 1 [18-4200]

Insert the name of the community titles scheme for the CMS being noted.

Item 2 [18-4210]

If there is a related survey plan to be lodged with the CMS – insert the survey plan number.

Alternatively, insert 'N/A' or 'not applicable'.

Item 3 [18-4220]

This item must be signed by an authorised officer/delegate of the planning body.

The officer's/delegate's full name and designation must be included.

Insert the name of the planning body where indicated.

Completion of the Planning Body Reference Number is optional. It can be completed if required by the Planning Body.

Case Law

Nil

[18-7000] to [18-7020] deleted

Fees [18-8000]

No fees are payable for the lodgement of a Form 18 – General Consent.

Cross References and Further Reading

[18-9000]

Part 2 – Mortgage (National Mortgage Form)

Part 7 – Lease

Part 9 – Easement

Part 13 – Amendment of Lease, Easement, Mortgage, Covenant, Profit a prendre or Building Management Statement

Part 21 – Plans and Associated Documents

Part 49 – Water Allocations

Notes in text [18-9050]

Note¹ – This numbered section, paragraph or statement does not apply to water allocations.

Note² – This numbered section, paragraph or statement does not apply to State land

Note³ – This numbered section, paragraph or statement does not apply to freehold land.

¹Part 21 – Plans and Associated Documents

Table of Contents

eneral Law	
Definitions	•
egislation.	[21-100
Reference to the registrar of titles in the Land Title Act 1994 and Land Act 1994 ractice	
Plan of Survey	[24 200
Preparation of Plan	
Plan Formats	[2 1-20 1
Format	[24 202
Standard Format Plan	-
Building Format Plan	
•	-
Volumetric Format Plan	-
Explanatory Format Plan	-
Plan of Subdivision	-
Plan of Survey for Easement	-
Plan of Survey for Lease	-
Plan of Survey for Profit a prendre	-
Plan of Survey for Covenant	_
Plan of Survey for Carbon Abatement Interest	-
Plan of Survey for Resumption	_
Approval by Planning Body	[21-213
Additional Approvals	
Coastal Management	[21-214
Artificial Waterways	
Access	[21-218
Reservation for a Public Purpose under s. 23 of the Land Act 1994	[21-219
Agreement under the Local Government (Planning and Environment) Act 1990 or the Local Government Act 1936	[21-220
Consent by the Registered Owner/Lessee of a State lease	[21-222
Consents	-
Consent of Mortgagee, Lessee, Covenantee or Grantee of an Easement, Carbon Abatemen	t
Interest or of a Profit a Prendre	[21-223
Consent of other parties	[21-223
Plan Registration Compliance Checklist	[21-225
Fees	[21-226
Public Use Land	_
Public Use Land other than Road	[21-228
Public Use Land – Road	-
² Creation of Indefeasible Title	
² Transfer to Local Government in Fee Simple	
² Transfer to Local Government as Trustee	-
Realignment of Lot Boundaries	-
orms	[2 1-200
General Guide to Completion of Forms	[24 400
Guide to Completion of Forms 21Z/21/21B	
Plan Cover Sheet – Form 21Z	[2 1-40
Survey Plan (Main Plan [21], Administration Sheet [21B] and Additional Sheet/s [21A])	
Consent of registered owners or lessees - Form 18A Registered Owners/Lessees Consent t Survey Plan	0
Planning Body Approval – Form 18B Planning Body Approval of Survey Plan	
ase Law	
Rock v Todeschino [1983] Qd R 356	[21-700
es	[21-800
ross References and Further Reading	[21-900
	[21-905

³Part 21 – Plans and Associated Documents

General Law [21-0000]

The term 'plan of survey' (or 'survey plan' as it is also called) includes all surveys undertaken by a cadastral surveyor as defined by the *Surveyors Act 2003* and for the purpose of:

- subdividing one or more lots;
- dedicating land to public use;
- redefining a lot by resurvey;
- amalgamating two or more lots to create a smaller number of lots;
- defining an area for an easement, lease, profit a prendre or covenant; and
- any other purpose that the Registrar may require the registered proprietor to undertake.

A plan of survey does not include a sketch plan.

Definitions [21-0010]

The definitions relevant to a plan of subdivision that may be registered in the Land Registry are as follows:

- 1. 'lot' is defined in Schedule 2 of the *Land Title Act 1994*, Schedule 6 of the *Land Act 1994* and Schedule 2 of the *Planning Act 2016*.
- 2. 'plan of subdivision' is defined in s. 49 of the Land Title Act and s. 290E of the Land Act.

There is a definition of 'plan of subdivision' in Schedule 24 of the *Planning Regulation* 2017. This term is intended to be similar to 'plan of subdivision' under the Land Title Act and Land Act, but is to be used in the context of assessing a planning body approval.

- 3. 'reconfiguring a lot' is defined in Schedule 2 of the Planning Act
- 4. 'planning body' means the relevant local government, or where applicable, the Minister for Economic Development Queensland or the Coordinator-General (s. 50(6) of the Land Title Act).

_¶[21-0020] to [21-0040] deleted

Legislation

[21-1000]

Reference to the registrar of titles in the Land Title Act 1994 and Land Act 1994

Refer to [0-8100] and [0-8200].

Practice

Plan of Survey [21-2000]

A plan of survey is a diagrammatic representation of a parcel or parcels of land showing location and dimensions. A plan may also show monuments, both natural (e.g. a lake, stream or cliff) and artificial (e.g. a peg, fence or building) found or placed in connection with the survey.

A plan of survey is prepared by a cadastral surveyor in accordance with the *Survey and Mapping Infrastructure Act 2003* and the *Surveyors Act 2003* and associated regulations and standards. Once the survey has been completed and approved by the planning body, if required, the plan is lodged in the Land Registry.

On registration by the Registrar, plans become part of the relevant register.

The freehold land register records details about ownership and other interests on the indefeasible title for a lot. It provides a record of all registered surveys and the unique identifier ('Lot [number] on [Plan reference]') of each lot. It also facilitates the lodgement of dealings with individual lots and interests.

Preparation of Plan

[21-2010]

Plans of survey must be prepared on the approved form; Form 21 – Survey Plan (Main Plan), Form 21B – Survey Plan (Administration Sheet) and if required, multiple Form 21A – Survey Plan (Additional Sheet).

All plans of survey must be drawn to the requirements set down in the Registrar of Titles Directions for the Preparation of Plans and the Cadastral Survey Requirements, and must comply with the requirements of s. 50 of the *Land Title Act 1994* and other relevant legislation.

Plan Formats

Format [21-2020]

Standard, Building, Volumetric and Explanatory format plans use the same plan form, however the requirements for preparation of each format differ and are set out in the Registrar of Titles Directions for the Preparation of Plans.

The spatial characteristics of the lots or interests depicted on a plan are derived from the format of the plan used.

It is not permissible to create parcels of different format types on the same plan, other than in the case of easements or remainder lot(s) on a volumetric or building format plan.

The format of the plan must be shown in the 'Format' field on the first sheet of the plan.

Lots are not qualified by the adjectives 'Building', 'Remainder', 'Restricted', 'Standard' or 'Volumetric'.

Standard Format Plan [21-2030]

A standard format plan defines parcels two dimensionally, at ground level. The new parcel will be unlimited in height and depth. They can be defined by natural monuments and/or marks placed on the ground. The plan must include dimensions and area(s).

A standard format plan cannot subdivide a single building format lot or a single volumetric format lot.

For further information of the survey requirements for a standard format plan see direction 8 of the Registrar of Titles Directions for the Preparation of Plans.

Building Format Plan

[21-2040]

A building format plan creates lots bounded by structural elements. Lots generally are defined by floors, walls and ceilings. However, some variations are addressed in direction 9 of the Registrar of Titles Directions for the Preparation of Plans.

Generally a building format plan cannot subdivide a base parcel that consists of both standard and volumetric lots. Exceptions to this are explained in direction 9.16 of the Registrar of Titles Directions for the Preparation of Plans.

Volumetric Format Plan

[21-2050]

A volumetric format plan creates lots that are defined by three dimensional co-ordinate geometry and are fully defined by bounding surfaces (e.g. a cube). The lots may be above, below or partly above and partly below ground level.

A volumetric format plan may divide a lot or lots and/or common property on a standard, building or volumetric format plan of subdivision.

For further information on the survey requirements for a volumetric format plan see direction 10 of the Registrar of Titles Directions for the Preparation of Plans.

Explanatory Format Plan

[21-2060]

An explanatory format plan provides a cost effective means to define the boundaries of an interest in land.

The purpose of an explanatory format plan is to provide a depiction of a secondary interest without any field survey. The plan is based upon mathematical calculations so that, if required in the future, the interest could be identified and marked on the ground

The plan may be used for easements or covenants over State Tenure land or leases, easements, covenants or profits a prendre over freehold land.

For an explanatory format plan the words 'SURVEY PLAN' on the top of the form must be crossed out and the words 'EXPLANATORY PLAN' placed beneath.

Every explanatory format plan to be lodged in the Land Registry must have been approved by the Registrar of Titles in writing prior to lodgement. The approval of the Registrar is required to be deposited with the plan upon lodgement.

For further information on the survey requirements for an explanatory format plan see direction 20 of the Registrar of Titles Directions for the Preparation of Plans.

Plan of Subdivision

[21-2070]

A plan of subdivision is a plan of survey that may provide for 1 or more of the following:

- division of 1 or more lots;
- amalgamation of 2 or more lots to create a smaller number of lots;

- dedication of land to public use;
- redefinition of a lot on a resurvey.

A plan of subdivision may require the approval of the relevant planning body (see [21-2130]). Additional approvals to the plan may be also required in some cases (see [21-2140] to [21-2210]). Where the land is affected by a mortgage, lease, easement, profit a prendre or statutory covenant, consents of relevant parties may be required (see [21-2230]). The plan must be consented to by the registered owner by way of completion of a Form 18A – Registered Owners/Lessees Consent to Survey Plan and all relevant items must be completed by the appropriate person (see [21-2220] and [21-4010]).

Where the title to land being subdivided is noted with a Road Licence (RDL) endorsement this will not prevent the registration of the plan. On registration of plan the (RDL) endorsement will be recorded on all the new titles created for the land that abuts/adjoins the Road Licence. It is suggested that lodgers contact State Land Asset Management (SLAM) to address the issue of the Road Licence prior to lodgement of the plan.

Plan of Survey for Easement

[21-2080]

Section 83 of the *Land Title Act 1994* requires, for an easement (other than a high-density development easement under Part 6 Division 4AA of the Land Title Act) over part of a lot to be registered, the easement must first be designated on a registered plan of survey. If an easement is over the whole of a lot, no new plan is required as the extent of the easement is defined by the registered plan depicting the lot.

Section 83A(1) of the Land Title Act allows for the defining of boundaries of a proposed easement (other than a high-density development easement under Part 6 Division 4AA of the Land Title Act) by registration of a plan in the appropriate format. A plan that depicts an easement may show the easement as proposed whether or not the easement document that grants the easement is lodged with the plan. However, if an easement document is not lodged with the plan, the word 'proposed' must be shown on the plan.

Plans for easement purposes must comply with direction 4.8.2, and either direction 6, 8 or 10 of the Registrar of Titles Directions for the Preparation of Plans. The depiction of an easement may be included with a survey of lots on a plan of subdivision.

A plan must not depict an easement in parts.

The registration of a plan does not create an easement. An easement can only be created by registering an instrument of easement (s. 82(1) of the Land Title Act).

If a plan of survey depicting an easement that gives access to a lot from a constructed road is the reconfiguring of a lot under the *Planning Act 2016*, then the plan must have the approval of the planning body concerned, when the implementing easement instrument, executed after 25 May 2001, is lodged. Alternatively the planning body may give approval to the plan on a Form 18 – General Consent that refers to the plan of survey and easement, and must then be deposited with the easement.

In cases where the plan of survey was registered prior to the lodgement of the implementing easement instrument, the plan of survey still requires approval of the planning body. Where the plan of survey depicting an easement that gives access to a lot from a constructed road was not approved by the planning body before registration, the planning body must give approval to the plan on a Form 18 – General Consent that refers to the plan of survey and easement. The consent must then be deposited with the easement.

Notwithstanding the easement is for another purpose in addition to access, the registered plan will still require the approval of the planning body.

In the majority of cases, planning body approval is required for each plan depicting the extent of an easement that gives access to a constructed road, regardless of whether or not the easement actually abuts the road. For example, where a lot gains access through a number of easements over adjacent lots, and those easements are depicted on separate plans of survey, planning body approval is required for each plan.

In certain cases the approval of the planning body to the plan may not be required. In situations where parties consider that planning body approval is not required, sufficient evidence must be deposited with the easement.

As there is no legislated definition for a 'constructed road', it is sufficient to require approval by the planning body concerned, if the road has been dedicated.

Lodgement fees for a plan are payable.

Plan of Survey for Lease

[21-2090]

Where part of a lot or part of common property which is external to a building is to be leased a plan of survey must be registered to define the boundaries of the area to be subjected to the lease (s. 65(2)(b) of the *Land Title Act 1994*). These plans must comply with direction 4.8.2 and either direction 8 or 10 of the Registrar of Titles Directions for the Preparation of Plans.

One plan may be used to define any number of separate leases.

An area identifying a lease may be included with a survey of lots on a plan of subdivision.

A plan must not describe a lease as proposed and there is no requirement for a lease to be lodged immediately after the plan.

A plan must not depict the lease in parts.

The plan must be accompanied by a duly completed Form 18A.

Lodgement fees for a plan are payable.

See also Part 7 Lease, ¶[7-0050] and [7-2205].

Plan of Survey for Profit a prendre

[21-2100]

Plans for profit a prendre purposes are required to define the boundaries of the area to be subjected to the profits a prendre when only part of a lot is involved (s. 97F (1)(b) of the *Land Title Act 1994* and s. 373I(1)(b) of the *Land Act 1994*). These plans must comply with directions 4.8.2 and 19 of the Registrar of Titles Directions for the Preparation of Plans. One plan can be used to define any number of separate profits.

A plan of survey or explanatory format plan is required to precede a profit a prendre if the interest affects part of a lot. If the profit a prendre is for the whole of a lot, no plan is required.

A profit a prendre may be included with a survey of lots on a plan of subdivision.

A plan must not describe a profit a prendre as proposed and there is no requirement for a profit a prendre to be lodged immediately after the plan.

A plan must not depict the profit a prendre in parts.

Plans of survey for profits a prendre do not require approval by the planning body.

The plan must be accompanied by a duly completed Form 18A.

Lodgement fees for a plan are payable.

Plan of Survey for Covenant

[21-2110]

Plans for covenant purposes are required to define the boundaries of the area to be subjected to the covenant when only part of a lot is involved (s. 97B(1)(b) of the *Land Title Act 1994* and s. 373B(1)(b) of the *Land Act 1994*). These plans must comply with directions 4.8.2 and 21 of the Registrar of Titles Directions for the Preparation of Plans. One plan can be used to define any number of separate covenants.

A plan of survey or explanatory format plan is required to precede an instrument of covenant under the Land Title Act or the Land Act if it affects part of a lot. If the covenant is over the whole of a lot, no plan of survey is required.

A covenant may be included with a survey of lots on a plan of subdivision.

A plan must not describe a covenant as proposed and there is no requirement for a covenant to be lodged immediately after the plan.

A plan must not depict the covenant in parts.

Plans of survey for covenants do not require approval by the planning body.

The plan must be accompanied by a duly completed Form 18A.

Lodgement fees for a plan are payable.

Plan of Survey for Carbon Abatement Interest

[21-2115]

Plans for carbon abatement interest purposes are required to define the boundaries of the area to be subjected to the carbon abatement interest when only part of a lot is involved (s. 97O(3) of the *Land Title Act 1994* and s. 373S(3) of the *Land Act 1994*). These plans must comply with directions 4.8.2 and 24 of the Registrar of Titles Directions for the Preparation of Plans. One plan can be used to define any number of separate carbon abatement interests.

A plan of survey or explanatory format plan is required to precede an instrument of carbon abatement interest under the Land Title Act or the Land Act if it affects part of a lot. If the carbon abatement interest is over the whole of a lot, no plan of survey is required.

A carbon abatement interest may be included with a survey of lots on a plan of subdivision.

A plan must not describe a carbon abatement interest as proposed and there is no requirement for a carbon abatement interest to be lodged immediately after the plan.

A plan must not depict the carbon abatement interest in parts.

Plans of survey for carbon abatement interests do not require approval by the planning body.

The plan must be accompanied by a duly completed Form 18A.

Lodgement fees for a plan are payable.

Plan of Survey for Resumption

[21-2120]

Generally

A constructing authority, defined in s. 2 of the *Acquisition of Land Act 1967*, may take land or an interest in land (for example, an easement) for a purpose stated in the schedule of the Act.

The Acquisition of Land Act provides that where part of a lot or an interest in a lot is to be taken, the land or interest to be taken must be identified on a plan of survey. If the whole of a lot is to be taken it may be described by reference to an existing description.

A plan of survey for a resumption action does not require the approval of a planning body (see ¶[21-2130]) nor the consent of the mortgagee or other registered proprietors.

Lodgement fees are applicable except where the constructing authority is the State.

Resumption of an Easement

Where a constructing authority is taking an easement, which is over part of a lot, a plan of survey depicting the easement is required to be registered.

The plan must:

- deal only with the taking of easement action;
- identify the taken area as an easement (a proposed easement is not permitted); and
- be accompanied by a Form 18A duly completed by the constructing authority.

The plan must be accompanied by a Form 14 – General Request to register resumption (see [14-2320])

Resumption of Land

Where a constructing authority is taking part of a lot, a plan of subdivision depicting as new lots the land to be taken and the land not taken, is required to be registered.

The resumption plan must:

- deal only with the taking of land action;
- identify as a lot/s the area taken and identify the area remaining as a lot/s;
- not dedicate any new road; and
- be accompanied by a Form 18A duly completed by the constructing authority.

The plan must be accompanied by a Form 14 – General Request to register resumption (see $\{14-2320\}$).

Approval by Planning Body

[21-2130]

A plan of subdivision that provides for the division of 1 or more lots, or the dedication of land to public use land must be approved by the relevant planning body, for example the local government or where relevant, the Minister for Economic Development Queensland (MEDQ) or the Coordinator-General (s. 50(1)(i) of the Land Title Act 1994).

The form of the approval by the planning body is by completing an accompanying Form 18B – Planning Body Approval of Survey Plan.

Where the plan of subdivision provides only for:

- the amalgamation of 2 or more lots to create a smaller number of lots; or
- the redefinition of a lot on a resurvey; or
- under the *Body Corporate and Community Management Act 1997*, chapter 2, part 3, division 2, the incorporation of a lot with common property or conversion of lessee common property within the meaning of that Act;

the approval of the relevant planning body is not required (s. 50(1)(h) of the Land Title Act).

Subsections 50(1)(h) and (i) of the Land Title Act do not apply to a plan of subdivision that, other than for s. 50(3) of the Land Title Act, would have been required to have been approved by the relevant planning body if—

- for a plan that would have required approval by the MEDQ—the plan is not a plan of subdivision as defined in the *Economic Development Act 2012*, s. 104; or
- for a plan that would have required approval by the relevant local government—the plan is not a plan for which a process for approving the plan is provided under the *Planning Act 2016*, s. 397.

Also ss. 50(1)(h) and (i) of the Land Title Act do not apply to a plan of subdivision that, under the provision of another Act, is a plan that is not required to be approved by the relevant planning body (s. 50(4) of the Land Title Act).

An approval of a plan of subdivision is current for 6 months from the date it is given (s. 50(5) of the Land Title Act).

Where land contained in a plan of subdivision is located within a number of planning body areas, separate planning body approvals are required. For example this would occur where land is located within more than one local government area.

The Planning Regulation 2017 provides for the approval of a plan of subdivision for reconfiguring a lot. Schedule 24 of Planning Regulation 2017 provides that the following reconfigurations are not included, which are therefore exempt from local government approval:

- (i) the acquisition of land, including by agreement, under the *Acquisition of Land Act 1967*, by a constructing authority or an authorised electricity entity, for a purpose for which land may be taken under that Act; or
- (ii) the acquisition of land by agreement, other than under the *Acquisition of Land Act 1967*, by a constructing authority or an authorised electricity entity, for a purpose for which land may be taken under that Act; or
- (iii) land held by the State, or a statutory body representing the State, that is being reconfigured for a purpose for which land may be taken under the *Acquisition of Land Act 1967*, whether or not the land relates to an acquisition; or
- (iv) the acquisition of land for water infrastructure; or
- (v) a lot that is, or includes, airport land, strategic port land or Brisbane core port land; or

(vi) a plan lodged under the *Acquisition of Land Act 1967* section 12A, as a result of a reconfiguration stated in paragraph (i) above.

If a plan is withdrawn and re-entered under s. 159 of the Land Title Act or s. 308 of the Land Act, the time between planning body approval and lodgement is calculated from the date the plan was first lodged, not the date of re-entry (s. 53 of the Land Title Act and s. 290L of the Land Act).

If a plan is fully withdrawn or rejected and is presented for re-lodgement, the date it is relodged is used to assess the currency of the planning body approval (see the *Acts Interpretation Act 1954* for calculation of time).

Exemption from Approval

Where a plan is exempt from local government approval under the provisions of regulation 69 and schedules 18 and 24 of the Planning Regulation 2017, for example a plan by a constructing authority for a resumption action, the plan must be accompanied by a duly completed Form 18B, signed by an appropriately authorised person, citing the relevant statutory authority for the exemption. The following statement is provided as an example:

This plan is exempt from local government approval under regulation 69 and schedules 18 and 24 of the Planning Regulation 2017.

Section 52(i) of the Australian Constitution provides the Commonwealth of Australia with exclusive power to make laws for all places acquired by the Commonwealth for public purposes. This means that State legislation cannot control the Commonwealth's use of its property, including the right to subdivide. Therefore, plans of survey of freehold land where the registered owner is the 'Commonwealth of Australia' do not require local government approval.

Under the above provision, an entity related to or owned by the Commonwealth of Australia (examples include CSIRO, Defence Housing Australia and Australian Broadcasting Corporation) may be provided the rights, powers and immunities of the Commonwealth. However, these are to be considered on a case by case basis. Where exemption from local government approval is sought, written advice of the specific legislative exemption or the specific authority that provides the entity with the entitlement to the rights, powers and immunities of the Commonwealth must be provided.

Additional Approvals

Coastal Management

The Coastal Protection and Management and Other Legislation Amendment Act 2001 (No 93 of 2001) was assented to on 10 December 2001, but the substantive provisions, including s. 25, did not commence until 20 October 2003 (the commencement date). Section 25 repealed the Beach Protection Act 1968 and the Canals Act 1958.

The provisions in Division 4 of Part 2 of Chapter 6 of the *Coastal Protection and Management Act 1995* refer to planning applications in progress. In particular s. 179(2) makes reference to processing a number of applications as if the Act under which the application was made had not been repealed. Where the application predates the commencement date the plan requirements and certificates that existed under the repealed legislation continue to apply:

- For the subdivision of land within a coastal management control district the consent of the Governor in Council is required (s. 45 of the Beach Protection Act).
- When a canal is to be constructed as part of the subdivision the approval of the Governor in Council is required (s. 9 of the Canals Act).

[21-2140]

Where the application is made on or after the 20 October 2003 requirements under the Coastal Protection and Management Act apply (see [21-2170]).

¶[21-2150] deleted

Artificial Waterways

Application made prior to 20 October 2003

[21-2160]

The following requirements apply to plans of subdivision where the application to the local government was made prior to 20 October 2003.

Any plan of survey creating a canal under the *Canals Act 1958* must show the canal as a separate lot and be marked as 'CANAL', including complete metes and bounds and an area. A transfer of canal lots to the State is required and must be capable of registration before the plan can be registered.

The plan should be approved by the planning body by way of a duly completed Form18B, and then endorsed with the consent of the Governor in Council (s. 9(1)(e) of the Canals Act). The endorsement by the Executive Council will be signed by the Clerk of the Executive Council, and will be way of a duly completed Form 18B.

Application made after 20 October 2003

[21-2170]

Any plan of survey creating an artificial waterway must show the artificial waterway as a separate lot, including complete metes and bounds and an area, and indicate on the face of the plan whether the artificial waterway is canal, artificial waterway or access channel.

The term 'CANAL, 'ARTIFICIAL WATERWAY' or 'ACCESS CHANNEL' must be repeated wherever the lot number appears on the face of the plan, e.g.:

Lot 37		Lot 85		Lot 106
	or		or	
CANAL		ARTIFICIAL WATERWAY		ACCESS CHANNEL

In addition to the planning body approval to the subdivision, the completed Form 18B, the local government must certify on the Form 18B that:

- (a) the waterway, and any access channel associated with the waterway, is constructed in accordance with the development approval for the waterway; and
- (b) if the waterway is not a canal the local government is satisfied arrangements have been made, or will be made, for the maintenance and management of the waterway (s. 119 of the Coastal Protection and Management Act 1995).

If the lot is a canal, then a Form 1 – Transfer and surrender to the State must be lodged to follow the plan. The transfer to the State must be capable of registration before the plan can be registered. Releases of any mortgages are not required for the canal lot(s).

The transfer and surrender to the State is registered over the indefeasible title created. The consideration must show a reference to the relevant legislation (e.g. s. 9 of the *Canals Act 1958* or s. 120 of the Coastal Protection and Management Act).

A lot that is an artificial waterway or access channel is to be dealt with as a normal fee simple lot, i.e.:

• a indefeasible title is created for the lot;

- the lot is not required to be surrendered to the State; and
- all secondary interests may remain on the title.

Access [21-2180]

The Registrar is not obliged to ensure that a lot has access to a public road except where the lot is to be dedicated to the State for public use. Where a lot is being dedicated for public use, other than as a road, non-tidal watercourse or a lake, s. 51A(a) of the *Land Title Act 1994* and s. 290JB(a) of the *Land Act 1994* apply. Access to the lot may be by way of:

- an abutting public road; or
- a public thoroughfare easement.

If a plan does not appear to comply with the above requirements, the Minister may, upon application, under s. 51A(b) of the Land Title Act or s. 290JB(b) of the Land Act approve a plan of subdivision providing for dedication of a lot without access being available. Generally in these cases access is through an adjacent reserve and:

- the adjacent reserve has dedicated access; and
- the adjacent reserve is for the same purpose as the public use land being dedicated; and
- the trustees of the public use land being dedicated are the same as the trustees of the adjacent reserve.

The Minister may grant the approval by letter or Form 18 – General Consent.

Reservation for a Public Purpose under s. 23 of the Land Act 1994

[21-2190]

Where a lot is the subject of a plan of subdivision and the indefeasible title for the lot contains a reservation for a public purpose under s. 23 of the Land Act and the location of the land reserved is not identified in the grant, prior to lodgement the plan must be referred to the State Land Asset Management area of the department for action. If the Minister chief executive, under s. 23A of the Land Act, allocates the floating reservation to some or all of the lots created by the plan, a certificate to this effect will be made on the face of the plan and signed by a delegate of the Ministerchief executive.

For further information about the certificate see 2.9.2 of the Cadastral Survey Requirements.

Agreement under the Local Government (Planning and Environment) Act 1990 or the Local Government Act 1936 [21-2200]

Agreements under the now repealed Local Government (Planning and Environment) Act or the Local Government Act, between the registered owner and the local government, were lodged for registration as a condition of the approval of a plan of subdivision. Typically the agreements related to lots to be held by the same registered owner.

There is no similar provision under the Planning Act 2016. However, s. 97A(3)(c) of the *Land Title Act 1994* and s. 373A(3) of the *Land Act 1994* allow for the registration of an instrument of covenant, which may contain similar conditions (see part 31 – Covenants).

An agreement may be cancelled with the approval of the relevant local government.

Where an agreement is cancelled in conjunction with a new plan of subdivision, a letter from the relevant local government approving cancellation must be deposited with the plan. On registration of the plan, the agreement will be removed from relevant indefeasible titles.

Where an agreement is to be cancelled and there is no new plan of subdivision lodged, an application in a Form 14 – General Request, signed by the registered owner, and the approval of the local government on a Form 18 – General Consent are required. Lodgement fees are applicable.

¶[21-2210] deleted

Consent by the Registered Owner/Lessee of a State lease

[21-2220]

All registered owners/lessees must consent to the plan, by way of a duly completed Form 18A – Registered Owners/Lessees Consent to Survey Plan (s. 50(1)(b)(i) of the *Land Title Act 1994 or* s. 290J(1)(g)(ii) of the *Land Act 1994*).

If a person consents to the plan, by way of a duly completed Form 18A, on behalf of the registered owner/lessee under a power of attorney, the power of attorney must be registered in the Titles Registry prior to the registration of the plan. If the power of attorney is not a general power of attorney, it must grant the attorney power to subdivide. If the attorney has been delegated power to sell, this will be accepted as sufficient authority to subdivide.

When the subject land is owned/leased by a corporation, the official designations of the persons signing on behalf of the corporation must be shown on the Form 18A. The Australian Company Number should be included as part of the registered owner's name and in the seal if one is affixed on the Form 18A (see Part 50 – Corporations and Companies and Part 61 – Witnessing and Execution of Instruments or Documents for more details).

A mortgagee in possession can execute a Form 18A on behalf of the registered owner(s)/lessee(s). Evidence of default and service of the notice of demand is required to be deposited. The appropriate manner to recite in Item 2 on the Form 18A is 'XY as mortgagee in possession under Mortgage No [number]'. No reference to the registered owner's name appears on the Form 18A, however, the new indefeasible titles will be created in the name of the registered owner, subject to the registered mortgage.

Consents

Consent of Mortgagee, Lessee, Covenantee or Grantee of an Easement, Carbon Abatement Interest or of a Profit a Prendre [21-2230]

Section 50(1)(j) of the *Land Title Act 1994* requires that a plan of subdivision (see definition of *plan of subdivision* in s. 49 of Land Title Act) must be consented to by:

- all registered mortgagees of each lot the subject of the plan; and
- all other registered proprietors (for example a lessee, covenantee or the grantee of an easement or of a profit a prendre), whose interests are affected by a plan.

The term 'affected' in this context means, the spatial extent of a registered interest is intersected by the spatial extent of new road or a new lot (including a lot for public use) depicted on a plan. The registered interest is partly or wholly extinguished to the extent intersected.

The consent must be on a Form 18 – General Consent unless otherwise stated below.

The following matrix shows where a consent is required by a registered proprietor whose interest is affected (see the definition above) by a plan of subdivision. The table does not apply to plans prepared under the *Acquisition of Land Act 1967*.

Consent of registered proprietor of affected interest required					
Affected interest	Plan depicts new lots but no public use land shown	Plan depicts new lots and shows public use land other than road	Plan depicts new road		
Mortgage	Yes*	Yes*	Yes*		
Lease	No	Yes	Yes		
Easement (including a high-density development easement) – other than public utility easement	No	Yes	Yes No – if easement only for right of way		
Easement – public utility	No	Yes No – if Minister's approval granted (by way of Statement of Intent, letter or Form 18)	Yes No – if grantee is the local government that approves the plan No – if easement only for public thoroughfare		
Profit a prendre	No	Yes	Yes		
Covenant – preservation or use of land	No	Yes No – if the grantee is the local government approving the plan	Yes		
Covenant – binding ownership of lots	Release of covenant required	Release of covenant required	Release of covenant required		
Carbon Abatement Interest	No	Yes	Yes		

^{*}A charge of a recorded statutory charge is not required to consent to the registration of a plan unless there are specific provisions in the relevant legislation identifying the right of possession or redemption under the charge.

Consent of other parties

[21-2235]

Section 50(1)(k) of the *Land Title Act 1994* and Section 290J(1)(l)(iv) of the *Land Act 1994* require that a plan of subdivision (see definition of plan of subdivision in s. 49 of Land Title Act and s. 290E of Land Act) that affects land the subject of a conservation agreement under the *Nature Conservation Act 1992* must be consented to by the chief executive of the department in which that Act is administered. Conservation agreement is defined in the schedule to the Nature Conservation Act. The consent must be on a Form 18 – General Consent.

¶[21-2240] deleted

Plan Registration Compliance Checklist

[21-2250]

A survey plan with a certification on the face of the plan by a cadastral surveyor dated on and from 1 July 2005 and not endorsed in Item 11 on the plan administration sheet (Form 21B) by

an accredited surveyor must be accompanied by a Form 10 – Plan Registration Compliance Checklist under the *Survey and Mapping Infrastructure Act 2003* when lodged.

Fees [21-2260]

Lodgement fees and fees for the creation of new indefeasible titles must be paid unless there is a statutory exemption (see [60-0892]).

The assessment of fees is based on a lodgement fee with a fee for each additional lot. The number of lots is determined by identifying all the new lots on the plan and all new secondary interests on the plan. However, areas of new road or common property are not included in this assessment.

A new title fee is charged for any lots on the plan for which an indefeasible title is to be created. Indefeasible titles are not created for public use lots. The new indefeasible titles are created on registration of the plan but in some instances additional documentation may be required to complete this process for example, transfers to resolve ownership or collateral mortgages.

Public Use Land [21-2270]

Dedication of Land

The dedication of land to 'public use land' on registration of a plan of subdivision:

- is for the whole of the registered proprietor's interest in the lot (s. 51(1) of the *Land Title Act 1994*);
- dedicates and opens any roads for the purposes of the *Land Act 1994* without anything further, (s. 51(2)(a) of the Land Title Act or s. 290JA(2)(b) of the Land Act); or
- dedicates and opens the new non-tidal boundary watercourse or lake (s. 51(2)(b) of the Land Title Act or s. 290JA(2)(c) of the Land Act); or
- dedicates lots identified on the plan as reserves for a community purpose/s under the Land Act, if the plan has been consented to by the Minister (s. 51(2)(c) of the Land Title Act or s. 290JA(2)(a) of the Land Act); or
- otherwise—the lot becomes unallocated State land under the Land Act (s. 51(2)(d) of the Land Title Act or s. 290JA(2)(d) of the Land Act).

A plan of subdivision that includes land to be dedicated for a public use may identify the area being surrendered on the face of the plan by endorsing on it any of the following:

- ROAD (or NEW ROAD);
- Lot number and 'PUBLIC USE LAND';
- Lot number and 'PUL';
- Lot number and 'PUBLIC USE LAND' together with the purpose.

Statement of Intent

Statement of Intent forms are State Land Asset Management forms that provide for and give Ministerial approval to action under the Land Act associated with plans of subdivision lodged under the Land Act or the Land Title Act. A Statement of Intent form is completed by a State Land Asset Management officer and signed by a delegate of the Minister.

The Statement of Intent – Plan Lodgement under the *Land Title Act 1994* form provides for and gives Ministerial approval to the dedication of freehold land as a reserve pursuant to sections 31, 31A and 44 of the Land Act. The form may only be used where the purpose of the reserve is shown on the face of the plan. The completed form is given to the registered owner of the subject land for deposit with the plan when lodged.

The Statement of Intent – Plan Lodgement under the *Land Act 1994* form provides for and gives Ministerial approval to the dedication of unallocated State land as road pursuant to s. 94 of the Land Act.

Public Use Land other than Road

[21-2280]

Lots dedicated to public use become unallocated State land on registration of the plan without any further action.

The dedication of public use land must not be shown as a condition of the approval of the plan.

If the plan depicts public use land and a community purpose listed in schedule 1 of the *Land Act 1994* is shown on the face of the plan and the action is approved by the Minister by way of a Statement of Intent – Plan Lodgement under the *Land Title Act 1994* form, on registration of the plan the lot is dedicated as a reserve.

If a lot that is the subject of dedication to public use is affected by registered encumbrances, additional instruments (such as partial releases of mortgages and surrenders of easements and leases) are not required to be lodged. For the dedication to occur on registration of the plan consents may be required (see [21-2230]).

In the case of a public utility easement over freehold land that is to become unallocated State land the easement may continue over the unallocated State land if the approval of the Minister is obtained and deposited (s. 372(5) of the Land Act). If a Statement of Intent is being used to provide approval to the dedication of the public use land as reserve, the approval to the continuation of easements may be included on the Statement of Intent. Where a Statement of Intent is not being used the approval must be by a letter or a Form 18.

Public Use Land - Road

[21-2290]

Registration of a plan that shows new road operates to dedicate the road and open it for the Land Act 1994 without anything further (s. 51(2)(a) of the Land Title Act 1994).

New road depicted on a plan of subdivision may be either a standard format parcel or a volumetric format parcel.

There are a number of alternative methods outlined below to dedicate the whole of a lot to new road.

For the Dedication of Fee Simple Land as Road under s. 54 of the Land Title Act 1994

A registered owner of a lot may dedicate the whole of a lot as road by registering a dedication notice. A dedication notice must be made on a Form 14 – General Request and be for the whole of a lot. See [14-2315] for additional information.

For the Dedication of Fee Simple Land as Road under s. 12B of the Acquisition of Land Act 1967

A constructing authority having acquired fee simple land for road purposes under the *Acquisition of Land Act 1967* may dedicate a lot as road by registering a dedication notice. A dedication notice must be made on a Form 14 –General Request and be for the whole of a lot. See [14-2315] for additional information.

For the Dedication of Fee Simple Land as Road, under s. 327 of the Land Act 1994

A registered owner may absolutely surrender the whole of their land by way of a Form 1 – Transfer to the State of Queensland stating in Item 4 'a surrender pursuant to s. 327 of the *Land Act 1994* and to dedicate by way of s. 94 of the *Land Act 1994* the land as road'. See [1-2470] for additional information.

²Creation of Indefeasible Title

[21-2300]

Generally, indefeasible titles are created for all lots on plans of subdivision when the plan is registered. The only exceptions are:

- lots dedicated to public use; and
- common property for a body corporate created pursuant to a specified Act under the Body Corporate and Community Management Act 1997 or the South Bank Corporation Act 1989.

²Transfer to Local Government in Fee Simple

[21-2310]

See ¶1-2580] for information on preparation of a transfer to a local government in fee simple.

²Transfer to Local Government as Trustee

[21-2320]

Land may be transferred to a local government for a public, charitable, recreation or other leisure time purpose and held by the local government **as trustee**.

For development applications on or after 30 March 1998, the *Planning Act 2016* provides that a local government may require the applicant to give to the local government, in fee simple, part of the land for local community purposes. The land must be transferred to the local government on trust.

For development applications made prior to 30 March 1998 a local government may not require the transfer of a lot to it as trustee as a condition to its approval of a plan of subdivision.

The requirement to transfer the land must not be included as a condition in the planning body approval on the Form 18B – Planning Body Approval of Survey Plan.

See [1-2570] for information on preparation of a transfer to a local government as trustee.

Realignment of Lot Boundaries

[21-2330]

When a change of lot boundaries creates a situation where:

- the ownership arrangement of one or more of the lots is unresolved; and/or
- if there is a mortgage registered over one or more of the lots the interest(s) of mortgagee(s) becomes uncertain;

documents resolving ownership and/or mortgagee(s) interest(s) must be lodged with the plan.

Please note that this requirement is in addition to all the other normal practice requirements that apply to a survey plan including the requirement for the deposit of necessary consents (for example, see [21-2230] and [21-2240]).

The following two cases are provided as examples.

Example 1

Diagram 1 - Existing Situation

Jones Street

Title: 12345067 Owner: A	Title: 15432178 Owner: B	A owns Lot 7 on SP 800543 in Title: 12345067.
Lot 7 on SP 800543	Lot 8 on SP 800543	B owns Lot 8 on SP
Mortgage to XYZ Bank	Mortgage to ABC Bank	800543 in Title: 15432178.

Diagram 2 - Desired Outcome

Jones Street

Owner: A Lot 1 on SP 876345		Owner: B Lot 2 on SP 876345	A intends to buy part of B's land (as shaded) which adjoins and hold a single title for all of the land owned.
--------------------------------	--	--------------------------------	--

The documents required to achieve the desired outcome are:

- (a) Plan of survey a plan of survey (shown as plan SP 876345 in diagram 2). Indefeasible titles will be created for:
 - lots that have changed in shape due the addition of transferred land in the names of both owner A and B with no tenancy shown that is Lot 1 on SP 876345; and
 - lots that have changed in shape due to disposal of land with no change of ownership i.e. Lot 2 on SP 876345.

(b) Release

Where land is being transferred from a lot which is subject to a registered mortgage(s), a release(s) must be lodged for the land being transferred. In the example, a partial release is required from ABC Bank for the part of Lot 1 on SP 876345 being transferred.

(c) Transfer

A transfer, that states at Item 4 the true and full consideration that was given or undertaken, from all the owners to the eventual owner of the lot that changed in shape due to the addition of transferred land. In the example, both A and B join in a transfer of Lot 1 on SP 876345 in Title 12345067 and title 15432178 to A).

(d) Mortgage

Where mortgagee(s) interests are affected, collateral mortgage(s) will be required to be registered over any new lot(s) which includes transferred land. In the example, a collateral mortgage is required from A to XYZ Bank for Lot 1 on SP 876345.

The plan of survey will not be registered until all relevant documents are lodged and capable of simultaneous registration.

Example 2

Diagram 1 - Existing Situation

Jones Street

 Title: 12345067
 Title: 15432178
 A owns Lot 7 on SP 800543 in Title: 12345067.

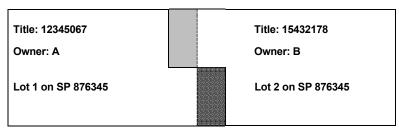
 Owner: A
 Owner: B
 12345067.

 Lot 7 on SP 800543
 Lot 8 on SP 800543
 B owns Lot 8 on SP 800543 in Title: 800543 in Title: 15432178.

 Mortgage to XYZ Bank
 Mortgage to ABC Bank
 800543 in Title: 15432178.

Diagram 2 - Desired Outcome

Jones Street



A intends to buy part of B's land (as hatched) and hold a single title for all of the land owned

B intends to buy part of A's land (as shaded) and hold a single title for all of the land owned.

The documents required to achieve the desired outcome are:

(a) Plan of survey

a plan of survey (in the example shown as plan SP 876345 in diagram 2). Indefeasible titles will be created in the names of both owners A and B with no tenancy shown for the lots that have changed in shape due the addition of transferred land, in the example:

- Lot 1 on SP 876345; and
- Lot 2 on SP 876345.

(b) Release

Where land is being transferred from a lot which is subject to a registered mortgage(s), a release(s) must be lodged for the land being transferred. In the example above, partial releases are required from:

- ABC Bank for the part of Lot 1 on SP 876345 being transferred; and
- XYZ Bank for the part of Lot 2 on SP 876345 being transferred.

(c) Transfer

a transfer(s), which states at Item 4 the true and full consideration that was given or undertaken, from all the owners to the eventual owner of the lot that changed in shape due to the addition of transferred land. In the example, the following transfers are required:

- both A and B join in a transfer of Lot 1 on SP 876345 in Title 12345067 and title 15432178 to A; and
- both B and A join in a transfer of Lot 2 on SP 876345 in Title 12345067 and title 15432178 to B.

(d) Mortgage

Where mortgagee(s) interests are affected, collateral mortgage(s) will be required to be registered over any new lot(s) which includes transferred land. In the example the following collateral mortgages are required

- from A to XYZ Bank for Lot 1 on SP 876345; and
- from B to ABC Bank for Lot 2 on SP 876345.

The plan of survey will not be registered until all relevant documents are lodged and capable of simultaneous registration.

Forms

General Guide to Completion of Forms

[21-4000]

For general requirements for completion of forms see part 59 – Forms, esp. [59-2000].

Dealing Number



OFFICE USE ONLY

Privacy Statement

1. Plan Number

Collection of information from this form is authorised by legislation and is used to maintain publicly searchable records. For more information see the Department's website.

Print one-sided only

Lodger (Name, address, E-mail & phone number) **COATES & SULLIVAN SOLICITORS**

Title References

210 ELIZABETH STREET **BRISBANE QLD 4000** mail@coatessullivan.com.au

(07) 3227 5280

Lodger Code 320

SP333333 16560051

16560052

2. No of New Lots No of Public Use Lots No of Secondary Interests (e.g. Easements)

4 0 1

Directive Worksheet

DEPARTMENTAL OFFICE USE ONLY	LOTS	Standard	Vo	olumetric	
Encumbrances:		Building Format		Crown	
		Standard with Common Property	Exp	olanatory	
		QLD Globe	CTS Nan	ne check	
		Survey Certificate		g Format ompleted	
		Barcode Label	Development Approval date		
		Format of Plan	Deali	ng Notes	
		Form 18 Mortgagee Consent		Form 10	
		Form 18A Registered Owner		nbulatory Boundary	
		Form 18B Planning Body Approval		urveyor / ey Group	
Associated Dealings:		All sheets lodged	CISP lo	dgement	
		Fees checked	D	ata entry	
		Allocations checked	I	New Title directives	
		Public Use Land			
		Park	Access	YES/N	O
		Road		YES/N	O
		No of NEW TITLES			
		Secondary Ir	nterests		

Land Title Act 1994; Land Act 1994 Form 21 Version 4	SURVEY PLAN		Sheet of
	[0	1 100)mm 1 1	
		1 11/11/11	Scale:
			Format:
	LOCAL		
	GOVERNMENT:	LOCALITY:	
	Meridian:	Survey Records	

Land Title Act 1994; Land Act 1994 Form 218 Version 2			WARNING : Folded or Mutilated Plans will not be accepted. Sheet of Plans may be rolled.					
			Information may not be placed	in the out	er margins	3.		
			4. Lodged by					
	(Dealir	ng No.)						
			(Include address, phone number, email, reference, and Lodger Code)					
l. 7781-	Existing			oted				
Title Reference		Description	New Lots	Road	Secondar	y Interests		
			l					
						1		
						-		
						1		
						-		
						1		
			ſ		Format Plan	is only.		
				I certify that :		determine, no part		
				of the building	shown on this	plan encroaches		
				onto adjoining Part of the	building shown	on this plan		
				encroaches a	nto adjoining *	lots and road		
				Section 1.	anne Milant	Date		
				*delete words	veyor/Ulrector not required	Date		
				z. Lodgeme				
			1	Survey De		\$		
				Lodgemen		\$		
Lo		Orig		New 1		\$		
		Ung	-	Photocopy		\$		
2. Orig Grant Alla	ocation :		s. Passed & Endorsed :	Postage		\$		
3. References:			By:	TOTAL		\$		
Dept File:			Date:	fi loant				
Local Govt : Surveyor :			Signed : Designation :	8. Insert Plan Number				

Land Title Act 1994; Land Act 1994 Form 21A Version I	ADDITIONAL SHEET	Sheet of
FORM ZIA VERSON I		
		State copyright reserved.
		Insert Plan Number
0		Number

100 jmm

150 jm

Guide to Completion of Forms 21Z/21/21A/21B

[21-4010]

Plan Cover Sheet - Form 21Z

The Form 21Z – Plan Cover Sheet must be used with the Survey Plan when it is lodged.

Item Requirements

Lodger details and Lodger Code:

The name, address, contact phone number, email address, reference and lodger code (if applicable) should be completed by the person/firm actually lodging the plan for registration, and contain the minimum information necessary for positive identification and contact by correspondence (email) and telephone.

1 Plan Number and Title References:

Insert the Plan Number and all of the Title References affected by the survey plan.

2 No of New Lots, No of Public Use Lots and No of Secondary Interests

Insert the number of new lots, the number of public use lots and the number of secondary interests.

3 Directive Worksheet

(Completed by the Titles Registry)

Survey Plan (Main Plan [21], Administration Sheet [21B] and Additional Sheet/s [21A])

A Survey Plan can only be completed by a cadastral surveyor registered under the *Surveyors Act* 2003, except for Items 3, 4 and 7 on the plan administration sheet (Form 21B).

Each plan and each sheet of the plan must be numbered and labelled in accordance with the requirements set out in Direction 4 of the Registrar of Titles Directions for the Preparation of Plans.

Administration Sheet Item Requirements (Form 21B)

1 Lot allocations and interest allocations:

(Completed by surveyor)

2 Original grant allocation:

(Completed by surveyor)

3 References:

(Optional – Completed if required by the relevant person/agency)

4 Lodger details:

The name, address, contact phone number, email address, reference and lodger code (if applicable) should be completed by the person/firm actually lodging the plan for registration, and contain the minimum information necessary for positive identification and contact by correspondence (email) and telephone.

5 Passed and endorsed:

(Completed by the Accredited Surveyor or ruled through if the plan is prepared by a non-accredited surveyor)

6 Building format plans certificate of encroachment/non-encroachment:

(Completed by a surveyor in accordance with Registrar of Titles Directions for the Preparation of Plans)

7 Lodgement Fees

(Completed by the Titles Registry)

8 Insert plan number:

(Completed by surveyor)

Consent of registered owners or lessees - Form 18A Registered Owners/Lessees Consent to Survey Plan

All registered owners/lessees must consent to a survey plan by way of a duly executed Form 18A – Registered Owners/Lessees Consent to Survey Plan deposited with the Survey Plan (see [21-2220]).

Refer to [18-4060] for the Guide to Completion for the Form 18A.

Please note that in Item 1 the full name, trust capacity (if applicable) and signature of each registered owner/lessee must be completed and for a corporation, the name and ACN or ARBN must be shown.

Planning Body Approval – Form 18B Planning Body Approval of Survey Plan

Where an approval to a plan of subdivision is required to be given by a planning body, the approval must be given by way of a Form 18B – Planning Body Approval of Survey Plan deposited with the Survey Plan (see [21-2130]).

Refer to [18-4080] for the Guide to Completion for the Form 18B.

Please note that Item 2 of the Form 18B must be completed by:

- stating the name of the relevant planning body and the legislative authority relevant to the approval; and
- being signed and dated by an appropriately authorised person with their authority stated.

¶[21-4020] and ¶[21-6000] deleted

Case Law

Rock v Todeschino [1983] Qd R 356

[21-7000]

In this case and in *Hutchinson v Lemon* [1983] Q Conv R 54-072, it was held that the registration of a plan indicating an easement was sufficient to grant that easement. No instrument of easement was required to effect registration of the easement.

The effect of these decisions is now negated by s. 83A of the *Land Title Act 1994*, which expressly states that the registration of a plan of easement does not create the easement or evidence a present intention to create an easement.

¶[21-7010] deleted

Fees [21-8000]

Fees payable to the Titles Registry are subject to an annual review. Refer to the Titles Fee Calculator available online or see the current: [60-8000].

- •——^{1,2}Land Title Regulation;
- 1,3Land Regulation; or

Cross References and Further Reading

[21-9000]

- Part 1 Transfer
- Part 7 Lease
- Part 9 Easement
- Part 14 General Request
- Part 18 General Consent
- Part 29 Profit a Prendre
- Part 31 Covenants
- Part 36 Carbon Abatement Interest
- Part 45 Community Title Schemes

Registrar of Titles Directions for the Preparation of Plans

Notes in text [21-9050]

- Note ¹ This part is not applicable to water allocations.
- Note ² This numbered section, paragraph or statement does not apply State Land.
- Note ³ This numbered section, paragraph or statement does not apply to freehold land.

²Part 23 – Priority Notice, Extension of Priority Notice and Withdrawal of Priority Notice

Table of Contents

General Law	-
Legislation	[23-1000
^{2, 3} Application of the Land Title Act 1994 to the Water Act 2000	
Application of the Land Title Act 1994 to the Water Act 2000	
Reference to the registrar of titles in the Land Title Act 1994 and reference to the registra	<u>r of water</u>
allocations in the Water Act 2000	
Practice	100 0000
Requirements of Priority Notice	•
When Priority Notice can be deposited	•
Operation and Effect of Priority Notice	•
Extension of Priority Notice	
Lodged Instruments that are not <i>Transaction Instruments</i>	•
Recording Priority Notice	=
Withdrawing Priority Notice	•
Removing Priority Notice	•
Cancelling Priority Notice	•
Minor Corrections	[23-2080
Forms	
General Guide to Completion of Forms	[23-4000
General Guide to Completion of <i>Priority Notice Form</i>	
Lodger Details	-
Jurisdiction	[23-4020
Title Reference/Lot on Plan Description	[23-4030
¹ Freehold Land Description	
³ Water Allocation Description	
Applicant	[23-4040
Transaction Instruments	[23-4050
Applicant Execution	[23-4070
Guide to Completion of Extension of Priority Notice Form	
Lodger Details	[23-5010
Jurisdiction	[23-5020
Title Reference/Lot on Plan Description	[23-5030
Priority Notice Number	[23-5040
Applicant Execution	[23-5070
Guide to Completion of Withdrawal of Priority Notice Form	
Lodger Details	[23-6010
Jurisdiction	[23-6020
Title Reference/Lot on Plan Description	[23-6030
Priority Notice Number	[23-6040
Applicant Execution	[23-6070
eConveyancing	[23-7000
Electronic Conveyancing and Electronic Conveyancing Document	[23-7010
Scope Restrictions	[23-7100
Prescribed Requirements	[23-7200
Attachments	[23-7300
Execution and Certification	[23-7400
Electronic Forms	[23-7600
Approved Electronic Forms	_
Electronic Form Examples	_
Electronic Form Notes for Completion – <i>Priority Notice Form</i>	
Electronic Form Notes for Completion – Extension of Priority Notice Form	
Electronic Form Notes for Completion – Withdrawal of Priority Notice Form	
-ees	=
Cross References and Further Reading	•
	[23-9050

²Part 23 – Priority Notice, Extension of Priority Notice and Withdrawal of Priority Notice

General Law [23-0000]

Part 7A of the *Land Title Act 1994* creates a procedure for deposit in the registry of a priority notice. A priority notice seeks to reserve the priority of instruments that are to be lodged that affect a lot or an interest in a lot.

The most common use of a priority notice is to reserve priority for a transfer and/or a mortgage intended to be lodged in relation to a lot over any instruments not specified in the priority notice lodged in relation to the same lot during the currency of the priority notice.

A priority notice, once entered, alerts all interested parties who perform a title search to the fact that lodgement of the instrument(s) listed in the notice is intended.

Legislation [23-1000]

^{2,3}Application of the Land Title Act 1994 to the Water Act 2000

<u>Under the provisions of the Water Act, an interest or dealing may be registered in a way mentioned in the Land Title Act, subject to some exceptions.</u>

A relevant interest or dealing may be registered in a way mentioned in the Land Title Act:

- (a) as if a reference to the freehold land register is a reference to the water allocations register; and
- (b) as if a reference to freehold land or land is a reference to a water allocation; and
- (c) as if a reference to a lot is a reference to a water allocation; and
- (d) with any other necessary changes.

Application of the Land Title Act 1994 to the Water Act 2000

Under the provisions of the Water Act, the Land Title Act applies to the registration of an interest or dealings for a water allocation on the water allocations register subject to some exceptions.

A relevant interest or dealing may be registered in a way mentioned in the Land Title Act and the Registrar of Water Allocations may exercise a power or perform an obligation of the Registrar of Titles under the Land Title Act:

- (a) as if a reference to the Registrar of Titles were a reference to the Registrar of Water Allocations; and
- (b) as if a reference to the freehold land register were a reference to the water allocations register; and
- (c) as if a reference to freehold land or land were a reference to a water allocation; and
- (d) as if a reference to a lot were a reference to a water allocation; and

(e) with any other necessary changes.

Reference to the registrar of titles in the *Land Title Act 1994* and reference to the registrar of water allocations in the *Water Act 2000*

Refer to [0-8100] and [0-8300].

Practice

Requirements of Priority Notice

[23-2000]

A priority notice must:

- be prepared using a *Priority Notice Form*;
- state the name of the person who is or will be a party to an instrument that is to be lodged and will affect the lot or an interest in the lot (the *applicant*);
- be signed by or for the *applicant*; and
- sufficiently describe:
 - the lot(s)/water allocation(s) affected by the instrument which the *applicant* is or will be a party to; and
 - each instrument to be lodged to which the notice relates (the *Transaction Instruments*) including the instrument which the *applicant* is or will be a party to; and
- state the order in which the *Transaction Instruments* are intended to be lodged.

When Priority Notice can be deposited

[23-2010]

A priority notice may only be deposited in the circumstances set out below.

- (1) In relation to freehold land.
- (2) In relation to a water allocation.
- (3) By or for an *applicant* (a person who is or will be a party to an instrument that is to be lodged that will affect the lot(s)/water allocation(s) or an interest in the lot(s)/water allocation(s)).
- (4) For *Transaction Instruments* including the instrument the *applicant* is or will be a party to.

Operation and Effect of Priority Notice

[23-2020]

A priority notice operates from the time of deposit until the earlier of:

- the time when the priority notice lapses which is:
 - the time when all the *Transaction Instruments* specified in the notice have been registered in the order stated in the notice (see *Priority Notice Form <u>Transaction Instruments Panel</u>); or*

- if an extension request has **not** been deposited: the day that is 60 days after the notice was deposited; or
- if an extension request (*Extension of Priority Notice Form*) has been deposited: the day that is 90 days after the notice was deposited; or
- the time when the priority notice is:
 - withdrawn by the *applicant* (Withdrawal of Priority Notice Form); or
 - removed on order of the Supreme Court; or
 - cancelled by the Registrar.

While current, a priority notice prevents registration of any instruments affecting the lot/water allocation or an interest in the lot/water allocation other than:

- an instrument the lodgement of which the *applicant* has consented to. The consent must be in a *Form 18 General Consent*, deposited with the instrument;
- an instrument of transfer or release of mortgage executed by a mortgagee whose interest was registered before the notice was deposited;
- an instrument lodged before the priority notice was deposited;
- a *Transaction Instrument* if it is lodged in the order stated in the priority notice (see *Priority Notice Form Transaction Instruments Panel*);
- a caveat;
- another instrument that, if registered, would not affect an interest the subject of the notice; and
- an instrument listed as a *Transaction Instrument* in an earlier priority notice if the earlier priority notice has not lapsed or been withdrawn, removed or cancelled.

Extension of Priority Notice

[23-2025]

The 60 day currency period of a priority notice can be extended by 30 days (to a currency period of 90 days) by depositing an extension request to extend the notice. Only one extension request may be deposited for a priority notice.

An extension request must:

- be prepared using an Extension of Priority Notice Form;
- be signed by or for the *applicant* for whom the priority notice was deposited; and
- be deposited while the priority notice is current.

Lodged Instruments that are not *Transaction Instruments*

[23-2030]

If an instrument is lodged ('A') and it is prevented from being registered by the earlier deposit of a priority notice, it will be requisitioned, advising that a priority notice has been deposited.

If the *Transaction Instruments* referred to in the priority notice (see Priority Notice Form *Transaction Instruments Panel*) are subsequently lodged within the currency period, the first

instrument (A) will be requisitioned for withdrawal within 14 days. If the first instrument (A) is not withdrawn within that 14 day period, it will be withdrawn by the Registrar (s. 147 of the Land Title Act 1994). In a situation where the first instrument (A) would be capable of registration after the **Transaction Instruments** referred to in the priority notice are registered, it will be withdrawn and re-entered to follow them.

The result is that competing instruments are taken to have been lodged after the *Transaction Instruments* detailed in the *Transaction Instruments Panel* whilst the notice is still current.

For example:

- (1) A Priority Notice is deposited on 20 February and details a Transfer between the registered owner (Atkins) and Brown (the Purchaser/applicant) as a *Transaction Instrument* in the Priority Notice Form *Transaction Instruments Panel*. It is allocated a dealing number as an administrative advice and recorded in the relevant register.
- (2) A Transfer between the registered owner (Atkins) and Johns (a competing instrument not listed as a *Transaction Instrument* in the *Transaction Instruments Panel* in the priority notice) is lodged on 3 March (i.e. during the 60 day currency period of the priority notice), allocated the dealing number of XXX099093, yet prevented from being registered by the priority notice.
- (3) The transfer from Atkins to Brown (the *Transaction Instrument* specified in the *Transaction Instruments Panel* in the priority notice) is lodged on 14 April (i.e. during the 60 day currency period of the priority notice) and allocated dealing number XXX768952.

In accordance with Part 7A of the Land Title Act, the transfer from Atkins to Brown (the *Transaction Instrument* specified in the *Transaction Instruments Panel* in the priority notice) must register first and the transfer between Atkins and Johns will be taken to have been lodged immediately after the Transfer from Atkins to Brown (s. 148 of the Land Title Act).

To give effect to section 148(1) of the Land Title Act the Registrar is empowered (under s. 147(1) of the Land Title Act) to withdraw the Transfer from Atkins to Johns.

However, prior to that withdrawal, the Registrar is required to notify the person who lodged the transfer of the intended withdrawal 14 days prior to the action (s. 147(2) of the Land Title Act).

After withdrawal, the withdrawn instrument will be considered so as to determine whether it would be capable of registration after the *Transaction Instruments* detailed in the *Transaction Instruments Panel* in the priority notice have registered. If it is, it will be re-entered to follow them and taken to have been lodged immediately after the lodgement of the *Transaction Instruments* detailed in the *Transaction Instruments Panel* in the priority notice. (s. 148 of the Land Title Act). In the above scenario the transfer from Atkins to Johns cannot be registered and the transfer will be rejected.

Recording Priority Notice

[23-2040]

A priority notice will be entered into the Automated Titles System (ATS) as an administrative advice.

A priority notice notation will appear on a title search from the time of its deposit with a status of 'current' for 60 days (or 90 days if an extension request has been deposited) unless all of the *Transaction Instruments* specified in the notice are lodged or the notice is withdrawn, removed or cancelled. A lapsed priority notice may appear on a title search with a status of 'current' for

up to a month following its lapsing until it is automatically removed from the title. This assists registry staff administering provisions of Part 7A of the Land Title Act.

Withdrawing Priority Notice

[23-2050]

A priority notice may be withdrawn by depositing a request to withdraw the notice.

The request must:

- be prepared using a Withdrawal of Priority Notice Form (the approved form); and
- be signed by or for the *applicant* for whom the priority notice was deposited.

Removing Priority Notice

[23-2060]

If the Supreme Court makes an order to remove a priority notice under s. 144 of the *Land Title Act 1994*, that order must be lodged in the registry with a *Form 14 – General Request* that the priority notice be removed. This Form 14 will attract normal lodgement fees. The *applicant* does not have to be notified of this order or of an application made to the Supreme Court for the order.

Cancelling Priority Notice

[23-2070]

The Registrar may cancel a priority notice if a *Form 14 – General Request* to cancel the notice is deposited outlining the basis for cancellation and the Registrar is satisfied that it is unlikely the *Transaction Instruments* listed in the *Transaction Instruments Panel* in the notice will be lodged before the notice lapses (s. 145 of the *Land Title Act 1994*). The *Form 14 – General Request* must be accompanied by a *Form 20 – Declaration* supporting the cancellation of the priority notice and any relevant documentary evidence. For information about depositing supporting documentation see ¶[60-1030]. Normal lodgement fees apply.

Before cancelling a priority notice under s. 145 of the Land Title Act, the Registrar must give written notice to the *applicant* of the Registrar's intention to cancel the priority notice at least seven days prior to cancelling the priority notice.

Notice of the Registrar's intention to cancel a priority notice required to be given under s. 145 of the *Land Title Act 1994* will be properly served if left at or sent to the address stated in the *Lodger Details Panel* for the person who deposited the notice (the lodger).

Minor Corrections [23-2080]

The Registrar may make a minor correction to a priority notice if a written request is received and the Registrar is satisfied that the correction is minor (s. 149 *Land Title Act 1994*).

The written request must be:

- in the form of a letter or e-mail addressed to the Registrar; and
- must be sent by or on behalf of the *applicant* for whom the priority notice was deposited.

Minor corrections would include incorrect spelling of names. However, changes of names, details of *Transaction Instruments* and lots/water allocations are not considered minor corrections. For example a minor correction might be the incorrect spelling of 'Jon' rather than 'John' but would not include the name 'James' rather than 'John'.

Forms

General Guide to Completion of Forms

[23-4000]

For general requirements for completion of forms see part 59 – Forms.

Lodger Details

Lodger Code

Name SMITH & HAYES

Address 10 MARY STREET BRISBANE

QLD 4000

Lodger Box 123

Phone (07) 3227 5055

Email info@smithhayes.com.au

Reference SMITH:ABC

For Office Use Only

THE BACK OF THIS FORM MUST NOT BE USED

PRIORITY NOTICE

Jurisdiction QUEENSLAND

Privacy Collection Statement

The information in this form is collected under statutory authority and used for the purpose of maintaining publicly searchable registers and indexes.

Title Reference Lot on Plan Description

16172222 LOT 2 ON RP3467

Applicant

Name JOHN THOMAS CLARE

Transaction Instruments

Order

Document TypeRELEASE OF MORTGAGEDealing No.MORTGAGE NO. 714818456

<u>Title Reference</u> 16172222

Document Type TRANSFER

Party Receiving JOHN THOMAS CLARE

<u>Title Reference</u> 16172222

Document Type MORTGAGE

Party Receiving SUNPAC FINANCE PTY LTD

Title Reference 16172222

The recording of this Priority Notice is requested.

Reference: SMITH: ABC Page 1 of 2

Priority Notice Form version 1

Applicant Execution

Executed on behalf of JOHN THOMAS CLARE

Signer Name PETER PAUL JAMES

Signer Role SOLICITOR

Signature P P James

Execution Date 10 / 10 / 2017



Reference: SMITH: ABC Page 2 of 2

Lodger Details

Lodger Code

Name **SMITH & HAYES**

Address 10 MARY STREET BRISBANE

QLD 4000

Lodger Box 123

(07) 3227 5055 Phone

Email info@smithhayes.com.au

Reference SMITH:ABC For Office Use Only

THE BACK OF THIS FORM MUST NOT BE USED

PRIORITY NOTICE

Jurisdiction **QUEENSLAND**

Privacy Collection Statement

The information in this form is collected under statutory authority and used for the purpose of maintaining publicly searchable registers and indexes.

Title Reference Lot on Plan Description

16172222 LOT 1 ON RP123456

LOT 2 ON RP123456

53215684 LOT 40 ON SP256245

LOT 41 ON SP256245

Applicant

Name ABC PTY LTD **ACN** 204745692

RHINO PTY LTD Name

ACN 104545692

Transaction Instruments

Order

Document Type RELEASE OF MORTGAGE

Dealing No. MORTGAGE NO. 714818456

Title Reference 16172222 Title Reference 53215684

Document Type TRANSFER

Party Receiving ABC PTY LTD

Capacity AS TRUSTEE **RHINO PTY LTD**

Party Receiving

Capacity AS TRUSTEE

Title Reference 16172222 Title Reference 53215684

Reference: SMITH: ABC Page 1 of 2 **Document Type** MORTGAGE

Party Receiving SUNPAC FINANCE PTY LTD

<u>Title Reference</u> 16172222 <u>Title Reference</u> 53215684

The recording of this Priority Notice is requested.

Applicant Execution

Executed on behalf of ABC PTY LTD

Signer Name PETER PAUL JAMES

Signer Role SOLICITOR

Signature P P James

Execution Date 10 / 10 / 2017

Executed on behalf of RHINO PTY LTD

Signer Name PETER PAUL JAMES

Signer Role SOLICITOR

Signature *P P James*

Execution Date 10 / 10 / 2017

Reference: SMITH: ABC

Lodger Details

Lodger Code

Name BIG CITY LAW

Address 100 QUEEN STREET

BRISBANE QLD 4000

Lodger Box 321

Phone (07) 3220 1000 Email info@bigcity.com.au

Reference DOBBY:ABC

For Office Use Only

THE BACK OF THIS FORM MUST NOT BE USED

PRIORITY NOTICE

Jurisdiction QUEENSLAND

Privacy Collection Statement

The information in this form is collected under statutory authority and used for the purpose of maintaining publicly searchable registers and indexes.

Title Reference Lot on Plan Description

11223078 LOT 1 ON SP102568

Applicant

Name BARGAIN BUYS PTY LTD

ACN 321654987

Transaction Instruments

Order

Document Type LEASE

Party Receiving BARGAIN BUYS PTY LTD

Title Reference 11223078

Part Land?

Part Description LEASE A ON SP345684 IN LOT 1 ON SP102568

The recording of this Priority Notice is requested.

Applicant Execution

Executed on behalf of BARGAIN BUYS PTY LTD

Signer Name HAROLD ARTHUR JAMES

Signer Role SOLICITOR

Signature H A James

Execution Date 10 / 10 / 2017

General Guide to Completion of Priority Notice Form

For more detailed instructions on the completion of the *Priority Notice Form* Panels and how to add or delete Fields within the Panels in Microsoft Word – refer to the *Guide to completion* – *Priority Notice Form* available from the <u>Titles Registry Forms web page</u>.

Lodger Details [23-4010]

Complete with the Lodger Details.

The combination of details must contain the minimum information necessary for positive identification and contact by mail, electronic mail and telephone.

If the <u>Lodger Code Field</u> is completed, there is no need to complete the <u>Name Field</u>, <u>Address Field</u>, <u>Lodger Box Field</u>, <u>Phone Field</u> or <u>Email Field</u>.

If the <u>Lodger Code Field</u> is not completed, the following fields should be completed:

- 1. The Name Field with the name of the lodger;
- 2. The Address Field with the postal address of the lodger;
- 3. The <u>Lodger Box Field</u> with the lodger box reference (if applicable);
- 4. The <u>Phone Field</u> with the telephone number of the lodger;
- 5. The Email Field with the email address of the lodger.

The <u>Reference Field</u> can be completed with the lodger's internal reference for the matter. This data is not required or used by the Titles Registry.

Jurisdiction [23-4020]

The Jurisdiction must always state QUEENSLAND.

Title Reference/Lot on Plan Description

[23-4030]

¹Freehold Land Description

Complete with the Title Reference(s) over which the priority notice will be deposited and insert all of the Lot on Plan Descriptions for each Title Reference. The Lot on Plan Description should always read 'Lot [no.] on [plan reference]'. Plan references must contain the appropriate prefix (e.g. 'SP' for a survey plan, 'RP' for a registered plan, 'BUP' for a building units plan, 'GTP' for a group titles plan or the relevant letters for crown plans). The area of the lot/s is not shown.

Example:

Title Reference	Lot on Plan Description
11223078	Lot 27 on RP204939
52223988	Lot 1 on SP123456 Lot 2 on SP123456

³Water Allocation Description

Complete with the Title Reference(s) over which the priority notice will be deposited and insert the relevant description for each Water Allocation. A water allocation should be identified as 'Water Allocation', 'Allocation' or 'WA'. All plans referring to water allocations are

administrative plans. Administrative plan is abbreviated to AP as the prefix of the plan identifier.

Example:

Title Reference Lot on Plan Description
46012345 WA 27 ON AP7900

Applicant [23-4040]

For an individual – insert the full legal name of the individual in the Name Field. The <u>ACN</u> Field and ARBN Field can be left blank or deleted.

For an organisation – insert the legal name of the organisation in the <u>Name Field</u>. For a company or entity registered under the *Corporations Act 2001* (Cth) the legal name is the name that is shown on an ASIC search in the Current Organisation Details:

Current Company Extract

ASIC Company Pty Ltd ACN 000 000 123

Organisation Details		Document Number
Current Organisation Details		
Name: ACN: ABN: Registered in: Registration date: Next review date: Name start date: Previous state number:	ASIC Company Pty Ltd 000 000 123 11 000 000 123 Victoria 01/01/2011 01/01/2011 01/01/2011 BN0000123	000 000 123
Status: Company type: Class: Subclass:	Registered Australian proprietary company Limited by shares Proprietary company	

If the organisation has an ACN or ARBN this must be inserted in either the <u>ACN Field</u> or <u>ARBN Field</u> as applicable. If an <u>ACN Field</u> or <u>ARBN Field</u> is not required it can be left blank or deleted.

Transaction Instruments

[23-4050]

List the *Transaction Instruments* that will be lodged in the order in which they will be lodged.

For detailed instructions and requirements refer to the *Guide to completion – Priority Notice Form* available from the Titles Registry Forms web page.

Where a Party Receiving will be recorded on the transaction instrument to be lodged in a capacity other than their personal capacity (e.g. as Trustee) the relevant capacity must be inserted in the <u>Capacity Field</u> for the Party Receiving (see Example 1A).

Applicant Execution [23-4070]

The form must be executed by the *applicant*(s) or a legal practitioner on behalf of the *applicant*(s). Refer to the *Guide to completion – Priority Notice Form* available from the <u>Titles</u> Registry Forms web page for execution examples.

For a company *applicant* executing the Priority Notice, the ACN or ARBN does not need to be included in the company name in the <u>Applicant Execution Panel</u> if it has been included in the <u>Applicant Panel</u>.

Lodger Details

Lodger Code

Name SMITH & HAYES

Address 10 MARY STREET BRISBANE

QLD 4000

Lodger Box 123

Phone (07) 3227 5055

Email info@smithhayes.com.au

Reference SMITH:ABC

For Office Use Only

THE BACK OF THIS FORM MUST NOT BE USED

EXTENSION OF PRIORITY NOTICE

Jurisdiction QUEENSLAND

Privacy Collection Statement

The information in this form is collected under statutory authority and used for the purpose of maintaining publicly searchable registers and indexes.

Title Reference Lot on Plan Description

16172222 LOT 2 ON RP3467

Priority Notice Number 712345678

The extension of this Priority Notice is requested.

Applicant Execution

Executed on behalf of JOHN THOMAS CLARE

Signer Name PETER PAUL JAMES

Signer Role SOLICITOR

Signature P P James

Execution Date 10 / 10 / 2017

Reference: SMITH: ABC Page 1 of 1

Guide to Completion of Extension of Priority Notice Form

Lodger Details [23-5010]

Complete with the Lodger Details.

Jurisdiction [23-5020]

The Jurisdiction must always state QUEENSLAND.

Title Reference/Lot on Plan Description

[23-5030]

Complete with the Title Reference(s) over which the priority notice was deposited and insert all of the Lot on Plan Descriptions or Water Allocation description for each Title Reference.

Priority Notice Number

[23-5040]

Insert the dealing number of the Priority Notice to be extended.

Applicant Execution

[23-5070]

The form must be executed by the applicant(s) or a legal practitioner on behalf of the applicant(s).

Lodger Details

Lodger Code

Name SMITH & HAYES

Address 10 MARY STREET BRISBANE

QLD 4000

Lodger Box 123

Phone (07) 3227 5055

Email info@smithhayes.com.au

Reference SMITH:ABC

For Office Use Only

THE BACK OF THIS FORM MUST NOT BE USED

WITHDRAWAL OF PRIORITY NOTICE

Jurisdiction QUEENSLAND

Privacy Collection Statement

The information in this form is collected under statutory authority and used for the purpose of maintaining publicly searchable registers and indexes.

Title Reference Lot on Plan Description

16172222 LOT 2 ON RP3467

Priority Notice Number 712345678

The withdrawal of this Priority Notice is requested.

Applicant Execution

Executed on behalf of JOHN THOMAS CLARE

Signer Name PETER PAUL JAMES

Signer Role SOLICITOR

Signature P P James

Execution Date 10 / 10 / 2017

Reference: SMITH: ABC Page 1 of 1

Guide to Completion of Withdrawal of Priority Notice Form

Lodger Details [23-6010]

Complete with the Lodger Details.

Jurisdiction [23-6020]

The Jurisdiction must always state QUEENSLAND.

Title Reference/Lot on Plan Description

[23-6030]

Complete with the Title Reference(s) over which the priority notice was deposited and insert all of the Lot on Plan Descriptions or Water Allocation description for each Title Reference.

Priority Notice Number

[23-6040]

Insert the dealing number of the Priority Notice to be withdrawn.

Applicant Execution [23-6070]

The form must be executed by the applicant(s) or a legal practitioner on behalf of the applicant(s).

eConveyancing

[23-7000]

Electronic Conveyancing and Electronic Conveyancing Document [23-7010]

Electronic Conveyancing (or eConveyancing) is the term used to refer to the electronic preparation, lodgement, processing and registration of instruments and other documents (Electronic Conveyancing Documents) for the purposes of the *Land Title Act 1994*, *Land Act 1994* and other titling legislation. It is an alternative to the traditional 'paper based' conveyancing system which involves the manual completion, execution and lodgement of paper forms either at a Titles Registry lodgement office, by post or through eLodgement.

An Electronic Conveyancing Document is a document under the Electronic Conveyancing National Law (Queensland) (the ECNL) that is lodged electronically through an Electronic Lodgment Network (see s. 14B of the *Land Title Act 1994* and s. 7 of the ECNL).

For more information, refer to Part 62 – eConveyancing.

The terms Electronic Conveyancing and eConveyancing are used interchangeably in this Part and throughout the Land Title Practice Manual.

Scope Restrictions

[23-7100]

Refer to the <u>Titles Registry Electronic Conveyancing web page</u> for the list of transactions currently available through eConveyancing.

Prescribed Requirements

[23-7200]

Under the Participation Rules (Queensland) a Prescribed Requirement is a published requirement of the Registrar that Subscribers to an Electronic Lodgment Network are required to comply with.

There are not currently any prescribed requirements for a Priority Notice Form (electronic), Extension of Priority Notice Form (electronic) or Withdrawal of Priority Notice Form (electronic).

Attachments [23-7300]

Currently there is no requirement or provision for any document or evidence to be included as an attachment with a Priority Notice Form (electronic), Extension of Priority Notice Form (electronic) or Withdrawal of Priority Notice Form (electronic).

Execution and Certification

[23-7400]

The requirements for digitally signing and making certifications for an Electronic Conveyancing Document are contained in the Participation Rules (Queensland).

Electronic Forms [23-7600]

Approved Electronic Forms

[23-7610]

A Priority Notice Form, Extension of Priority Notice Form or Withdrawal of Priority Notice Form that is an Electronic Conveyancing Document (an eConveyancing Priority Notice form) must be lodged through an Electronic Lodgment Network and be in the form approved by the Registrar under the Electronic Conveyancing National Law (Queensland). The eConveyancing Priority Notice form must be digitally signed by or for each *applicant* as required by the approved form and Participation Rules.

Representations of the electronic forms approved by the Registrar under s. 7 of the Electronic Conveyancing National Law (Queensland) are shown below.

Approved Electronic Form – Priority Notice Form	Drievity Notice Farm (electronic) yersion 1
Lodger Details	Priority Notice Form (electronic) version 1
Lodger Code	
Name	
Address	
Lodger Pey	
Lodger Box Phone	
Email	
Reference	
PRIORIT	Y NOTICE
Jurisdiction QUEENSLAND	
Privacy Collection Statement	
The information in this form is collected under statutory	authority and used for the purpose of
maintaining publicly searchable registers and indexes.	
Title Reference Lot on Plan Description	
Applicant	
Name	
ACN/ARBN	
Transaction Instruments	
Order	
1 Document Type	
Dealing No.	
Party Receiving Title Reference	
Part Land?	
Land Description	
Part Description	
2 Document Type	
Dealing No.	
Party Receiving	
Title Reference	
Part Land?	
Land Description	
Part Description	
The recording of this Priority Notice is requested.	
I certify that:	
Signed by:	
For On behalf of	
Dated:	

Approved Electronic Form – Extension of Priority Notice Form Extension of Priority Notice Form (electronic) version 1 **Lodger Details** Lodger Code Name Address Lodger Box Phone Email Reference **EXTENSION OF PRIORITY NOTICE Jurisdiction QUEENSLAND Privacy Collection Statement** The information in this form is collected under statutory authority and used for the purpose of maintaining publicly searchable registers and indexes. Title Reference **Lot on Plan Description Priority Notice Number** The extension of this Priority Notice is requested. I certify that: Signed by:

Reference:

For

On behalf of Dated:

Approved Electronic Form – Withdrawal of Priority Notice Form Withdrawal of Priority Notice Form (electronic) version 1 **Lodger Details** Lodger Code Name Address Lodger Box Phone **Email** Reference WITHDRAWAL OF PRIORITY NOTICE **Jurisdiction QUEENSLAND Privacy Collection Statement** The information in this form is collected under statutory authority and used for the purpose of maintaining publicly searchable registers and indexes. Title Reference **Lot on Plan Description Priority Notice Number** The withdrawal of this Priority Notice is requested. I certify that: Signed by: For On behalf of

Dated:

Electronic Form Examples

[23-7620]

Updated: <u>31 May21 June</u> 2021 23 – 23

Lodger Details

Lodger Code

Name SMITH & HAYES

Address 10 MARY STREET BRISBANE

QLD 4000

Lodger Box Phone

Email

Reference

ABC: 123

871234567

PX PNN

07/01/2021 09:01:13

PRIORITY NOTICE

Jurisdiction QUEENSLAND

Privacy Collection Statement

The information in this form is collected under statutory authority and used for the purpose of maintaining publicly searchable registers and indexes.

Title Reference Lot on Plan Description

16172222 **LOT 2 ON RP3467**

Applicant

Name JOHN THOMAS CLARE

Transaction Instruments

Order

1 **Document Type** Release of Mortgage

Dealing No. 714818456 Title Reference 16172222 Ν

Part Land?

Document Type Transfer

JOHN THOMAS CLARE AS TRUSTEE Party Receiving

Title Reference 16172222

Part Land? N

Document Type Mortgage

SUNPAC FINANCE PTY LTD Party Receiving

16172222 Title Reference

Part Land? Ν

The recording of this Priority Notice is requested.

I certify that:

- 1. The Certifier has retained the evidence supporting this Registry Instrument or Document.
- 2. The Certifier has taken reasonable steps to ensure that this Registry Instrument or Document is correct and compliant with relevant legislation and any Prescribed Requirement.

Signed by:

Peter Paul James

For SMITH & HAYES

On behalf of JOHN THOMAS CLARE

Dated: 07/01/2021

Electronic Form Notes for Completion – *Priority Notice Form*

[23-7700]

Refer to the table below for notes for the completion of a Priority Notice Form (electronic).

Panel	Notes		
Transaction Instruments	Party Receiving as Trustee Where a Party Receiving will be recorded on the transaction instrument to be lodged as a Trustee, the Trustee capacity must be selected for the relevant Party Receiving. Example: Transaction Instruments Order		
	1	Document Type Party Receiving Title Reference Part Land?	Transfer JOHN THOMAS CLARE AS TRUSTEE 16172222 N

Updated: <u>31 May21 June</u> 2021 23 – 25

Electronic Form Example 2 – Extension of Priority Notice Form

Extension of Priority Notice Form (electronic) version 1

Lodger Details

Lodger Code

Name SMITH & HAYES

Address 10 MARY STREET BRISBANE

QLD 4000

Lodger Box Phone Email

Reference ABC: 123

871235567

SY PNE

28/01/2021 10:01:13

EXTENSION OF PRIORITY NOTICE

Jurisdiction QUEENSLAND

Privacy Collection Statement

The information in this form is collected under statutory authority and used for the purpose of maintaining publicly searchable registers and indexes.

Title Reference Lot on Plan Description

16172222 LOT 2 ON RP3467

Priority Notice Number 871234567

The extension of this Priority Notice is requested.

I certify that:

- 1. The Certifier has retained the evidence supporting this Registry Instrument or Document.
- 2. The Certifier has taken reasonable steps to ensure that this Registry Instrument or Document is correct and compliant with relevant legislation and any Prescribed Requirement.

Signed by:

Peter Paul James

For SMITH & HAYES

On behalf of JOHN THOMAS CLARE

Dated: 28/01/2021

Electronic Form Notes for Completion – *Extension of Priority Notice Form* Nil.

[23-7710]

Electronic Form Example 3 - Withdrawal of Priority Notice Form

Withdrawal of Priority Notice Form (electronic) version 1

Lodger Details

Lodger Code

Name SMITH & HAYES

Address 10 MARY STREET BRISBANE

QLD 4000

Lodger Box Phone Email

Reference ABC: 123

871236567

PX PNW

02/02/2021 11:01:13

WITHDRAWAL OF PRIORITY NOTICE

Jurisdiction QUEENSLAND

Privacy Collection Statement

The information in this form is collected under statutory authority and used for the purpose of maintaining publicly searchable registers and indexes.

Title Reference Lot on Plan Description

16172222 LOT 2 ON RP3467

Priority Notice Number 871234567

The withdrawal of this Priority Notice is requested.

I certify that:

- 1. The Certifier has retained the evidence supporting this Registry Instrument or Document.
- 2. The Certifier has taken reasonable steps to ensure that this Registry Instrument or Document is correct and compliant with relevant legislation and any Prescribed Requirement.

Signed by:

Peter Paul James

For SMITH & HAYES

On behalf of JOHN THOMAS CLARE

Dated: 02/02/2021

Reference: ABC: 123 Page 1 of 1

Electronic Form Notes for Completion - Withdrawal of Priority Notice Form

[23-7720]

Nil.

Fees [23-8000]

Fees payable to the Titles Registry are subject to an annual review. Refer to the online Titles Fee Calculator available online or see the current: [60-8000].

- Land Title Regulation; and
- Water Regulation.

Cross References and Further Reading

[23-9000]

- Part 1 Transfer
- Part 2 Mortgage (National Mortgage Form)
- Part 3 Release of Mortgage
- Part 4 Request to Record Death
- Part 5, 5A, 6 Transmission Applications
- Part 7 Lease
- Part 8 Surrender of Lease
- Part 9 Easement
- Part 10 Surrender of Easement
- Part 14 General Request
- Part 18 General Consent
- Part 49 Water Allocations
- Part 50 Corporations and Companies
- Part 51 Trusts
- Part 62 eConveyancing

Notes in text [23-9050]

- Note¹ This numbered section, paragraph or statement does not apply to water allocations.
- Note² This part does not apply to State land.
- Note³ This numbered section, paragraph or statement does not apply to freehold land.

Part 24 – Property Information (Transfer) and Property Information (Transmission Application)

Table of Contents

General Law	[24-0000]
Legislation	[24-1000]
^{2, 3} Application of the Land Title Act 1994 to the Water Act 2000	
Reference to the registrar of titles in the Land Title Act 1994 and Land Act 1994 and reference to	
the registrar of water allocations in the Water Act 2000	
1,3Reference to the Chief Executive in the Land Act 1994	
Practice	
Lodgement	
Supply of Correct or Additional Information	[24-2030]
Forms	
General Guide to Completion of Forms	
Guide to Completion of Form 24	[24-4010]
General Notes	
Part A – Page 1	
Item 1	
Item 2	
Execution (Electronic Form)	[24-4035]
Part B – Page 2	
Item 3	
Item 4	
Item 5	
Item 6	
Guide to Completion of Form 24A	[24-4080]
General Notes	
Item 1	
Item 2	
Item 3	
Contact Details for Further Information	
eConveyancing	
Electronic Conveyancing and Electronic Conveyancing Document	
Scope Restrictions	
Prescribed Requirements – Form 24 (electronic)	[24-5200]
Summary of the requirements for the completion of a Form 24 (electronic) and Form 25 (electronic) for a <i>foreign person</i> in eConveyancing	
Attachments – Form 24 (electronic)	[24-5300]
Execution and Certification	[24-5400]
Electronic Form	[24-5600]
Approved Electronic Form	[24-5610]
Electronic Form Example	
Electronic Form Notes for Completion	
Cross References and Further Reading	
Notes in text	[24-9050]

Part 24 – Property Information (Transfer) and Property Information (Transmission Application)

General Law [24-0000]

Form 24 – Property Information (Transfer) and Form 24A Property Information (Transmission Application) are common forms deposited with the Titles Registry to collect information on behalf of government agencies other than the Titles Registry.

The information is required by the following agencies and for the purposes stated:

- Office of State Revenue (Queensland Treasury) to assist with statutory obligations for the administration and collection of land tax and duty on land
- <u>Electrical Safety Office</u> to monitor compliance with legislative requirements relating to electrical safety switches
- <u>Queensland Fire and Emergency Services</u> to monitor compliance with legislative requirements relating to smoke alarms
- <u>State Valuation Service</u> (Department of Resources) to update information held on the valuation and sales database
- <u>Land Administration & Acquisition</u> to update information in the Land Tenure Ledger
- <u>Water Catchment Services</u> (Department of Regional Development, Manufacturing and Water) to assist with the maintenance of the water management system
- Local governments to assist with the updating of local government rates records and water.
- Water distributor-retailers to assist with the maintenance of records relating to supply of retail water.

Legislation [24-1000]

^{2,3}Application of the Land Title Act 1994 to the Water Act 2000

Under the provisions of the Water Act, an interest or dealing may be registered in a way mentioned in the Land Title Act, subject to some exceptions.

A relevant interest or dealing may be registered in a way mentioned in the Land Title Act:

- (a) as if a reference to the freehold land register is a reference to the water allocations register; and
- (b) as if a reference to freehold land or land is a reference to a water allocation; and
- (c) as if a reference to a lot is a reference to a water allocation; and
- (d) with any other necessary changes.

Updated: 31 May21 June 2021 24–1

^{2, 3}Application of the *Land Title Act 1994* to the *Water Act 2000*

Under the provisions of the Water Act, the Land Title Act applies to the registration of an interest or dealings for a water allocation on the water allocations register subject to some exceptions.

A relevant interest or dealing may be registered in a way mentioned in the Land Title Act and the Registrar of Water Allocations may exercise a power or perform an obligation of the Registrar of Titles under the Land Title Act:

- (a) as if a reference to the Registrar of Titles were a reference to the Registrar of Water Allocations; and
- (b) as if a reference to the freehold land register were a reference to the water allocations register; and
- (c) as if a reference to freehold land or land were a reference to a water allocation; and
- (d) as if a reference to a lot were a reference to a water allocation; and
- (e) with any other necessary changes.

1,3 Reference to the Chief Executive in the Land Act 1994

The functions of the Chief Executive under the Land Act relating to the keeping of registers are carried out by the Registrar of Titles under delegation given under s. 393 of that Act.

Reference to the registrar of titles in the Land Title Act 1994 and Land Act 1994 and reference to the registrar of water allocations in the Water Act 2000

Refer to [0-8100] and [0-8200] and [0-8300].

Practice

[24-2000] deleted

Lodgement [24-2010]

The Guides to Completion of the Form 24 or the Form 24A are not to be deposited in the Titles Registry with the respective form.

Images of the Form 24 are not available to the public, and the information contained in these forms is not available from the Titles Registry.

Form 24 must accompany the Form 1 – Transfer while the Form 24A must accompany the Form 6 – Transmission Application for Registration as Devisee/Legatee of:

- land where the registered proprietor is responsible for the payment of local government rates and charges (namely the fee simple, a State lease or licence, or a lease under *South Bank Corporation Act 1989*); or
- a water allocation.

^{1,3}However, a Form 24 is not required to be deposited with a transfer pursuant to s. 327 of the *Land Act 1994* (an absolute surrender to the State) or a transfer that temporarily surrenders land to the State to allow action under s. 358 of the Land Act.

²A Form 1 – Transfer with an intermediate party will necessitate a Form 24 for each contract, to supply details of the intermediaries. Only the current owner and new registered owner details are to be contained on the Form 1.

^{1,3}Version 2 of Forms 1 or 6 will be accepted with a Form 100 – Common Form, provided both were executed before 31 December 1995. A transfer, record of death or transmission by death of the fee simple that were executed between 1 May 1992 and 24 April 1994 must also be deposited with a Form 100. A Form 100 is processed as if it were a Form 24.

[24-2020] deleted

Supply of Correct or Additional Information

[24-2030]

State Valuation Service staff of the department examine details on the Form 24 and Form 24A when received from the Automated Titles System. If information is subsequently found to be deficient when examined, the Valuer-General or delegate may issue a notice to fix the defect to obtain the necessary information to complete the form (s. 246 of the *Land Valuation Act 2010*).

The lodger of the Form 24/Form 24A or the registered owner or holder may provide correct or additional information relevant to the form to either the Titles Registry or State Valuation Service.

The following procedures will apply for notification of correct or additional information:

- (A) If the notification is from a lawyer it may be either by
 - a statutory declaration signed by a lawyer; or
 - a letter on the firm's letterhead signed by a lawyer.
- (B) If the notification is from a private individual it must be by way of a statutory declaration.
 - In either case a new Form 24/Form 24A may be also deposited but is not mandatory.
 - Following formal notification of correct or additional information
 - The original data in the Automated Titles System is updated by regional State Valuation Service or Titles Registry staff depending on where the notification was received.
 - A copy of the originally deposited Form 24/Form 24A together with the notification and any supporting documentation are scanned in to the registry imaging system.
 - An Update Report will be produced by the Automated Titles System and be supplied with the next data distribution to relevant agencies.

Forms

General Guide to Completion of Forms

[24-4000]

For general requirements for completion of forms see part 59 – Forms.

Updated: 31 May21 June 2021 24-4

QUEENSLAND TITLES REGISTRY

PROPERTY INFORMATION (TRANSFER)

FORM 24 Version 8

(This form must accompany Titles Registry Form 1 - Transfer when lodged in the Land Registry)

Foreign Ownership of Land Register Act 1988, Duties Act 2001, Land Valuation Act 2010, Land Tax Act 2010, Local Government Act 2009, Water Act 2000, Electrical Safety Act 2002, Fire and Emergency Services Act 1990 and South-East Queensland Water (Distribution and Retail Restructuring) Act 2009, Taxation Administration Act 2001

PART A - Transferee to complete

Title reference [14365032]

Page 1 of 2

Electronic version – for completion before printing one-sided only.

Where insufficient space in an item, use Form 20 (Enlarged Panel).

Official use only

Mark appropriate [] with 'X'

Refer to guide for completion for further information and details about the purpose of the collection of information.

1. Transferee

(a) Given names & surname or Company & ACN/ABNANN MAREE FRASERJOHN ANDREW FRASER (b) Date of birth (c) Residential or business address (dd/mm/yyyy) after possession

23/5/1965 6 HOWSON ST, MT GRAVATT 4122 15/6/1962 6 HOWSON ST, MT GRAVATT 4122

- (d) Contact details after possession
 - (i) Phone number 07 3222 5151
 - (ii) Postal address As above [] <u>OR</u> complete address below PO BOX 359, BULIMBA QLD 4121
 - (iii) Email address -thefrasers@myisp.com.au
- (e) Name of trust N/A [X] or complete -
- (f) Is transferee a foreign person / corporation? N/A [] NO [X] YES [] ➤ Attach completed Form 25 (Foreign Ownership Information)

Note: The definition of a foreign person or corporation is defined in the Foreign Ownership of Land Register Act 1988. Refer to guide for completion for more information.

(N/A if only for a Water Allocation)

(g) Does transferee ordinarily reside in Australia?

N/A [] NO [] YES [X]

(N/A if only for a Water Allocation)

2. Transaction

- (a) Date of possession (dd/mm/yyyy) 30/11/2011
- The date of possession is the actual date the transferee has legal control or ownership of the property. Usually, this is the date of settlement, or the date as agreed to by both parties.
- (b) Date of settlement (dd/mm/yyyy) 30/11/2011
- The date of settlement must be completed even where it is the same as the date of possession.

This form is comprised of two Parts -

- Part A Transferee to complete
- Part B Transferor to complete

BOTH parts must be submitted with the Form 1 Transfer.

Information from this form is collected and used under the authority of legislation stated at the top of this form. It is provided to Qld Government departments, local authorities and water distribution entities. Some information may be included in publicly searchable records maintained by those agencies. Information from the Valuation & Sales database may be provided to data brokers who may sell it as part of an information package.

PROPERTY INFORMATION (TRANSFER)

FORM 24 Version 8

Page 2 of 2

(This form must accompany **Titles Registry Form 1 – Transfer** when lodged in the Titles Registry)

(This form must accompany	ilics Registry Form 1 – Transier	which loaged in the Thies registry
PART B - Transferor to complete	Title	reference [14365032]

Electronic version – for completion before printing one-sided
Where insufficient space in an item, use Form 20 (Enlarged Panel

Mark appropriate [] with 'X

Refer to guide for completion for further information and details about the purpose of the collection of information.

		details about the purpose of the concention of information
3.	Transferor's residential or business address after settlement 357 VICTORIA RD, WYNNUM QLD 4170	
(a) Cas Ver Ass	sh \$460,000.00 Cash ndor terms \$ Venc sumption of liabilities \$ Assu	Water allocation - N/A [X] OR complete below some statement of the state
5 . (a)	Property details Land / Water allocation description (b) Property address (leave	blank for water allocations)
Lot 16	Plan type & no. Street no. Street name RP888123 15 JOHNSON RD	Suburb/Town/Locality Postcode CLEVELAND 4163
Pla Live Cro Exis Mos Wa	nt & machinery [] Vacant land [] estock [] Dwelling [X] ops [] Multi-unit [] sting right [] Flats vable chattels [] Guest house / Private hotel [] ter licence [] Farming [] erim water allocation [] Industrial [] orimer: [] Commercial [] other: [] Safety switch (i) Is an electrical safety switch installed? (ii) Has transferee been informed in writing about its existence?	water allocation - N/A [X] OR complete below (i) Is water allocation unsupplemented? NO [] YES [] ➤ complete (ii) below (ii) Reference number of the water allocation dealing certificate - unsupplemented N/A [] NO [] YES [X] N/A [] NO [] YES [X] N/A [] NO [] YES [X] N/A [] NO [] YES [X]
(a) (b) (c)	Transaction information Is there an agreement in writing for the transfer of dutiable propert If Yes, provide the date of the written agreement (dd/mm/yyyy) - Were any transferees related to or associated with any transferors at the date of the dutiable transaction? If Yes above, state the degree of relationship / association and su	1/10/2007 (leave blank if No above) NO [X] YES [] ➤ If Yes, complete (d) below pply evidence of value to Office of State Revenue -
(e) (f)	Is the consideration less than the unencumbered value of the property included in this transaction? Is this transaction part of an arrangement that includes other dutiable transactions?	NO [X] YES [] ➤ See guide for completion NO [X] YES [] ➤ See guide for completion
(g) (h) (i)	Is GST payable on this transaction? See guide for completion If GST is payable, is the transaction under the margin scheme? Is any transferor a non-Australian entity?	NO [] YES [X] ➤ If Yes, complete (h) below NO [] YES [X] NO [X] YES [] ➤ See guide for completion

Guide to Completion of Form 24

[24-4010]

This Guide for Completion is *not* part of the Form 24 and must *not* accompany the Form 24 and Form 1 – Transfer when lodged in the Titles Registry.

The information on the Form 24 is required for the Office of State Revenue and to monitor compliance with legislative requirements relating to electrical safety switches (Department of Employment and Industrial Relations) and smoke alarms (Department of Community Safety); and to update information held on the valuation and sales database and water management systems (Department of Natural Resources, Mines and Energy), and local authority rate records. Each agency is provided only with information relevant to their area of responsibility.

General Notes

- Two versions of this form are available
 - The electronic version has embedded fields and may be completed in Microsoft Word or Adobe Acrobat before printing (Word version if an embedded field expands, enter a space in it to reduce its width).
 - The printed version has visible broken lines. It must be printed and then completed by hand.
- Form 24 must accompany Titles Registry Form 1 Transfer of either freehold (fee simple), State lease or licence, water allocation or lease under *South Bank Corporation Act 1989*.
- The transferee is responsible for the completion of items 1 and 2.
- The transferor is responsible for the completion of items 3 to 6.
- For YES, NO or N/A (NOT APPLICABLE) answers, mark appropriate [] with an 'X'.
- Insert information in the areas provided.
- If insufficient space for any item, complete and attach a Titles Registry Form 20 Enlarged Panel.
 - In the relevant item of the Form 24, insert the words 'See Enlarged Panel' only.
 - A Form 20 may contain more than one item.
 - The Form 20 must refer to the same title reference mentioned in the Form 24, show consecutive page numbering in the top right hand corner and repeat the relevant item number and heading from the Form 24.
- Contact details for each agency are listed at [24-4120].

Part A - Page 1

Title Reference – Must be completed.

• Insert the title reference mentioned in the Form 1 – Transfer (if more than one, use the first title reference only).

• The title reference inserted in Part A must be the same title reference as inserted in Part B.

Item 1 [24-4020]

Transferee

- Items 1(a), (b) and (c) have separate rows for each transferee (maximum four).
- If insufficient space complete and attach a Titles Registry Form 20 Enlarged Panel.
- (a) Given Names and Surname or Company and ACN/ABN Must be completed
 - Complete full name of each transferee in upper case as shown on the transfer.
 - For a natural person, insert name in the format [GIVEN NAMES] [SURNAME].
 - For a company, insert company name and ACN or ABN in the format [COMPANY NAME] [ACN or ABN].
- (b) **Date of Birth** Must be completed where the transferee is a natural person
 - Date of birth is used only for Office of State Revenue purposes.
 - Complete date of birth in the format [dd/mm/yyyy] beside the corresponding name of each natural person.
 - Where the transferee is other than a natural person (e.g. trustee) leave field blank.
- (c) Residential or Business Address after possession Must be completed
 - On the line beside each transferee complete the residential or business address after possession.
 - Where the address is the same as the transferee on the line above, insert 'AS ABOVE' on the relevant line.
 - For a natural person, complete the residential address where the transferee will reside after possession.
 - For a company, complete the registered business address where business will be conducted after possession. Do not use an agent's address (e.g. not an accountant's or solicitor's details) or post office box.
- (d) Contact details after possession Must be completed
 - (i) Phone number
 - Insert the transferee's or authorised representative's contact telephone number or mobile telephone number after possession to allow ready contact for correction of information on the form or to obtain further details.

(ii) Postal Address

- Complete a postal address after possession to enable authorised notices to be forwarded to the transferee (e.g. rates notice, valuation notice or land tax assessment).
- If the postal address is the same as the residential or the business address mark, As above [].

(iii) Email Address-Optional

- Insert an email address that will be used for the service of notices under the *Land Valuation Act 2010*. The Office of State Revenue and Local Governments may also use the email address for the service of notices.
- (e) Name of Trust Must be completed for transfers where the transferee is a trustee
 - Where transferee acts as a trustee, insert the name of the trust as shown on the instrument of trust.
 - If not applicable, mark N/A [].
- (f) Is transferee a foreign person/corporation? Not applicable to a water allocation
 - If the Transfer <u>only</u> relates to a water allocation, mark N/A [].
 - If the Transfer includes the transfer of freehold land, State leasehold land or a lease of freehold land/sub-lease of State leasehold land with a term (including any available options) that exceeds 25 years, mark **YES** [] or **NO** [] as indicated below.
 - Mark **NO** [] if a transferee is <u>not</u> a foreign person (foreign individual, foreign corporation or trustee of a foreign trust) as defined in the *Foreign Ownership of Land Register Act 1988* and *Duties Act 2001* (see definition below).
 - Mark **YES** [] if a transferee is a foreign person (foreign individual, foreign corporation or trustee of a foreign trust) as defined in the *Foreign Ownership of Land Register Act 1988* and *Duties Act 2001* (see definition below).
 - o If **YES** [] is marked, a Form 25 is required to be completed and attached to the Form 24 when submitted to the Titles Registry.

Definition of Foreign Person and Foreign Corporation

Foreign person is defined in the *Duties Act 2001* as:

1. a foreign individual (s. 234 Duties Act)

A **foreign individual** is an individual other than an Australian citizen or permanent resident (s. 235 Duties Act).

2. a foreign corporation (s. 234 Duties Act)

A foreign corporation is:

- · a corporation incorporated outside Australia;
- a corporation in which (taking their interests together) foreign persons or related persons of foreign persons:
 - are in a position to control at least 50% of the voting power in the corporation; or

- are in a position to control at least 50% of the potential voting power in the corporation; or
- have an interest in at least 50% of the issued shares in the corporation (s. 236 Duties Act).
- 3. the trustee of a foreign trust (s. 234 Duties Act)

A **foreign trust** is a trust where at least 50% of the interests in the trust are:

- · a trust interest of a foreign individual; or
- a trust interest of a foreign corporation; or
- · a trust interest of a trustee of a foreign trust; or
- a trust interest held by a related person of a foreign individual, foreign corporation or a trustee of a foreign trust (s. 237 Duties Act).

Further information about some of the definitions above is available in Public Rulings made by the Commissioner of State Revenue which can be accessed from the Resources page on the Queensland Treasury website (https://www.treasury.gld.gov.au/resources).

See s. 238 of the *Duties Act 2001* regarding **related persons**.

For more information contact the Titles Registry.

- (g) **Does transferee ordinarily reside in Australia?** Not applicable to a water allocation
 - Under the *Land Tax Act 2010*, a person does not ordinarily reside in Australia if that person has been absent for six months during a year or was absent from Australia as at the last 30 June.
 - If not applicable, mark N/A [].

For more information contact the Office of State Revenue.

Item 2 [24-4030]

Transaction

- (a) **Date of possession** Must be completed for *every* transfer
 - This includes a transfer where:
 - the transferee already resides in the premises; or
 - where there is no written contract of sale (e.g. a transfer pursuant to gift or natural love and affection; transfer pursuant to an agreement or a Court Order); or
 - the transferee does not physically move on to the property on that date (e.g. transfer of property in a time share scheme, where the transferee is letting the property to another party or where the premises are left vacant).
 - The date of possession is the actual date the transferee has legal control or ownership of the property. Usually, this is the date of settlement, or the date as agreed to by both parties. That is, the date when the transferee is legally entitled to possession not the date when physical occupation of the property is to commence.

For more information contact the Office of State Revenue.

(b) **Date of settlement** – Must be completed for *every* transfer

• The *date of settlement* **must** be completed even where it is the same as the *date of possession*.

For more information relating to land contact the State Valuation Service.

For more information relating to a water allocation contact Water Catchment Services.

[24-4035] deleted

Part B - Page 2

Title Reference – Must be completed

The title reference inserted in Part B must be the same title reference as inserted in Part A.

Item 3 [24-4040]

Transferor's residential or business address after settlement

Item 3 – Transferor's residential or business address after settlement – Must be completed

- For a natural person, complete the anticipated residential address (street address not post office box) where the transferor will reside after settlement.
- Where the transferor does not intend to have a permanent residential address after settlement; or does not yet know their new residential address, item 3 must be completed to reflect the circumstance e.g. 'no permanent residential address' or 'new address not known'. In these circumstances, and where a transferor has a post office box, the details of this also must be completed in addition to the above statement.
- For a company, complete the registered business address where business will be conducted after settlement. Do not use an agent's address (e.g. **not** an accountant's or solicitor's details) or post office box.

Item 4 [24-4050]

Details of Sale Price (Sale price must include GST if applicable)

(a) Property excluding water allocation

- Complete the details of the sales price in the field/s provided.
- 'Details of sale price' refers to the actual terms of the transfer of the property, ie what was given for the property mentioned in the transfer or what actions or events had to be carried out. Goods and Services Tax (GST) must be included as part of the sales price if applicable. Do not separate the GST component of the sale price (if any).
- The field 'Cash' refers to **any exchanging of money** for the property, whether under a contact of sale or deed; or any form of other written or verbal agreement/arrangement.
- Where details of sale price is **other** than cash (see point above), vendor terms or assumption of liabilities use the field 'Other' and complete the applicable terms of the transfer.

- In the 'Other' field do **not** insert 'contract of sale', 'agreement' or 'verbal agreement' etc where the terms of the sale include the exchange of cash (see definition above).
- For convenience, listed below are abbreviations that may be used in lieu of terms of the transfer to be inserted in the 'Other' field where cash, the assumption of liabilities or vendor terms does **not** apply.
- Where an abbreviation relevant to the terms of the transfer is not listed in the table below, insert appropriate details in the 'Other' field (e.g. 'EXCHANGE OF A CAR AND BOAT FOR THE LAND', 'EXCHANGE OF LOT 1 ON SP 241369 FOR LOT 63 ON RP 136941', etc.).
- Where the terms of the sale include items that may be attributed a value (e.g. car or other property), insert the value of these items, in the area provided.
- Where a sale price comprises an adjustment due to a special condition or side agreement which stipulates a rebate, discount or cash back, the following must be shown:

Cash	\$ [sale price on the contract]
Vendor terms	\$
Assumption of liabilities	\$
[Rebate, discount or cash back]	\$ [rebate or other as a negative figure]
Other (specify above)	
Total	\$ [net sale price]

- Inclusions that are being sold with the land (e.g. furniture, dishwasher, etc.) should **not** be inserted in this item. See item 5(c).
- The interest being transferred (e.g. ½ share) should **not** be shown on the Form 24. This information must be shown in the Form 1 Transfer only.

Sales price 'Other' field - abbreviations

Brief description of terms of the transfer	Abbreviation	Brief description of terms of the transfer	Abbreviation
Change/correction of tenancy (not severance) or to resolve ownership (inc boundary realignment)	CHANGE/CORRECTION	Retirement/resignation and/or appointment of trustee, or declaration of a trust	TRUST
Court Order inc an order under the Family Law Act	COURT ORDER	Gift or Natural love and affection	GIFT
Prize in an art union	PRIZE	Severance of joint tenancy under s. 59 of Land Title Act 1994 or s. 322A of Land Act 1994	SEVERANCE OF TCY
Pursuant to terms of a will (no mention of valuable consideration)	WILL		

For more information contact the Office of State Revenue.

(b) Water Allocation

• See 4(a) above.

• For more information about water allocations refer to water management publications available online.

Item 5 [24-4060]

Property Details

(a) Land/Water Allocation Description – Must be completed

- There are two rows for land and/or water allocation descriptions.
- If insufficient space complete and attach a Titles Registry Form 20 Enlarged Panel.
- Complete the lot number/s, the plan type and the plan number/s being transferred as shown on a Current Title Search for the lot, e.g. for Lot 2 on SP 102938.

(b) **Property Address** – Not applicable to a water allocation

- Complete the address of the property beside the corresponding lot/s.
- If there is no street number, insert N/A do not enter the lot number associated with the plan as street number.
- Properties with multi-unit dwellings should show the unit number as well as the street number (e.g. 2/24 Smith St).
- If the property is a water allocation only, leave blank.

(c) **Property Transferred includes** – Must be completed for all transfers involving land

- Mark the inclusion/s appropriate to the property.
- Movable chattels include movable articles or goods included with the transfer of the land, e.g. furniture.
- Specify further inclusion/s in the 'Other' field where necessary.
- If not applicable, leave blank, e.g. transfer of only a water allocation.

For more information contact the State Valuation Service.

(d) **Current Land Use** – Not applicable to water allocation

- Mark the land use/s appropriate to the property.
- Where the relevant land use is not listed on form (e.g. time share) specify the appropriate land use in 'Other' field.
- If the property being transferred is a water allocation only, leave this item blank. For any other property, it must be completed.

Land Use Definitions

Vacant Land:	Farming:
--------------	----------

Updated: 31 May21 June 2021 24–13

Property/Land without visible improvement, e.g. structures.

Dwelling:

House used for single unit residential habitation usually by a family unit.

Multi-unit:

A structure which has been registered as:

- (a) a Building Unit or Group Title under the Building Unit and Group Titles Act, or
- (b) a community title scheme under the *Body Corporate* and Community Management Act 1997.

The structure may be used for residential, industrial, commercial or mixed purposes.

Flats:

A structure containing two or more areas designed for self contained residential occupation including groups of units held by a single Company but not registered as:

- (a) a Building Unit or Group Title under the *Building Units* and *Group Titles Act*, or
- (b) a community title scheme under the *Body Corporate* and Community Management Act 1997.

Guest House/Private Hotel:

An accommodation building where room only or room and meals are provided and having shared facilities (not a motel).

Other, specify:

Those not covered above. If there is any doubt as to what land use the property may be included please specify the usage here.

Means the business or industry of grazing, dairying, pig farming, poultry farming, viticulture, orcharding, apiculture, horticulture, aquaculture, vegetable growing, the growing of crops of any kind, forestry or any other business or industry involving the cultivation of soils, the gathering in of crops or the rearing of livestock.

Industrial:

Includes properties used for general industry, light industry, noxious/offensive industry, harbour industry, extractive purposes and may include the following where not used for retail purposes: warehouses, bulk stores, transport terminals, service stations, oil depots, wharves, builders yards and cold stores.

Commercial:

Includes properties used for shops or shop/dwelling, shopping group, drive in shopping centres, restaurants, motels, special tourist attractions, marina, residential institutions, car parks, retail warehouse, sales area outdoor (dealers, boats, cars), offices (professional offices, finance, banks, lending agents and brokers), funeral parlours, hospitals, convalescent homes, predominantly medical care, child care, hotels/taverns, nurseries, theatre/cinema, drive in cinemas, licensed clubs, sporting facilities/clubs, caravan parks and advertising hoardings.

For more information contact the State Valuation Service.

(e) Water Allocation – Not applicable to land

• If not applicable, mark N/A [].

(i) Is water allocation unsupplemented?

- Unsupplemented i.e. a water supply for an allocation where the reliability is not enhanced or supplemented by releases from water storage infrastructure.
- Indicate if the water allocation is unsupplemented.

(ii) Reference number of the Water Allocation Dealing Certificate – Unsupplemented

- If the water allocation is unsupplemented complete the certificate reference of the Notice of Proposed Transfer of Unsupplemented Water Allocation.
- If water allocation is a supplemented allocation leave blank.

For more information contact Water Catchment Services.

(f) **Safety Switch** – Applicable to *domestic residence* only

• Domestic residence means a building or part of a building that is used, or designed to be used, as a single dwelling, e.g. a dwelling house, a home unit in a multi-unit development or a flat.

(i) Is an electrical safety switch installed?

 There is a requirement under law that an electrical safety switch must be installed for all general purpose socket outlets in every domestic residence. • If not applicable, mark N/A [].

(ii) Has transferee been informed in writing about its existence?

- There is a requirement under law that the transferor must inform the transferee in writing about the existence or otherwise of an electrical safety switch in the home.
- If not applicable, mark N/A [].

For more information contact the Department of Employment and Industrial Relations), Electrical Safety Office.

- (g) Smoke Alarm Applicable to *domestic dwellings* only
 - Domestic dwelling means a Class 1a building (a detached house or one or more attached dwellings, each being a building, separated by a fire-resisting wall, including a row house, terrace house, townhouse or a villa unit) or a Class 2 building (a building containing two or more sole-occupancy units each being a separate dwelling).
 - (i) Is a compliant smoke alarm/s installed?
 - There is a requirement under the *Fire and Emergency Services Act* 1990 that from 1 July 2007 the required number of smoke alarm/s that comply with Australian Standard 3786 have been installed in the domestic dwelling.
 - If not applicable, mark N/A [].
 - (ii) Has transferee been informed in writing about its existence?
 - There is a requirement under law that the transferor must inform the transferee in writing about the existence or otherwise of a smoke alarm/s in the domestic dwelling.
 - If not applicable, mark N/A [].

For more information contact the Queensland Fire and Emergency Services.

Item 6 [24-4070]

Transaction Information

- (a) Is there an agreement in writing for the transfer of dutiable property? Must be completed
 - Examples of an agreement in writing include a contract of sale or any agreement in writing that has provision for the transfer of the property.
 - If a written agreement has been entered into for the property being transferred, mark **YES** [].
 - If there is no written agreement, mark **NO** [].
- (b) **Date of written agreement** Must be completed if section 6(a) is marked YES

Updated: <u>31 May21 June</u> 2021 24–15

- State the date the written agreement was executed.
- If there is no written agreement, leave blank.

For more information contact the Office of State Revenue.

(c) Were any transferees related to or associated with any transferors at the date of the dutiable transaction? – Must be completed

- A relationship includes by blood or marriage or de facto to the third degree (e.g. father to son, uncle to niece). An association may be with a person as individual or in the capacity of a related body corporate, director, shareholder or through a partnership agreement or as trustee or beneficiary of the same or another trust.
- If the transferor and transferee are related or associated at the date of the transfer, mark **YES** [].
- If there is no relationship or association at the date of the transfer, mark **NO** [].

For more information contact the Office of State Revenue.

- (d) State the degree of relationship or association and supply evidence of value Must be completed if section 6(c) is marked YES
 - If the transferor and transferee are related or associated at the date of the transfer, state the relationship.
 - If the transferor and transferee are related or associated at the date of the transfer, independent evidence of value of the property must be provided to the Office of State Revenue.
 - For residential property only, the Office of State Revenue accepts as evidence of value a written opinion or market appraisal as at the date of the transfer, including three comparable sales, from a local real estate agent.
 - If there is no relationship or association at the date of the transfer, leave blank.

For more information contact the Office of State Revenue.

(e) Is the consideration less than the unencumbered value of the property included in this transaction? – Must be completed

- Unencumbered value is the value of the property without regard to any encumbrance/liability (e.g. mortgage or lien), and it is the value the property would achieve if sold on the open market.
- Where the consideration is less than the unencumbered value of the property, provide independent evidence of value of the property to the Office of State Revenue. See 6(b) above for further information.
- If the consideration is equal to or more than the unencumbered value of the property, mark **NO** [].

For more information contact the Office of State Revenue.

(f) Is this transaction part of an arrangement that includes other dutiable transactions? – Must be completed

- If this transaction forms part of an arrangement that includes other dutiable transactions, provide the Office of State Revenue full details of the other transactions.
- If there are no other transactions relating to this property transfer, mark **NO** [].

For more information contact the Office of State Revenue.

(g) Is GST payable on this transaction? – Must be completed

- GST is payable on this transaction if the transferor is registered, or required to be registered, for GST, and conducting an enterprise as defined by the ATO.
- Mark **NO** [] to this question if the sale price quoted in item 4 is GST free and does not require an amount for GST to be remitted to the ATO.
- Mark YES [] to this question if the sale price quoted in item 4 includes a GST amount to be remitted to the Australian Tax Office (ATO).

For more information contact the Australian Tax Office <www.ato.gov.au> or your tax accountant

- (h) **Is this transaction under the margin scheme?** Must be completed if section 6(g) is marked YES.
 - The Margin Scheme is a different way of working out the GST payable when you sell your property.
 - Whether you can use the margin scheme depends on when you purchased your property and the nature of the acquisition.
 - Mark NO [] if the property was not sold using the Margin Scheme.
 - Mark YES [] if you have sold this property using the Margin Scheme.
 - If GST is not payable on the transaction, leave blank.

For more information contact the Australian Tax Office <www.ato.gov.au> or your tax accountant.

(i) Is any transferor a non-Australian entity? – Must be completed

- A "non-Australian entity" refers to:
 - Individuals who are not Australian citizens (regardless of whether they are permanent residents);
 - Companies incorporated outside Australia;
 - Trusts with a country of tax residence that is not Australia; and
 - Other bodies (e.g. body politic, corporation sole) formed outside Australia.
- Mark **NO** [] if none of the transferors meet the definition of a non-Australian entity as detailed above.

- Mark YES [] if a transferor meets the definition of a non-Australian entity as detailed above.
 - If YES [], please note that each non-Australian transferor will be contacted to provide an identity details annexure to the Office of State Revenue via a secure online form. A paper-based form will be available to non-Australian transferors without email access.

For more information, contact the Office of State Revenue.

PROPERTY INFORMATION (TRANSMISSION APPLICATION)

(This form must accompany **Titles Registry Form 6 – Transmission Application** when lodged in the Land Registry) Foreign Ownership of Land Register Act 1988, Land Valuation Act 2010, Land Tax Act 2010, Local Government Act 2009, Water Act 2000, Electrical Safety Act 2002, Fire and Emergency Services Act 1990 and South-East Queensland Water (Distribution and Retail Restructuring) Act 2009

Applicant (devisee/legatee) to complete

Page 1 of 1

V\ (E M	lectronic version – for completion before printing. /here insufficient space in an item, use Form 20 Enlarged Panel). lark appropriate [] with 'X' efer to guide for completion for further information.	Official use only
1 .	Deceased's last residential address BLACKWOOD STREET, STAFFORD QLD 4053	
2. (a)	• •	
(d)	 Contact details after possession (i) Phone number - 07 3851 0022 (ii) Postal address - As above [X] OR complete address below 	V
(e)	(iii) Email address – john.simpson@myisp.com.au Is applicant a foreign person / corporation? N/A [] Note: The definition of a foreign person or corporation is defined in the Foreign Ownership of Land Register Act 1988. Does applicant ordinarily reside in Australia? N/A []	NO [X] YES [] > Attach completed Form 25 (Foreign Ownership Information) NO [] YES [X]
3. (a) Lo	description t Plan type & no. Street no. Street name	Suburb/Town/Locality Postcode STREET STAFFORD 4053
Pla Liv Cr Ex Mo Walnt	ant & machinery [] Vacant land [] vestock [] Dwelling [X] ops [] Multi-unit []	e) Water allocation - N/A [X] OR complete below (i) Is water allocation unsupplemented? NO [] YES [] ➤ complete (ii) below (ii) Reference number of the water allocation dealing certificate - unsupplemented
	Safety switch (i) Is an electrical safety switch installed? (ii) Has applicant been informed in writing about its existence? Smoke alarm	N/A[] NO[] YES[X] N/A[] NO[] YES[X]
	(i) Is a compliant smoke alarm/s installed?(ii) Has applicant been informed in writing about its existence?	N/A[] NO[] YES[X] N/A[] NO[] YES[X]

Information from this form is collected and used under the authority of legislation stated at the top of this form. It is provided to Qld Government departments, local authorities and water distribution entities. Some information may be included in publicly searchable records maintained by those agencies. Information from the Valuation & Sales database may be provided to data brokers who may sell it as part of an information package.

Guide to Completion of Form 24A

[24-4080]

This Guide for Completion is not part of the Form 24A and must not accompany the Form 24A and Form 6 – Transmission Application when lodged in the Titles Registry.

The information on the Form 24A is required for the Office of State Revenue and to monitor compliance with legislative requirements relating to electrical safety switches (Department of Employment and Industrial Relations) and smoke alarms (Department of Community Safety), and to update information held on the valuation and sales database and water management systems (Department of Natural Resources, Mines and Energy), and local authority rate records. Each agency is provided only with information relevant to their area of responsibility.

General Notes

- Two versions of this form are available
 - The electronic version has embedded fields and may be completed in Microsoft Word or Adobe Acrobat before printing (Word version if an embedded field expands, enter a space in it to reduce its width).
 - The printed version has visible broken lines. It must be printed and then completed by hand.
- Form 24A must accompany Titles Registry Form 6 Transmission Application by a devisee/legatee of freehold (fee simple), State lease or licence, water allocation or lease under *South Bank Corporation Act 1989*.
- The applicant referred to in the Form 24A is the applicant (devisee/legatee) in the Transmission Application.
- For YES, NO or N/A (NOT APPLICABLE) answers, mark appropriate [] with an 'X'.
- Insert information in the areas provided.
- If insufficient space for any item, complete and attach a Titles Registry Form 20 Enlarged Panel.
 - In the relevant item of the Form 24A, insert the words 'See Enlarged Panel' only.
 - A Form 20 may contain more than one item.
 - The Form 20 must refer to the first title reference mentioned in the Form 6 –
 Transmission Application, show consecutive page numbering in the top right-hand corner and repeat the relevant item number and heading from the Form 24A.
- Contact details for each agency are listed at [24-4120].

Item 1 [24-4090]

Deceased's last residential address – Must be completed

• Insert the last residential address of the deceased.

Item 2 [24-4100]

Applicant

- Items 2(a), (b) and (c) have separate rows for each applicant (maximum four).
- If insufficient space, complete and attach Titles Registry Form 20 Enlarged Panel.
- (a) Given Names and Surname or Company and ACN/ABN Must be completed
 - Complete full name of each applicant in upper case as shown on the Transmission Application.
 - For a natural person, insert name in the format [GIVEN NAMES] [SURNAME].
 - For a company, insert company name and ACN or ABN in the format [COMPANY NAME] [ACN or ABN].
- (b) **Date of Birth** Must be completed where the applicant is a natural person
 - Date of birth is used only for Office of State Revenue purposes.
 - Complete date of birth in the format [dd/mm/yyyy] beside the corresponding name of each natural person.
- (c) Residential or Business Address after possession Must be completed
 - On the line beside each applicant complete the residential or business address after possession.
 - Where the address is the same as the applicant on the line above, insert 'AS ABOVE' on the relevant line.
 - For a natural person, complete the residential address where the applicant will reside after possession.
 - For a company, complete the registered business address where business will be conducted after possession. Do not use an agent's address (e.g. **not** an accountant's or solicitors details) or post office box.
- (d) Contact details after possession Must be completed
 - (i) Phone number
 - Insert the applicant's or authorised representative's contact telephone number or mobile telephone number after possession to allow ready contact for correction of information on the form or to obtain further details.

(ii) Postal Address

- Complete a postal address after possession to enable authorised notices to be forwarded to the applicant (e.g. rate notice, valuation notice or land tax assessment).
- If the postal address is the same as the residential or the business address, mark As above [].

(iii) Email Address-Optional

• Insert an email address that will be used for the service of notices under the *Land Valuation Act 2010*. The Office of State Revenue and Local Governments may also use the email address for the service of notices

(e) Is applicant a foreign person/corporation? – Not applicable to a water allocation

- The Foreign Ownership of Land Register Act 1988 only applies to land.
- If the application <u>only</u> relates to a water allocation, mark N/A [].
- Mark **YES** [] if the applicant is a foreign person (foreign individual, foreign corporation or trustee of a foreign trust) as defined in the Foreign Ownership of Land Register Act and *Duties Act 2001* (see definition below).
 - o If YES [] is marked, a Form 25 is required to be completed and attached to the Form 24A when submitted to the Titles Registry.

Definition of Foreign Person and Foreign Corporation

Foreign person is defined in the Duties Act 2001 as:

1. a foreign individual (s. 234 Duties Act)

A **foreign individual** is an individual other than an Australian citizen or permanent resident (s. 235 Duties Act).

2. a foreign corporation (s. 234 Duties Act)

A foreign corporation is:

- a corporation incorporated outside Australia;
- a corporation in which (taking their interests together) foreign persons or related persons of foreign persons:
 - are in a position to control at least 50% of the voting power in the corporation; or
 - are in a position to control at least 50% of the potential voting power in the corporation; or
 - have an interest in at least 50% of the issued shares in the corporation (s. 236 Duties Act).
- 3. the trustee of a foreign trust (s. 234 Duties Act)

A **foreign trust** is a trust where at least 50% of the interests in the trust are:

- · a trust interest of a foreign individual; or
- a trust interest of a foreign corporation; or
- · a trust interest of a trustee of a foreign trust; or
- a trust interest held by a related person of a foreign individual, foreign corporation or a trustee of a foreign trust (s. 237 Duties Act).

Further information about some of the definitions above is available in Public Rulings made by the Commissioner of State Revenue which can be accessed from the Resources page on the Queensland Treasury website (https://www.treasury.qld.gov.au/resources).

See s. 238 of the Duties Act 2001 regarding related persons.

For more information contact the Titles Registry.

Item 3 [24-4110]

Property Details

(a) Land/Water Allocation Description – Must be completed

- There are two rows for land and/or water allocation descriptions.
- If insufficient space complete and attach Land Registry Form 20 Enlarged Panel.
- Complete the lot number/s, the plan type and the plan number/s being transmitted as shown on a Current Title Search for the lot, e.g. Lot 2 on SP 102938.
- (b) **Property Address** Not applicable to a water allocation
 - Complete the address of the property beside the corresponding lot/s.
 - Properties with multi-unit dwellings should show the unit number as well as the street number (e.g. 2/24 Smith St).
 - If there is no street number, insert N/A do **not** enter the lot number associated with the plan as the street number.
 - If the property is a water allocation only, leave blank.
- (c) **Property Transferred includes** Must be completed for all transmissions involving land
 - Mark the inclusion/s appropriate to the property.
 - Specify further inclusion/s in the 'Other' field where necessary.
 - If not applicable, leave blank, e.g. transmission of only a water allocation.

For more information contact the State Valuation Service.

- (d) Current Land Use Not applicable to a water allocation
 - Mark the land use/s appropriate to the property.
 - Where the relevant land use is not listed on the form (e.g. time share) specify the appropriate land use in the 'Other' field.
 - If the property being transmitted is a water allocation only, leave this item blank. For any other property, it must be completed.

Land Use Definitions

Vacant Land:

Property/Land without visible improvement, e.g. structures. **Dwelling:**

House used for single unit residential habitation usually by a family unit.

Multi-unit:

A structure which has been registered as:

- (a) a Building Unit or Group Title under the *Building Unit and Group Titles Act*, or
- (b) a community title scheme under the Body Corporate and Community Management Act 1997.

The structure may be used for residential, industrial, commercial or mixed purposes.

Flats:

A structure containing two or more areas designed for self contained residential occupation including groups of units held by a single Company but not registered as:

- (a) a Building Unit or Group Title under the *Building Units and Group Titles Act*, or
- (b) a community title scheme under the Body Corporate and Community Management Act 1997.

Guest House/Private Hotel:

An accommodation building where room only or room and meals are provided and having shared facilities (not a motel).

Other, specify:

Those not covered above. If there is any doubt as to what land use the property may be included please specify the usage here.

Farming:

Means the business or industry of grazing, dairying, pig farming, poultry farming, viticulture, orcharding, apiculture, horticulture, aquaculture, vegetable growing, the growing of crops of any kind, forestry or any other business or industry involving the cultivation of soils, the gathering in of crops or the rearing of livestock.

Industrial:

Includes properties used for general industry, light industry, noxious/offensive industry, harbour industry, extractive purposes and may include the following where not used for retail purposes: warehouses, bulk stores, transport terminals, service stations, oil depots, wharves, builders yards and cold stores.

Commercial:

Includes properties used for shops or shop/dwelling, shopping group, drive in shopping centres, restaurants, motels, special tourist attractions, marina, residential institutions, car parks, retail warehouse, sales area outdoor (dealers, boats, cars), offices (professional offices, finance, banks, lending agents and brokers), funeral parlours, hospitals, convalescent homes, predominantly medical care, child care, hotels/taverns, nurseries, theatre/cinema, drive in cinemas, licensed clubs, sporting facilities/clubs, caravan parks and advertising hoardings.

For more information contact the State Valuation Service.

- (e) Water Allocation Not applicable to land
 - If not applicable, mark N/A [].
 - (i) Is water allocation unsupplemented?
 - Unsupplemented, ie a water supply for an allocation where the reliability is not enhanced or supplemented by releases from water storage infrastructure.
 - Indicate if the water allocation is unsupplemented.
 - (ii) Reference number of the Water Allocation Dealing Certificate Unsupplemented
 - If the water allocation is unsupplemented complete the certificate reference of the Notice of Proposed Transfer of Unsupplemented Water Allocation.
 - If water allocation is a supplemented allocation leave blank.

For more information contact Water Catchment Services.

(f) **Safety Switch** – Applicable to *domestic residence* only

• Domestic residence means a building or part of a building that is used, or designed to be used, as a single dwelling, e.g. a dwelling house, a home unit in a multi-unit development or a flat.

(i) Is an electrical safety switch installed?

- There is a requirement under law that an electrical safety switch must be installed for all general purpose socket outlets in every domestic residence.
- If not applicable, mark N/A [].

(ii) Has applicant been informed in writing about its existence?

- There is a requirement under law that the personal representative must inform the applicant in writing about the existence or otherwise of an electrical safety switch in the home.
- If not applicable, mark N/A [].

For more information contact the Electrical Safety Office.

(g) Smoke Alarm – Applicable to domestic dwelling only

• Domestic dwelling means a Class 1a building (a detached house or one or more attached dwellings, each being a building, separated by a fire-resisting wall, including a row house, terrace house, townhouse or a villa unit) or a Class 2 building (a building containing two or more sole-occupancy units each being a separate dwelling).

(i) Is a compliant smoke alarm/s installed?

- There is a requirement under the *Fire and Emergency Services Act* 1990 that from 1 July 2007 the required number of smoke alarm/s that comply with Australian Standard 3786 have been installed in the domestic dwelling.
- If not applicable, mark N/A [].

(ii) Has applicant been informed in writing about its existence?

- There is a requirement under law that the personal representative must inform the applicant in writing about the existence or otherwise of a smoke alarm/s in the domestic dwelling.
- If not applicable, mark N/A [].

For more information contact the Queensland Fire and Emergency Services.

Contact Details for Further Information

[24-4120]

Agency	Contact Details
Queensland Treasury – Office of State Revenue <u>www.osr.qld.gov.au</u>	Office of State Revenue: Phone 1300 300 734
Department of Resources www.resources.qld.gov.au	State Valuation Service: For all enquiries related to information required for the valuation roll, contact your local office of the Department of Resources and ask to speak to a Valuations Administration Officer. Titles Registry: Phone 1300 255 750
Electrical Safety Office www.electricalsafety.qld.gov.au	Electrical Safety Office: Phone 1300 362 128
Queensland Fire and Emergency Services <u>www.qfes.qld.gov.au</u>	Queensland Fire and Emergency Services: Phone 13 QGOV (13 74 68)
Water Catchment Services Department of Regional Development, Manufacturing and Water www.drdm.qld.gov.au	Water Allocations: Phone 13 QGOV (13 74 68)

eConveyancing

[24-5000]

Electronic Conveyancing and Electronic Conveyancing Document [24-5010]

Electronic Conveyancing (or eConveyancing) is the term used to refer to the electronic preparation, lodgement, processing and registration of instruments and other documents (Electronic Conveyancing Documents) for the purposes of the *Land Title Act 1994*, *Land Act 1994* and other titling legislation. It is an alternative to the traditional 'paper based' conveyancing system which involves the manual completion, execution and lodgement of paper forms either at a Titles Registry lodgement office, by post or through eLodgement.

An Electronic Conveyancing Document is a document under the Electronic Conveyancing National Law (Queensland) (the ECNL) that is lodged electronically through an Electronic Lodgment Network (see s. 14B of the *Land Title Act 1994* and s. 7 of the ECNL).

For more information, refer to Part 62 – eConveyancing.

The terms Electronic Conveyancing and eConveyancing are used interchangeably in this Part and throughout the Land Title Practice Manual.

Scope Restrictions

[24-5100]

Refer to the <u>Titles Registry Electronic Conveyancing web page</u> for the list of transactions currently available through eConveyancing.

Updated: 31 May21 June 2021 24–26

Prescribed Requirements – Form 24 (electronic)

[24-5200]

Under the Participation Rules (Queensland) a Prescribed Requirement is a published requirement of the Registrar that Subscribers to an Electronic Lodgment Network are required to comply with.

The following are prescribed requirements under the Participation Rules (Queensland) for Subscribers that are completing a Form 24 (electronic) and Form 25 (electronic) for a *foreign* person that is required to provide a notification for the acquisition of an interest in land under s. 18(1) of the Foreign Ownership of Land Register Act 1988:

- 25-001 Where the Subscriber is completing the Form 24 (electronic) and Form 25 (electronic) for:
- (1) a natural person that is a trustee of a *foreign trust* (and not a *foreign individual*):
 - (a) where all of the foreign trust interests are <u>wholly held</u> by a foreign beneficiary or beneficiaries from <u>one country only</u> then:
 - (i) the Form 24 Question 1(f) must be marked as "YES"; and
 - (ii) the Form 25 must be completed as if it were being completed by a *foreign individual* but using the country of the foreign beneficiary or beneficiaries.
 - (b) otherwise:
 - (i) the Form 24 Question 1(f) must be marked as "NO" (a Form 25 will then not be required to be completed through electronic conveyancing); and
 - (ii) a Form 25 must be prepared in paper and sent by post or e-mail to info@titlesqld.com.au (a scanned digital copy of the signed Form 25 is acceptable) after the electronic lodgement of the relevant dealing. Refer to the relevant examples and guide to completion for a trustee of a foreign trust in [25-4010];
- (2) a natural person that is a *foreign individual* and a trustee of a *foreign trust*:
 - (a) the Form 24 Question 1(f) must be marked as "YES"; and
 - (b) the Form 25 must be completed as normal for a *foreign individual* using the foreign country of the *foreign individual*;
- (3) a corporation that is a trustee of a *foreign trust* (and not a *foreign corporation*):
 - (a) the Form 24 Question 1(f) must be marked as "YES"; and
 - (b) the Form 25 must be completed as if it were being completed by a *foreign* corporation but instead of entering the percentages and countries of foreign shareholders, the percentages and countries of the foreign beneficiaries of the trust must be entered;
- (4) a corporation that is a *foreign corporation* and a trustee of a *foreign trust*
 - (a) the Form 24 Question 1(f) must be marked as "YES"; and

(b) the Form 25 must be completed as normal for a *foreign corporation* using the foreign country of incorporation or the percentages and countries of foreign shareholders.

Summary of the requirements for the completion of a Form 24 (electronic) and Form 25 (electronic) for a *foreign person* in eConveyancing

Entity Type	foreign person type as defined in the Duties Act 2001 (Qld)	Form 24 Question 1(f)	Form 25 (electronic) Completion
Natural Person	1. foreign individual only	Yes	Complete as normal for a <i>foreign individual</i> using the foreign country of the <i>foreign individual</i> .
	2. trustee of a <i>foreign trust</i> only:		
	a) where the trust interests are wholly held by a foreign beneficiary or beneficiaries from one country only	Yes	Complete as if completing for a <i>foreign individual</i> but insert the foreign country of the foreign beneficiary/beneficiaries.
			Do not complete a Form 25 through electronic conveyancing.
	b) trustee of a <i>foreign trust</i> otherwise	No	Prepare a Form 25 in paper and send it by post or e-mail to <u>info@titlesqld.com.au</u> (a scanned digital copy of the signed Form 25 is acceptable) after the electronic lodgement of the relevant dealing. Refer to [25-4010].
	3. foreign individual AND trustee of a foreign trust	Yes	Complete as normal for a <i>foreign individual</i> using the foreign country of the <i>foreign individual</i> .
Corporation	1. foreign corporation only	Yes	Complete as normal using the foreign country of incorporation or the percentages and countries of foreign shareholders.
	2. trustee of a <i>foreign trust</i> only	Yes	Complete as if completing for a <i>foreign corporation</i> but instead of entering the percentages and countries of foreign shareholders, enter the percentages and countries of the foreign beneficiaries of the trust.
	3. foreign corporation AND trustee of a foreign trust	Yes	Complete as normal for a <i>foreign corporation</i> using the foreign country of incorporation or the percentages and countries of foreign shareholders.

Updated: <u>31 May21 June</u> 2021 24–28

Attachments - Form 24 (electronic)

[24-5300]

Currently there is no requirement or provision for any document or evidence to be included as an attachment with a Form 24 (electronic).

Execution and Certification

[24-5400]

The requirements for digitally signing and making certifications for an Electronic Conveyancing Document are contained in the Participation Rules (Queensland).

Electronic Form [24-5600]

Approved Electronic Form

[24-5610]

A Property Information (Transfer) form that is an Electronic Conveyancing Document (an eConveyancing Property Information (Transfer)) must accompany a Form 1 – Transfer (electronic) that is lodged through an Electronic Lodgment Network and be in the form approved by the Registrar under the Electronic Conveyancing National Law (Queensland). The eConveyancing Property Information (Transfer) must be digitally signed by or for each Transferor (Part B) and Transferee (Part A) as required by the approved form and Participation Rules.

Representations of the electronic form approved by the Registrar under s. 7 of the Electronic Conveyancing National Law (Queensland) are shown below.

Foreign Ownership of Land Register Act 1988, Duties Act 2001, Land Valuation Act 2010, Land Tax Act 2010, Local Government Act 2009, Water Act 2000, Electrical Safety Act 2002, Fire and Emergency Services Act 1990, South-East Queensland Water (Distribution and Retail Restructuring) Act 2009

Page 1 of

PART A - Transferee to complete	RMATION (TRANSFER) Title Reference
1. Transferee	
(a) Given names & Surname or (b) Date of Birth Company and ACN/ARBN	(c) Residential or business address after possession
(d) Contact details after possession(i) Phone number(ii) Postal address	
(iii) Email address	
(e) Name of trust	
(f) Is transferee a foreign person / corporation?	N/A [] NO [] YES []
(g) Does transferee ordinarily reside in Australia?	N/A [] NO [] YES []
2. Transaction	
(a) Date of possession	
(b) Date of settlement	
Execution I certify that:	
Signed by:	
For On behalf of	
Dated:	

Information from this form is collected and used under the authority of legislation stated at the top of this form. It is provided to Qld Government departments, local authorities and water distribution entities. Some information may be included in publicly searchable records maintained by those agencies. Information from the Valuation & Sales database may be provided to data brokers who may sell it as part of an information package.

PROPERTY INFORMATION (TRANSFER)

PART B - Transferor to complete

Title Reference

3. Transferor's residential or business address after settlement

4. C	Details of sale price (Sa	ale price	must include GST	if app	licable)								
(a)	Property excluding wa	ter alloc	ation		(b) Wa	ater A	llocat	ion - 1	A/N	[]		
Cas	sh					Ca	sh						
Ver	ndor Terms					Ve	ndor	Terms	S				
Ass	sumption of liabilities					As	sump	tion o	f liabi	lities			
Oth							her						
Tot	al					То	tal						
5.	Property Details												
(a)	Land/Water allocation description	(b) I	Property address										
Lot	Plan type & no	. Stre	et no.		S	treet n	ame			Subu Local	rb/Town/ lity	Postcode	
(c)	Property transferred in	cludes:	(d) Current land	d use		(e)	Wate	er allo	catior	n - N /2	A. []		
Pla	nt & machinery	[]	Vacant land	[]		(i)	ls wa	ter all	ocatio	n unsuppler	mented?	
Live	estock	[]	Dwelling	[]			NO []	YES	[]		
Cro	pps	[]	Multi-unit	ſ]		(ii)	Refer	ence	numb	er of the wa	ter allocation	
	sting right	1 1	Flats	ľ	1		` '				e - unsupple		
	veable chattels	1 1	Guest house /		•				. 5				
	ter licence	1 1	Private hotel	ſ	1								
	erim water allocation	[]	Farming	,	1								
Oth		[]	Industrial	ſ	1								
			Commercial	ſ	1								
			Other	[]								
(f)	Safety switch			-	•								
(1)	(i) Is an electrical saf	faty swit	tch installed?				NT / TA	[]	NΟ	[]	YES []		
	(ii) Has transferee be	-		uit its e	vistenc			[]					
, ,			med in writing abo	at its c	AIGIGITO	C :	N/A		NO		155 []		
(g)	Smoke alarm						4-						
	(i) Is a compliant sm							[]		[]	YES []		
	(ii) Has transferee be	en infor	med in writing abo	ut its e	xistenc	e'?	N/A	[]	NO	[]	YES []		
6. 7	Fransaction informat	ion											
(a)	Has an agreement in v		or the transfer of du	utiable	propert	y beer	n ente	ered ir	nto?		NO []	YES []	
(b)	Date of written agreem	nent											
(c)	Are the transferor and		ee related or asso	ciated	at the d	late of	the t	ransfe	r?		NO []	YES []	
. ,							_					- -	

Information from this form is collected and used under the authority of legislation stated at the top of this form. It is provided to Qld Government departments, local authorities and water distribution entities. Some information may be included in publicly searchable records maintained by those agencies. Information from the Valuation & Sales database may be provided to data brokers who may sell it as part of an information package.

Page 2 of

(d)	State the degree of relationship or association and supply evidence of value to Office of State Revenue					
(e)	Is the consideration less than the unencumbered value of the property included in this transaction?	NO	[]	YES [1
(f)	Does this transaction form part of an arrangement that includes other dutiable transactions?	NO	[]	YES []
(g)	Is GST payable on this transaction?	NO	[]	YES []
(h)	Is the transaction under the margin scheme?	NO	[]	YES []
(i)	Is any transferor a non-Australian entity?	NO	[]	YES [1
E	kecution					
Ιc	ertify that:					
C:	anad bu					
51	gned by:					
	For On behalf of					
	Dated:					

Electronic Form Example

[24-5620]

Updated: <u>31 May21 June</u> 2021 24– 33

Foreign Ownership of Land Register Act 1988, Duties Act 2001, Land Valuation Act 2010, Land Tax Act 2010, Local Government Act 2009, Water Act 2000, Electrical Safety Act 2002, Fire and Emergency Services Act 1990, South-East Queensland Water (Distribution and Retail Restructuring) Act 2009

Page 1 of 1

PROPERTY INFORMATION (TRANSFER)

PART A - Transferee to complete

Title Reference 14365032

812345678F

SY F24 \$0.00

²¹/0¹/1021 Steree

(a) Given names & Surname or

ANN MAREE FRASER

Company and ACN/ARBN

(b) Date of Birth

(c) Residential or business address after

possession

6 Howson ST

23/05/1965

MT GRAVATT QLD 4122

6 Howson ST

JOHN ANDREW FRASER

15/06/1962

MT GRAVATT QLD 4122

(d) Contact details after possession

(i) Phone number

07 3222 5151

(ii) Postal address

6 Howson ST

(iii) Email address

MT GRAVATT QLD 4122 thefrasers@myisp.com.au

(e) Name of trust

(f) Is transferee a foreign person / corporation?

N/A [] NO [X] YES []

(g) Does transferee ordinarily reside in Australia?

N/A [] NO [] YES [X]

2. Transaction

(a) Date of possession

30/11/2020

(b) Date of settlement

30/11/2020

Execution

I certify that:

1. The Certifier has taken reasonable steps to ensure that this Registry Instrument or Document is correct and compliant with relevant legislation and any Prescribed Requirement.

Signed by:

James Woodhouse

For WOODHOUSE LAWYERS

On behalf of

ANN MAREE FRASER JOHN ANDREW FRASER

Dated: 21/01/2021

Dated. 21/01/2021

Information from this form is collected and used under the authority of legislation stated at the top of this form. It is provided to Qld Government departments, local authorities and water distribution entities. Some information may be included in publicly searchable records maintained by those agencies. Information from the Valuation & Sales database may be provided to data brokers who may sell it as part of an information package.

PROPERTY INFORMATION (TRANSFER)

PART B - Transferor to complete

Title Reference 14365032

	ransferor's residenti Victoria RD WYNNU				after settl	lemen	t										
4. C	Details of sale price (Sale	oric	e must include G	ST if appl	icable))										
(a)	Property excluding wa	ter al	loca	ation		(b)	Water	Αl	locat	ion -	N/A	[]	X]				
Cas				\$549,000.00			Cash										
	idor Terms			\$0.00			Vendo										
	umption of liabilities			\$0.00 \$0.00			Assun		ion o	t liab	ilitie	S					
Oth Tot				\$549,000.00			Other Total										
5. F	Property Details										K						
(a)	Land/Water allocation description	(b) F	roperty address													
Lot	Plan type & no	o. St	ree	t no.		Stre	et nam	ie				burl calit	b/Tow :y	n/	F	ostcode	•
16	RP888123	15	5			Johr	ison R	D			CL	EVI	ELAN	D	4	163	
(c)	Property transferred in	clude	es:	(d) Current land	use	(e) Wa	ate	r allo	catio	n - 1	1/A	[x]				
Plaı	nt & machinery	[]		Vacant land	[]		(i)	A	s wat	ter al	loca	tior	n unsu	ıpple	ment	ed?	
Live	estock	[]		Dwelling	[x]				NO	[]] :	YES	[]				
Cro	ps	[]		Multi-unit	[]		(ii)	F	Refer	ence	nur	nbe	er of th	ne wa	iter a	llocation	ı
Exis	sting right	[]		Flats	[]			C	dealir	ıg ce	rtific	ate	- uns	upple	emen	ted	
Mον	eable chattels	[]		Guest house /													
Wat	ter licence	[]		Private hotel	[]												
	rim water allocation	[]		Farming	[]												
Oth	er:	[]		Industrial	[]												
				Commercial	[]												
				Other	[]												
(f)	Safety switch																
	(i) Is an electrical sa	-					N/	A	[]	NO	[]	YES	[X]			
	(ii) Has transferee be	en in	fori	med in writing abou	ıt its exist	ence?	N/	A	[]	NO	[]	YES	[X]			
(g)	Smoke alarm																
	(i) Is a compliant sm								[]	NO	[]	YES	[X]			
	(ii) Has transferee be	en in	fori	med in writing abou	ıt its exist	ence?	N/.	A	[]	NO	[]	YES	[X]			
6. T	ransaction informati	on															
(a)	Has an agreement in v	vriting	g fo	r the transfer of du	tiable prop	perty b	een er	ntei	red ir	nto?			NO []	YES	[X]	
(b)	Date of written agreen	nent											01/10	/2020)		
(c)	Are the transferor and	trans	fere	ee related or assoc	iated at th	ne date	of the	tra	ansfe	r?			ио [:	X]	YES	[]	
(d)	State the degree of rel	ation	ship	or association and	d supply ϵ	eviden	ce of va	alu	e to	Office	е						

Information from this form is collected and used under the authority of legislation stated at the top of this form. It is provided to Qld Government departments, local authorities and water distribution entities. Some information may be included in publicly searchable records maintained by those agencies. Information from the Valuation & Sales database may be provided to data brokers who may sell it as part of an information package.

(e)	Is the consideration less than the unencumbered value of the property included in this transaction?	NO	[X]	YES	[]
(f)	Does this transaction form part of an arrangement that includes other dutiable transactions?	NO	[x]	YES	[]
(g)	Is GST payable on this transaction?	NO	[]	YES	[X]
(h)	Is the transaction under the margin scheme?	NO	[]	YES	[X]
(i)	Is any transferor a non-Australian entity?	NO	[X]	YES	[]

Execution

I certify that:

1. The Certifier has taken reasonable steps to ensure that this Registry Instrument or Document is correct and compliant with relevant legislation and any Prescribed Requirement.

Signed by:

Peter Jones
For JONES LAWYERS
On behalf of
ANDREW THOMAS JACOBS
Dated: 21/01/2021



Electronic Form Notes for Completion

[24-5700]

Refer to the table below for notes for the completion of a Form 24 (electronic).

Item	Notes
Item 1(f)	For Subscribers that are completing the Form 24 (electronic) for a <i>foreign person</i> that is a trustee of a <i>foreign trust</i> – refer to Prescribed Requirement 25-001 (see [24-5200] and also Part 25 esp. [25-5000]).

Cross References and Further Reading

[24-9000]

Part 25 – Foreign Ownership Information

Part 62 – eConveyancing

Notes in text [24-9050]

Note¹ – This numbered section, paragraph or statement does not apply to water allocations

Note² – This numbered section, paragraph or statement does not apply to State land.

Note³ – This numbered section, paragraph or statement does not apply to freehold land.

24-37

¹Part 29 – Profit a prendre

Table of Contents

General Law	[29-0000]
Legislation	[29-1000]
Reference to the registrar of titles in the Land Title Act 1994 and Land Act 1994	
Practice	
Requirements of Profits a prendre	[29-2000]
Survey requirements of Profit a prendre over part of a lot	[29-2050]
Transfer Duty	[29-2100]
Removing Profits a prendre from Titles	[29-2200]
Amending Profits a prendre	[29-2300]
Forms	
General Guide to Completion of Forms	[29-4000]
Guide for Completion of Form 29	
Item 1	[29-4010]
Item 2	[29-4020]
Item 3	[29-4030]
Item 4	[29-4040]
Item 5	[29-4050]
Item 6	[29-4060]
Item 7	[29-4070]
Case Law	[29-7000]
Fees	[29-8000]
Cross References and Further Reading	[29-9000]
Notes in text	[29-9050]

¹Part 29 – Profit a prendre

General Law [29-0000]

A profit a prendre is an interest that arises by agreement between two parties and relates to the right of one party to enter upon the land of the other and to extract or remove part of the land's substance (e.g. sand, gravel, trees, etc).

Profits a prendre were not recorded in the Land Registry until amendments to the Land Title Act 1994, that commenced on 13 July 1997 and amendments to the Land Act 1994, that commenced on 6 May 2004 made specific provision for their registration. This situation has existed even though relevant Torrens legislation envisaged the registration of profits a prendre and the repealed Real Property Act 1861 provided for registration of easements and incorporeal rights.

The following types of profit a prendre are recognised:

- appurtenant profits which relate to or fulfil a need of a dominant parcel of freehold land or lease under the Land Act;
- profits in gross that benefit the grantee personally and are not attached to other freehold land or lease under the Land Act;
- profits in common in which the proprietors of both a dominant and a servient parcel share the enjoyment of a right to some substance of the encumbered freehold land or lease under the Land Act, however, these are not common in Australia.

Both an appurtenant profit and profit in gross may be mortgaged. However, only a profit in gross may be sold, the subject of a gift, or pass to a beneficiary by will or intestacy.

Every profit a prendre must be granted for a specific period that can be based on either a date or the occurrence of an event.

Legislation

[29-1000]

Reference to the registrar of titles in the Land Title Act 1994 and Land Act 1994

Refer to [0-8100] and [0-8200].

The functions of the Chief Executive under the *Land Act 1994* relating to the keeping of registers are carried out by the Registrar of Titles under delegation made under s. 393 of that Act.

Practice

Requirements of Profits a prendre

[29-2000]

For a profit a prendre to be registered in the Land Registry it must be prepared in a Form 29 – Profit a prendre. Full particulars of the lot, or lease under the Land Act 1994 that is burdened must be shown in Item 2 and if a lot, or lease under the Land Act is benefited, its particulars are to be shown below those of the burdened lot, or lease under the Land Act. Both the purpose and the term or event on which the profit a prendre profit ceases must be stated. The specific rights

that relate to the stated purpose(s) may be fully defined either by an attached Form 20 – Schedule, a prior registered standard terms document or a combination of them.

The profit a prendre must be validly executed by both the grantor and grantee and witnessed.

In accordance with s. 373G(1) of the Land Act a lease under the Land Act may be made the subject of a profit a prendre only with the written approval of the chief executive. However, the chief executive's approval is not required if the profit a prendre is a forest consent agreement.

A profit a prendre is registrable even if the lot(s), or lease(s) under the Land Act burdened and the lot(s), or lease(s) under the Land Act benefited have, or will have, the same registered owner or holder or if the registered owner or holder of the benefited lot(s), or lease(s) under the Land Act has an interest in the burdened lot(s), or lease(s) under the Land Act.

Transactions involving registered profits a prendre (e.g. transfers, transmissions, etc) will be recorded on the title(s) for the burdened lot, or lease under the Land Act and the benefited lot, or lease under the Land Act, if applicable.

Survey requirements of Profit a prendre over part of a lot

[29-2050]

A plan of survey or explanatory format plan is required to precede a profit a prendre if the interest affects part of the lot, or lease under the *Land Act 1994*. If the profit a prendre is for the whole of the lot, or lease under the Land Act, no plan is required.

Plans for profits a prendre purposes must comply with directions 4.8.2 and 19 of the Registrar of Titles Directions for the Preparation of Plans. A plan must not describe a profit a prendre as proposed and there is no requirement for a profit a prendre to be lodged immediately after the plan. See also part 21 – Plans and Associated Documents, esp. [21-2100]).

Transfer Duty [29-2100]

A duty notation is required.

Removing Profits a prendre from Titles

[29-2200]

A profit a prendre may be released or removed from the title.

A profit a prendre is released from a title under the provisions of ss. 97L(1) and (2) of the *Land Title Act 1994* or ss. 373O(1) and (2) of the *Land Act 1994*. The grantee of a profit a prendre may release a profit a prendre from the title by surrendering it to the extent shown in the release (see part 33 – Release of Covenant/Profit a prendre, esp. [33-2200]).

A profit a prendre may be removed from a title under the provision of s. 97L(3) of the Land Title Act or s. 373O(3) of the Land Act. A profit may be removed from the title by any interested party, if the specified period of time has expired or the event upon which it is based has occurred (see part 14 – General Request, esp. [14-2425]).

Profits a prendre are not extinguished merely because the same person becomes the owner or lessee of the benefited and burdened lots, or leases under the Land Act, acquires an interest or a greater interest. Extinguishment can only occur if:

- the owner of the benefited lot, or the lessee of the lease under the Land Act, or grantee of the profit a prendre asks the Registrar to extinguish it; or
- 2the Registrar creates a single title for the benefited and burdened lots.

Amending Profits a prendre

[29-2300]

A profit a prendre may be amended by lodgement of a Form 13 – Amendment of Profit a prendre. (See part 13 – Amendment of Lease, Easement, Mortgage, Covenant, Profit a prendre or Building Management Statement, esp. [13-2130]).

Forms

General Guide to Completion of Forms

[29-4000]

For general requirements for completion of forms see part 59 – Forms.

Duty Imprint

FORM 29 Version 3 Page 1 of 2

Dealing Number



OFFICE USE ONLY

Privacy Statement

Collection of information from this form is authorised by legislation and is used to maintain publicly searchable records. For more information see the Department's website.

Lodger (Name, address, E-mail & phone number) Grantor Lodger Code KRISTINA MARIA PARKER SMYTHE & CO. 490 **SOLICITORS** 45 ADELAIDE STREET BRISBANE QLD 4000 mail@smytheco.com.au (07) 3227 9850 Description of Profit A Prendre/Lot on **Title Reference** Plan burdened LOT 33 ON RP587601 11567215 **Description of Lot on Plan benefited** (if applicable) LOT 34 ON RP587601 11567216 Grantee Given names Surname/Company name and number (include tenancy if more than one) and interest if not fee simple) **IVAN GEORGE JOHNSON** 4. Purpose **Termination date or Occurrence** TO REMOVE FLOODED GUM 30 JUNE 2020 AND SPOTTED GUM TREES Consideration \$55,000.00

7. Grant/Execution

The Grantor grants to the Grantee for the above consideration a profit a prendre for the purpose stated in item 4 and the Grantor and Grantee covenant with each other in terms of:- *the attached schedule; * the attached schedule and document no. : * document no. : * document no.

of Land Title Act 1994 eg Legal Practitioner, JP, C Dec)

J K Reid

Witnessing officer must be aware of his/her obligations under section 162 of the Land Title Act 1994

o it items	signature		
JOHN KEVIN REID	J		KM Dedec
SOLICITOR	full name		K M Parker
	qualification	21/11/2017	
Witnessing Officer	·	Execution Date	Grantor's Signature
(Witnessing officer must be in accordan of Land Title Act 1994 eg Legal Practition			
P L Fish			
	signature		
PETA LAUREL FISH	G		
	full name		l G Johnson
SOLICITOR			
	qualification	22/11/2017	
Witnessing Officer	•	Execution Date	Grantee's Signature
(Witnessing officer must be in accordan	ce with Schedule 1		J

^{*} delete if not applicable

Title Reference [11567215]

(The terms and conditions of the agreement are to be set out here)



Guide for Completion of Form 29

Item 1 [29-4010]

Insert the full name(s) of the registered owner or lessee as grantor.

Item 2 [29-4020]

Insert the 'Lot on Plan' descriptions of all burdened and if applicable benefited lots, or leases under the *Land Act 1994* comprised in the profit a prendre.

Item 3 [29-4030]

Insert the full name(s) of the grantee(s) and tenancy (if applicable).

Item 4 [29-4040]

Insert the purpose of the profit a prendre.

Item 5 [29-4050]

Insert the termination date or a reference to the event that terminates the profit a prendre.

Item 6 [29-4060]

Insert monetary or other consideration.

Item 7 [29-4070]

Complete where indicated and execute as required.

[29-6000] deleted

Case Law [29-7000]

Nil.

Fees [29-8000]

Fees payable to the Titles Registry are subject to an annual review. Refer to the Titles Fee Calculator available online or see the current: [60-8000].

- 2Land Title Regulation; and
- 3Land Regulation.

Cross References and Further Reading

[29-9000]

Part 13 – Amendment of Lease, Easement, Mortgage, Covenant, Profit a prendre or Building Management Statement

Part 14 – General Request

Part 33 – Release of Covenant/Profit a prendre

Megarry and Wade, The Law of Real Property, 5th edn, London, Stevens, 1984

Bradbrook and Neave, Easements and Restrictive Covenants, Butterworths, 1986

Bradbrook, MacCallum and Moore, *Australian Real Property Law*, LBC Information Services, 1991

Notes in text [29-9050]

Note¹ – This part does not apply to water allocations.

Note² – This numbered section, paragraph or statement does not apply to State land.

Note³ – This numbered section, paragraph or statement does not apply to freehold land.

Part 30 – Mortgage Priority

Table of Contents

General Law	l
Amendment of Priority of Mortgages[30-0010]	l
Legislation	-
^{2, 3} Application of the <i>Land Title Act 1994</i> to the <i>Water Act 2000</i>	
Application of the Land Title Act 1994 to the Water Act 2000	
Reference to the Chief Executive in the Land Act 1994 Reference to the registrar of titles in the Land Title Act 1994 and Land Act 1994 and reference to the registrar of water allocations in the Water Act 2000	
Practice	
Amendment of Priority of Mortgages	
Order of Priority[30-2010]]
Multiple Mortgages[30-2020]]
Forms	
General Guide to Completion of Forms[30-4000]]
Guide to Completion of Form 30	
Item 1[30-4010]]
Item 2[30-4020]]
Item 3[30-4030]]
Item 4[30-4040]]
Item 5[30-4050]]
Item 6[30-4060]]
Duty[30-4070]]
Case Law]
Fees]
Cross References and Further Reading[30-9000]]
Notes in text [30-9050]	l

Part 30 – Mortgage Priority

General Law [30-0000]

Under the provisions of the *Land Title Act 1994* and the *Land Act 1994*, the priority of mortgages may be altered. Form 30 – Mortgage Priority is the appropriate form.

Amendment of Priority of Mortgages

[30-0010]

Section 177(1) of the Land Title Act 1994 and s. 297(1) of the Land Act 1994 provide that instruments or documents must be registered in the order in which they are lodged. Section 178(1) of the Land Title Act and s 298(1) of the Land Act provide that registered instruments or documents have priority according to when each of them were lodged and not according to when they were executed. Section 178(2) of the Land Title Act and s. 298(2) of the Land Act provide that an instrument or document is taken to be lodged on the date and at the time endorsed on the instrument or document by the Registrar unless the contrary is proved.

Section 77 of the Land Title Act and s. 344 of the Land Act allow the priority of registered mortgages to be amended by registration of a Form 30 – Mortgage Priority.

For further information see [30-2010] and [30-2020].

Legislation [30-1000]

^{2,3}Application of the Land Title Act 1994 to the Water Act 2000

Under the provisions of the Water Act, an interest or dealing may be registered in a way mentioned in the Land Title Act, subject to some exceptions.

A relevant interest or dealing may be registered in a way mentioned in the Land Title Act:

- (a) as if a reference to the freehold land register is a reference to the water allocations register; and
- (b) as if a reference to freehold land or land is a reference to a water allocation; and
- (c) as if a reference to a lot is a reference to a water allocation; and
- (d) with any other necessary changes.

Application of the Land Title Act 1994 to the Water Act 2000

Under the provisions of the Water Act, the Land Title Act applies to the registration of an interest or dealings for a water allocation on the water allocations register subject to some exceptions.

A relevant interest or dealing may be registered in a way mentioned in the Land Title Act and the Registrar of Water Allocations may exercise a power or perform an obligation of the Registrar of Titles under the Land Title Act:

(a) as if a reference to the Registrar of Titles were a reference to the Registrar of Water Allocations; and

- (b) as if a reference to the freehold land register were a reference to the water allocations register; and
- (c) as if a reference to freehold land or land were a reference to a water allocation; and
- (d) as if a reference to a lot were a reference to a water allocation; and
- (e) with any other necessary changes.

Reference to the Chief Executive in the Land Act 1994

The functions of the Chief Executive under the Land Act relating to the keeping of registers are carried out by the Registrar of Titles under delegation made under s. 393 of that Act.

Reference to the registrar of titles in the Land Title Act 1994 and Land Act 1994 and reference to the registrar of water allocations in the Water Act 2000

Refer to [0-8100] and [0-8200] and [0-8300].

Practice

Amendment of Priority of Mortgages

¶[30-2000] deleted

Order of Priority

[30-2010]

The Form 30 must specify the order of priority of all affected registered mortgages and be executed by all mortgages affected by the Form 30. On registration of the Form 30, the mortgages have priority in the order specified.

The granting of priority to a mortgage, over another that was registered before it, involves the grantor (the mortgage in the mortgage being postponed – hence 'giving priority') agreeing with the grantee (the mortgage receiving priority) to the re-arranged priority.

Multiple Mortgages [30-2020]

Where more than one mortgagee agrees to the priority of their mortgages being postponed in favour of another mortgagee, a separate Form 30 is not required for each postponed mortgage, provided the same title or group of titles are affected by all mortgages involved.

Details of all mortgages postponing priority and the one receiving priority are to be set out in Item 2. However, the grantee (mortgagee receiving priority) must execute separately with each grantor (mortgagee postponing priority) at Item 6. That is, if two mortgages postpone priority in favour of another, the correct number and order of executions would be:

- the first postponing mortgagee;
- the mortgagee receiving priority;
- the second postponing mortgagee; and
- the mortgagee receiving priority a second time.

Generally, multiple executions at Item 6 would require the use of a Form 20 – Schedule to accommodate all the executions.

Forms

General Guide to Completion of Forms

[30-4000]

For general requirements for completion of forms see part 59 – Forms.

MORTGAGE PRIORITY

FORM 30 Version 3

Land Title Act 1994, Land Act 1994 and Water Act 2000

Page 1 of 1

Dealing Number



OFFICE USE ONLY

Privacy Statement

Collection of information from this form is authorised by legislation and is used to maintain publicly searchable records. For more information see the Department's website.

Lodger (Name, address, E-mail & phone number) BEST & CO. 209 ADELAIDE STREET BRISBANE QLD 4000 info@bests.com.au

(07) 3227 2325

Lodger Code 459

1.	Priority particulars	2.	Consequent Order of Priority			
	Mortgage No. being postponed 700896408		Dealing Nos.	720000282		
	Mortgage No. receiving priority 720000282			700896408		
3.	Lot on Plan Description			Title Reference		
	LOT 33 ON RP67670			11943034		
4.	Grantor (Mortgagee of the mortgage being postponed)					
	XYZ SECURITIES PTY LTD ACN 400 736 948					
5.	Grantee (Mortgagee of the mortgage receiving priority)					
	ZZ ADVANCES PTY LTD ACN 307 489 643					
6.	Request/Execution					
The	Grantor grants to the Grantee the priority of mortgage	s as ir	ndicated in item :	2.		

Witnessing officer must be aware of his/her obligations under section 162 of the Land Title Act 1994

Witnessing Officer	•	Execution Date	Grantee's Signature
	qualification	15/10/2007	DAVID IAN HARRIS
		or full name of company to be shown	D Harris, Director/Secretary DAVID IAN HARRIS
	•	(seal)	D J Tomlins, Director DOUGLAS JOHN TOMLINS
(Witnessing officer must be in accordance with Scheo of Land Title Act 1994 eg Legal Practitioner, JP, C De			
Witnessing Officer	4	Execution Date	Grantor's Signature
JUSTICE OF THE PEACE (C.DEC) 89339) qualification	12/10/2007	Power of Attorney No. 701001010
ARNOLD DOUGLAS LIEN	full name		by its duly authorised attorney JAMES EDGAR BOURKE under
	Signature		XYZ SECURITIES PTY LTD

(Witnessing officer must be in accordance with Schedule 1 of Land Title Act 1994 eg Legal Practitioner, JP, C Dec)

Guide to Completion of Form 30

Item 1 [30-4010]

Insert dealing number of mortgages being postponed and receiving priority.

Item 2 [30-4020]

Show the consequent priority.

Item 3 [30-4030]

^{1,2}Freehold Description

The description of the relevant lot/s should always read 'Lot [no.] on [plan reference]'. Plan references must contain the appropriate prefix (eg 'SP' for a survey plan, 'RP' for a registered plan, 'BUP' for a building units plan, 'GTP' for a group titles plan or the relevant letters for crown plans). The area of the lot/s is not shown.

Lot on Plan Description Title reference e.g. 11223078

^{2,3}Water Allocation Description

Lot 27 on RP 204939

A water allocation should be identified as 'Water Allocation', 'Allocation' or 'WA'. All plans referring to water allocations are administrative plans. Administrative plan is abbreviated to AP as the prefix of the plan identifier.

e.g.	Lot on Plan Description	Title reference
	WA 27 on AP 7900	46012345

1,3State Land

The description of the relevant State tenure should always read 'Lot [no.] on [plan reference]'. Plan references must contain the appropriate prefix (e.g. 'CP' for crown plans).

e.g.	Lot on Plan Description	Title reference
	Lot 27 on CP LIV1234	46012345

Item 4 [30-4040]

Insert full name of grantor (mortgagee granting the priority).

Item 5 [30-4050]

Insert full name of grantee (mortgagee receiving the priority).

Item 6 [30-4060]

Execute as indicated.

Duty [30-4070]

There is no duty notation required.

¶[30-6000] deleted

Case Law [30-7000]

Nil.

Fees [30-8000]

Fees payable to the <u>registries Titles Registry</u> are subject to an annual review. Refer to the Titles Fee Calculator available online or see [60-8000].the current:

- 1,2 Land Title Regulation;
- 1,3 Land Regulation; and
- 2,3 Water Regulation.

Cross References and Further Reading

[30-9000]

Part 2 – Mortgage (National Mortgage Form)

Duncan and Vann, *Property Law and Practice*, Law Book Company Limited (loose-leaf service)

Queensland Conveyancing Law and Practice, CCH Australia Limited (loose-leaf service)

Notes in text [30-9050]

Note¹ – This numbered section, paragraph or statement does not apply to water allocations.

Note² – This numbered section, paragraph or statement does not apply to State land.

Note³ – This numbered section, paragraph or statement does not apply to freehold land.

¹Part 31 – Covenants

Table of Contents

General Law	[31-0000]
Legislation	[31-1000]
Reference to the registrar of titles in the Land Title Act 1994 and Land Act 1994	
Practice	[31-2000]
Types of covenants	[31-2020]
Purposes for which covenants may not be used	[31-2040]
Restrictions on other dealings	
Matters to be dealt with by easements	
Securing payment of money	
Planning schemes and development approval conditions	
Compliance with Legislation	[31-2060]
Requirements for a Covenant	[31-2100]
Survey requirements of a covenant over part of a lot or land	[31-2150]
Release of Covenant	[31-2200]
Amendment of Covenant	[31-2300]
Forms	
General Guide to Completion of Forms	[31-4000]
Guide to Completion of Form 31	
Item 1	[31-4010]
Item 2	[31-4020]
Item 3	[31-4030]
Item 4	[31-4040]
Item 5	[31-4050]
Duty	[31-4060]
Case Law	[31-7000]
Townsville Port Authority v Max Locke, Registrar of Titles [2004] QCA 294	
Fees	[31-8000]
Cross References and Further Reading	
Notes in text	[31-9050]

¹Part 31 – Covenants

General Law [31-0000]

A covenant is a voluntary agreement that creates an obligation by a deed entered into by the parties. Covenants may be of a positive nature in that they require the performance of an action. They may also be negative or restrictive, that is one of the parties is forbidden from undertaking or performing a specified action.

Chapter 6 Part 4 Division 8A of the *Land Act 1994* and Part 6 Division 4A of the *Land Title Act 1994* allow covenants to be registered in favour of the State, another entity representing the State, or a local government for the purposes specified in the legislation.

A covenant must be validly executed and include a description sufficient to positively identify the subject lots or land. It must also fully set out the agreed terms and conditions.

Both the covenantor (the owner of freehold land or holder of State owned land) and the covenantee (the State, an entity representing the State or a local government) must execute the covenant. If the land is leased from the State, under the Land Act the chief executive must give written approval to a covenant affecting that land.

Section 97A(2A) of the Land Title Act and s. 373A(4) of the Land Act provide that a covenant may be registered even if the covenantor and the covenantee are the same entity.

On registration, a covenant complying with the legislation attaches to the land and binds the owner or holder and all successors in title until it is released.

A registered covenant is taken not to be registered under the Land Act or the Land Title Act to the extent that it is inconsistent with the legislation.

<u>Legislation</u>

Reference to the registrar of titles in the Land Title Act 1994 and Land Act 1994

Refer to [0-8100] and [0-8200].

Practice [31-2000]

A covenant must be prepared in a Form 31 – Covenant.

²A document creating a covenant may only be registered if the written approval of the chief executive is obtained and lodged with the document (s. 373B(1)(d) of the *Land Act 1994*).

Types of covenants

[31-2020]

A covenant under the Land Title Act must:

- relate to the use of a lot or part of a lot; or
- relate to the use of a building built or proposed to be built on a lot; or

- be aimed directly at preserving a native animal or plant; or a natural or physical feature of the lot that is of cultural or scientific significance; or
- be for ensuring that all lots that are subject to the covenant are transferred together to another person (the lots subject to the covenant may be freehold, non-freehold or a combination of freehold and non-freehold); or
- be for ensuring that a lot and a registered lease for another freehold lot or part of a lot that are subject to the covenant are transferred together to another person.

A covenant under the Land Act must:

• be for ensuring that all other land that is subject to the covenant is transferred together to another person (the lots subject to the covenant may be freehold, non-freehold or a combination of freehold and non-freehold); or

if non-freehold land is the subject of a lease, other than a trustee lease, or is land over which a person holds a road licence, a covenant to which the land is subject may:

- relate to the use of the land or part of the land; or
- relate to the use of a building built or proposed to be built on a land; or
- be aimed directly at preserving a native animal or plant; or a natural or physical feature of the land that is of cultural or scientific significance.

'Use' covenants under s. 97A(3)(a) of the Land Title Act or s. 373A(5)(a) of the Land Act may be used to achieve a local government planning objective, provided they are consistent with the local government's planning scheme and any conditions of development approval, as well as complying with the Land Title Act and/or the Land Act.

Examples of 'use' covenants that are in compliance with the legislation include:

- that a building on the lot/land must be used for educational purposes
- that the covenant area must be used for noise attenuation purposes
- that a building on the lot/land is not to be used for residential purposes
- that the lot/land may be used only for organic farming
- that a building on the lot/land must not be used for a stated commercial purpose
- that the lot/land is to be used only for the purpose of construction of buildings used for the development of technology (a definition of 'buildings used for the development of technology' should be included)
- that the lot/land is to be used only for the purpose of construction of water-sensitive residential housing (a definition of 'water-sensitive residential housing' should be included).

A subsection is included in the legislation to identify 'use' covenants which are *not* allowed by the legislation. These include:

- the requiring of adherence to an architectural, construction or landscaping standard
- a statement, acknowledgement or obligation relating to the use of other lots or land

- a condition precedent to using a lot or land for a stated purpose or any purpose
- regulation of the conduct of the owner of a lot or land that is unrelated to, or is ancillary to, use of the lot or land.

For further clarification and explanation, covenants imposing the following conditions do not comply with the legislation:

- an obligation to ensure that vehicular access to a lot or land is gained from a named street (regulating conduct ancillary to use of the lot or land)
- an obligation to keep a fence painted blue (imposing a landscaping standard)
- an obligation to construct any house on the lot or land within a stated height limit, facing a particular direction, or using split level or elevated construction techniques (a construction or architectural standard and/or regulating conduct ancillary to the use of the lot or land)
- an obligation not to use a lot or land for residential purposes until it is connected to water services (a condition precedent).

'Preservation' covenants under s. 97A(3)(b) of the Land Title Act or s. 373A(5)(b) of the Land Act may be used as a tool to assist in the preservation of native animals and plants, and natural or physical features of cultural or scientific significance.

Examples of preservation covenants include:

- a covenant for the purpose of preserving native vegetation (imposing an obligation not to remove such vegetation)
- a covenant for the purpose of preserving a bora ring (imposing an obligation not to disturb the area containing the bora ring)
- a covenant for preserving the natural and physical features of the lot or land being the natural slope of the land in the covenant area
- a covenant for the purpose of preserving native plants and preserving the natural features of the lot or land, including the water and soil in accordance with a management plan (the management plan should be identified, but not included as part of the covenant).

An example of a covenant that does not comply with the legislation would be a covenant providing that earthworks on a lot shall not exceed a maximum height of 2.0 metres.

Covenants 'tying parcels of land' may be registered under s. 97A(3)(c) of the Land Title Act or s. 373A(5)(c) of the Land Act. An example is a covenant ensuring that the lots described in Item 2 of the Covenant are to be transferred to the same person.

Purposes for which covenants may not be used

[31-2040]

Restrictions on other dealings

Apart from a covenant under s. 97A(3)(c) of the Land Title Act or s. 373A(5)(c) of the Land Act, which impose restrictions on transferring land, a covenant cannot prevent the registered owner/covenantor or any other person from registering an interest in the subject lot or land.

For example, a covenant cannot prohibit the registered owner from granting a lease over the covenant area, nor from granting a lease except on specified terms. The following provisions would be unacceptable and unenforceable in a covenant:

- The Covenantor must not enter into any agreement for lease in respect of any part of the Covenant Area unless the lease is for a term not less than five years.
- The Covenantor must not grant any easement over the covenant area.

Matters to be dealt with by easements

Covenants may not provide for anything capable of being the subject of an easement. Example –

• a covenant acknowledging that a lot or land may be used for temporary parking.

Securing payment of money

Covenants may not secure the payment of money or money's worth under a condition of a development approval or an infrastructure agreement under the *Integrated Planning Act 1997* or the *Sustainable Planning Act 2009* or the *Planning Act 2016*. Example –

an obligation to pay to the local authority agreed infrastructure contributions.

Planning schemes and development approval conditions

A covenant may not be inconsistent with a planning scheme under the *Planning Act 2016* unless it was entered into as a condition of a development approval or an infrastructure agreement. Section 97A-(6A) of the *Land Title Act 1994* refers.

Under s. 107 of the Planning Act, a covenant entered into in connection with a development application is of no effect unless it is required under a development condition or an infrastructure agreement.

Earlier planning legislation included provisions to similar effect, for example, the *Sustainable Planning Act 1997* sections 87 and 349.

A covenant may not impose an obligation that is contrary to other legislation. For example, under section 66 of the Planning Act, a local authority must not require an access restriction strip as a condition of a development approval. Therefore a covenant such as the following would not be acceptable:

• The covenantor shall use the Covenant area to restrict access to lot 3 from Brown Street.

Compliance with Legislation

[31-2060]

A registered covenant is taken not to be registered under the *Land Title Act 1994* or the *Land Act 1994* to the extent that it is inconsistent with the legislation. Under s. 97AA of the Land Title Act and s. 373AB of the Land Act, the registration of covenants which are contrary to the legislation (e.g. pertaining to ancillary matters, landscaping and construction standards etc) would have no effect. Obligations described in such covenants may be conditions of development approval or contained in a local government's building code, but these are matters which depend on the Integrated Planning Act or the Sustainable Planning Act or the Planning Act, and are outside the scope of the Land Act and the Land Title Act. Under the Integrated Planning Act or the Sustainable Planning Act, development approvals and infrastructure agreements statutorily run with the land, and are binding on successors in title.

Requirements for a Covenant

[31-2100]

A covenant must contain the full particulars of all lots or land that are subject to it. The covenant must describe the undertaking given by the covenantor. To clarify the intent of a covenant, inclusion of reference to the relevant legislation is required (e.g. 'Pursuant to s. 97A(3)(a)(i) of the Land Title Act' or 'Pursuant to s. 373A(5)(a)(i) of the Land Act').

Survey requirements of a covenant over part of a lot or land

[31-2150]

A plan of survey or explanatory format plan is required to precede a covenant if the interest affects part of the lot or land. Building envelope sketches, diagrams, sketches and similar are not acceptable alternatives. If the covenant is for the whole of the lot or land, no plan is required.

Plans for a covenant must comply with directions 4.8.2 and 21 of the Registrar of Titles Directions for the Preparation of Plans. A plan must not describe a covenant as a 'Proposed Covenant' and there is no requirement for a covenant to be lodged immediately after the plan (see also part 21 – Plans and Associated Documents, esp. [21-2110]).

A covenant may be included with a survey of lots or land on a plan of subdivision.

Release of Covenant

[31-2200]

A covenant may be wholly or partly released by registering a Form 33 – Release of Covenant.

A partial release of covenant must clearly specify the extent to which the covenant is released.

A partial release of part of the area affected by a covenant must be defined on a survey plan (see the Registrar of Titles Directions for the Preparation of Plans for covenants).

A covenant that is for ensuring that lots or land remains in the same ownership can only be partially released if at least two lots or parcels of land remain subject to the covenant after the partial release.

The release of covenant must be signed by the covenantee (see also [33-2100]).

Amendment of Covenant

[31-2300]

Covenants may be amended by a Form 13 – Amendment. However, an amendment may not increase or decrease the area of land affected or add or remove a party. If non-freehold is involved, written approval of the amendment by the chief executive is required (see [13-2110]).

Forms

General Guide to Completion of Forms

[31-4000]

For general requirements for completion of forms see part 59 – Forms.

COVENANT

FORM 31 Version 3 Page 1 of 1

Dealing Number



OFFICE USE ONLY

Privacy Statement

Collection of information from this form is authorised by legislation and is used to maintain publicly searchable records. For more information see the Department's website.

Lodger (Name, address, E-mail & phone number) SMYTHE & CO. SOLICITORS 45 ADELAIDE STREET BRISBANE QLD 4000

mail@smytheco.com.au

(07) 3227 9850

Lodger Code 490

1. Covenaı	ntor
------------	------

JOHN DAVID BROWN

2. Description of Covenant / Lot on Plan

LOT 4 ON RP800006 LOT 5 ON RP800006 Title Reference

22331100 22331101

3. Covenantee

SMITHSON CITY COUNCIL

of Land Title Act 1994 eg Legal Practitioner, JP, C Dec)

4. Description of Covenant (include reference to relevant section of legislation)

PURSUANT TO SECTION 97A(3)(c) OF THE LAND TITLE ACT 1994

5. Execution

The Covenantor being the registered owner of the lot described in item 2 covenants with the Covenantee in respect of the covenant described in item 4 and:- *the attached schedule; *the attached schedule and document no.; document no.;

A D Lein

Witnessing officer must be aware of his/her obligations under section 162 of the Land Title Act 1994

signature		
ARNOLD DOUGLAS LEIN		
full name		
JUSTICE OF THE PEACE (C.DEC) 89339	13/9/2007	J D Brown
Witnessing Officer	Execution Date	Covenantor's Signature
(Witnessing officer must be in accordance with Schedule 1 of Land Title Act 1994 eg Legal Practitioner, JP, C Dec)		
signature		I L Hope
full name		Appointed Officer IAN LEO HOPE
qualification	15/9/2007	
Witnessing Officer (Witnessing officer must be in accordance with Schedule 1	Execution Date	Covenantee's Signature

^{*} delete if not applicable

COVENANT

FORM 31 Version 3 Page 1 of 1

Dealing Number



OFFICE USE ONLY

Privacy Statement

Collection of information from this form is authorised by legislation and is used to maintain publicly searchable records. For more information see the Department's website. Lodger (Name, address, E-mail & phone number) SMYTHE & CO. SOLICITORS 45 ADELAIDE STREET

BRISBANE QLD 4000

(07) 3227 9850

mail@smytheco.com.au

Lodger Code 490

1. Covenantor

JOHN DAVID BROWN

2. Description of Covenant / Lot on Plan

Title Reference

22331100

COVENANT A ON SP800106

3. Covenantee

SMITHSON CITY COUNCIL

4. Description of Covenant (include reference to relevant section of legislation)

PURSUANT TO SECTION 97A(3)(a) OF THE LAND TITLE ACT 1994

5. Execution

The Covenantor being the registered owner of the lot described in item 2 covenants with the Covenantee in respect of the covenant described in item 4 and:- *the attached schedule; *the attached schedule and document no.; document no.;

Witnessing officer must be aware of his/her obligations under section 162 of the Land Title Act 1994

A D Leinsignat	auro.	
ARNOLD DOUGLAS LEIN	uie	
JUSTICE OF THE PEACE (C.DEC) 89339	me cation 13/9/2007	J D Brown
Witnessing Officer	Execution Date	Covenantor's Signature
(Witnessing officer must be in accordance with Schedule 1 of Land Title Act 1994 eg Legal Practitioner, JP, C Dec)	ture	I L Hope
full na	me	Appointed Officer IAN LEO HOPE
Witnessing Officer (Witnessing officer must be in accordance with Schedule 1 of Land Title Act 1994 eg Legal Practitioner, JP, C Dec)	Execution Date	Covenantee's Signature

^{*} delete if not applicable

Guide to Completion of Form 31

Item 1 [31-4010]

Insert full name(s) of the covenantor, [registered owner(s) of freehold or holder(s) of non-freehold].

Item 2 [31-4020]

Insert the 'Lot on Plan' descriptions for all lots or land affected by the covenant.

If the covenant applies to only part of the lot or land, then the covenant must be described in a manner similar to the following:

'Covenant A on SP 123567'.

In such cases, a plan will be required to be lodged in the land registry. The plan may be a survey plan or, if the registrar approves, an explanatory plan may be used to graphically represent the area affected by the covenant (see Survey Requirements [31-2150]).

Item 3 [31-4030]

Insert the full name of the covenantee (i.e. the State, another entity representing the State or a local government).

Item 4 [31-4040]

Include a description of the covenant and the relevant statutory provision. A covenant must be pursuant to either (a) or (b) or (c) in s. 97A(3) of the *Land Title Act 1994* and/or 5(a) or 5(b) or 5(c) in s. 373A of the *Land Act 1994*. A covenant cannot be pursuant to more than one of these paragraphs, although more than one covenant may be registered over the same lot or land for different purposes. Examples –

- 'Pursuant to s. 97A(3)(a)(ii) of the Land Title Act any building on the lot may only be used for residential purposes.'
- 'Pursuant to s. 97A(3)(b)(i) of the Land Title Act and the terms of the attached Schedule.'
- 'Pursuant to s. 97A(3)(a)(i) of the Land Title Act relating to the use of the lot in terms of the attached Schedule.'
- 'Pursuant to s. 373A(5)(c)(ii) of the Land Act and/or s. 97A(3)(c) of the Land Title Act relating to the future transfer of lots to a single ownership.' In instances where a covenant binds multiple tenure types (e.g. Road Licence and freehold land) reference to both Acts must be shown.

If space in item 4 is insufficient the description of the covenant may be set out in a Form 20 – Schedule attached to the Form 31, in which case the panel should refer to the Schedule.

The covenant must include a statement of its purpose. In the first example above, the purpose is stated in item 4. If the statement of purpose is not in item 4, then it must be included in the Schedule.

Item 5 [31-4050]

Covenants must be validly executed by the covenantor and covenantee (the State, another entity representing the State or a local government).

For execution by a local government see [61-3200]. Execution on behalf of the State or an entity representing the State must be in accordance with relevant legislation.

A covenant that involves non-freehold land must have the written approval of the chief executive. Such requirement is in addition to it being executed for and on behalf of the State of Queensland.

Duty [31-4060]

There is no duty notation required on a Form 31 – Covenant.

[31-6000] deleted

Case Law [31-7000]

Townsville Port Authority v Max Locke, Registrar of Titles [2004] QCA 294

In this case the Queensland Court of Appeal considered the meaning of 'relate to the use of' a lot, part of a lot or a building in s. 97A(3)(a). Williams J stated:

'to be registrable the covenant must relate to a purpose for which a building proposed to be built on the lot can be used or otherwise be related to a use to be made or not to be made of that land.'

Fees [31-8000]

Fees payable to the Titles Registry are subject to an annual review. Refer to the Titles Fee Calculator available online or see the-current[60-8000].:

- 1,3 Land Title Regulation; or
- 1,2 Land Regulation.

Cross References and Further Reading

[31-9000]

Part 13 – Amendment of Lease, Easement, Mortgage, Covenant, Profit a prendre or Building Management Statement

Part 33 – Release of Covenant/Profit a prendre

Notes in text [31-9050]

- Note 1 This part does not apply to water allocations.
- Note ² This numbered section, paragraph or statement does not apply to freehold land.
- Note ³ This numbered section, paragraph or statement does not apply to State land.

¹Part 32 – Building Management Statements

Table of Contents

General Law	[32-0000]
Legislation	[32-1000]
Reference to the registrar of titles in the Land Title Act 1994 and Land Act 19	
Practice	
Requirements of Building Management Statement	[32-2000]
Amendment of Building Management Statement	[32-2040]
Extinguishment of Building Management Statement	[32-2050]
Forms	
General Guide to Completion of Forms	[32-4000]
Guide to Completion of Form 32	
Item 1	[32-4010]
Item 2	[32-4020]
Item 3	
Duty	
Case Law	[32-7000]
Fees	[32-8000]
Cross References and Further Reading	[32-9000]
Notes in text	[32-9050]

¹Part 32 – Building Management Statements

General Law [32-0000]

A building management statement (BMS) is an instrument/document by which the registered owners of lots or lessees under the *Land Act 1994* in a development agree to reciprocal provisions that benefit and burden their lots (s. 54A(2)(b) of the *Land Title Act 1994* and s. 294B(2)(b) of the Land Act).

A BMS is analogous to reciprocal easements with management covenants.

A BMS must provide for the supply of utility services, access, support and shelter and insurance arrangements. They may also contain provisions for a range of administrative matters as set out in s. 54C(2) of the Land Title Act and s. 294D(2) of the Land Act.

A BMS affecting freehold and non freehold land may be dealt with under s. 54J of the Land Title Act and s. 294J of the Land Act.

A BMS under the Land Act only applies to transport land as defined in Schedule 6 of the Land Act (s. 294A of the Land Act).

For a BMS to be registered it must:

• identify the lots to which it applies (s. 54A(2)(a) of the Land Title Act or s. 294B(2)(a) of the Land Act) (the term lot is taken to include common property s. 41C of the Land Title Act);

and have for freehold land:

- at least one of the lots entirely or partly **contained**, in one or more buildings; or
- at least one of the lots entirely or partly **containing**, one or more buildings (s. 54A(3) of the Land Title Act);

and have for transport land under the Land Act:

- each lot entirely or partly **contained**, in one or more buildings; or
- each lot entirely or partly **containing**, one or more buildings (s. 294B(3) of the Land Act);

and must comprise:

- at least two volumetric format lots; or
- one or more volumetric format lots **and** one or more standard format lots (s. 54B(2) of the Land Title Act or s. 294C(2) of the Land Act); (s. 54B(3) of the Land Title Act provides that in s. 54B a reference to standard format lot or volumetric format lot is taken to include a reference to common property, providing the common property is created on registration of a building format plan or volumetric format plan);

and,

• the lots must form a single continuous area of land (s. 54AA of the Land Title Act or s. 294BA of the Land Act).

A BMS may be registered even if all of the lots to which it applies are registered in the name of a single owner or lessee under the Land Act.

On registration, a reference to the BMS is recorded on the title for every lot involved. Examination undertaken by the Registrar will generally involve addressing compliance with the mandatory requirements only.

A BMS can be amended by registering an amendment, however, every owner of the lots or lessee under the Land Act to which it applies must sign the amendment. The lots to which it applies cannot be changed by amendment see part 13, esp. ¶[13-2150].

A BMS is not automatically extinguished if one person becomes the registered owner or lessee under the Land Act of all the lots to which it applies. Extinguishment of a BMS only occurs on registration of an extinguishment signed by the registered owners or lessees under the Land Act of all lots involved see part 34, esp. ¶[34-2000].

Legislation

[32-1000]

Reference to the registrar of titles in the Land Title Act 1994 and Land Act 1994

Refer to [0-8100] and [0-8200].

Practice

Requirements of Building Management Statement

[32-2000]

A BMS that is to be registered against the title to the lots involved must be prepared in a Form 32 – Building Management Statement.

For further information see $\P[32-0000]$.

A BMS must contain provisions that benefit and burden the lots to which it applies and the lots must be wholly or partly contained in, or wholly or partly contain a building. The BMS must be signed by the registered owner or the lessee under the *Land Act 1994* of every lot. If the lots form part of a community titles scheme the body corporate of the scheme is taken to be the registered owner and may sign the statement (s. 54I(b) of the *Land Title Act 1994*).

Every BMS **must** contain provisions for the supply of services, access, support and shelter and insurance arrangements.

They **may** also contain provisions about:

- the establishment and operation of a management group;
- the imposition of levies and how levied amounts are to be kept and spent;
- property maintenance;
- architectural and landscaping standards;
- the resolution of disputes;
- rules for services and facilities common to lots;

- administrative arrangements;
- extinguishment;
- proposed future development.

Dispute resolution provisions, if included, may include referral for arbitration other than to a court, however, they may not preclude final determination by a court of competent jurisdiction. Optional provisions may be set out in an attached schedule or in a registered standard terms document.

Rights of access, support and shelter or any other right that is included in a BMS that would appear to be in the nature of an easement, operate and are effective without the registration of any further instrument/document.

Amendment of Building Management Statement

[32-2040]

A BMS may be amended by registering an amendment that is prepared in a Form 13 – Amendment (see $\{13-2150\}$).

Extinguishment of Building Management Statement

[32-2050]

A BMS may be extinguished or partially extinguished by registering an extinguishment in Form 34 – Extinguishment of Building Management Statement (see part 34).

Forms

General Guide to Completion of Forms

[32-4000]

For general requirements for completion of forms see part 59 – Forms.

QUEENSLAND TITLES REGISTRY Land Title Act 1994 and Land Act 1994

BUILDING MANAGEMENT STATEMENT

FORM 32 Version 3 Page 1 of 1

Dealing Number



OFFICE USE ONLY

Privacy Statement

Collection of information from this form is authorised by legislation and is used to maintain publicly searchable records. For more information see the Department's website.

Lodger (Name, address, E-mail & phone number) SMYTHE & CO. **SOLICITORS 45 ADELAIDE STREET**

BRISBANE QLD 4000

info@smytheco.com.au

(07) 3227 9850

Lodger Code 490

Registered Owners/State Lessees

HIGHRISE DEVELOPMENT PTY LTD ACN 124 123 457

2. Lot on Plan Description of affected **Title Reference** land

LOT 143 ON SP900567 50002571 LOT 144 ON SP900567 50002572

3. **Execution**

The Registered Owners/State Lessees of the lots referred to in item 2 reciprocally grant and agree to the terms and conditions of the Building Management Statement contained in:- *the attached schedule; *the attached schedule and document no.; *document no. 700587641.

Witnessind	ı officer	must be	aware o	f his/her	obligations	under	section	162 o	f the L	and '	Title A	ct 19	99

signature	(seal) or Full name	W Smith, Director WILLIAM THOMAS SMITH
full name	of company to be shown 20/11/2007	P Jones, Secretary PAUL JOHN JONES
Witnessing Officer (Witnessing officer must be in accordance with Schedule 1 of Land Title Act 1994 eg Legal Practitioner, JP, C Dec)	Execution Date	Registered Owner's/ State Lessee's Signature
signaturefull name		
Witnessing Officer (Witnessing officer must be in accordance with Schedule 1 of Land Title Act 1994 eg Legal Practitioner, JP, C Dec)	/ / Execution Date	Registered Owner's/ State Lessee's Signature

^{*} delete if not applicable

Guide to Completion of Form 32

Item 1 [32-4010]

Insert the full name(s) of the registered owner(s) or lessee(s) under the *Land Act 1994* and refer to the lots in Item 2 by parcel number.

Item 2 [32-4020]

Insert the 'Lot on Plan' descriptions of all lots comprised in the BMS with a parcel reference to identify each with one or more of the registered owners or lessees under the *Land Act 1994* in Item 1.

Item 3 [32-4030]

The registered owner(s) or lessee(s) under the *Land Act 1994* must complete and execute as required.

Duty [32-4040]

A duty notation is not required on a Form 32 – Building Management Statement.

¶[32-6000] deleted

Case Law

Nil.

Fees [32-8000]

Fees payable to the Titles Registry are subject to an annual review. Refer to the Titles Fee Calculator available online or see [60-8000].the current:

- <u>⁴</u> Land Title Regulation; and
- 3Land Regulation.

Cross References and Further Reading

[32-9000]

Part 13 – Amendment of Lease, Easement, Mortgage, Covenant, Profit a prendre or Building Management Statement

Part 34 – Extinguishment of Building Management Statement

Notes in text [32-9050]

- Note ¹ This part does not apply to water allocations.
- Note ² This numbered section, paragraph or statement does not apply to State land.
- Note ³ This numbered section, paragraph or statement does not apply to freehold land.

¹Part 33 – Release of Covenant/Profit a prendre

Table of Contents

General Law	[33-0000]
Legislation	[33-1000]
Reference to the registrar of titles in the Land Title Act 1994 and Land	<u>Act 1994</u>
Practice	[33-2000]
Release of Covenant	[33-2100]
Release of Profit a prendre	[33-2200]
Forms	
General Guide to Completion of Forms	[33-4000]
Guide to Completion of Form 33	
Item 1	[33-4010]
Item 2	[33-4020]
Item 3	[33-4030]
Item 4	
Item 5	
Case Law	
Fees	[33-8000]
Cross References and Further Reading	[33-9000]
Notes in text	[33-9050]

¹Part 33 – Release of Covenant/Profit a prendre

General Law [33-0000]

A covenant or profit a prendre that is registered in the Registry creates a charge over the lot(s) or land described in it and requires compliance with the obligations contained in the instrument or document.

The grantee may execute a release of a covenant or profit a prendre and on registration in the Land Registry, the charge is discharged to the extent shown in the release.

<u>Legislation</u>

Reference to the registrar of titles in the Land Title Act 1994 and Land Act 1994

Refer to [0-8100] and [0-8200].

Practice [33-2000]

The appropriate form for a release of either a covenant or a profit a prendre is a Form 33 – Release of Covenant/Profit a prendre.

Release of Covenant

[33-2100]

A covenant may be wholly or partly released by registering a Form 33 – Release of Covenant.

A partial release of covenant must clearly specify the extent to which the covenant is released. If a covenant restricted several uses and was to be released from less than all of the uses, the use to be released can be described verbally and that description of an obligation may be included in item 5 of the Form 33 or if insufficient space, in a Form 20 – Enlarged Panel annexed to the Form 33.

For a partial release of part of the area affected by a covenant the area being released or the area not being released must be defined on a survey plan (see the Registrar of Titles Directions for the Preparation of Plans for the requirements for a plan for an area for a covenant).

A covenant that is for ensuring that lots or land remains in the same ownership can only be partially released if at least two lots or parcels of land remain subject to the covenant after the partial release.

The release must be signed by the covenantee.

Release of Profit a prendre

[33-2200]

Under the provisions of ss. 97L(1) and (2) of the *Land Title Act 1994* or ss. 373O(1) and (2) of the *Land Act 1994* a profit a prendre may be released to the extent shown in the release.

A profit a prendre may be partially released i.e. so far as it relates to:

part of the land; or

• some of the substances that may be taken from the land. For example, a profit that entitles a party to take trees and gravel might be partially released so that the trees are excluded leaving only the right to take gravel.

The release must clearly specify the extent to which the profit a prendre is being released.

If the release does not release the whole of the land from the profit a prendre, the area being discharged or the area not being discharged must be defined on a survey plan.

A Form 33 – Release of Covenant/Profit a prendre signed by the covenantee/grantee must be lodged to register a release of a profit a prendre.

Lodgement fees are payable.

A release of a profit a prendre requires a duty notation.

Forms

General Guide to Completion of Forms

[33-4000]

For general requirements for completion of forms see part 59 – Forms.

RELEASE OF COVENANT/ PROFIT A PRENDRE

Duty Imprint

FORM 33 Version 3 Page 1 of 1

Dealing Number



OFFICE USE ONLY

Privacy Statement

Collection of information from this form is authorised by legislation and is used to maintain publicly searchable records. For more information see the Department's website.

1.	Type/Dealing No. of instrument/document being released	Lodger (Name, address, E-mail & phone number SMYTHE & CO. SOLICITORS	Code 490
	Type of Instrument/Document PROFIT A PRENDRE	45 ADELAIDE STREET BRISBANE QLD 4000	
	Dealing Number 723651098	mail@smytheco.com.au (07) 3227 9850	
2.	Lot on Plan Description	Title Re	eference
	LOT 33 ON RP587601	115672	:15
	LOT 34 ON RP587601	115672	:16
3.	Grantor/Covenantor		
	KRISTINA MARIA JOHNSON		
4.	Grantee/Covenantee		
	IVAN GEORGE JOHNSON		
5.	Execution by Grantee/Covenantee		
*F	ull Surrender		
	e Grantee/Covenantee releases the covenant /profit a preringuished.	ndre in item 1 so that the covenant /profit a pr	endre is
*Pa	artial Surrender		
Th	e Grantee/Covenantee releases the covenant/profit a prer	ndre in item 1 so far as relates to the land in	item 2:-
*sc	far as relates to a part of the land being		
*sc	o far as relates to the substance taken from the land being		
*de	lete if not applicable		
	Witnessing officer must be aware of his/her obliga	itions under section 162 of the Land Title	Act 1994
PL	- Fish		
	signature		
7E	TA LAUREL FISHfull name	I G John	son
SC	LICITOR		
	gualification	15/11/2007	

Execution Date

Grantee's/Covenantee's Signature

(Witnessing officer must be in accordance with Schedule 1 of Land Title Act 1994 eg Legal Practitioner, JP, C Dec)

Witnessing Officer

Guide to Completion of Form 33

Item 1 [33-4010]

Insert the type of instrument/document and dealing number of the instrument/document to be released.

Item 2 [33-4020]

The description of the lot should be 'Lot [number] on [Plan reference]'. The 'Title Reference' for each lot must also be completed.

Item 3 [33-4030]

Insert the full name of the covenantor/grantor.

Item 4 [33-4040]

Insert the full name of the covenantee/grantee.

Item 5 [33-4050]

Complete and execute where indicated.

¶[33-6000] deleted

Case Law [33-7000]

Nil.

Fees [33-8000]

Fees payable to the Titles Registry are subject to an annual review. Refer to the Titles Fee Calculator available online or see [60-8000].the current:

- Land Title Regulation; and
- Land Regulation.

Cross References and Further Reading

[33-9000]

Part 13 – Amendment of Lease, Easement, Mortgage, Covenant, Profit a prendre or Building Management Statement

Part 29 – Profit a prendre

Part 31 – Covenants

Notes in text [33-9050]

Note ¹ – This part does not apply to water allocations.

Note ² – This numbered section, paragraph or statement does not apply to freehold land.

Note ³ – This numbered section, paragraph or statement does not apply to State land.

¹Part 34 – Extinguishment of Building Management Statements

Table of Contents

General Law	[34-0000]
Legislation	[34-1000]
Reference to the registrar of titles in the Land Title Act 1994 and Land A	
Practice	[34-2000]
Forms	
General Guide to Completion of Forms	[34-4000]
Guide to Completion of Form 34	
Item 1	[34-4010]
Item 2	[34-4020]
Item 3	[34-4030]
Item 4	[34-4040]
Case Law	[34-7000]
Fees	[34-8000]
Cross References and Further Reading	[34-9000]
Notes in text	

¹Part 34 – Extinguishment of Building Management Statements

General Law [34-0000]

A building management statement (BMS) may be extinguished or partially extinguished by registering an extinguishment. Extinguishment or partial extinguishment only occurs on registration of an extinguishment that is signed by every registered owner or lessee under the *Land Act* 1994 of all of the lots to which the BMS applies.

A BMS is not automatically extinguished if one person becomes the owner of all the freehold lots or the lessee of all the lots under the *Land Act 1994* to which it applies.

Legislation [34-1000]

Reference to the registrar of titles in the *Land Title Act 1994* and *Land Act 1994*

Refer to [0-8100] and [0-8200].

Practice [34-2000]

An extinguishment or partial extinguishment of a BMS is prepared in a Form 34 – Extinguishment of Building Management Statement.

A BMS may be partially extinguished to remove a lot that is not contained in, or does not contain, a building or part of a building.

For a full or partial extinguishment, the registered owner(s) of all the freehold lots or lessee(s) of all the lots under the *Land Act 1994* to which the BMS applies must execute the BMS. However, where lots affected by the BMS form part of a community titles scheme the extinguishment may be signed by the body corporate. A certified copy of the resolution agreeing to the extinguishment of the BMS is to be deposited with the extinguishment.

For a full extinguishment of a BMS, the consents of all registered mortgagees to which the BMS applies are required (s. 54H(4)(b) of the Land Title Act or s. 294I(4)(b) of the Land Act). For a partial extinguishment, only the consents of registered mortgagees of lots to be removed from the BMS are required (s. 54H(4)(a) of the Land Title Act or s. 294I(4)(a) of the Land Act).

A BMS is not extinguished automatically if all of the lots come into common ownership. If all lots do come into common ownership and the owner(s) or lessees(s) under the Land Act intend to extinguish the BMS, an extinguishment must be lodged and registered.

Forms

General Guide to Completion of Forms

[34-4000]

For general requirements for completion of forms see part 59 – Forms.

QUEENSLAND TITLES REGISTRY Land Title Act 1994 and Land Act 1994

EXTINGUISHMENT OF BUILDING MANAGEMENT STATEMENT

FORM 34 Version 3 Page 1 of 1

Code

490

Dealing Number



OFFICE USE ONLY

Privacy Statement

Collection of information from this form is authorised by legislation and is used to maintain publicly searchable records. For more information see the Department's website.

Lodger (Name, address, E-mail & phone number) Lodger SMYTHE & CO.

SOLICITORS 45 ADELAIDE STREET BRISBANE QLD 4000 mail@smytheco.com.au (07) 3227 9850

 Dealing number of instrument/document being extir 	inguished
---	-----------

723568901

Lot on Plan Description of affected **Title Reference** land LOT 143 ON SP900567 5002571 LOT 144 ON SP900567 5002572

Registered Owners/State Lessees

of Land Title Act 1994 eg Legal Practitioner, JP, C Dec)

HIGHRISE DEVELOPMENT PTY LTD ACN 124 123 457

4. Execution

The Registered Owners/State Lessees identified in item 3 agree to the extinguishment of the building management statement in item 1.

Witnessing officer must be aware of his/her obligations under section 162 of the Land Title Act 1994

W Smith, Director (seal) WILLIAM THOMAS SMITHsignature or Full name of companyfull name to be shown P Jones, Secretary PAUL JOHN JONESqualification 25/11/2007 Witnessing Officer **Execution Date** Registered Owner's/ (Witnessing officer must be in accordance with Schedule 1 **State Lessee's Signature** of Land Title Act 1994 eg Legal Practitioner, JP, C Dec)signaturefull namequalification / / Witnessing Officer **Execution Date** Registered Owner's/ State Lessee's Signature (Witnessing officer must be in accordance with Schedule 1

Guide to Completion of Form 34

Item 1 [34-4010]

Insert the dealing number of the BMS to be extinguished.

Item 2 [34-4020]

Insert the 'Lot on Plan' descriptions of all lots comprised in the BMS with a parcel reference to identify each with one or more of the registered owners or lessee(s) under the *Land Act 1994* in Item 3.

Item 3 [34-4030]

Insert the full name(s) of all registered owner(s) or lessee(s) under the *Land Act 1994* and refer to the lots in Item 2 by parcel number.

Item 4 [34-4040]

Execute as required.

¶[34-6000] deleted

Case Law [34-7000]

Nil.

Fees [34-8000]

Fees payable to the Titles Registry are subject to an annual review. Refer to the Titles Fee Calculator available online or see [60-8000].the current:

- Land Title Regulation; and
- ⁴Land Regulation.

Cross References and Further Reading

[34-9000]

Part 20 – Schedule, Enlarged Panel, Additional Page or Standard Terms Document

Part 32 – Building Management Statements

Notes in text [34-9050]

Note 1 – This part does not apply to water allocations.

Note ² – This numbered section, paragraph or statement does not apply to State land.

Note ³ – This numbered section, paragraph or statement does not apply to freehold land.

¹Part 36 – Carbon Abatement Interest

Table of Contents

General Law	[36-0000]
Legislation	[36-1000]
Reference to the registrar of titles in the Land Title Act 1994 and Land Act 1994	
Practice	
Requirements of a Carbon Abatement Interest	[36-2000]
Additional Requirements	[36-2050]
Surrender of a Carbon Abatement Interest	[36-2100]
Removing a Carbon Abatement Interest	[36-2200]
Amending a Carbon Abatement Interest	[36-2300]
Forms	
General Guide to Completion of Forms	[36-4000]
Guide for Completion of Form 36	
Item 1	[36-4010]
Item 2	[36-4020]
Item 3	[36-4030]
Item 4	[36-4040]
Item 5	[36-4050]
Item 6	[36-4060]
Case Law	[36-7000]
Fees	[36-8000]
Cross References and Further Reading	[36-9000]
Notes in text	[36-9050]

¹Part 36 – Carbon Abatement Interest

General Law [36-0000]

A carbon abatement interest is an interest in land which is created under legislation upon registration of a Form 36 – Carbon Abatement Interest. A carbon abatement interest provides for the exclusive legal right to the economic benefits of carbon sequestration on the land. A carbon abatement interest may be granted in land which is freehold, State leasehold, unallocated State land, State forest or reserve.

The provisions below provide for the creation and registration of carbon abatement interests.

- Land Act 1994 Chapter 6 Part 4 Division 8C
- Land Title Act 1994 Part 6 Division 4C
- Forestry Act 1959 Part 6C

A carbon abatement interest in freehold land is registered under the registration provisions of the Land Title Act while a carbon abatement interest in any non-freehold land is registered under the registration provisions of the Land Act.

In relation to non-freehold land with respect to carbon abatement interests, the term 'owner' is defined in s. 373R of the Land Act.

The grantor and grantee of a proposed carbon abatement interest may be the same person.

For freehold land, exclusive of a deed of grant in trust, the owner of the land holds the right to the carbon in the carbon abatement product. For non-freehold land (including unallocated State land) and deeds of grant in trust, the State, pursuant to s. 21 of the Land Act, issues the tenure subject to conditions and one of those conditions is the reservation of the right to the carbon in the carbon abatement product, to the State.

A carbon abatement interest may be created over the whole of a lot or part of a lot.

A carbon abatement interest may only be registered if:

- (a) the proposed grantor of the interest is the owner of the land; and
- (b) the registrar/chief executive is satisfied the owner (proposed grantor) is the holder of the right to deal with the carbon abatement product for the land; and
- (c) all holders of a registered interest in the land whose interest may be affected by the proposed carbon abatement interest consent to the proposed grant;
- (d) there are no existing carbon abatement interests registered for part of the land to which the proposed carbon abatement interest relates

Once created, a carbon abatement interest may be amended, transferred, mortgaged, surrendered or passed to a beneficiary of the holder's interest in the land.

A holder of a carbon abatement interest may apply to the administrator of a Commonwealth scheme for the declaration of an offsets project as an eligible offsets project on land under the *Carbon Credits (Carbon Farming Initiative) Act 2011* (Cth). (See [52-0125]).

Legislation [36-1000]

The functions of the Chief Executive under the *Land Act 1994* relating to the keeping of registers are carried out by the Registrar of Titles under delegation made under s. 393 of that Act.

Reference to the registrar of titles in the Land Title Act 1994 and Land Act 1994

Refer to [0-8100] and [0-8200].

Practice

Requirements of a Carbon Abatement Interest

[36-2000]

A carbon abatement interest is created by registering a Form 36 – Carbon Abatement Interest.

The grantor must be the registered owner of the freehold land or the owner of the non-freehold land which is to be the subject of the carbon abatement interest.

A carbon abatement interest may be registered over freehold land or non-freehold land (unallocated State land, State leasehold, State forest or reserves).

The grantee is the proposed holder of the carbon abatement interest and must be a person or legal entity that is entitled to hold an interest in land. The grantee may be the same person or entity as the grantor.

A termination date or an event that is certain must be stated and should allow a period of either 25 years or at least 100 years.

The full details of the consideration must be shown.

The terms of the carbon abatement interest must be set out in an attached schedule, a standard terms document or both. The standard terms document referred to must be of the appropriate class of document and must also be first registered.

The grantor and the grantee must properly execute the form and have the execution witnessed where necessary.

A duty notation is required.

Additional Requirements

[36-2050]

Consent by Person with an Affected Registered Interest

A consent on Form 18 – General Consent from each person with a registered interest in the land whose interest may be affected by the proposed carbon abatement interest must be deposited.

Part of the Land

A plan of survey must be lodged and registered to identify the area the subject of a carbon abatement interest where the carbon abatement interest is for part of a lot. A plan must not describe a carbon abatement interest as proposed. There is no requirement for a carbon abatement interest to be lodged immediately after the plan. Survey plan requirements for a

carbon abatement interest over part of a lot are set out in the Registrar's Directions for the Preparation of Plans. For further information see [21-2115].

Minister's Consent where Interest is in Non-Freehold Land and Freehold Land held as Deed of Grant in Trust

The consent of the relevant Minister on Form 18—General Consent is required to be deposited:

- (a) if a lessee is granting the carbon abatement interest and the land is within a State forest, timber reserve or forest entitlement area—the Minister administering the *Forestry Act* 1959; and
- (b) if the proposed carbon abatement interest is in, freehold land held as a deed of grant in trust, land subject to a lease or land subject to a licence or a reserve—the Minister administering the *Land Act 1994*.

Alternatively, if the State is a party to the Carbon Abatement Interest (i.e. a grantor), the consent on a Form 18 is not required.

Interest granted by the Lessee of a Term Lease or Licensee of an Occupational Licence

If the carbon abatement interest is being granted by the lessee or licensee and the proposed term of the carbon abatement interest is for a period greater than the remaining term of the lease or licence e.g. the term lease is for 30 years and the carbon abatement interest is for 100 years, the State must be a party to the interest and approve the terms of the document (s. 373V of the *Land Act 1994*). The Form should be completed as indicated at [36-4010 to 36-4070] with the following variatons:

- Item 1 of the form must show the lessee and licensee **and** The State of Queensland (represented by [name of department]) as reversionary owner as grantors (e.g. Bill Smith and The State of Queensland [represented by the Department of Natural Resources and Mines] as reversionary owner);
- Item 6 may refer to a standard terms document that contains details identifying what will happen to the carbon abatement interest on ending of the term lease or licence; and
- Item 6 must be executed by the the lessee/licensee **and** The State of Queensland (represented by [name of department]) as grantors.

Interest granted over a Perpetual lease, a Reserve or a Deed of Grant in Trust

• If the carbon abatement interest is being granted by the lessee of a perpetual lease, or the trustee of a reserve or the trustee of a deed of grant in trust, the form should be completed as indicated in part [36-4010] to [36-4070].

The Minister administering the *Land Act 1994* must approve the terms of the document on a Form 18—General Consent.

Interest granted by the Lessee of a Term Lease where the Lease has been granted over a State Forest

If the carbon abatement interest is being granted by the lessee of a term lease over a State forest and the proposed term of the carbon abatement interest is for a period greater than the remaining term of the lease e.g. the term lease is for 30 years and the carbon abatement interest is for 100 years, the State must be a party to the interest and approve the terms of the document (s. 373V of the *Land Act 1994*). In these instances two Form 36 – Carbon Abatement Interests are required to be lodged, with one Form 36 identifying the grantor as the lessee of the term lease recorded over the State lease title and the second Form 36 identifying the grantor as the State of Queensland (represented by [name of department]) recorded over the State Forest title. The

Forms should be completed as indicated in part [36-4010] to [36-4070] of the Land Title Practice Manual with the following variations:

- Item 1 of the first Form 36 must show the lessee as the grantor and Item 1 of the second Form 36 must show the State of Queensland (represented by [name of department]) as the grantor;
- Item 6 of the first Form 36 may refer to a standard terms document identifying what will happen to the carbon abatement interest on the lessee ceasing to be the lessee; and
- Item 6 of the first Form 36 must be executed by the lessee and Item 6 of the second Form 36 must be executed by the State of Queensland (represented by [name of department]) as grantors.

The Minister administering the *Forestry Act 1959* must approve the terms of the first Form 36 on a Form 18—General Consent.

Note: When a carbon abatement interest, granted over a term lease over a State forest, is being either fully or partially surrendered, two Form 37s are required to be lodged with one Form 37 dealing with the surrender from the State lease title and the other Form 37 dealing with the surrender from the State forest title.

Interest granted by the State of Queensland over Unallocated State land

• If the carbon abatement interest is being granted by the State, the form should be completed as indicated in part [36-4010] to [36-4070].

Surrender of a Carbon Abatement Interest

[36-2100]

A carbon abatement interest may be surrendered by registering a Form 37 – Surrender of Carbon Abatement Interest. The interest may be partially surrendered to the extent shown in the form or fully surrendered.

For more information see part 37 – Surrender of Carbon Abatement Interest.

Removing a Carbon Abatement Interest

[36-2200]

Where a request is made, a carbon abatement interest may be removed from the relevant title:

- where the period of time for which the interest was intended to exist has ended (as stated at Item 4 of the Form 36); or
- where an event upon which the interest was intended to end has happened (as stated at Item 4 of the Form 36); or
- under an Act of the Commonwealth.

For more information see part 14 – General Request, esp. ¶[14-3015]).

Amending a Carbon Abatement Interest

[36-2300]

A carbon abatement interest may be amended by registration of a Form 13 – Amendment of Carbon Abatement Interest.

For more information see part 13 – Amendment of Lease, Easement, Mortgage, Covenant, Profit a prendre, Building Management Statement or Carbon Abatement Interest, esp. ¶[13-2160].

Forms

General Guide to Completion of Forms

[36-4000]

For general requirements for completion of forms see part 59 – Forms.

CARBON ABATEMENT INTEREST

Duty Imprint

FORM 36 Version 1 Page 1 of 2

Dealing Number

OFFICE USE ONLY

Privacy Statement

Collection of information from this form is authorised by legislation and is used to maintain publicly searchable records. For more information see the Department's website.

Grantor **Lodger** (Name, address, E-mail & phone number) Lodger Code **BILL JONES** JONES & CO SOLICITORS (if any) 54 ADELAIDE STREET 490 THE STATE OF QUEENSLAND (REPRESENTED BY **BRISBANE QLD 4000** THE DEPARTMENT OF NATURAL RESOURCES AND mail@jonesco.com.au MINES) AS REVERSIONARY OWNER (07) 3227 9850 **Description of Carbon Abatement Title Reference** Interest/ Lot on Plan Carbon Abatement Interest A on SP123456 14621222 Grantee (include tenancy if more than one) and Surname/Company name and number Given names interest if not fee simple) JASON SCOTT **SMITH Termination date or Event** 01/10/3013 Consideration 5. \$66,000.00 **Grant/Execution** The Grantor grants to the Grantee for the above consideration a Carbon Abatement Interest and the Grantor and Grantee covenant with each other in terms of:- *the attached schedule; * the attached schedule and document no. 720123123; *document no. * delete if not applicable Witnessing officer must be aware of his/her obligations under section 162 of the Land Title Act 1994signaturefull namequalification **Execution Date** Witnessing Officer **Grantor's Signature** (Witnessing officer must be in accordance with Schedule 1 of Land Title Act 1994 eg Legal Practitioner, JP, C Dec)signaturefull namequalification Witnessing Officer **Execution Date Grantee's Signature** (Witnessing officer must be in accordance with Schedule 1 of Land Title Act 1994 eg Legal Practitioner, JP, C Dec)

Title Reference [14621222]

(The terms and conditions of the agreement are to be set out here)



Guide for Completion of Form 36

Item 1 [36-4010]

Insert the full name(s) of all grantor(s) of the carbon abatement interest (e.g. the owner, see [36-0000] or the owner and The State of Queensland (represented by The State of Queensland) as reversionary owner, see [36-2050].

Item 2 [36-4020]

Whole of the Land

Insert the 'Lot on Plan' descriptions and title references of all lots subject to the carbon abatement interest.

Part of the Land

If the carbon abatement interest applies to only part of the lot, then the carbon abatement interest must be described in a manner similar to the following:

'Carbon Abatement Interest A on SP 123567'.

The title reference of the relevant lot must also be included.

In such cases, a plan of survey is required to be first registered in the land registry.

Item 3 [36-4030]

Insert the full name(s) of the grantee(s) and tenancy (if applicable).

Item 4 [36-4040]

Insert the termination date or a reference to the event that terminates the carbon abatement interest.

Item 5 [36-4050]

Insert monetary or other consideration.

Item 6 [36-4060]

Complete where indicated and execute as required.

Case Law [36-7000]

Nil.

Fees [36-8000]

Fees payable to the Titles Registry are subject to an annual review. Refer to the Titles Fee Calculator available online or see the current: [60-8000].

- Land Title Regulation; and
- <u>⁴</u> <u>3Land Regulation.</u>

Cross References and Further Reading

[36-9000]

Part 13 – Amendment of Lease, Easement, Mortgage, Covenant, Profit a prendre, Building Management Statement or Carbon Abatement Interest

Part 14 – General Request

Part 37 – Surrender of Carbon Abatement Interest

Part 52 – Administrative Advices

Notes in text [36-9050]

Note¹ – This part does not apply to water allocations.

Note² – This numbered section, paragraph or statement does not apply to State land.

Note³ – This numbered section, paragraph or statement does not apply to freehold land.

¹Part 37 – Surrender of Carbon Abatement Interest

Table of Contents

General Law	[37-0000]
Legislation	[37-1000]
Reference to the registrar of titles in the Land Title Act 1994 and Land	<u>Act 1994</u>
Practice	
Surrender of Carbon Abatement Interest	[37-2000]
Forms	
General Guide to Completion of Forms	[37-4000]
Guide to Completion of Form 37	
Item 1	[37-4010]
Item 2	
Item 3	[37-4030]
Item 4	[37-4040]
Item 5	[37-4050]
Case Law	[37-7000]
Fees	[37-8000]
Cross References and Further Reading	[37-9000]
Notes in text	[37-9050]

¹Part 37 – Surrender of Carbon Abatement Interest

General Law [37-0000]

Section 97U of the *Land Title Act 1994* and section 373Y of the *Land Act 1994* provide that the registrar may register a surrender of carbon abatement interest on lodgement of an instrument or document which surrenders the interest. On registration of the surrender the interest is surrendered to the extent shown in the instrument or document.

Legislation [37-1000]

The functions of the Chief Executive under the *Land Act 1994* relating to the keeping of registers are carried out by the Registrar of Titles under delegation made under s. 393 of that Act.

Reference to the registrar of titles in the Land Title Act 1994 and Land Act 1994

Refer to [0-8100] and [0-8200].

Practice

Surrender of Carbon Abatement Interest

[37-2000]

A carbon abatement interest may be surrendered by registering a Form 37 – Surrender of Carbon Abatement Interest. The interest may be partially surrendered to the extent shown in the form or fully surrendered.

A surrender of a carbon abatement interest is executed by the grantor and grantee and lodged in a Form 37 – Surrender of Carbon Abatement Interest.

If the carbon abatement is to be only partly surrendered, the surrendered portion must be capable of precise definition. If the surrendered portion is not capable of precise definition, the area to be surrendered, or the area to remain subject to the carbon abatement interest, must be defined by a plan of survey drawn in accordance with direction 6 of the Registrar of Titles Directions for the Preparation of Plans. Alternatively the carbon abatement interest should be fully surrendered and a new carbon abatement interest created.

The consent of the relevant Minister on Form 18—General Consent is required to be deposited if the area to be surrendered is:

- (a) land within a State forest, timber reserve or forest entitlement area—the Minister administering the *Forestry Act 1959*; or
- (b) freehold land held as a deed of grant in trust, land subject to a lease or land subject to a licence or a reserve—the Minister administering the *Land Act 1994*.

Alternatively, if the State is a party to the Form 37 (i.e. a grantor) and executes the Form 37 as a grantor, the consent on a Form 18 is not required.

Note: When a carbon abatement interest, granted over a term lease over a State Forest, is being either fully or partially surrendered, two Form 37s are required to be lodged with one Form 37

dealing with the surrender from the State lease title and the other Form 37 dealing with the surrender from the State forest title.

Note: If the title subject to the carbon abatement interest is also subject to an administrative advice, Notice of Carbon Farming Initiative Project under the *Carbon Credits (Carbon Farming Initiative) Act 2011* (Cth), and the carbon abatement interest is being fully surrendered from the subject title, a Form 14—General Request to remove the administrative advice should also be lodged with the Form 37—Surrender of Carbon Abatement Interest.

Lodgement fees are payable and a duty notation is required.

Forms

General Guide to Completion of Forms

[37-4000]

For general requirements for completion of forms see part 59 – Forms.

SURRENDER OF CARBON ABATEMENT INTEREST FORM 37 Version 1

ORM 37 Version 1
Page 1 of 1

Land Title Act 1994 and Land Act 1994

Dealing Number

Duty Imprint



OFFICE USE ONLY

Privacy Statement

Collection of information from this form is authorised by legislation and is used to maintain publicly searchable records. For more information see the Department's website.

1.	Dealing number of Carbon Abatement Interest being surrendered	Lodger (Name, address, E-mail & p TOWN & CO. SOLICITORS	hone number) Lodger Code 490
	723651098	45 ADELAIDE STREET	
		BRISBANE QLD 4000 mail@town&.com.au	
		(07) 3227 9850	
2.	Lot on Plan Description		Title Reference
	LOT 37 ON RP857601		13894001
3.	Grantor		
	KRISTINA MARIA JOHNSON		
			,
4.	Grantee		
	IVAN GEORGE JOHNSON		
5.	Surrender/Execution		
S.,	rrender of Carbon Abatement Interest		
Su	*Full Surrender The Carbon Abatement Interest in item 1	is surrendered from 19/12/2012	
	*Partial Surrender The Carbon Abatement Interest in item		<u> </u>
	*so far as relates to the land in item 2.		
	*so far as relates to part of the Carbon Abatement Interest	area identified on/as	
* d	elete if not applicable		
	Witnessing officer must be aware of his/her obligati	ons under section 162 of the <i>Lan</i>	id Title Act 1994
	signature		
	full name		
	qualification	1 1	
		Execution Date	Grantee's Signature
	tnessing officer must be in accordance with Schedule 1		
of L	and Title Act 1994 eg Legal Practitioner, JP, C Dec)		
	signature		
	Č		
	full name		
	qualification		
	tnessing Officer tnessing officer must be in accordance with Schedule 1	Execution Date	Grantor's Signature
	and Title Act 1994 eg Legal Practitioner. JP. C Dec)		

Guide to Completion of Form 37

Item 1 [37-4010]

Insert the dealing number of the carbon abatement interest to be surrendered.

Item 2 [37-4020]

The description of the lot should be 'Lot [number] on [Plan reference]'. The 'Title Reference' for each lot must also be completed.

Item 3 [37-4030]

Insert the full name of the grantor.

Item 4 [37-4040]

Insert the full name of the grantee.

Item 5 [37-4050]

At Item 5, there are paragraphs applicable to a full and to a partial surrender. When completing the Form, the paragraph not applicable to the situation is to be ruled through.

The grantor and the grantee must execute the form.

Case Law [37-7000]

Nil.

Fees [37-8000]

Fees payable to the Titles Registry are subject to an annual review. Refer to the Titles Fee Calculator available online or see the current: [60-8000].

- Land Title Regulation; and
- Land Regulation.

Cross References and Further Reading

[37-9000]

Part 59 – Forms

Notes in text [37-9050]

Note ¹ – This part does not apply to water allocations.

Note ² – This numbered section, paragraph or statement does not apply to freehold land.

Note ³ – This numbered section, paragraph or statement does not apply to State land.

^{1,2}Part 39 – High-density Development Easement

Table of Contents

General Law	[39-0000]
Purpose of High-density Development Easement	[39-0010]
Creation of High-density Development Easement	[39-0020]
Currency of High-density Development Easement	[39-0030]
High-density Development Easement to take effect in the future	
Legislation	[39-1000
Reference to the registrar of titles in the Land Title Act 1994	
Practice	
Creation of High-density Development Easement	[39-2000]
High-density Development Easement Created by Grant	[39-2010]
Consent to High-density Development Easement by Lessee	[39-2020]
Merger of a High-density Development Easement within a Lot	[39-2030]
Modification or Extinguishment of a High-density Development Easement by Surrender	
By Order of the Court	[39-2040]
Forms	
General Guide to Completion of Forms	[39-4000]
Guide to Completion of Form 39	
General	[39-4010]
Item 1	[39-4020]
Item 2	[39-4030]
Item 3	[39-4040]
Item 4	[39-4050]
Item 5	[39-4060]
Case Law	[39-7000]
Fees	[39-8000]
Cross References and Further Reading	[39-9000]
Notes in text	[39-9050]

^{1,2}Part 39 – High-density Development Easement

General Law [39-0000]

As part of urban densification and urban renewal, one type of development is the creation of small lot subdivisions, where lot sizes are much smaller than traditional development lot sizes, typically $70m^2$ to $450m^2$. The size of these lots necessitates unique architectural solutions to provide suitable living spaces. Part 6 Division 4AA of the *Land Title Act 1994* provides for the registration of statutory easements over lots, containing buildings (terrace type houses) with shared common walls. These easements are now referred to as high-density development easements.

These lots are being created as standard format lot subdivisions rather than community title schemes under the *Body Corporate and Community Management Act 1997* and therefore the statutory easement provisions in Part 6A Division 5 of Land Title Act for community titles schemes do not apply.

Purpose of High-density Development Easement

[39-0010]

The purposes for high-density development easements are limited to one or more of the following:

- (a) support;
- (b) shelter;
- (c) projections;
- (d) maintenance of building close to boundary;
- (e) roof water drainage.

Creation of High-density Development Easement

[39-0020]

High-density development easements may only be created over 2 small adjoining lots, and only if—

- a) any of the following applies—
 - (i) a wall of a building situated on 1 of the adjoining lots is also a wall of a building situated on the other adjoining lot, and the wall is on the common boundary of the 2 adjoining lots;
 - (ii) a wall of a building is situated on 1 of the adjoining lots is adjacent to a wall of a building situated on the other adjoining lot, each wall is constructed on the same foundation and the foundation is on the common boundary of the 2 adjoining lots;
 - (iii) a wall of a building situated on 1 of the adjoining lots is adjacent to a wall of a building situated on the other adjoining lot, each wall is constructed on a

separate foundation and each foundation is adjacent to the common boundary of the 2 adjoining lots; or

b) a relevant development approval, under which a requirement for a circumstance mentioned in paragraph (a)(i), (ii) or (iii) applies as a condition, applies to both adjoining lots.

Each lot to which a high-density development easement relates is benefitted and burdened by the high-density development easement to the extent necessary to give effect to the purposes for which the high-density development easement is created.

High-density development easements are not required to be identified on a plan of survey. The size and location of a high-density development easement is limited to the size and location of the structures, and to the extent necessary to give effect to the high-density development easement.

A high-density development easement may not be limited wholly or partly in height or in depth.

A person may grant a high-density development easement to himself/herself as owner of both the lots (s. 86 of the *Land Title Act 1994*).

A high-density development easement may not be amended (s. 91 of the Land Title Act).

Currency of High-density Development Easement

[39-0030]

High-density Development Easement to take effect in the future

A high-density development easement that is to take effect at some future time cannot be registered. Under the provisions of s. 85B of the *Land Title Act 1994*, on registration of a high-density development easement, a high-density development easement is created.

Legislation

[39-1000]

Reference to the registrar of titles in the Land Title Act 1994

Refer to [0-8100].

Practice

Creation of High-density Development Easement

[39-2000]

High-density development easements are created by a grant of high-density development easement under the provisions of Part 6 Division 4AA of the *Land Title Act 1994*.

High-density Development Easement Created by Grant

[39-2010]

Under s. 82 of the *Land Title Act 1994*, high-density development easements are created upon the registration of a Form 39 – High-density Development Easement.

A high-density development easement may only be created by registering a high-density development easement and the high-density development easement must state the purpose/s of the high-density development easement referring to specific provisions of Part 6 Division 4AA of the Land Title Act, and identify the affected land.

A high-density development easement from a person to himself/herself created by registering a high-density development easement cannot include covenants.

Lodgement fees are payable and a duty notation is required.

Consent to High-density Development Easement by Lessee

[39-2020]

In view of the provisions of s. 184(1) of the *Land Title Act 1994*, a new high-density development easement requires the consent of every affected lessee of any lot affected by the high-density development easement. The consent must be given on a Form 18 – General Consent and be deposited with the Form 39 – High-density Development Easement.

Merger of a High-density Development Easement within a Lot

[39-2030]

If the Registrar creates a single indefeasible title for a number of lots and those lots comprise both the lots the subject of a high-density development easement, the high-density development easement is extinguished by virtue of s. 87(b) of the *Land Title Act 1994*.

Similarly, if lots subject of a high-density development easement are amalgamated into one lot by survey, on creation of the indefeasible title for the amalgamated lot the high-density development easement is extinguished by virtue of s. 87(b) of the Land Title Act.

Modification or Extinguishment of a High-density Development Easement by Surrender

By Order of the Court

[39-2040]

Section 181 of the *Property Law Act 1974* enables the court to modify or extinguish a high-density development easement. The court has power to:

- (a) order any person to execute any instrument/s in registrable form to give effect to the order; and
- (b) order the production of any deed or other instrument relating to any land.

If the court orders that the applicant is to execute instrument/s for giving effect to the order, the Registrar's requirements in the following cases are set out below:

- (a) If the court order modifies some or any of the purposes and therefore the statutory provisions applying to the high-density development easement, then a Form 14 General Request to register the order of the court is lodged, together with a copy of the order.
- (b) If the court order is for the full surrender of the high-density development easement, then a Form 40 Surrender of High-density Development Easement is lodged. A copy of the court order is required if any person authorised by the court, other than the registered proprietor of the lots, has executed any instrument.

For information about depositing supporting documentation see [60-1030].

See also part 40 – Surrender of High-density Development Easement.

Forms

General Guide to Completion of Forms

[39-4000]

For general requirements for completion of forms see part 59 – Forms.

QUEENSLAND TITLES REGISTRY Land Title Act 1994 and Land Act 1994

HIGH-DENSITY DEVELOPMENT EASEMENT

FORM 39 Version 1 Page 1 of 1

Lodger

Code

(if any)

Dealing Number

Duty Imprint



OFFICE USF ONLY

Collection of information from this form is authorised by legislation and is used to maintain publicly searchable records. For more information see the Department's website.

Registered Owners

DAVID JOHN TYSON

LOT 3 ON SP123456

MICHAEL WAYNE SMITH

Lodger (Name, address, E-mail & phone number)

BROWN & CO 34 QUEEN STREET **BRISBANE QLD 4000** info@browns.com.au

(07) 3224 5398

Title Reference

15432099

LOT 6 ON SP134567 16253266

Consideration

\$1.00

Purpose/s of High-density Development Easement

Support (section 95 Land Title Act 1994)

Lot on Plan Descriptions of Affected Land

- Shelter (section 96 Land Title Act 1994)
- Projections (section 96A Land Title Act 1994)
- -Maintenance of building close to boundary (section 96B Land Title Act 1994)
- -Roof water drainage (section 96C Land Title Act 1994)

Note: rule through if purpose is not applicable

Grant/Execution

The registered owners identified in item 1 reciprocally grant the High-density Development Easement over the land identified in item 2, for the purpose/s stated in item 4, and covenant with each other in terms of Division 4AA of the Land Title Act 1994.

Witnessing officer must be aware of his/her obligations under section 162 of the Land Title Act 1994

P L Fish

.....signature

PETA LAUREL FISHfull name

SOLICITORqualification

21 / 12 / 2017 **Execution Date** David J Tyson

Registered Owner's Signature

Witnessing Officer (Witnessing officer must be in accordance with Schedule 1

of Land Title Act 1994 eg Legal Practitioner, JP, C Dec)

P L Fish

.....signature

PETA LAUREL FISH

.....full name

21 / 12 / 2017 **Execution Date**

Michael W Smith

SOLICITOR

.....qualification Witnessing Officer

(Witnessing officer must be in accordance with Schedule 1 of Land Title Act 1994 eg Legal Practitioner, JP, C Dec)

39 - 6

Registered Owner's Signature

Guide to Completion of Form 39

General [39-4010]

A Form 39 – High-density Development Easement is used when a high-density development easement is granted under Part 6 Division 4AA of the *Land Title Act 1994*.

Item 1 [39-4020]

Insert the full name of the parties to the high-density development easement as shown on the current title search, i.e. the registered owners of both lots affected by the high-density development easement. If the registered owner is a tenant in common, all tenants in common must join in one high-density development easement and not grant high-density development easements individually.

Item 2 [39-4030]

Lot on Plan Descriptions of Affected Land

Insert the lot on plan descriptions of the affected land.

Item 3 [39-4040]

Insert the monetary or other consideration.

Item 4 [39-4050]

The inapplicable purposes must be deleted by being ruled through.

Item 5 [39-4060]

All registered owners of the lots the subject of the high-density development easement must execute as required. Separate executions are required for each registered owner, even if they are the same for both lots.

See also Part 61 – Witnessing and Execution of Instruments or Documents, esp. ¶[61-3000] ff.

Case Law [39-7000]

Nil.

Fees [39-8000]

Fees payable to the <u>Titles Registry</u> are subject to an annual review. Refer to the Titles Fee Calculator available online or see <u>the current Land Title Regulation</u> [60-8000].

Cross References and Further Reading

[39-9000]

Part 40 – Surrender of High-density Development Easement

Part 61 – Witnessing and Execution of Instruments or Documents ff

Notes in text [39-9050]

Note ¹ – This part does not apply to water allocations.

Note 2 – This part does not apply to State land.

^{1,2}Part 40 – Surrender of High-Density Development Easement

Table of Contents

General Law	[40-0000]
Legislation	
Reference to the registrar of titles in the Land Title Act 1994	
Practice	
Surrender of High-density Development Easement	[40-2000]
Forms	
General Guide to Completion of Forms	[40-4000]
Guide to Completion of Form 40	
Item 1	[40-4010]
Item 2	
Item 3	
Item 4	[40-4040]
Case Law	[40-7000]
Fees	[40-8000]
Cross References and Further Reading	[40-9000]
Notes in text	[40-9050]

^{1,2}Part 40 – Surrender of High-Density Development Easement

General Law [40-0000]

A high-density development easement is wholly extinguished by the registration of a surrender of that high-density development easement. As the high-density development easement benefits and burdens both lots, the registered owners of both affected lots must execute a surrender of the high-density development easement. The owner of one of the affected lots cannot, alone, effect the surrender of a high-density development easement.

Legislation

[40-1000]

Reference to the registrar of titles in the Land Title Act 1994

Refer to [0-8100].

Practice

Surrender of High-density Development Easement

[40-2000]

The owners of both of the affected lots must together execute the Form 40 – Surrender of High-density Development Easement.

The consent, in Form 18 – General Consent, of any registered mortgagees of the affected lots must also be lodged. Further, the consent of any lessee that receives a benefit from the high-density development easement is also required (s. 90(3) and (4) of the *Land Title Act 1994*).

A high-density development easement may not be partially surrendered.

Lodgement fees are payable and a duty notation is required

Forms

General Guide to Completion of Forms

[40-4000]

For general requirements for completion of forms see part 59 – Forms, esp. ¶[59-2000].

SURRENDER OF HIGH DENSITY DEVELOPMENT EASEMENT

Duty Imprint

FORM 40 Version 1 Page 1 of 1

Dealing Number

OFFICE USE ONLY

Privacy Statement

Collection of information from this form is authorised by legislation and is used to maintain publicly searchable records. For more information see the Department's website.

1.	Dealing number of High-density Development being surrendered	BROWN & CO.	Code
	712345678	34 QUEEN STREET BRISBANE QLD 4000 info@browns.com.au (07) 3224 5398	(if any) 123
2.	Lot on Plan Descriptions of Affected Land	Title	Reference
	LOT 3 ON SP123456	1543	32099
	LOT 6 ON SP134567	1625	53266
3.	Registered Owners DAVID JOHN TYSON MICHAEL WAYNE SMITH		
4.	Surrender/Execution		
De	e registered owners surrender the High-density Development Easement is extinguished. Witnessing officer must be aware of his/her obligationssignature		•
	full name		
Wi (Wi	tnessing Officer Itnessing officer was be in accordance with Schedule 1 Land Title Act 1994 eg Legal Practitioner, JP, C Dec)	/ /Execution Date Registered	d Owner's Signature
	signature		
 Wi (Wi	full namequalification tnessing Officer itnessing officer must be in accordance with Schedule 1 Land Title Act 1994 eg Legal Practitioner, JP, C Dec)	/ / Execution Date Registered	d Owner's Signature

Guide to Completion of Form 40

Item 1 [40-4010]

Insert the dealing number of the high-density development easement being surrendered (e.g. 701233245).

Item 2 [40-4020]

Insert the lot on plan descriptions of the affected land. The Title reference for the lots must also be inserted.

Item 3 [40-4030]

Insert the full names of the registered owners of the affected land. If the registered owners of both lots affected by the high-density development easement are the same, the names of the registered owner/s must be inserted twice. If the registered owner is a tenant in common, all tenants in common must join in the one surrender and not surrender the high-density development easement individually.

Item 4 [40-4040]

All registered owners of the lots the subject of the high-density development easement being surrendered must execute as required. Separate executions are required for each registered owner, even if they are the same for of both lots.

See also Part 61 – Witnessing and Execution of Instruments or Documents, esp. ¶[61-3000] ff.

Case Law [40-7000]

Nil.

Fees [40-8000]

Fees payable to the Titles Registry are subject to an annual review. Refer to the Titles Fee Calculator available online or see the current Land Title Regulation [60-8000].

Cross References and Further Reading

[40-9000]

Part 39 – High-Density Development Easement

Part 61 – Witnessing and Execution of Instruments or Documents ff

Notes in text [40-9050]

Note ¹ – This part does not apply to water allocations.

Note 2 – This part does not apply to State land.

^{1, 2}Part 45 – Community Title Schemes

Table of Contents

General Law	[45-0000]
Legislation	[45-1000]
Reference to the registrar of titles in the Land Title Act 1994	
Practice	
Community Titles Schemes in the Land Registry	
Basic Attributes of a Community Titles Scheme	[45-2000]
Types of Schemes	[45-2020]
Seal of Body Corporate	[45-2040]
Executions Under Body Corporate Seal	[45-2060]
By a Body Corporate of a Scheme Where the Standard Module, Small Schemes Module, Accommodation Module or Commercial Module Regulations Apply	
By a Body Corporate of a Specified Two-lot scheme	
Reserving a Name for a Scheme	[45-2080]
Community Management Statement – Principal Document and Basic Requirements	
Purpose of a Community Management Statement	[45-2140]
Requirements to Record a CMS	
Execution of a CMS	
First CMS	
New CMS	
Requirements for a First CMS	[45-2200]
Planning body First CMS notation	[===00]
Requirements for a New CMS	[45-2220]
Planning body New CMS notation or exemption	[10 2220]
Services Location Diagrams and Statutory Easements for a Community Titles Scheme	[45-2230]
Practice Requirements for Recording CMS and Changing a Scheme	
Recording a First CMS Lodged with the Plan Establishing a Community Titles Scheme	
Changing a Scheme by a New CMS	
Recording a New CMS	
Changing the Name of a Scheme	
Searching Community Title Schemes	
Accessing the CMS	
Title for Common Property	
Change of Address of a Body Corporate	
Body Corporate Dealing with Scheme Land	[40 2400]
Body Corporate Acquisition of and Dealing with a Lot Included in its own Scheme	[45-2420]
Body Corporate May Deal with Land as Common Property	
Acquiring a Lot for Conversion to Common Property for a Residence for a Letting Agent or	[43-2440]
Service Contractor	[45-2445]
Survey Plan	
New CMS	
Lease	
Reconversion requirements	[45-2450]
Surrender of Lease	
Survey Plan	
New CMS	
Transfer of Lot from the Body Corporate to purchaser	
Adding or Excluding a Lot to/from a Community Titles Scheme	
Adding a Lot to a Community Titles Scheme	[45-2480]
Excluding a Lot from Scheme Land in a Community Titles Scheme	
Subdividing Common Property to Create a New Lot within the Scheme	
Lot to be Added to Common Property	
Section 49DA of the Land Title Act 1994 Applies	[=0 .0]
Section 49DA of the Land Title Act 1994 Does Not Apply	
Lot to be Added to a Community Title Lot	[45-2560]
Part of Common Property to be Excised from a Community Titles Scheme	
Part of Common Property on a Standard or Volumetric Format Plan being Excised	
Part of Common Property on a Standard of Volumetre Format Flam Soling Excised	[10 2000]
i art of Common i Toperty on a building Format Flan Outside a building of Structure being	

Excised	. [45-2620]
Part of Common Property on a Building Format Plan within a Building or Structure Being Excised	[45-2640]
A Lot or Part of a Lot Excised from a Community Titles Scheme	[45-2660]
Resumptions over scheme land in a Community Titles Scheme	[45-2670]
Staged Subdivisions	. [45-2680]
Method 1	[45-2700]
Method 2	[45-2720]
Method 3	
Method 4	. [45-2760]
Layered arrangements	. [45-2780]
Diagram A – Illustration of a Simple Layered Arrangement of Schemes	
Diagram B – Illustration of a More Complex Layered Arrangement of Schemes	
Definitions for Transitional Provisions	
Existing 1980 Act Plans	
Application of 1980 Act to Plans Not for a 'Specified Act'	
Application of 1980 Act to Plan for a 'Specified Act'	
Classification of Existing Plan	. [45-2920]
Future 1980 Act Plans	
Termination of a Community Titles Scheme	
Amalgamation of Existing Schemes	
Documentation for Amalgamating Schemes	. [45-3180]
Forms	
General Guide to Completion of CMS Form	
Requirements to Complete a CMS	
General Comments	-
Item 1	. [45-4030]
Item 2	
Item 3	
Item 4	
Item 5	
Item 6	. [45-4080]
Item 7	. [45-4090]
First CMS	
New CMS	
Item 8	
Schedules	
Schedule A – Schedule of Lot Entitlements	
Schedule B – Explanation of the Development of Scheme Land	
Schedule C – By-Laws	
Schedule D – Any Other Required or Permitted Details (if applicable)	
Schedule E – Allocation of Exclusive Use Areas (If Applicable)	
Sketches for New Exclusive Use Areas	
Guidelines for Updating Sketches of Existing Exclusive Use Areas	
Exclusive Use Areas – General	
Case Law	
Fees	
Cross References and Further Reading	
Notes in text	. [45-9050]

^{1, 2}Part 45 –Community Title Schemes

General Law [45-0000]

The *Body Corporate and Community Management Act 1997* (the 'BCCMA') impacts on a significant proportion of the State's population. The Act fully replaced the *Building Units and Group Titles Act 1980* at the end of the transitional period except for those developments registered under the specified Acts referred to in s. 326 of the BCCMA.

Provisions set out in the *South Bank Corporation Act 1989* apply to bodies corporate created under that Act.

The BCCMA was the subject of an extensive review and was amended by the *Body Corporate* and Community Management Act and Other Legislation Amendment Act 2003 which commenced on 4 March 2003. The amendments to the BCCMA provided for but was not limited to:

- the transfer of the 'titling' provisions of the BCCM Act to the Land Title Act 1994
- greater efficiency in processes involving progressive development of schemes
- allowing a body corporate to own a lot in the scheme for the purpose of allowing a letting agent to reside in the scheme
- providing more guidance in the establishment and adjustment of lot entitlements
- resolving matters associated with the compulsory acquisition of part of a scheme
- enhancing the creation of a layered scheme from a number of existing schemes
- increased obligations on the original owner (developer) of the scheme
- enhanced consumer protection in the buying and selling of lots in a community titles scheme.

[45-1000] deleted

Legislation

[45-1000]

Reference to the registrar of titles in the Land Title Act 1994

Refer to [0-8100].

Practice

Community Titles Schemes in the Land Registry

Basic Attributes of a Community Titles Scheme

[45-2000]

The *Body Corporate and Community Management Act 1997* ('BCCMA') provides for the establishment of community titles schemes over freehold land. A community titles scheme consists of at least two lots and common property.

The following instruments must be lodged to create a community titles scheme:

- a plan of survey, in the appropriate format; and
- a first community management statement (CMS).

The First CMS identifies the scheme land (scheme land comprises all lots and the common property for the scheme) and may also include land other than the land in the accompanying plan of subdivision. All of the lots designated on the plan need not be included in the scheme.

On registration of the plan and the First CMS the following are created:

- a body corporate for the scheme; and
- indefeasible titles for each lot and the common property in the scheme.

Generally, all lots in a community titles scheme should be registered in one name. However, lots owned by different registered owners may be combined in a community titles scheme provided there is no impact on ownership of the lots created by the scheme to prevent creation of indefeasible titles for every lot. If there is an impact on the lots which are created by virtue of the differing ownership, then the registry will require implementing documents to resolve the ownership (see [21-2330]).

The following is provided as an example where there are no land titling ownership issues to resolve:

The subdivision of two lots, each owned by a different person, to create a community titles scheme of five lots and common property where the subdivision is undertaken so that three of the scheme lots come entirely from one of the original lots and the remaining two scheme lots come entirely from the other original lot.

Land cannot be common property for more than one community titles scheme.

Types of Schemes [45-2020]

The BCCMA allows for the creation of basic schemes and layered arrangements. Both basic schemes and layered arrangements may be developed in stages.

A basic scheme is one where land is subdivided into lots and common property to create a scheme with a single body corporate.

A layered arrangement is a grouping of community titles schemes under a principal scheme (s. 18 of the BCCMA). Samples of diagrams included in this part are based on diagrams of examples of layered arrangements shown in Schedule 1 of the BCCMA.

Staged subdivisions occur when an original lot(s) is subdivided into scheme lots and common property and one or more of the scheme lots is then further subdivided. There is a range of permitted methods of dealing with staged subdivisions (see [45-2680]).

A CMS may provide for the scheme to be a 'lease-back scheme' pursuant to s. 17 of the BCCMA.

Seal of Body Corporate

[45-2040]

The seal of a body corporate must include the full name for the body corporate, for example:

'Body corporate for Seaview community titles scheme 1234.'

The words 'community titles scheme' on the seal may be abbreviated to 'CTS', for example:

'Body corporate for Seaview CTS 1234.'

Executions Under Body Corporate Seal

[45-2060]

Whenever a body corporate authorises the recording of an instrument or document in the Registry, it must be signed under the seal of the body corporate.

By a Body Corporate of a Scheme Where the Standard Module, Small Schemes Module, Accommodation Module or Commercial Module Regulations Apply

If an instrument or document is not signed under seal by at least two committee members, one being the chairperson or secretary (or the secretary or treasurer with another for small schemes), the Registrar of Titles, will require evidence of the authority for the execution. Suitable evidence would be a copy of the ordinary resolution, signed under the body corporate seal by a committee member. For more information about the deposit of supporting documentation, see [60-1030].

Where positions on the body corporate have not been filled because the first annual general meeting of the body corporate has not been held, a New CMS may be signed by the original owner under the body corporate seal provided a statutory declaration by the original owner stating that the first annual general meeting has not been held is deposited.

In situations where all scheme lots are owned by the same registered owner and no resolution has been passed regarding the affixing of the seal, it is to be affixed in one of the following ways:

- (a) where the registered owner is a natural person and
 - (i) is also the sole owner –

'AB chairperson/secretary, the sole registered owner for and on behalf of the Body Corporate for [scheme name] community titles scheme [number].'

See CMS Example 5.

- (ii) is a joint tenant or a tenant in common
 - 'AB chairperson/secretary, the nominee of DEF and GHI the sole registered owners for and on behalf of the Body Corporate for [scheme name] community titles scheme [number].'
- (b) where the registered owner is a corporation –

'AB chairperson/secretary, the nominee of XYZ Pty Ltd the sole registered owner for and on behalf of the Body Corporate for [scheme name] community titles scheme [number].'

Where a body corporate manager has been engaged by a body corporate and is executing an instrument or document on their behalf, a copy of the resolution which authorises the body corporate manager to affix the body corporate seal must be deposited with the instrument or document when lodged. The resolution must be made in accordance with the regulation module that applies to the scheme and be certified by the body corporate under the body corporate seal. If the body corporate manager is a company, the body corporate seal must be affixed together

with an execution by the company in a manner permitted by law (e.g. under the seal of the company with the designations of the signatories shown).

See CMS Example 6.

By a Body Corporate of a Specified Two-lot scheme

A specified two-lot scheme body corporate may execute a document as follows:

- (a) the body corporate seal is attached to the document in the presence of—
 - the owner of each lot or each owner's representative; or
 - if one person owns both lots, by the owner of the lots or the representative of the owner.

The designation of each signatory must be shown adjacent to their signature, for example 'Lot Owner' or 'Lot Owner Representative'.

If there are two or more co-owners of a lot, the signature of only one co-owner is required;

or

(b) the manner in which a lot owner agreement directs or authorises (for example by a body corporate manager). A certified copy of the lot owner agreement authorising the engagement of the manager or the other manner of execution, must be deposited with the document (see 60-1030].

Reserving a Name for a Scheme

[45-2080]

See part 14, esp. [14-2500]

[45-2100] to [45-2120] deleted

Community Management Statement – Principal Document and Basic Requirements

Purpose of a Community Management Statement

[45-2140]

A CMS is a document that identifies scheme land and provides particulars of the scheme in keeping with s. 66 of the BCCMA. The particulars include:

- the name of the community titles scheme;
- the name of the body corporate;
- the name and address of the original owner for a First CMS;
- the applicable regulation module;
- a schedule of lot entitlements (contributions and interests);
- the service location diagrams as required by s. 66(1)(d) as they relate to the scheme;
- the by-laws (including identification and allocation to lots of any exclusive use areas);

- a future development concept drawing etc. if applicable; and
- anything else relating to the regulation module.

Requirements to Record a CMS

[45-2160]

A CMS is not an instrument under the *Land Title Act 1994* and must be presented with a Form 14 – General Request to be recorded (see part 14, esp. [14-2600]). A CMS may only include those things that the BCCMA and the adopted regulation module provide it must or may include.

An existing CMS for a community titles scheme cannot be amended. However, a New CMS for the scheme may be recorded to replace an existing statement.

Execution of a CMS [45-2180]

First CMS

A First CMS must be executed by the original owner of the scheme land. For further information see example 1.1 First CMS – Basic Scheme.

New CMS

A New CMS must be executed by the body corporate in the manner set out in the regulation module applicable to the scheme. A New CMS must be lodged in the Titles Registry within three (3) months of the date of execution/consent.

For further information see [45-2060] and example 1.2 New CMS – Basic Scheme.

Requirements for a First CMS

[45-2200]

A First CMS must be lodged in the Titles Registry with the plan of survey that creates the lots and common property for the scheme. It cannot be recorded unless it is signed by the person(s) who, on establishment of the scheme, is/are the original owner(s). The following requirements of s. 66 of the BCCMA must also be completed in the CMS:

- (a) the name of the scheme;
- (b) the regulation module applicable to the scheme;
- (c) the name of the body corporate;
- (d) the description of all scheme land (including common property);
- (e) the full name and address of the original owner;
- (f) the number of the plan deposited with the CMS; and
- (g) completed Schedules A, B, C, D and E.

Planning body First CMS notation

A properly completed Form 18C – Planning Body Community Management Statement Notation (Form 18C) signed by an authorised officer/delegate of the planning body must be deposited with the Form 14 – General Request to record the First CMS (along with the deposited First CMS). The officer's/delegate's full name and designation must be shown.

Refer to [18-4200] to [18-4220] for the guide to completion for the Form 18C.

Requirements for a New CMS

[45-2220]

A New CMS that is to be recorded in the Titles Registry must be lodged within three months of being consented to by the body corporate. The following requirements of the BCCMA must also be met:

- (a) the name of the scheme, including the community titles scheme number;
- (b) the regulation module to be adopted for the scheme;
- (c) the description of all scheme lots (including common property) and if applicable, any additional lot(s) being added to the scheme;
- (d) the full name and address of the original owner applicable to any new lots added to the scheme;
- (e) the number of the plan deposited with the CMS if applicable; and
- (f) completed Schedules A, B, C, D and E.

Planning body New CMS notation or exemption

If an exemption under s. 60(6) of the *Body Corporate and Community Management Act 1997* applies:

- Item 7 New CMS exemption to planning body community management statement notation must be completed by inserting the words 'Not applicable pursuant to s. 60(6) of the *Body Corporate and Community Management Act 1997*'; and
- there is no requirement for a Form 18C Planning Body Community Management Statement Notation (Form 18C) to be deposited with the Form 14 General Request to record the New CMS.

Section 60(6) exempts the requirement for a planning body notation if there is no difference between the existing CMS and the New CMS for any issue that the planning body could have regard to.

Where the planning body community management statement notation is required (i.e. where there is no exemption) – a properly completed Form 18C signed by an authorised officer/delegate of the planning body must be deposited with the Form 14 – General Request to record the New CMS (along with the deposited New CMS). The officer's/delegate's full name and designation must be shown.

Refer to [18-4200] to [18-4220] for the guide to completion for the Form 18C.

Services Location Diagrams and Statutory Easements for a Community Titles Scheme [45-2230]

The First CMS and any subsequent New CMS for a scheme where the development approval by the local authority was given on or after 4 March 2003 must include a services location diagram (SLD) for scheme land that is in standard format lots. For a building format plan or volumetric format plan a SLD is required over the common property up to the 'footprint of the building'. It is accepted that a private yard is not common property, however, having regard to the fact that a

private yard is 'standard format' in principle (unlimited in height and depth) and outside of the building footprint, a SLD should be prepared if service easements are extant on the private yard.

Where a staged development existed prior to 4 March 2003, a SLD is required for subsequent stages creating lots and common property.

The body corporate must also lodge a request to record a New CMS including a SLD in the following circumstances:

- (a) because of a change in the service easements for the standard format lots included in a community titles scheme, a SLD (the 'original diagram') included in the community management statement no longer reflects the location of the current service easements; or
- (b) a SLD is not included in the community management statement and, after the commencement of s. 70, a service easement ('new easement') is established for a standard format lot included in the scheme.

The New CMS is to be lodged within one year of when either (a) or (b) above apply.

Item 6 of the Form 14 Request to record New CMS (or First CMS) is to reflect the amendment or inclusion of a SLD.

Schedule D of the CMS form is to include a statement referencing the inclusion of a SLD and annexing the diagrams by way of alpha identifier to this Schedule. The type of statutory easement must be identified in schedule D preferably in the form of a matrix. An example matrix relevant to a building format plan is reproduced for reference:

Lots on Plan or Common Property	Statutory Easement	Service Location Diagrams
Common Property	Support, shelter and services	C and D
Lot 1 on SP12347	Support, shelter and services	
Lot 2 on SP12347	Support, shelter and services	
Lot 3 on SP12347	Support, shelter and services	
Lot 4 on SP12347	Support, shelter and services	

Persons other than a licensed surveyor may prepare a SLD and certification is not required.

Practice Requirements for Recording CMS and Changing a Scheme [45-2240]

Each CMS lodged, will be allocated a CMS number (a unique identification number) and will be subjected to examination at the discretion of the Registrar of Titles.

The CMS number will be allocated at the time the CMS is lodged in the Titles Registry. The CMS number is generated automatically by the Automated Titles System and is printed on the adhesive label that will be attached to the CMS. A second adhesive label is printed and attached to the Form 14 – General Request. The second label will show the dealing number and identify the CMS as either a First CMS or New CMS.

The CMS number allocated to the First CMS that established a community titles scheme will be retained as the permanent reference and will be used for any New CMS lodged during the life of the scheme. The CMS number appears on every indefeasible title created for lots comprised in the scheme, including the common property.

Recording a First CMS Lodged with the Plan Establishing a Community Titles Scheme

A Form 14 – General Request to record a First CMS and a CMS must be lodged with every plan of subdivision that establishes a community titles scheme. The request and the plan are registered on the existing indefeasible title(s) and the CMS number is brought forward to the indefeasible title created for the scheme common property. The titles created for the lots in the scheme are noted with a reference to the CMS e.g. 'community management statement 1234' following the description in the 'estate and land' details on the title. No separate notation as to a First CMS or New CMS is made on the indefeasible titles for the lots in the scheme.

Changing a Scheme by a New CMS

[45-2280]

A community titles scheme may be changed by, or in conjunction with, the recording of a New CMS. The scheme is changed when the New CMS is recorded in the Titles Registry.

To amend any or all of the provisions contained in a CMS, a complete New CMS must be recorded. A Form 14 – General Request must be used in the same manner as for the First CMS and contain a request to the effect that the First CMS be superseded by the CMS included in that request. To facilitate examination, the Request also identifies any schedule(s) which have been changed. On registration, the latest CMS becomes the CMS for the scheme but retains the original CMS number. For example, where land is to be added to a community titles scheme, Item 4 of a New CMS must include reference to the additional parcel as well as the existing scheme lots to identify all of the scheme land. The Request to record a New CMS is registered on the title for the additional parcel and the title for common property for the scheme.

Recording a New CMS

[45-2300]

A New CMS is recorded by the registration of a Form 14 – General Request to record the New CMS. This occurs only on the indefeasible titles for the scheme common property and any lot(s) being added to or removed from the scheme.

A New CMS may be lodged with or without a plan. However, a New CMS must be lodged with every plan that subdivides scheme land.

Changing the Name of a Scheme

[45-2320]

An essential prerequisite to changing the name of a scheme by the body corporate is to check that the proposed new name is available for use. To ensure that the name remains available it is advisable that the proposed name be reserved. A reservation of name for this purpose is recorded for the proposed scheme on registration of a Form 14 – General Request. See part 14, esp. [14-2500].

A change of name for a scheme is made by recording a New CMS to record the change of name only or may be included with other changes when recording a New CMS.

Where a change of name of a community titles scheme is to be recorded, Items 1 and 5 of the Form 14 – General Request must show the new name, Item 2 must describe the common property in the former name and Item 3 must also show the former name. Item 6 should state that the New CMS is changing the name of the scheme and any other amendments, if applicable, and may be worded as follows:

'I hereby request that: the new community management statement deposited herewith which amends the scheme name (and Schedules A and C and Item 2 regulation module, if applicable) be recorded as the community management statement for [scheme name] community titles scheme [scheme number].'

If the Form 14 is executed by the body corporate the seal of the new name must be affixed.

The CMS must show the new name in Items 1 and 3, Item 4 must describe the common property in the new name and should be signed under the seal of the new name.

Searching Community Title Schemes

[45-2340]

To search a community titles scheme, the searcher must provide either the name of the community titles scheme (e.g. Seaview), the community titles scheme number (e.g. 1234) or the plan number of a lot in the scheme (e.g. SP902468).

The following searches relevant to schemes are available and each provides particular information.

A Community Titles Scheme Search Statement attracts a regulated prescribed fee and reveals:

- the name of the community titles scheme;
- the name of the body corporate and its latest recorded address;
- the community management statement number; and
- the lots and title references for the lots in the scheme, including the common property title reference.

A search of the title for the common property attracts a regulated prescribed fee and reveals:

- the name of the community titles scheme;
- the name of the body corporate and its latest recorded address;
- all registered interests over the common property land;
- the dealing number of the current CMS; and
- where applicable, the dealing number(s) of any by-laws which were recorded before the commencement of the *Body Corporate and Community Management Act 1997*.

As from 13 July 1997, every instrument (e.g. lease or easement) that relates to the common property for a community titles scheme is registered only on the title for the common property (i.e. not on the plan as was the practice prior to that date).

A copy of the registered plan for the scheme may be obtained on request and payment of the regulated prescribed fee.

A search of a First CMS or New CMS attracts a regulated prescribed fee and comprises a copy of the Form 14 – Request to record CMS and the CMS.

A search of a standard CMS attracts a regulated prescribed fee and comprises:

- a copy of the standard CMS; and
- copies of all by-laws recorded in the Titles Registry.

The copies of the registered by-laws are made available owing to the legislative requirements which authorise a standard CMS. Those requirements relate to bodies

corporate in existence prior to the commencement of the Body Corporate and Community Management Act, and will apply where a New CMS has not been recorded.

A standard CMS is a CMS created under s. 339(5)(a) of the Body Corporate and Community Management Act. The re-numbered transitional provision (which was formerly s. 285(5)(a) of the Body Corporate and Community Management Act) provides that a scheme in existence prior to 13 July 1997 retains its existing by-laws. Accordingly, all registered by-laws as part of a search of a standard CMS.

Copies of other instruments recorded on the registered plan will be provided on payment of the regulated prescribed fee.

Accessing the CMS [45-2360]

A copy of a First CMS or New CMS may be obtained by reference to the dealing number. That reference may be obtained from either a search of the indefeasible title for the common property for the scheme or a Community Title Scheme Search Statement. Only the latest CMS for a scheme will be provided if a request for a copy of the CMS number is received.

Title for Common Property

[45-2380]

When a community titles scheme is established, the Registrar must create an indefeasible title for the common property for the scheme. The indefeasible title for common property can be searched on payment of the prescribed fee.

The common property for a community titles scheme is owned by the registered owners of the lots included in the scheme. They hold the common property as tenants in common in shares proportionate to the scheme's interests schedule (i.e. the lot entitlements for the respective lots). However, the body corporate is taken to be the registered owner of the common property for dealings with the fee simple. See s. 41C(3) of the Land Title Act.

The fee simple title for common property cannot be mortgaged. The common property may not be sold or transferred other than in accordance with s. 41C(3) of the Land Title Act.

In a search of an indefeasible title for common property, the body corporate will be displayed as the registered owner and the address for service of notices as recorded will also be revealed (required by s. 315 of the BCCMA), for example:

REGISTERED OWNER

BODY CORPORATE FOR SEAVIEW COMMUNITY TITLES SCHEME 1234

SERVICE ADDRESS

GPO Box 10000

BRISBANE QLD 4001

If a body corporate manager has been recorded for a scheme, this will be displayed in the 'Service Address' field of the search, for example:

REGISTERED OWNER

BODY CORPORATE FOR SEAVIEW COMMUNITY TITLES SCHEME 1234

SERVICE ADDRESS

A BODY CORPORATE MANAGEMENT PTY LTD

GPO Box 10000

BRISBANE QLD 4001

The 'Estate and Land' field of the search will show, for example:

COMMON PROPERTY OF SEAVIEW COMMUNITY TITLES SCHEME 1234

Change of Address of a Body Corporate

[45-2400]

The address for service of notices on the body corporate for a community titles scheme is the address recorded on the indefeasible title for the common property. The address is a requisite of the Form 14 – General Request with the First CMS for a scheme.

To change the address of a body corporate, a Form 14 – General Request by the body corporate requesting that a new address for service be recorded must be lodged. Alternatively, a change of service address may be incorporated as a component being amended in a New CMS provided the <u>regulated prescribed</u> lodgement fee for each transaction is paid (see also part 14, esp. [14-2700]).

Body Corporate Dealing with Scheme Land

Body Corporate Acquisition of and Dealing with a Lot Included in its own Scheme

[45-2420]

Chapter 2 Part 5 Division 3 of the BCCMA provides for a body corporate of a community titles scheme to acquire and/or deal with a lot included in its own scheme.

For a body corporate the interest in a lot included in its own scheme is restricted to:

- registering an easement for one or more basic utility services (s. 44 of the BCCMA); or
- acquiring a lot to create additional common property (s. 37 of the BCCMA); or
- acquiring a lot after the original owner control period has ended and converting the lot to common property and subsequently registering a lease for a residence for a letting agent and/or service contractor (s. 40 of the BCCMA).

Body Corporate May Deal with Land as Common Property

[45-2440]

A body corporate may acquire additional land to be included in the common property for the community titles scheme. If additional land is acquired for common property, it becomes part of the scheme land for the community titles scheme and the transfer and a New CMS must be recorded (see [45-2540]).

When additional common property is acquired for a scheme, all mortgages must be discharged before it can be transferred to the body corporate. This requirement is mandatory as the fee simple interest in common property cannot be subject to mortgage (s. 41C(3) of the *Land Title Act 1994*).

A body corporate may also dispose of part of the common property. A plan of subdivision, a transfer of the part of the common property being sold and a New CMS are required (see [45-2580]).

However, when dealing with land as common property a body corporate must not carry on a business (s. 96 of the BCCMA) (see also [45-2520]).

Acquiring a Lot for Conversion to Common Property for a Residence for a Letting Agent or Service Contractor [45-2445]

The following steps/instruments are required:

- 1. Interests currently registered over the lot must be dealt with (e.g. any mortgages must be released or leases surrendered).
- 2. Transfer of the lot to the body corporate.
- 3. Plan of survey converting the lot to common property.
- 4. New CMS.
- 5. Lease to the letting agent and/or service contractor.

When dealings of this nature are lodged the Registrar is assuming that the original owner control period has ended (s. 40(1) of the BCCMA). Requisitions will only issue where it is obvious that the application is within the control period. All the dealings must be registered simultaneously.

The requirements of the instruments lodged are as follows:

Survey Plan

- The survey plan must only be for the purpose of creating the additional common property. This precludes any other actions/surveys being dealt with on the same plan.
- The plan is to be signed by the body corporate.
- The approval of the planning body is not required (s. 50(h)(iii) of the *Land Title Act* 1994).

New CMS

- Item 6 of the Form 14 Request for New CMS must clearly indicate that the conversion of the lot to CP is pursuant to s. 40 of the BCCMA. This will identify that the intent of the New CMS is to lease the new common property to a letting agent or service contractor.
- Other schedules are not precluded from being amended, provided they satisfy all other requirements.
- If the conversion is in a layered arrangement, then a New CMS for the principal scheme must also be lodged.

Lease

- A Certificate under the Regulation Module is to be deposited with the Lease.
- There is no requirement to ensure lease term and any amendments comply with relevant regulation module.
- If the term of the lease with options for renewal is more than 10 years the approval of the local authority is **not** required to be deposited.

• The leased area may be described as part of the common property being 'formerly Lot 4 on SP [number]' or a new plan of survey or explanatory plan may be lodged.

Reconversion requirements

[45-2450]

The following instruments are required to be lodged:

- 1. Surrender, cancellation or determination of the lease to the letting agent and/or service contractor.
- 2. Plan of survey converting the common property to a lot.
- 3. New CMS.
- 4. Transfer of the lot from the body corporate to the new owner.

All the dealings must be registered simultaneously. The requirements of the instruments are as follows:

Surrender of Lease

The usual Titles Registry requirements for surrender of lease apply.

Survey Plan

- The survey plan must only be for the purpose of converting the common property to a lot in the scheme.
- The plan is to be signed by the Body Corporate.
- The approval of the planning body is not required (s. 50(h)(iii) of the *Land Title Act* 1994).

New CMS

- Item 4 of the Form 14 Request to record New CMS is amended by including the new lot in the scheme land.
- Item 6 of the Form 14 Request to record New CMS is to include wording similar to 'for converting part of the common property to a lot pursuant to s. 40 of the BCCMA.
- Schedule A of the CMS is amended by including the new lot in the scheme.
- The Form 14 Request and the New CMS are signed by the body corporate.

Transfer of Lot from the Body Corporate to purchaser

- The Form 1 Transfer is signed by the body corporate.
- A certificate under the Regulation Module must be deposited.

[45-2460] deleted

Adding or Excluding a Lot to/from a Community Titles Scheme

Adding a Lot to a Community Titles Scheme

[45-2480]

A lot may be added to an existing community titles scheme, provided s. 115H(4) of the *Land Title Act 1994* is satisfied in that the lot to be added must form a continuous area of land with part of existing scheme land. To add a lot to an existing scheme, a New CMS that specifies the lot(s) to be added must be lodged and registered. However, a lot within another existing community titles scheme may not be added to a community titles scheme.

The Form 14 – Request to record the New CMS must be completed as follows:

- Item 2 include both the description and title reference for the common property and the lot to be added;
- Item 3 and Item 5 show the name of the registered owner of the lot to be added and the name of the body corporate;
- Item 6 the lot being added to the scheme must be identified, and state that Item 4 and Schedule A of the CMS are being amended; and
- be signed by either a solicitor or both the registered owner of the lot to be added and the body corporate.

The CMS must be signed by the registered owner of the lot to be added and the body corporate for the scheme.

On registration of the CMS the community titles scheme number will be noted on the indefeasible title for the additional lot(s).

Excluding a Lot from Scheme Land in a Community Titles Scheme

[45-2500]

A lot may be excluded from a community titles scheme by lodging and registering a request to record a New CMS that identifies the lots remaining in the scheme. However, a lot may only be excluded if:

- the excluded lot is capable of being held as a separate lot in either a standard or volumetric format plan; and
- at least two lots will remain in the scheme.

If the lot to be excluded is a lot identified on a group title plan the lot must be first converted, by a plan of survey, to a standard format lot on a survey plan.

The Form 14 – General Request to record the New CMS must be completed as follows:

- Item 2 include both the description and title reference for the common property and the lot to be excluded;
- Item 3 and Item 5 show the name of the registered owner of the lot to be excluded and the name of the body corporate;
- Item 6 the lot(s) being excluded from the scheme must be identified, and state that Item 4 and Schedule A of the CMS are being amended; and
- be signed by either a solicitor or the body corporate.

On recording the New CMS, the community titles scheme number will be removed from the indefeasible title for the excluded lot(s).

Subdividing Common Property to Create a New Lot within the Scheme

[45-2520]

Additional lot(s) may be created from the common property in a community titles scheme. In these instances, the following documents must be lodged in the order shown:

- 1. a survey plan that is signed by the body corporate that defines the additional lot(s) (a certificate authorising the transaction in accordance with the relevant regulation module, and a statement that s. 96 of the BCCMA is not contravened, signed under the seal of the body corporate must be deposited with the survey plan); and
- 2. a transfer from the body corporate to the intended owner of each new lot; and
- 3. a New CMS that reflects the changes to Item 4 and Schedule A.

All of the documents are recorded on the indefeasible title for the common property in the scheme.

Lot to be Added to Common Property

[45-2540]

If all or part of a lot outside a community titles scheme is to be added to the common property for the scheme, the new lot must adjoin the scheme (unless permitted otherwise) to ensure the scheme remains a single, continuous area of land (s. 115H of the *Land Title Act 1994*).

A lot or part of a lot within a scheme may also be added to the common property for the scheme.

A lot or part of a lot in a subsidiary scheme may be added to the common property of the principal scheme.

The current recorded CMS for both the principal scheme and the subsidiary scheme must clearly identify the intention to create the additional principal common property in both schedule B and the concept diagram.

Section 49DA of the Land Title Act 1994 Applies

Where a lot or part of a lot, within a community titles scheme is to be converted into additional common property, <u>and</u> Schedule B or the concept plan in the current recorded CMS for a scheme indicates this, the common property will be created on registration of a plan that spatially identifies the area of additional common property without additional documentation being required (s. 49DA of the Land Title Act). [See 45-2680].

Section 49DA of the Land Title Act 1994 Does Not Apply

Where s. 49DA of the Land Title Act does not apply (that is, Schedule B or the concept plan in the current recorded CMS for a scheme does not indicate that the lot is intended to be converted into additional common property) and only part of a lot is being added, it must first be subdivided by either a standard, building or volumetric format plan (as appropriate) to designate the area that is being transferred to the body corporate as a separate lot, if applicable. In these instances, the following documents must be lodged in the order shown:

1. a plan of subdivision (if required);

- 2. a transfer to the body corporate of the lot that is to become common property;
- 3. a New CMS to bring the lot into the scheme (if required);
- 4. a compiled plan, signed by the body corporate, converting the acquired lot to common property. The description on this plan must be 'common property subdividing (the lot/plan description of the lot acquired)'; and
- 5. a New CMS that incorporates the additional common property.

The plan (1), transfer (2) and plan (4) will be recorded on the indefeasible title for the lot(s) being converted to common property. The Request to record the New CMS will be recorded on the indefeasible title for scheme's common property. On the indefeasible title for scheme's common property it will also be noted that additional common property has been added to the scheme by virtue of the plan and transfer.

Where s. 49DA of the Land Title Act does not apply and the whole of a lot is to be added, steps 2 to 5 above must be followed.

It is not necessary for the new common property to be amalgamated with the existing common property by a plan of amalgamation.

Lot to be Added to a Community Title Lot

[45-2560]

This option is generally not available in a community titles scheme that comprises lots created by a building format plan. However, if the scheme comprises only part of a building, another lot within that building may be added to the scheme.

All or part of a lot that is outside a community titles scheme may be added to a lot in a community titles scheme if the lot or part of the lot to be added to the scheme adjoins the scheme land. If only part of a lot is to be added, the lot must first be subdivided by either a standard or volumetric format plan to create a separate lot to add to the scheme lot. The following documents are required to be lodged in the order shown:

- 1. plan of subdivision (if required);
- 2. transfer, over the lot to be transferred, in favour of the registered owner of the community title lot;
- 3. a New CMS to bring the lot into the scheme;
- 4. compiled plan in the appropriate format amalgamating the community titles lot and the lot being added;
- 5 a New CMS which amends Item 4 and Schedule A.

The Form 14 – General Request to record the New CMS (3) must state in Item 2 the land description and title reference for the common property for the scheme and the lot on plan description and title reference for the lot(s) to be included. Item 6 should refer to the lot(s) to be included in the community titles scheme and the schedule(s) to be amended.

Items 3 and 5 of the Form 14 should also include the owner of the lot. Both the body corporate and the registered owner of the lot added to the scheme must execute in Item 8 of the CMS.

The transfer (2) and plan (4) are recorded over their relative indefeasible titles simultaneously. The Request to record the New CMS (5) is recorded on the indefeasible title for common property for the scheme and the indefeasible title for the lot.

Part of Common Property to be Excised from a Community Titles Scheme

[45-2580]

Before part of the common property in a community titles scheme can be excised from the common property for the scheme, the part must first be designated as a separate lot by a standard or volumetric format plan.

Part of Common Property on a Standard or Volumetric Format Plan being Excised

[45-2600]

If the part of the common property that is being excised is a standard or volumetric format lot, the following documents are required to be lodged in the order shown:

- 1. a standard or volumetric format plan that shows the part of the common property to be excised as a standard or volumetric lot. The plan is to be approved by the relevant planning body and be prepared in accordance with directions 8 or 10 and 12 of the Registrar of Titles Directions for the Preparation of Plans;
- 2. a transfer of the standard or volumetric lot being excised; executed by the body corporate as transferor. The transfer is to be accompanied by the certificate/s required under the relevant regulation module that authorise the transaction (e.g. s. 184(5) of the Body Corporate and Community Management (Standard Module) Regulation 2020) and a statement under seal by the body corporate stating s. 96 of the *Body Corporate and Community Management Act 1997* has not been contravened;
- 3. a New CMS that identifies the extent of the scheme land by reference to the scheme land at item 4 and to the plan at item 6 of the CMS; and
- 4. The Form 14 General Request that accompanies the New CMS must state in Item 2 the land description and title reference for the common property for the scheme and the lot on plan description, and title reference for the lot(s) to be excised. Item 6 should refer to the lot(s) to be excised from the community titles scheme and, if applicable, the schedule(s) to be amended.

The plan, transfer and request to record New CMS will be recorded on the indefeasible title for common property for the scheme. The request to record New CMS will also be recorded on the indefeasible title for the lot to be excised.

Part of Common Property on a Building Format Plan Outside a Building or Structure Being Excised [45-2620]

If the part of the common property that is being excised is on a building format plan and outside a building or structure, the following documents are required to be lodged in the order shown:

- 1. a standard or volumetric format plan that shows the part of the common property to be excised as a standard or volumetric lot. The plan is to be approved by the relevant planning body and be prepared in accordance with directions 8 or 10 and 12 of the Registrar of Titles Directions for the Preparation of Plans;
- a transfer of the standard or volumetric lot(s) being excised; executed by the body corporate as transferor. The transfer is to be accompanied by the certificate/s required under the relevant regulation module that authorise the transaction (e.g. s. 184(5) of the Body Corporate and Community Management (Standard Module) Regulation 2020) and a statement under seal by the body corporate stating s. 96 of the *Body Corporate and Community Management Act 1997* has not been contravened;
- 3. a New CMS that identifies the extent of the scheme land by reference to the scheme land at item 4 and to the plan at item 6 of the CMS; and

4. The Form 14 – General Request that accompanies the New CMS must state in Item 2 the land description and title reference for the common property for the scheme and the lot on plan description, and title reference for the lot(s) to be excised. Item 6 should refer to the lot(s) to be excised from the community titles scheme and, if applicable, the schedule(s) to be amended.

Part of Common Property on a Building Format Plan within a Building or Structure Being Excised [45-2640]

If the part of the common property that is being excised is on a building format plan and within a building or structure, the following documents may be required to be lodged in the order shown:

- 1. a volumetric format plan that shows the part of the common property to be excised as a volumetric lot. The plan is to be approved by the relevant planning body and prepared in accordance with directions 10 and 12 of the Registrar of Titles Directions for the Preparation of Plans;
- 2. a transfer of the volumetric lot being excised; executed by the body corporate as transferor. The transfer is to be accompanied by the certificate/s required under the relevant regulation module that authorise the transaction (e.g. s. 184(5) of the Body Corporate and Community Management (Standard Module) Regulation 2020) and a statement under seal by the body corporate stating s. 96 of the *Body Corporate and Community Management Act 1997* has not been contravened;
- 3. a New CMS that identifies the extent of scheme land by reference to the scheme land at item 4 and the plan at item 6 of the CMS; and
- 4. The Form 14 General Request that accompanies to record the New CMS must state in Item 2 the land description and title reference for the common property for the scheme and the lot on plan description and title reference for the lot(s) to be excised. Item 6 should refer to the lot(s) to be excised from the community titles scheme and ,if applicable, the schedule(s) to be amended.

Depending on the individual circumstances and situation, one of the following may be required:

- 5. A further plan that amalgamates the volumetric lot being excised from the common property with an adjoining volumetric lot; OR
- 6. A Form 31 Covenant, pursuant to s. 97A(3)(c) of the *Land Title Act 1994* which links the volumetric lot being excised with another lot

A Lot or Part of a Lot Excised from a Community Titles Scheme

[45-2660]

When either a standard or volumetric area is to be excised from a community titles scheme, the following requirements apply:

- 1. if the **whole** of a standard or volumetric lot is to be excised, the following documents are required to be lodged in the order shown
 - (i) a transfer of the lot from the registered owner to the purchaser, (if required); and
 - (ii) a New CMS for the remainder of the scheme.

- 2. if only **part** of a standard or volumetric lot is to be excised, the following documents are required to be lodged in the order shown
 - (i) a standard or volumetric format plan that subdivides the lot affected;
 - (ii) a transfer of the lot to be excised from the registered owner to the purchaser (if required); and
 - (iii) a New CMS for the remainder of the scheme.

The Form 14 – General Request to record the New CMS must state in Item 2 the land description and title reference for the common property for the scheme and the lot on plan description and title reference for the lot(s) to be excised. Item 6 should refer to the lot(s) to be excised from the community titles scheme and the schedule(s) to be amended.

The plan (if required) and transfer will be recorded on the indefeasible title for the lot being excised. The New CMS will be registered simultaneously on the indefeasible title for common property for the scheme and the indefeasible title for the lot to be excised from the scheme.

Resumptions over scheme land in a Community Titles Scheme

[45-2670]

Where part of a community titles scheme is to be resumed by a constructing authority in accordance with the *Acquisition of Land Act 1967* the following instruments must be lodged for registration:

- 1. Plan of subdivision in the appropriate format; and
- 2. Request to record New CMS; and
- 3. Resumption instrument.

The requirements for the instruments lodged are as follows:

1. Plan of subdivision

The plan may only deal with the resumption action and must be signed by the constructing authority.

2. Request to record New CMS

Only changes from the previous contribution schedule lot entitlements the subject of the resumption can be altered in Schedule A of the CMS. Differences in the contribution schedule lot entitlements must be explained.

If the resumption affects an exclusive use area or services location diagrams, Schedule E and any relative diagram must also be amended. No other alterations or amendments in the CMS are permitted.

The consent of the planning body is not required (s. 60(6)(b)(ii) of the BCCMA) so a Form 18C – Planning Body Community Management Statement Notation is not required. Insert 'N/A' or 'Not applicable pursuant to s. 60(6)(b)(ii) of the *Body Corporate and Community Management Act 1997*' in Item 7 of the CMS.

The Form 14 may be signed by the body corporate or a solicitor for the applicant. The CMS at Item 8 is to be signed by the body corporate.

Alternatively, if the body corporate has not signed the Form 14 and the New CMS, the constructing authority may sign the Form 14 and New CMS on behalf of the body corporate (ss. 51(7) to (9) of BCCMA).

3. Resumption instrument

The current requirements for a resumption instrument apply (see part 14 – General Request, esp. [14-2320]).

Staged Subdivisions

[45-2680]

A staged subdivision exists when the First CMS for a scheme indicates that the scheme is to be developed progressively. An explanation of the staged development for the scheme is required in Schedule B of the First CMS and the explanation of the remaining development outlined in the CMS lodged with each subsequent stage until the development has been completed. Concept drawings that show how the scheme is to be progressively developed must be deposited with the CMS.

Staged subdivision is distinctly different from a decision made by one or more lot owners to resubdivide their lot(s) and/or common property to change the shape or number of lots or add to or reduce the size of the common property. In such instances a decision to re-subdivide will not be anticipated in the First CMS or included in a development master plan.

A range of options are available for implementing the staged development of what will ultimately become a community titles scheme. Some typical methods are explained in the following paragraphs. Regardless of the option that best accommodates the needs of the scheme, all land that will be comprised in either a current or future stage of the scheme must be revealed in the First CMS so that:

- all indefeasible title(s) are noted with the CMS number;
- all lots are identified as scheme land; and
- a composite 'Schedule of Lot Entitlements' is revealed.

Where a further stage of a scheme is being created by the registration of a plan of subdivision, the additional common property created in the further stage becomes common property for the scheme on registration of the plan only if Schedule B or the concept plan contained in the current recorded CMS for the scheme indicates that additional common property may be created (s. 49DA of the *Land Title Act 1994*). If s. 49DA of the Land Title Act does not apply to the creation of additional common property, the procedure outlined in [45-2540] should be followed.

A New CMS must be lodged with each subsequent plan that creates a further stage of the scheme. If a progressive subdivision is by a building format plan, common property must be created on that plan unless the plan is subdividing or amalgamating lots on a registered building format plan (s. 49C(2) of the Land Title Act).

As the fee simple interest in common property cannot be subject to mortgage (s. 41C(3) of the Land Title Act) and because every mortgagee must consent to the plan, no release of the mortgage as far as it relates to new common property is necessary.

Method 1 [45-2700]

In a situation where the base parcel for a community titles scheme consists of one or more lots, these lots may be subdivided into lots on either a standard or a volumetric format plan. The lots created are referred to in this Part as the 'original lots'.

One or more of those original lots may then be further subdivided into lots and common property by either a standard, volumetric or building format plan.

The CMS that is lodged with the first plan that creates common property for the scheme will reveal that the original lots, the subdivided lots and the common property are all part of the community titles scheme. It will also reveal the proposed development in stages for the lots.

Method 2 [45-2720]

The base parcel for a community titles scheme may be subdivided into lots and all or part of the proposed common property by either a standard or volumetric format plan.

The CMS that is lodged with that plan will reveal the proposed development in stages for the lots.

Method 3 [45-2740]

The base parcel for a community titles scheme may be subdivided into lots and all or part of the proposed common property by either a standard or volumetric format plan.

A lot may then be subdivided out of the common property and transferred to a third party for development as part of the original scheme.

The New CMS lodged with the plan that subdivides the common property will reveal that the lot is intended to remain part of the scheme and is for future subdivision.

Method 4 [45-2760]

The base parcel for a community titles scheme that is made up of standard format lots only may be subdivided by a building format plan. That plan may create building format lots and all or part of the proposed common property and leave a parcel remaining that is not common property. The remaining parcel is still a standard format lot.

The CMS that is lodged with that plan will reveal the proposed staged development of the remaining standard format lot if it is to be included in the scheme.

Layered arrangements

[45-2780]

A layered arrangement occurs when the CMS for a principal scheme indicates that one or more of the scheme lots will be further subdivided to create a separate scheme that will be a subsidiary of the principal scheme. Diagrams A and B illustrate the potential structures of layered arrangements.

Each subsidiary scheme created retains the lot entitlements allocated to the lot of the principal scheme on registration of the plan that created the principal scheme. The CMS for the principal scheme describes in Schedule A each subsidiary scheme as 'Community Titles Scheme [name] [number (if known)]' instead of a lot on plan.

On registration of each plan that creates a further layer or subdivides any lot within a subsidiary scheme, a New CMS must be lodged for both the principal scheme and the subsidiary scheme.

However, if scheme land for the principal scheme only is subdivided, a New CMS for the principal scheme only is required.

On creation of a subsidiary scheme, a new body corporate is established and that body corporate represents the subsidiary scheme on the body corporate for the principal scheme.

When establishing a layered arrangement, Schedule B of the CMS for the principal scheme should clearly set out details of the proposed layered development structure. If this information is disclosed in Schedule B of the CMS for the principal scheme, details of lot entitlements or plan numbers for subsidiary scheme(s) need not be shown. Each layer only requires approval by ordinary resolution of the body corporate for the scheme to which the lot being subdivided belongs, provided the CMS for the subsidiary scheme is in accordance with Schedule B of the CMS for the principal scheme. Any development that differs from Schedule B of the CMS for the principal scheme requires consent of the body corporate of the principal scheme by a resolution without dissent.

The CMS lodged with each plan that creates a subsidiary scheme must be a First CMS and must be signed by the owner of the lot(s) being subdivided to create the scheme.

The indefeasible titles created for the lots and common property for a subsidiary scheme will show the references to their own CMS number and the CMS for the principal scheme. If a scheme is a subsidiary of another subsidiary scheme, the indefeasible titles created will refer to the CMS numbers of all higher schemes as well as its own.

If the First CMS and if that First CMS has been replaced the current CMS, for a scheme indicates that additional common property for the principal scheme will be created on registration of a subsidiary scheme, the additional common property for the principal scheme is created on registration of the plan and CMS for the subsidiary scheme.

As the fee simple interest in common property cannot be subjected to mortgage (s. 41C(3) of the *Land Title Act 1994*) and because every mortgagee must consent to the plan, no release of the mortgage, as far as it relates to the new common property, is necessary.

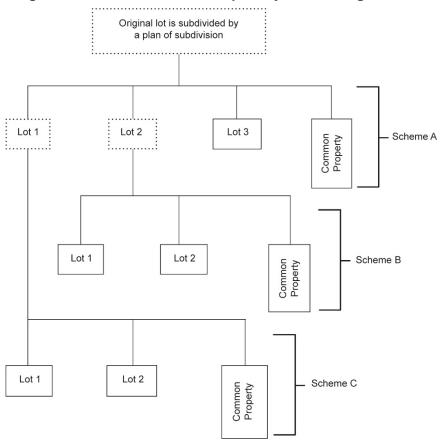


Diagram A – Illustration of a Simple Layered Arrangement of Schemes

Lots 1 and 2 in Scheme A are subdivided by further plans of subdivision to create basic Schemes B and C.

Accordingly, Lots 1 and 2 in Scheme A are themselves community titles schemes.

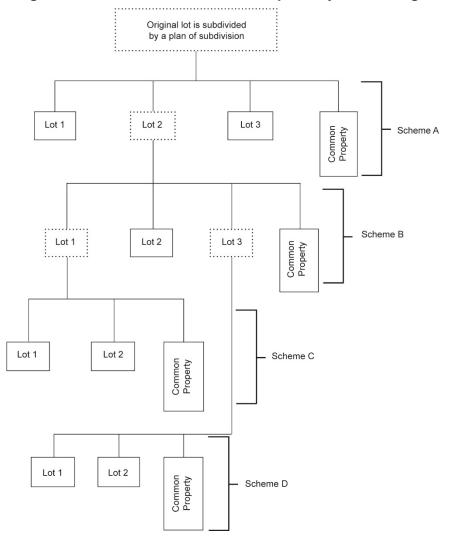


Diagram B – Illustration of a More Complex Layered Arrangement of Schemes

For the more complex layered arrangement of community titles schemes illustrated:

- Scheme A is the principal scheme because it is not a lot included in another community titles scheme.
- Scheme B is both a **subsidiary scheme** for Scheme A and a lot included in Scheme A, and includes three lots, two of which are community title schemes (Schemes C and D).
- Schemes C and D are both **basic schemes** because none of the lots included in either scheme is another community titles scheme.
- Schemes C and D are also **subsidiary schemes** for both Schemes A and B. However, neither Scheme C nor Scheme D is a lot included in Scheme A, but each scheme is a lot included in Scheme B.
- Scheme land for Scheme D consists of Lot 1, Lot 2, and the common property for Scheme D.
- Scheme land for Scheme C consists of Lot 1, Lot 2, and the common property for Scheme C.
- Scheme land for Scheme B consists of Lot 2, the common property for Scheme B, the scheme land for Scheme C and the scheme land for Scheme D.

• **Scheme land** for Scheme A consists of Lot 1, Lot 3, the common property for Scheme A, and the scheme land for Scheme B.

Definitions for Transitional Provisions

[45-2840]

'Existing 1980 Act plan' means:

- (a) a former building units plan or group titles plan within the meaning of s. 5(1) of the 1980 Act; or
- (b) a building units plan or group titles plan registered under the 1980 Act; to which, immediately before the commencement, the 1980 Act applied, other than as a plan brought into existence for a 'specified Act'.

'Future 1980 Act plan' means a building units plan or group titles plan registered under the 1980 Act after the commencement, other than a building units plan or group titles plan brought into existence for a 'specified Act'.

'New scheme' means the community titles scheme established under Chapter 8 Part 1 of the BCCMA), for a 1980 Act plan.

'1980 Act' means the Building Units and Group Titles Act 1980.

'1980 Act plan' means an existing 1980 Act plan or a future 1980 Act plan.

'Specified Act' means:

- (a) Integrated Resort Development Act 1987; or
- (b) Mixed Use Development Act 1993; or
- (c) Registration of Plans (H.S.P. (Nominees) Pty Limited) Enabling Act 1980: or
- (d) Registration of Plans (Stage 2) (H.S.P. (Nominees) Pty Limited) Enabling Act 1984: or
- (e) Sanctuary Cove Resort Act 1985.

Existing 1980 Act Plans

[45-2860]

The following applies to each existing 1980 Act plan:

- on commencement of the BCCMA, a community titles scheme was established for each existing plan;
- the community titles scheme established is a basic scheme;
- each lot on the existing plan becomes a lot in the community titles scheme that was established;
- the scheme land for the new community titles scheme is all of the land that is included in the parcel for the existing plan;
- each item of additional common property under the 1980 Act (Part 2, Division 2) for the existing plan (other than a parcel of additional common property acquired as freehold land and incorporated into the common property for the existing plan) became a body corporate asset for the community titles scheme that was established; and

- any exclusive use by-law that applied to an item of common property and has continuing effect under Chapter 8 Part 1, applies to that body corporate asset;
- the community titles scheme that was established is deemed to include by-laws identical to the by-laws in force before commencement of the BCCMA;
- the body corporate established under the 1980 Act for the existing plan was taken to be, without change to its corporate identity, the body corporate for the new scheme;
- a person who immediately before commencement of the BCCMA held the office of chairperson, secretary, treasurer or member of the committee of the body corporate for the existing plan continued in the corresponding office under the BCCMA as if elected or appointed to that office under the BCCMA; and
- the original proprietor for the existing plan becomes the original owner for the community titles scheme that was established.

Application of 1980 Act to Plans Not for a 'Specified Act'

[45-2880]

A 1980 Act plan **lodged before** the commencement of the BCCMA may be registered under the 1980 Act.

An instrument (transfer, easement, etc. of a lot(s) on the plan) executed for the purpose of the plan before the commencement, may be registered under the 1980 Act.

Application of 1980 Act to Plan for a 'Specified Act'

[45-2900]

For every building units plan or group titles plan that was **registered before** commencement of the BCCMA, the 1980 Act continues to apply to the plan after commencement, subject to the specified Act.

Every building units plan or group titles plan that was **lodged** for registration under the 1980 Act **before** commencement of the BCCMA may be registered after the commencement and the 1980 Act applies on and from commencement, subject to the specified Act.

Every building units plan or group titles plan that was **lodged** for registration under the 1980 Act within six months **after** commencement of the BCCMA was registered under the 1980 Act. The 1980 Act applies to the plan on and from its registration, subject to the specified Act.

However, every plan that is lodged for registration under a specified Act on or after 13 July 1997 must comply with all provisions of the specified Act.

An instrument (transfer, easement, etc.) affecting a lot on the plan that was executed for the purposes of the plan may be registered regardless of whether it was executed before or after commencement of the BCCMA.

Classification of Existing Plan

[45-2920]

The following applied immediately upon establishment of a community titles scheme for an existing plan:

- a building units plan is taken to be a 'building format plan' under the *Land Title Act* 1994.
- a group titles plan
 - (a) is taken to be a 'standard format plan' under the Land Title Act; and

(b) all easements that applied under s. 15 (Support) and s. 17 (Services) of the 1980 Act apply to the community titles scheme that was established on commencement of the BCCMA.

Future 1980 Act Plans

[45-2940]

The following applies to each future 1980 Act plan:

- immediately, upon registration of a future 1980 Act plan under the 1980 Act, a community titles scheme (the 'new scheme') is established for the future plan;
- the new scheme is a basic scheme;
- each lot on the future plan becomes a lot in the new scheme;
- the scheme land for the new scheme is all land included in the parcel for the future plan;
- the body corporate formed under the 1980 Act for the future plan is taken to be, without change to its corporate identity, the body corporate for the new scheme; and
- the original proprietor of the future plan is the original owner of the new scheme.

[45-2950] to [45-3120] deleted

Termination of a Community Titles Scheme

[45-3140]

A community titles scheme may be terminated by lodging a plan that amalgamates all land comprised in the scheme. The plan must be prepared in keeping with the 'Registrar of Titles Directions for the Preparation of Plans'. The plan may be compiled from the plan to be extinguished, subject to the normal requirements for compiled plans.

The plan must be signed by either the body corporate or by the person on whose application a court ordered the termination of the scheme. It becomes the instrument of application for termination as required by s. 79 of the BCCMA.

Evidence of the termination, as required by Part 6A Division 7 of the *Land Title Act 1994*, must be deposited with the plan when it is lodged. Evidence of the termination may be:

- (a) a certified copy of the body corporate resolution to terminate the scheme and any agreements entered into by the parties about termination issues; or
- (b) an order of the court to terminate the scheme.

The resolution and any agreements may be certified by the secretary or any other appointed person.

On lodgement of a plan for termination of a scheme the Registrar will search the Register to determine if there is any land held as an asset that should be dealt with as part of the termination process.

On registration of the plan:

- the particulars about the scheme and its CMS will be cancelled;
- one or more indefeasible titles will be created for the new lot(s) that comprises all of the land that, immediately before the cancellation, was scheme land;

- the indefeasible title(s) will show the registered owners of all of the lots previously included in the scheme as tenants in common with shares proportionate to the lot entitlements shown in the schedule of interest in the cancelled CMS;
- the indefeasible title(s) will also show the share of each registered owner as being subject to any mortgage(s), lease(s) or other interest(s) previously registered on the cancelled title to their lot in the terminated community titles scheme.

A basic scheme is defined as a community titles scheme that has one level of management. Consequently, if terminating a layered arrangement of schemes, all subsidiary schemes must be terminated first. When all subsidiary schemes have been terminated, the principal scheme may be terminated.

Amalgamation of Existing Schemes

[45-3160]

The BCCMA provides for amalgamation of two or more community titles schemes.

Two or more schemes may be amalgamated if none of them are subsidiary schemes.

Two or more subsidiary schemes may be amalgamated if each is a lot comprised in one principal scheme and provided they are not the only lots in the principal scheme.

Schemes may only be amalgamated if the bodies corporate for each scheme agree by resolutions without dissent to the amalgamation and to the First CMS for the amalgamated scheme. If the schemes to be amalgamated are subsidiary schemes, the body corporate for the principal scheme must also consent to the amalgamation by an ordinary resolution. Alternatively, a District Court may order that two or more schemes be amalgamated.

If a District Court makes an order that two or more schemes are to be amalgamated, the court may also make orders about:

- (a) the contents of the CMS for the amalgamated scheme; and
- (b) the disposition of assets and/or liabilities of the schemes prior to the amalgamation.

When two or more schemes are amalgamated, their existence as separate schemes ends and a new scheme is created. The lots and common property of each of the amalgamated schemes become the lots and common property for the amalgamated scheme. However, schemes may not be amalgamated if the proposed scheme would not conform to the requirements of the BCCMA.

Documentation for Amalgamating Schemes

[45-3180]

The documentation required to **voluntarily** amalgamate two or more existing community titles schemes comprises:

- a Form 14 General Request to amalgamate (no lodgement fee is applicable) with:
 - a certified copy of each resolution is required to evidence that the schemes may be amalgamated (ss. 115W and 115X of the *Land Title Act 1994*); and
- a Form 14 General Request to record First CMS with:
 - a First CMS for the amalgamated scheme (the CMS must reflect the provisions agreed to by the previous bodies corporate for the separate schemes by resolutions without dissent); and

• a properly completed Form 18C – Planning Body Community Management Statement Notation signed by the planning body.

The documentation required to amalgamate two or more existing community titles schemes to comply with a District Court order comprises:

- a Form 14 General Request to amalgamate (no lodgement fee is applicable) with:
 - a certified copy of the District Court order; and
- a Form 14 General Request to record First CMS with:
 - a First CMS for the amalgamated scheme; and
 - a properly completed Form 18C Planning Body Community Management Statement Notation signed by the planning body.

Item 6 of the Form 14 – General Request to record First CMS must include the name and address for service of the body corporate for the amalgamated scheme.

The name of the amalgamated scheme may be:

- a new name that has not already been registered or reserved for another scheme; or
- the name of one of the schemes being amalgamated (upon registration of the Request, the names of the schemes being amalgamated cease to exist and are available for use for the new scheme and if not used, for any other scheme).

If the schemes to be amalgamated are subsidiary schemes a New CMS for the principal scheme is also required (ss. 115W and 115X of the Land Title Act).

On registration of the Form 14 – General Request to amalgamate the following will take place:

- the CMS numbers for the schemes being amalgamated will be cancelled; and
- a new CMS number will be generated for the First CMS for the new scheme; and
- the indefeasible titles for common property in the schemes being amalgamated will be cancelled; and
- an indefeasible title for the common property for the new scheme will be created.

If any reciprocal easements have been registered on the cancelled indefeasible titles for the common property for the previous schemes they will be surrendered as part of the amalgamation process. Note: Section 87(b) of the Land Title Act will be relied upon to surrender any reciprocal easements. The existing indefeasible titles for the lots in the scheme will not be cancelled, however, the CMS reference for each relevant original scheme will be updated as the CMS number created for the amalgamated scheme.

Forms

General Guide to Completion of CMS Form

[45-4000]

• There must be margins free from printing and writing of not less than 10mm on all sides of the form.

- The form must be clearly printed on one side of the sheet only and be produced in a way that is permanent and allows reproduction by photographic means to the satisfaction of the Registrar in a print size no smaller than 1.8mm (10 point).
- The whole of the form, whether printed or processed, must appear on one side of one sheet only. No panel may be removed (i.e. the item must be shown in full even if not used).
- Forms must not be folded.
- All numbered items are to be completed or if not applicable to be either ruled through diagonally or marked N/A.
- If there is insufficient space in any item insert only the words 'see Annexure' or 'see Enlarged Panel' and attach a Form 20. Enlarged panels must be used to accommodate data that cannot be contained on the form. An enlarged panel may be used for any number of items. Schedules A to E in the CMS cannot have annexures.
- All information relating to the schedules must appear in the relevant schedule and the schedules must appear in order. Annexures or Enlarged Panels to Schedules A to E are not acceptable.
- The annexure or enlarged panel should be identified either by title reference (at least one) or the scheme name, numbered consecutively and should show the item name and number, e.g. Item 8 Execution by original owner/consent of body corporate.
- Annexures including enlarged panels and schedules must be consecutively numbered commencing with the form which is page 1, e.g. page 1 of 5. The page number must appear in the top right hand corner of each page including any sketch plans.
- Page numbering starts with the CMS as page 1, although the Form 14 General Request forms part of the lodgement.
- Alterations to information entered on the form should be crossed out (not erased or obliterated by painting over) and initialled by the parties. Initialling is not necessary when deleting optional items or panels ruled through.
- An Australian company name must in all circumstances be followed by its Australian Company Number or Australian Registered Body Number.
- A form and its supporting documents should be bound with one staple at the top left hand corner.

Example 1.1 - First CMS - Basic Scheme

QUEENSLAND TITLES REGISTRY FIRST/NEW COMMUNITY MANAGEMENT STATEMENT

Body Corporate and Community Management Act 1997

CMS Version 4 Page 1 of 3

THIS STATEMENT MUST BE LODGED TOGETHER WITH A FORM 14 GENERAL REQUEST AND IN THE CASE OF A NEW STATEMENT MUST BE LODGED WITHIN THREE (3) MONTHS OF THE DATE OF CONSENT BY THE BODY CORPORATE

Office use only
CMS LABEL NUMBER

This statement incorporates and must include the following:

Schedule A - Schedule of lot entitlements

Schedule B - Explanation of development of scheme land

Schedule C - By-laws

Schedule D - Any other details

Schedule E - Allocation of exclusive use areas

1. Name of community titles scheme

BRIGHTON VILLA COMMUNITY TITLES SCHEME

2. Regulation module

SMALL SCHEMES MODULE

Name of body corporate

BODY CORPORATE FOR BRIGHTON VILLA COMMUNITY TITLES SCHEME

4. Scheme land

Lot on Plan Description

COMMON PROPERTY OF
BRIGHTON VILLA COMMUNITY
TITLES SCHEME

LOTS 1 TO 4 ON SP12347

Title Reference

50046170

5. *Name and address of original owner

BRIGHTON PTY LTD ACN 007 768 903 PO BOX 727 BRISBANE QLD 4001 6. Reference to plan lodged with this statement

SP12347

first community management statement only

7. New CMS exemption to planning body community management statement notation (if applicable*)

Insert exemption clause (if no exemption – insert 'N/A' or 'not applicable')

N/A

*If there is no exemption or for a first community management statement (CMS), a Form 18C must be deposited with the Request to record the CMS.

8. Execution by original owner/Consent of body corporate

(seal) or full name of company to be shown C Johns, Director CHARLES JOHNS K Brown, Director/Secretary KENNETH BROWN

20/11/2021

Execution Date

*Execution

*Original owner to execute for a <u>first</u> community management statement *Body corporate to execute for a <u>new</u> community management statement

Privacy Statement

Collection of information from this form is authorised by legislation and is used to maintain publicly searchable records. For more information see the Department's website.

SCHEDULE A SCHEDULE OF LOT ENTITLEMENTS

Lot on Plan	Contribution	Interest
Lot 1 on SP12347	1	1
Lot 2 on SP12347	1	1
Lot 3 on SP12347	1	1
Lot 4 on SP12347	1	1

TOTALS	4	4

N.B. – Any First CMS lodged after 14 April 2011 must address in Schedule A the requirements of ss. 46(9) and 66(1)(db) and (dc) of the *Body Corporate and Community Management Act 1997* for all the lots in the scheme. See [45-4120].

SCHEDULE B EXPLANATION OF THE DEVELOPMENT OF SCHEME LAND

Not applicable (or an indication that it is not applicable e.g. N/A).

SCHEDULE C BY-LAWS

(EITHER)

By-laws in Schedule 4 of the Body Corporate and Community Management Act 1997 apply to this scheme.

(OR)

N.B. If Schedule 4 of the *Body Corporate and Community Management Act 1997* does not apply or is modified, either by addition or deletion, the full text of the by-laws, shall be clearly set out. If any exclusive use areas are included in the by-laws, a reference to their allocation in Schedule E should also be included.

SCHEDULE D OTHER DETAILS REQUIRED/PERMITTED TO BE INCLUDED

(EITHER)

Not applicable (or an indication that it is not applicable e.g. N/A).

(OR)

Insert a full explanation of any other details required or permitted that are to be included in the scheme.

- N.B. If the development approval date is on or after 4 March 2003, one (1) or more services location diagrams (SLD) must be annexed by way of alpha identifier to this schedule and may be identified in either of the following methods:
 - 1. a statement referencing the inclusion of the SLD identifying the lots to be affected, or proposed to be affected, by statutory easements and state the type of statutory easement; or
 - 2. include the type of statutory easement in a matrix form if desired. An example matrix relevant to a building format plan is reproduced for reference.

Lots on Plan or Common Property	Statutory Easement	Service Location Diagrams
Common Property	Support, shelter and services	C and D
Lot 1 on SP12347	Support, shelter and services	
Lot 2 on SP12347	Support, shelter and services	
Lot 3 on SP12347	Support, shelter and services	
Lot 4 on SP12347	Support, shelter and services	

SCHEDULE E DESCRIPTION OF LOTS ALLOCATED EXCLUSIVE USE AREAS OF COMMON PROPERTY

(EITHER)

Not applicable (or an indication that it is not applicable e.g. N/A).

(OR)

The description of the relative lot(s) and a description of the exclusive use area(s) allocated to the lot(s) should be included in the appropriate format (see Example 2 for the format). A sketch plan of the exclusive use area(s) in accordance with the Registrar of Titles Directions for the Preparation of Plans must also be attached.

Example 1.2 - New CMS Basic Scheme

QUEENSLAND TITLES REGISTRY FIRST/NEW COMMUNITY MANAGEMENT STATEMENT

Body Corporate and Community Management Act 1997

CMS Version 4 Page 1 of 3

THIS STATEMENT MUST BE LODGED TOGETHER WITH A FORM 14 GENERAL REQUEST AND IN THE CASE OF A NEW STATEMENT MUST BE LODGED WITHIN THREE (3) MONTHS OF THE DATE OF CONSENT BY THE BODY CORPORATE

Office use only
CMS LABEL NUMBER

This statement incorporates and must include the following:

Schedule A - Schedule of lot entitlements

Schedule B - Explanation of development of scheme land

Schedule C - By-laws

Schedule D - Any other details

Schedule E - Allocation of exclusive use areas

1. Name of community titles scheme

BRIGHTON VILLA COMMUNITY TITLES SCHEME 1010

2. Regulation module

SMALL SCHEMES MODULE

3. Name of body corporate

BODY CORPORATE FOR BRIGHTON VILLA COMMUNITY TITLES SCHEME 1010.

4. Scheme land

N/A

Lot on Plan Description

COMMON PROPERTY OF

BRIGHTON VILLA COMMUNITY

TITLES SCHEME

LOT 1 ON SP12347

LOT 2 ON SP12347 LOT 2 ON SP12347 LOT 3 ON SP12347 LOT 4 ON SP12347 Title Reference

56000010

56000011 56000012

56000013 56000014

5. *Name and address of original owner

first community management statement only

6. Reference to plan lodged with this statement

N/A

7. New CMS exemption to planning body community management statement notation (if applicable*)

Insert exemption clause (if no exemption - insert 'N/A' or 'not applicable')

Not applicable pursuant to s. 60(6) of the Body Corporate and Community Management Act 1997

*If there is no exemption or for a first community management statement (CMS), a Form 18C must be deposited with the Request to record the CMS.

8. Execution by original owner/Consent of body corporate

(seal of body corporate)

C Johns, Committee Member CHARLES JOHNS K Brown, Secretary KENNETH BROWN

20/12/2021

Execution Date

*Execution

*Original owner to execute for a <u>first</u> community management statement *Body corporate to execute for a <u>new</u> community management statement

Privacy Statement

Collection of information from this form is authorised by legislation and is used to maintain publicly searchable records. For more information see the Department's website.

SCHEDULE A SCHEDULE OF LOT ENTITLEMENTS

Lot on Plan	Contribution	Interest
Lot 1 on SP12347	1	1
Lot 2 on SP12347	1	1
Lot 3 on SP12347	1	1
Lot 4 on SP12347	1	1

TOTALS	4	4

N.B. – See [45-4120].

SCHEDULE B EXPLANATION OF THE DEVELOPMENT OF SCHEME LAND

Not applicable (or an indication that it is not applicable e.g. N/A).

SCHEDULE C BY-LAWS

(EITHER)

By-laws in Schedule 4 of the Body Corporate and Community Management Act 1997 apply to this scheme.

(OR)

N.B. If Schedule 4 of the *Body Corporate and Community Management Act 1997* does not apply or is modified, either by addition or deletion, the full text of the by-laws, shall be clearly set out. If any exclusive use areas are included in the by-laws, a reference to their allocation in Schedule E should also be included.

SCHEDULE D OTHER DETAILS REQUIRED/PERMITTED TO BE INCLUDED

(EITHER)

Not applicable (or an indication that it is not applicable e.g. N/A).

(OR)

Insert a full explanation of any other details required or permitted that are to be included in the scheme.

- N.B. If the development approval date of the plan is on or after 4 March 2003, one (1) or more services location diagrams (SLD) must be annexed by way of alpha identifier to this schedule and may be identified in either of the following methods:
 - 1. a statement referencing the inclusion of the SLD identifying the lots to be affected, or proposed to be affected, by statutory easements and state the type of statutory easement; or
 - 2. include the type of statutory easement in a matrix form if desired. An example matrix relevant to a building format plan is reproduced for reference.

Lots on Plan or Common Property	Statutory Easement	Service Location Diagrams
Common Property	Support, shelter and services	C and D
Lot 1 on SP12347	Support, shelter and services	
Lot 2 on SP12347	Support, shelter and services	
Lot 3 on SP12347	Support, shelter and services	
Lot 4 on SP12347	Support, shelter and services	

SCHEDULE E

DESCRIPTION OF LOTS ALLOCATED EXCLUSIVE USE AREAS OF COMMON PROPERTY

(EITHER)

Not applicable (or an indication that it is not applicable e.g. N/A).

(OR)

The description of the relative lot(s) and a description of the exclusive use area(s) allocated to the lot(s) should be included in the appropriate format (see Example 2 for the format). A sketch plan of the exclusive use area(s) in accordance with the Registrar of Titles Directions for the Preparation of Plans must also be attached.

Example 2.1 – First CMS - Staged Subdivision, First Stage (All Stages Not Included in the First CMS and No Additional Common Property to be Created)

QUEENSLAND TITLES REGISTRY FIRST/NEW COMMUNITY MANAGEMENT STATEMENT

CMS Version 4 Page 1 of 3

THIS STATEMENT MUST BE LODGED TOGETHER WITH A FORM 14 GENERAL REQUEST AND IN THE CASE OF A NEW STATEMENT MUST BE LODGED WITHIN THREE (3) MONTHS OF THE DATE OF CONSENT BY THE BODY CORPORATE

Office use only
CMS LABEL NUMBER

This statement incorporates and must include the following:

Schedule A - Schedule of lot entitlements

Schedule B - Explanation of development of scheme land

Schedule C - By-laws

Schedule D - Any other details

Schedule E - Allocation of exclusive use areas

1. Name of community titles scheme

Body Corporate and Community Management Act 1997

GRANDVIEW HEIGHTS COMMUNITY TITLES SCHEME

2. Regulation module

STANDARD MODULE

3. Name of body corporate

BODY CORPORATE FOR GRANDVIEW HEIGHTS COMMUNITY TITLES SCHEME

4. Scheme land

Lot on Plan Description

COMMON PROPERTY OF

GRANDVIEW HEIGHTS

COMMUNITY TITLES SCHEME

LOTS 1 TO 12 AND 99 ON

SP12348

Title Reference 50131185

5. *Name and address of original owner

GRAND VIEWS PTY LTD ACN 333 306 001 PO BOX 222 BRISBANE QLD 4001 6. Reference to plan lodged with this statement

SP12348

first community management statement only

7. New CMS exemption to planning body community management statement notation (if applicable*)

Insert exemption clause (if no exemption – insert 'N/A' or 'not applicable')

N/A

*If there is no exemption or for a first community management statement (CMS), a Form 18C must be deposited with the Request to record the CMS.

8. Execution by original owner/Consent of body corporate

(seal) or full name of company to be shown B May, Director BRIAN MAY S Doust, Director/Secretary STEPHEN DOUST

20/11/2021

Execution Date

*Execution

*Original owner to execute for a <u>first</u> community management statement *Body corporate to execute for a <u>new</u> community management statement

Privacy Statement

Collection of information from this form is authorised by legislation and is used to maintain publicly searchable records. For more information see the Department's website.

SCHEDULE A SCHEDULE OF LOT ENTITLEMENTS

Lot on Plan	Contribution	Interest
Lot 1 on SP12348	1	1
Lot 2 on SP12348	1	1
Lot 3 on SP12348	1	1
Lot 4 on SP12348	1	1
Lot 5 on SP12348	1	1
Lot 6 on SP12348	1	1
Lot 7 on SP12348	1	1
Lot 8 on SP12348	1	1
Lot 9 on SP12348	1	1
Lot 10 on SP12348	1	1
Lot 11 on SP12348	1	1
Lot 12 on SP12348	1	1
Lot 99 on SP12348	1	1

TOTALS	13		13

N.B. – Any First CMS lodged after 14 April 2011 must address in Schedule A the requirements of ss. 46(9) and 66(1)(db) and (dc) of the *Body Corporate and Community Management Act 1997* for all the lots in the scheme. See [45-4120].

SCHEDULE B EXPLANATION OF THE DEVELOPMENT OF SCHEME LAND

Lot 99 on SP12348 is to be further subdivided by a standard format plan into 8 lots under the standard module for residential purposes.

- **N.B.** 1. Concept drawings in accordance with section 66(1)(f)(i) of the *Body Corporate and Community Management Act 1997* must also be included.
 - 2. The purpose of any future allocations for the scheme and the stages in which the future allocations are to be made should also be included.

(Where concept drawings are annexed they should be on international sheet size A4 or A3 and comply with imaging quality requirements.)

SCHEDULE C BY-LAWS

(EITHER)

By-laws in Schedule 4 of the Body Corporate and Community Management Act 1997 apply to this scheme.

(OR)

N.B. If Schedule 4 of the *Body Corporate and Community Management Act 1997* does not apply or is modified, either by addition or deletion, **the full text of the by-laws shall be clearly set out**. If any exclusive use areas are included in the by-laws, a reference to their allocation in Schedule E should also be included.

Exclusive Use

12. The proprietors of lots identified in Schedule E are entitled to exclusive use of the areas allocated therein and as identified on sketch plans marked "A" and "B" attached hereto.

SCHEDULE D OTHER DETAILS REQUIRED/PERMITTED TO BE INCLUDED

Not applicable (or an indication that it is not applicable e.g. N/A).

(OR)

Insert a full explanation of any other details required or permitted that are to be included in the scheme.

- N.B. If the development approval date is on or after 4 March 2003, one (1) or more services location diagrams (SLD) must be annexed by way of alpha identifier to this schedule and may be identified in either of the following methods:
 - 1. a statement referencing the inclusion of the SLD identifying the lots to be affected, or proposed to be affected, by statutory easements and state the type of statutory easement; or
 - 2. include the type of statutory easement in a matrix form if desired. An example matrix relevant to a building format plan is reproduced for reference.

Lots on Plan or Common Property	Statutory Easement	Service Location Diagrams
Common Property	Support, shelter and services	C and D
All lots	Support, shelter and services	

SCHEDULE E DESCRIPTION OF LOTS ALLOCATED EXCLUSIVE USE AREAS OF COMMON PROPERTY

(EITHER)

Not applicable (or an indication that it is not applicable e.g. N/A).

(OR)

The description of the relative lot(s) and a description of the exclusive use area(s) allocated to the lot(s) should be included in the appropriate format (see Example 2 for the format). A sketch plan of the exclusive use area(s) in accordance with the Registrar of Titles Directions for the Preparation of Plans must also be attached.

Lot on Plan	Exclusive use area
Lot 2 on SP12348	Area "1" on sketch marked "A"
Lot 4 on SP12348	Area "2" on sketch marked "A"

Or, if lots have more than one exclusive use area the purpose may be included by the addition of an extra box to the above:

Lot on Plan	Exclusive use area	Purpose
Lot 2 on SP12348	Area "1" on sketch marked "A"	Carpark
	Area "1 " on sketch marked "B"	Storage
Lot 4 on SP12348	Area "2" on sketch marked "A"	Carpark
	Area "2" on sketch marked "B"	Storage

Example 2.2 New CMS - Staged Subdivision, Last Stage

QUEENSLAND TITLES REGISTRY FIRST/NEW COMMUNITY MANAGEMENT STATEMENT

Body Corporate and Community Management Act 1997

CMS Version 4 Page 1 of 4

THIS STATEMENT MUST BE LODGED TOGETHER WITH A FORM 14 GENERAL REQUEST AND IN THE CASE OF A NEW STATEMENT MUST BE LODGED WITHIN THREE (3) MONTHS OF THE DATE OF CONSENT BY THE BODY CORPORATE

Office use only
CMS LABEL NUMBER

This statement incorporates and must include the following:

Schedule A - Schedule of lot entitlements

Schedule B - Explanation of development of scheme land

Schedule C - By-laws

Schedule D - Any other details

Schedule E - Allocation of exclusive use areas

1. Name of community titles scheme

GRANDVIEW HEIGHTS COMMUNITY TITLES SCHEME 1357

2. Regulation module

STANDARD MODULE

3. Name of body corporate

BODY CORPORATE FOR GRANDVIEW HEIGHTS COMMUNITY TITLES SCHEME 1357

4. Scheme land

Lot on Plan Description SEE ENLARGED PANEL Title Reference

5. *Name and address of original owner

NOT APPLICABLE

6. Reference to plan lodged with this statement

SP123459

first community management statement only

7. New CMS exemption to planning body community management statement notation (if applicable*)

Insert exemption clause (if no exemption – insert 'N/A' or 'not applicable')

N/A

*If there is no exemption or for a first community management statement (CMS), a Form 18C must be deposited with the Request to record the CMS.

8. Execution by original owner/Consent of body corporate

(seal of body corporate)

C Dore, Chairperson/Secretary
CARLTON DORE
G Senior, Committee Member
GEORGE SENIOR

20/12/2021 Execution Date

*Execution

*Original owner to execute for a <u>first</u> community management statement *Body corporate to execute for a <u>new</u> community management statement

Privacy Statement

Collection of information from this form is authorised by legislation and is used to maintain publicly searchable records. For more information see the Department's website.

Land Title Act 1994, Land Act 1994 and Water Act 2000

EITHER Title Reference [56000000] OR GRANDVIEW HEIGHTS COMMUNITY TITLES SCHEME 1357

Scheme Land

Description of Lot	Parish	Title Reference
Common Property of Grandview		56000000
Heights community titles scheme 1357		
Lot 1 on SP12348		56000001
Lot 2 on SP12348		56000002
Lot 3 on SP12348		56000003
Lot 4 on SP12348		56000004
Lot 5 on SP12348		56000005
Lot 6 on SP12348		56000006
Lot 7 on SP12348		56000007
Lot 8 on SP12348		56000008
Lot 9 on SP12348		56000009
Lot 10 on SP12348		56000010
Lot 11 on SP12348		56000011
Lot 12 on SP12348		56000012
Lot 13 on SP123459		
Lot 14 on SP123459		
Lot 15 on SP123459		
Lot 16 on SP123459		
Lot 17 on SP123459		
Lot 18 on SP123459		
Lot 19 on SP123459		
Lot 20 on SP123459		

OR

Scheme Land

Description of Lot

Common Property of Grandview Heights Community Titles Scheme 1357

Lots 1 to 12 on SP12348

Lots 13 to 20 on SP123459

Title Reference

56000000

56000001 to 56000012

SCHEDULE A SCHEDULE OF LOT ENTITLEMENTS

Lot on Plan	Contribution	Interest
Lot 1 on SP12348	1	1
Lot 2 on SP12348	1	1
Lot 3 on SP12348	1	1
Lot 4 on SP12348	1	1
Lot 5 on SP12348	1	1
Lot 6 on SP12348	1	1
Lot 7 on SP12348	1	1
Lot 8 on SP12348	1	1
Lot 9 on SP12348	1	1
Lot 10 on SP12348	1	1
Lot 11 on SP12348	1	1
Lot 12 on SP12348	1	1
Lot 13 on SP123459	1	1
Lot 14 on SP123459	1	1
Lot 15 on SP123459	1	1
Lot 16 on SP123459	1	1
Lot 17 on SP123459	1	1
Lot 18 on SP123459	1	1
Lot 19 on SP123459	1	1
Lot 20 on SP123459	1	1

TOTALS 20 20

N.B. - See [45-4120].

SCHEDULE B EXPLANATION OF THE DEVELOPMENT OF SCHEME LAND

Not applicable (or an indication that it is not applicable e.g. N/A).

SCHEDULE C BY-LAWS

(EITHER)

By-laws in Schedule 4 of the Body Corporate and Community Management Act 1997 apply to this scheme.

(OR)

N.B. If Schedule 4 of the *Body Corporate and Community Management Act 1997* does not apply or is modified, either by addition or deletion, **the full text of the by-laws applicable to this statement shall be clearly set out**. If any exclusive use areas are included in the by-laws, a reference to their allocation in Schedule E should also be included.

Where an exclusive use by-law is to be included the following wording may be used as the basis:

Exclusive Use

12. The proprietors of lots identified in Schedule E are entitled to exclusive use of the areas allocated therein and as identified on the sketch plans marked "A" and "B" attached hereto.

SCHEDULE D

OTHER DETAILS REQUIRED/PERMITTED TO BE INCLUDED

(EITHER)

Not applicable (or an indication that it is not applicable e.g. N/A).

(OR)

Insert a full explanation of any other details required or permitted that are to be included in the scheme.

- N.B. If the development approval date is on or after 4 March 2003, one (1) or more services location diagrams (SLD) must be annexed by way of alpha identifier to this schedule and may be identified in either of the following methods:
 - 1. a statement referencing the inclusion of the SLD identifying the lots to be affected, or proposed to be affected, by statutory easements and state the type of statutory easement; or
 - 2. include the type of statutory easement in a matrix form if desired. An example matrix relevant to a building format plan is reproduced for reference.

Lots on Plan or Common Property	Statutory Easement	Service Location Diagrams
Common Property	Support, shelter and services	C and D
All lots	Support, shelter and services	

SCHEDULE E

DESCRIPTION OF LOTS ALLOCATED EXCLUSIVE USE AREAS OF COMMON PROPERTY

(EITHER)

Not applicable (or an indication that it is not applicable e.g. N/A).

(OR)

The description of the relative lot(s) and a description of the exclusive use are(s) allocated to the lot(s) should be included in the format below. A sketch plan of the exclusive use area(s) in accordance with the Registrar of Titles Directions for the Preparation of Plans must also be attached.

Example of allocation of exclusive use areas:

Lot on Plan	Exclusive Use Area	
Lot 2 on SP12348	Area "1" on sketch marked "A"	
Lot 4 on SP12348	Area "2" on sketch marked "A"	
Lot 5 on SP12348	Area "14" on sketch marked "B"	
Lot 6 on SP12348	Area "15" on sketch marked "B"	

Or, if lots have more than one exclusive use area the purpose may be included by the addition of an extra box to the above:

Lot on Plan	Exclusive Use Area	Purpose
Lot 2 on SP12348	Area "1" on sketch marked "A"	Carpark
	Area "1" on sketch marked "B"	Storage
Lot 4 on SP12348	Area "2" on sketch marked "A"	Carpark
	Area "2" on sketch marked "B"	Storage

Example 3.1 - First CMS - Layered Arrangement - Principal Scheme

QUEENSLAND TITLES REGISTRY FIRST/NEW COMMUNITY MANAGEMENT STATEMENT

Body Corporate and Community Management Act 1997

CMS Version 4 Page 1 of 3

THIS STATEMENT MUST BE LODGED TOGETHER WITH A FORM 14 GENERAL REQUEST AND IN THE CASE OF A NEW STATEMENT MUST BE LODGED WITHIN THREE (3) MONTHS OF THE DATE OF CONSENT BY THE BODY CORPORATE

Office use only
CMS LABEL NUMBER

This statement incorporates and must include the following:

Schedule A - Schedule of lot entitlements

Schedule B - Explanation of development of scheme land

Schedule C - By-laws

Schedule D - Any other details

Schedule E - Allocation of exclusive use areas

1. Name of community titles scheme

NORTHGATE HEIGHTS NO. 1 COMMUNITY TITLES SCHEME

2. Regulation module

STANDARD MODULE

3. Name of body corporate

BODY CORPORATE FOR NORTHGATE HEIGHTS NO. 1 COMMUNITY TITLES SCHEME

4. Scheme land

Lot on Plan Description

COMMON PROPERTY OF

NORTHGATE HEIGHTS NO. 1

COMMUNITY TITLES SCHEME

LOTS 1 TO 6 ON SP12346

Title Reference 14872009

5. *Name and address of original owner

NORTHGATE PTY LTD ACN 007 090 232 PO BOX 3 BRISBANE QLD 4001 6. Reference to plan lodged with this statement

SP12346

first community management statement only

7. New CMS exemption to planning body community management statement notation (if applicable*)

Insert exemption clause (if no exemption - insert 'N/A' or 'not applicable')

N/A

*If there is no exemption or for a first community management statement (CMS), a Form 18C must be deposited with the Request to record the CMS.

8. Execution by original owner/Consent of body corporate

(seal)
or full name of
company to be shown

P Stanley, Director PAUL STANLEY J Adams, Director/Secretary JORDAN ADAMS

20/11/2021 Execution Date

*Execution

*Original owner to execute for a <u>first</u> community management statement *Body corporate to execute for a <u>new</u> community management statement

Privacy Statement

Collection of information from this form is authorised by legislation and is used to maintain publicly searchable records. For more information see the Department's website.

SCHEDULE A SCHEDULE OF LOT ENTITLEMENTS

Lot on Plan	Contribution	Interest
Lot 1 on SP12346	1	1
Lot 2 on SP12346	1	1
Lot 3 on SP12346	1	1
Lot 4 on SP12346	1	1
Lot 5 on SP12346	1	1
Lot 6 on SP12346	1	1

TOTALS	6	6

N.B. – Any First CMS lodged after 14 April 2011 must address in Schedule A the requirements of ss. 46(9) and 66(1)(db) and (dc) of the *Body Corporate and Community Management Act 1997* for all the lots in the scheme. See [45-4120].

SCHEDULE B EXPLANATION OF THE DEVELOPMENT OF SCHEME LAND

The scheme is intended to be developed as a layered arrangement in accordance with section 66(1)(g) of the *Body Corporate and Community Management Act* 1997.

Lot 2 on SP12346 is to be further subdivided by a standard format plan into 4 lots and common property being stage 2 forming a subsidiary scheme described as Northgate Heights No. 2 community titles scheme under the Accommodation Module for holiday rental.

Lot 4 in Northgate Heights No. 2 community titles scheme is to be further subdivided by a building format plan into 4 lots and common property being stage 3 forming another subsidiary scheme described as Northgate Heights No. 3 community titles scheme under the Commercial Module for retail shop letting.

SCHEDULE C BY-LAWS

(EITHER)

By-laws in Schedule 4 of the Body Corporate and Community Management Act 1997 apply to this scheme.

(OR)

N.B. If Schedule 4 of the *Body Corporate and Community Management Act 1997* does not apply or is modified, either by addition or deletion, the full text of the by-laws applicable to this statement shall be clearly set out. If any exclusive use areas are included in the by-laws, a reference to their allocation in Schedule E should also be included.

SCHEDULE D

OTHER DETAILS REQUIRED/PERMITTED TO BE INCLUDED

(EITHER)

Not applicable (or an indication that it is not applicable e.g. N/A).

(OR)

Insert a full explanation of any other details required or permitted that are to be included in the scheme.

- N.B. If the development approval date is on or after 4 March 2003, one (1) or more services location diagrams (SLD) must be annexed by way of alpha identifier to this schedule and may be identified in either of the following methods:
 - 1. a statement referencing the inclusion of the SLD identifying the lots to be affected, or proposed to be affected, by statutory easements and state the type of statutory easement; or
 - 2. include the type of statutory easement in a matrix form if desired. An example matrix relevant to a building format plan is reproduced for reference.

Lots on Plan or Common Property	Statutory Easement	Service Location Diagrams
Common Property	Support, shelter and services	C and D
Lot 1 on SP12346	Support, shelter and services	
Lot 2 on SP12346	Support, shelter and services	
Lot 3 on SP12346	Support, shelter and services	
Lot 4 on SP12346	Support, shelter and services	

SCHEDULE E

DESCRIPTION OF LOTS ALLOCATED EXCLUSIVE USE AREAS OF COMMON PROPERTY

(EITHER)

Not applicable (or an indication that it is not applicable e.g. N/A).

(OR)

The description of the relative lot(s) and a description of the exclusive use area(s) allocated to the lot(s) should be included in the appropriate format (see Example 2 for the format). A sketch plan of the exclusive use areas in accordance with the Registrar of Titles Directions for the Preparation of Plans must also be attached.

Example 3.2 - First CMS - Layered arrangement - First Subsidiary Scheme

QUEENSLAND TITLES REGISTRY FIRST/NEW COMMUNITY MANAGEMENT STATEMENT

Body Corporate and Community Management Act 1997

CMS Version 4 Page 1 of 3

THIS STATEMENT MUST BE LODGED TOGETHER WITH A FORM 14 GENERAL REQUEST AND IN THE CASE OF A NEW STATEMENT MUST BE LODGED WITHIN THREE (3) MONTHS OF THE DATE OF CONSENT BY THE BODY CORPORATE

Office use only
CMS LABEL NUMBER

This statement incorporates and must include the following:

Schedule A - Schedule of lot entitlements

Schedule B - Explanation of development of scheme land

Schedule C - By-laws

Schedule D - Any other details

Schedule E - Allocation of exclusive use areas

1. Name of community titles scheme

NORTHGATE HEIGHTS NO. 2 COMMUNITY TITLES SCHEME

2. Regulation module

ACCOMMODATION MODULE

3. Name of body corporate

BODY CORPORATE FOR NORTHGATE HEIGHTS NO. 2 COMMUNITY TITLES SCHEME

4. Scheme land

Lot on Plan Description

COMMON PROPERTY OF

NORTHGATE HEIGHTS NO. 2

COMMUNITY TITLES SCHEME

LOTS 1 TO 4 ON SP123462

Title Reference 50011003

5. *Name and address of original owner

NORTHGATE PTY LTD ACN 007 090 232 PO BOX 3 BRISBANE QLD 4001 6. Reference to plan lodged with this statement

SP123462

first community management statement only

7. New CMS exemption to planning body community management statement notation (if applicable*)

Insert exemption clause (if no exemption – insert 'N/A' or 'not applicable')

N/A

*If there is no exemption or for a first community management statement (CMS), a Form 18C must be deposited with the Request to record the CMS.

8. Execution by original owner/Consent of body corporate

(seal of original owner) or full name of company to be shown P Stanley, Director PAUL STANLEY J Adams, Director/Secretary JORDAN ADAMS

20/11/2021

Execution Date

*Execution

*Original owner to execute for a <u>first</u> community management statement *Body corporate to execute for a <u>new</u> community management statement

Privacy Statement

Collection of information from this form is authorised by legislation and is used to maintain publicly searchable records. For more information see the Department's website

SCHEDULE A SCHEDULE OF LOT ENTITLEMENTS

Lot on Plan	Contribution	Interest
Lot 1 on SP123462	1	1
Lot 2 on SP123462	1	1
Lot 3 on SP123462	1	1
Lot 4 on SP123462	1	1

TOTALS	4	4

N.B. – Any First CMS lodged after 14 April 2011 must address in Schedule A the requirements of ss. 46(9) and 66(1)(db) and (dc) of the *Body Corporate and Community Management Act 1997* for all the lots in the scheme. See [45-4120].

SCHEDULE B EXPLANATION OF THE DEVELOPMENT OF SCHEME LAND

In accordance with the layered arrangements identified in Northgate Heights No. 1 Community Titles Scheme 2468.

Lot 4 on SP123462 is to be subdivided by a building format plan into 4 lots and common property being stage 3 forming a subsidiary scheme described as Northgate Heights No. 3 community titles scheme under the Commercial Module for retail shop letting.

SCHEDULE C BY-LAWS

(EITHER)

By-laws in Schedule 4 of the Body Corporate and Community Management Act 1997 apply to this scheme.

(OR)

N.B. If Schedule 4 of the *Body Corporate and Community Management Act 1997* does not apply or is modified, either by addition or deletion, **the full text of the by-laws applicable to this statement shall be clearly set out**. If any exclusive use areas are included in the by-laws, a reference to their allocation in Schedule E should also be included

SCHEDULE D OTHER DETAILS REQUIRED/PERMITTED TO BE INCLUDED

(EITHER)

Not applicable (or an indication that it is not applicable e.g. N/A).

(OR)

Insert a full explanation of any other details required or permitted that are to be included in the scheme.

- N.B. If the development approval date is on or after 4 March 2003, one (1) or more services location diagrams (SLD) must be annexed by way of alpha identifier to this schedule and may be identified in either of the following methods:
 - 1. a statement referencing the inclusion of the SLD identifying the lots to be affected, or proposed to be affected, by statutory easements and state the type of statutory easement; or
 - 2. include the type of statutory easement in a matrix form if desired. An example matrix relevant to a building format plan is reproduced for reference.

Lots on Plan or Common Property	Statutory Easement	Service Location Diagrams
Common Property	Support, shelter and services	C and D
Lot 1 on SP123462	Support, shelter and services	
Lot 2 on SP123462	Support, shelter and services	
Lot 3 on SP123462	Support, shelter and services	
Lot 4 on SP123462	Support, shelter and services	

SCHEDULE E

DESCRIPTION OF LOTS ALLOCATED EXCLUSIVE USE AREAS OF COMMON PROPERTY

(EITHER)

Not applicable (or an indication that it is not applicable e.g. N/A).

(OR)

The description of the relative lot(s) and a description of the exclusive use area(s) allocated to the lot(s) should be included in the appropriate format (see Example 2 for the format). A sketch plan of the exclusive use areas in accordance with the Registrar of Titles Directions for the Preparation of Plans must also be attached.

Example 3.3 - First CMS - Layered Arrangement - Second Subsidiary Scheme

QUEENSLAND TITLES REGISTRY FIRST/NEW COMMUNITY MANAGEMENT STATEMENT

Body Corporate and Community Management Act 1997

CMS Version 4 Page 1 of 3

THIS STATEMENT MUST BE LODGED TOGETHER WITH A FORM 14 GENERAL REQUEST AND IN THE CASE OF A NEW STATEMENT MUST BE LODGED WITHIN THREE (3) MONTHS OF THE DATE OF CONSENT BY THE BODY CORPORATE

Office use only
CMS LABEL NUMBER

This statement incorporates and must include the following:

Schedule A - Schedule of lot entitlements

Schedule B - Explanation of development of scheme land

Schedule C - By-laws

Schedule D - Any other details

Schedule E - Allocation of exclusive use areas

1. Name of community titles scheme

NORTHGATE HEIGHTS NO. 3 COMMUNITY TITLES SCHEME

2. Regulation module

COMMERCIAL MODULE

3. Name of body corporate

BODY CORPORATE FOR NORTHGATE HEIGHTS NO. 3 COMMUNITY TITLES SCHEME

4. Scheme land

Lot on Plan Description

COMMON PROPERTY OF NORTHGATE HEIGHTS NO.3 COMMUNITY TITLES SCHEME

LOTS 1 TO 4 ON SP13624

Title Reference

50022001

5. *Name and address of original owner

NORTHGATE PTY LTD ACN 007 090 232 PO BOX 3

BRISBANE QLD 4001

6. Reference to plan lodged with this statement

SP13624

first community management statement only

7. New CMS exemption to planning body community management statement notation (if applicable*)

Insert exemption clause (if no exemption - insert 'N/A' or 'not applicable')

N/A

*If there is no exemption or for a first community management statement (CMS), a Form 18C must be deposited with the Request to record the CMS.

8. Execution by original owner/Consent of body corporate

(seal of original owner) or full name of company to be shown P Stanley, Director PAUL STANLEY J Adams, Committee Member JORDAN ADAMS

20/11/2021 Execution Date

Date *Execution

*Original owner to execute for a <u>first</u> community management statement *Body corporate to execute for a <u>new</u> community management statement

......

Privacy Statement

Collection of information from this form is authorised by legislation and is used to maintain publicly searchable records. For more information see the Department's website.

SCHEDULE A SCHEDULE OF LOT ENTITLEMENTS

Lot on Plan	Contribution	Interest
Lot 1 on SP13624	1	1
Lot 2 on SP13624	1	1
Lot 3 on SP13624	1	1
Lot 4 on SP13624	1	1

TOTALS	4	4

N.B. – Any First CMS lodged after 14 April 2011 must address in Schedule A the requirements of ss. 46(9) and 66(1)(db) and (dc) of the *Body Corporate and Community Management Act 1997* for all the lots in the scheme. See [45-4120].

SCHEDULE B EXPLANATION OF THE DEVELOPMENT OF SCHEME LAND

In accordance with the layered arrangements identified in Northgate Heights No. 1 community titles scheme 2468.

	DV 1 A14/0
SCHEDULE C	BY-LAWS

(EITHER)

By-laws in Schedule 4 of the Body Corporate and Community Management Act 1997 apply to this scheme.

(OR)

N.B. If Schedule 4 of the *Body Corporate and Community Management Act 1997* does not apply or is modified, either by addition or deletion, **the full text of the by-laws applicable to this statement shall be clearly set out**. If any exclusive use areas are included in the by-laws, a reference to their allocation in Schedule E should also be included.

SCHEDULE D OTHER DETAILS REQUIRED/PERMITTED TO BE INCLUDED

(EITHER)

Not applicable (or an indication that it is not applicable e.g. N/A).

(OR)

Insert a full explanation of any other details required or permitted that are to be included in the scheme.

- N.B. If the development approval date is on or after 4 March 2003, one (1) or more services location diagrams (SLD) must be annexed by way of alpha identifier to this schedule and may be identified in either of the following methods:
 - 1. a statement referencing the inclusion of the SLD identifying the lots to be affected, or proposed to be affected, by statutory easements and state the type of statutory easement; or
 - 2. include the type of or statutory easement in a matrix form if desired. An example matrix relevant to a building format plan is reproduced for reference.

Lots on Plan or Common Property	Statutory Easement	Service Location Diagrams
Common Property	Support, shelter and services	C and D
Lot 1 on SP13624	Support, shelter and services	
Lot 2 on SP13624	Support, shelter and services	
Lot 3 on SP13624	Support, shelter and services	
Lot 4 on SP13624	Support, shelter and services	

SCHEDULE E

DESCRIPTION OF LOTS ALLOCATED EXCLUSIVE USE AREAS OF COMMON PROPERTY

(EITHER)

Not applicable (or an indication that it is not applicable e.g. N/A).

(OR)

The description of the relative lot(s) and a description of the exclusive use area(s) allocated to the lot(s) should be included in the appropriate format (see Example 2 for the format). A sketch plan of the exclusive use areas in accordance with the Registrar of Titles Directions for the Preparation of Plans must also be attached.

Example 3.4 - New CMS - Layered Arrangement - Principal Scheme with Recording of Final Subsidiary Schemes

QUEENSLAND TITLES REGISTRY FIRST/NEW COMMUNITY MANAGEMENT STATEMENT

Body Corporate and Community Management Act 1997

CMS Version 4 Page 1 of 4

THIS STATEMENT MUST BE LODGED TOGETHER WITH A FORM 14 GENERAL REQUEST AND IN THE CASE OF A NEW STATEMENT MUST BE LODGED WITHIN THREE (3) MONTHS OF THE DATE OF CONSENT BY THE BODY CORPORATE

Office use only
CMS LABEL NUMBER

This statement incorporates and must include the following:

Schedule A - Schedule of lot entitlements

Schedule B - Explanation of development of scheme land

Schedule C - By-laws

Schedule D - Any other details

Schedule E - Allocation of exclusive use areas

1. Name of community titles scheme

NORTHGATE HEIGHTS NO. 1 COMMUNITY TITLES SCHEME 2468

2. Regulation module

STANDARD MODULE

3. Name of body corporate

BODY CORPORATE FOR NORTHGATE HEIGHTS NO. 1 COMMUNITY TITLES SCHEME 2468

4. Scheme land

Lot on Plan Description

SEE ENLARGED PANEL

5. *Name and address of original owner

6. Reference to plan lodged with this statement

N/A N/A

first community management statement only

7. New CMS exemption to planning body community management statement notation (if applicable*)

Insert exemption clause (if no exemption – insert 'N/A' or 'not applicable')

Not applicable pursuant to s. 60(6) of the Body Corporate and Community Management Act 1997

*If there is no exemption or for a first community management statement (CMS), a Form 18C must be deposited with the Request to record the CMS.

8. Execution by original owner/Consent of body corporate

(seal of body corporate)

P Stanley, Chairperson/Secretary PETER STANLEY J Adams, Committee Member JORDAN ADAMS

......

Title Reference

2/12/2021

Execution Date

*Execution

*Original owner to execute for a <u>first</u> community management statement *Body corporate to execute for a <u>new</u> community management statement

Privacy Statement

Collection of information from this form is authorised by legislation and is used to maintain publicly searchable records. For more information see the Department's website.

EITHER Title Reference [50011001] OR NORTHGATE HEIGHTS NO. 1 COMMUNITY TITLES SCHEME 2468

4. Scheme Land

Description of Lot	Title Reference
Common property of	
Northgate Heights No. 1	
community titles	
scheme 2468	50011001
Lot 1 on SP12346	50011002
Lot 3 on SP12346	50011004
Lot 4 on SP12346	50011005
Lot 5 on SP12346	50011006
Lot 6 on SP12346	50011007
Common Property of	
Northgate Heights No. 2	
community titles	
scheme 3579	50021997
Lot 1 on SP13462	50021998
Lot 2 on SP13462	50021999
Lot 3 on SP13462	50022000
Common Property of	
Northgate Heights No. 3	
community titles	
scheme	
Lot 1 on SP13624	
Lot 2 on SP13624	
Lot 3 on SP13624	
Lot 4 on SP13624	

SCHEDULE A SCHEDULE OF LOT ENTITLEMENTS

Lot on Plan	Contribution	Interest
Lot 1 on SP12346	1	1
Lot 3 on SP12346	1	1
Lot 4 on SP12346	1	1
Lot 5 on SP12346	1	1
Lot 6 on SP12346	1	1
Northgate Heights No. 2 community titles scheme 3579	1	1
Northgate Heights No. 3 community titles scheme	1	1

TOTALS	7	7

N.B. – See [45-4120].

SCHEDULE B EXPLANATION OF THE DEVELOPMENT OF SCHEME LAND

The scheme land is made up of a layered arrangement consisting of the principal scheme being Northgate No. 1 community titles scheme 2468 and the subsidiary scheme being Northgate Heights No. 2 community titles scheme 3579 and Northgate Heights No. 3 community titles scheme.

SCHEDULE C BY-LAWS

(EITHER)

By-laws in Schedule 4 of the Body Corporate and Community Management Act 1997 apply to this scheme.

(OR)

N.B. If Schedule 4 of the *Body Corporate and Community Management Act 1997* does not apply or is modified, either by addition or deletion, **the full text of the by-laws applicable to this statement shall be clearly set out**. If any exclusive use areas are included in the by-laws, a reference to their allocation in Schedule E should also be included.

SCHEDULE D OTHER DETAILS REQUIRED/PERMITTED TO BE INCLUDED

(EITHER)

Not applicable (or an indication that it is not applicable e.g. N/A).

(OR)

Insert a full explanation of any other details required or permitted that are to be included in the scheme.

- N.B. If the development approval date is on or after 4 March 2003, one (1) or more services location diagrams (SLD) must be annexed by way of alpha identifier to this schedule and may be identified in either of the following methods:
 - a statement referencing the inclusion of the SLD identifying the lots to be affected, or proposed to be affected, by statutory easements and state the type of statutory easement; or
 - 2. include the type of statutory easement in a matrix form if desired. An example matrix relevant to a building format plan is reproduced for reference.

Lots on Plan or Common Property	Statutory Easement	Service Location Diagrams
Common Property	Support, shelter and services	C and D
All lots	Support, shelter and services	

SCHEDULE E DESCRIPTION OF LOTS ALLOCATED EXCLUSIVE USE AREAS OF COMMON PROPERTY

(EITHER)

Not applicable (or an indication that it is not applicable e.g. N/A).

(OR)

The description of the relative lot(s) and a description of the exclusive use area(s) allocated to the lot(s) should be included in the appropriate format (see Example 2 for the format). A sketch plan of the exclusive use areas in accordance with the Registrar of Titles Directions for the Preparation of Plans must also be attached.

Example 4 - First CMS - Progressive Subdivision by Stages

QUEENSLAND TITLES REGISTRY FIRST/NEW COMMUNITY MANAGEMENT STATEMENT

Body Corporate and Community Management Act 1997

CMS Version 4 Page 1 of 3

THIS STATEMENT MUST BE LODGED TOGETHER WITH A FORM 14 GENERAL REQUEST AND IN THE CASE OF A NEW STATEMENT MUST BE LODGED WITHIN THREE (3) MONTHS OF THE DATE OF CONSENT BY THE BODY CORPORATE

Office use only

CMS LABEL NUMBER

This statement incorporates and must include the following:

Schedule A - Schedule of lot entitlements

Schedule B - Explanation of development of scheme land

Schedule C - By-laws

Schedule D - Any other details

Schedule E - Allocation of exclusive use areas

1. Name of community titles scheme

CAPE VIEW COMMUNITY TITLES SCHEME

2. Regulation module

STANDARD MODULE

Name of body corporate

BODY CORPORATE FOR CAPE VIEW COMMUNITY TITLES SCHEME

4. Scheme land

Lot on Plan Description

COMMON PROPERTY OF CAPE VIEW COMMUNITY

TITLES SCHEME

LOT 20 ON SP10056

LOT 21 ON SP10056

Title Reference

14872009

14872009

14872009

Reference to plan lodged with this statement

5. *Name and address of original owner

CAPE DEVELOPMENTS PTY LTD ACN 007 903 768 LEVEL 8, 123 EAGLE STREET

BRISBANE QLD 4000

SP10056

first community management statement only

7. New CMS exemption to planning body community management statement notation (if applicable*)

Insert exemption clause (if no exemption – insert 'N/A' or 'not applicable')

N/A

*If there is no exemption or for a first community management statement (CMS), a Form 18C must be deposited with the Request to record the CMS.

8. Execution by original owner/Consent of body corporate

P Stanley

Cape Developments Pty Ltd A.C.N. 007 903 768 by its duly constituted attorney Paul Andrew Stanley under

Power of Attorney No. 700115983

15/10/2021 Execution Date

*Execution

*Original owner to execute for a <u>first</u> community management statement *Body corporate to execute for a <u>new</u> community management statement

Privacy Statement

Collection of information from this form is authorised by legislation and is used to maintain publicly searchable records. For more information see the Department's website.

SCHEDULE A SCHEDULE OF LOT ENTITLEMENTS

Lot on Plan	Contribution	Interest
Lot 20 on SP10056	1	1
Lot 21 on SP10056	1	1

TOTALS	2	2

N.B. – Any First CMS lodged after 14 April 2011 must address in Schedule A the requirements of ss. 46(9) and 66(1)(db) and (dc) of the *Body Corporate and Community Management Act 1997* for all the lots in the scheme. See [45-4120].

SCHEDULE B EXPLANATION OF THE DEVELOPMENT OF SCHEME LAND

The scheme land is intended to be further developed progressively in two stages being stage 1 and stage 2.

Stage 1 will be created by the resubdivision of Lot 20 on SP10056 by a building format plan to create Lots 1 to 9 inclusive on SP10057 and some additional common property under the Standard Module for accommodation.

Stage 2 will be created by the resubdivision of Lot 21 on SP10056 by a building format plan to create Lots 10 to 19 inclusive on SP10058 and some additional common property under the Standard Module for accommodation.

It is intended that there will be only one body corporate namely, the body corporate for Cape View community titles scheme.

After the resubdivision of lot 20 on SP10056 by the building format plan for stage 1, the contributions and interests in the schedule of lot entitlements relating to Lots 1 to 9 inclusive on SP10057 and 21 on SP10056 are set out in Annexure "X" attached hereto. (The annexure should be on a Form 20 setting out the table of lot entitlements in a similar format to Schedule A of the CMS).

After the resubdivision of Lot 21 on SP10056 by the building format plan for stage 2, the contributions schedule lot entitlements and interests schedule lot entitlements relating to Lots 1 to 9 inclusive on SP10057 and Lots 10 to 19 inclusive on SP10058 are set out in Annexure "Y: attached hereto. (The annexure should be on a Form 20 setting out the table of lot entitlements in a similar format to Schedule A of the CMS).

The concept drawing annexed to this Schedule B is intended only to represent an indicative development plan for stage 1 and stage 2 when completed. Accordingly, it has been annexed for illustrative purposes only. The concept drawing in any plan contained in this CMS does not accurately fix or specify the location of proposed buildings or the boundaries within or outside proposed buildings or the boundaries of any exclusive use areas, all of the same being subject to final survey being undertaken after the completion of the Utility Infrastructure Works referred to in Schedule D and the completion of all other relevant civil works and landscaping works to be undertaken on the scheme land.

- **N.B.** 1. Concept drawings in accordance with section 66(1)(f) of the *Body Corporate and Community Management Act 1997* must also be included.
 - 2. If the contribution schedule lot entitlements are not equal an explanation as to why, in accordance with sections 46(8) and 66(1)(d) of the *Body Corporate and Community Management Act 1997*, must also be included.

(Where concept drawings are annexed they should be on international sheet size A4 or A3 and comply with imaging quality requirements.)

SCHEDULE C BY-LAWS

(EITHER)

By-laws in Schedule 4 of the Body Corporate and Community Management Act 1997 apply to this scheme.

(OR)

N.B. If Schedule 4 of the *Body Corporate and Community Management Act 1997* does not apply or is modified, either by addition or deletion, **the full text of the by-laws applicable to this statement shall be clearly set out**. If any exclusive use areas are included in the by-laws, a reference to their allocation in Schedule E should also be included.

SCHEDULE D OTHER DETAILS REQUIRED/PERMITTED TO BE INCLUDED

(EITHER)

Not applicable (or an indication that it is not applicable e.g. N/A).

(OR)

Insert a full explanation of any other details required or permitted that are to be included in the scheme, e.g.:

- 1. To facilitate the progressive development of the Cape View community titles scheme, as identified in Schedule B, the original owner may, at any time, enter on the scheme land, or any part thereof, the common property and any lot in the Cape View community titles scheme to undertake works of any kind necessary or incidental to establishing utility infrastructure and utility services and connections, thereto, including the following works:
 - (a) excavation and general earthworks;
 - (b) the construction of common property areas, including roads;
 - (c) the construction on the common property of such improvements and facilities as may be considered necessary by the original owner to establish utility services, and connections thereto;
 - (d) the construction of services infrastructure whether public or private including but without limiting the generality thereof, connections for sewerage, gas, electricity, telephone, fibreoptics or any other lawful service available to the public;
 - all of which are collectively called the "Utility Infrastructure Works".
- 2. The original owner may bring upon the scheme land any machinery, tools, equipment, vehicles and workmen to facilitate the carrying out of the Utility Infrastructure Works.
- N.B. If the development approval date is on or after 4 March 2003, one (1) or more services location diagrams (SLD) must be annexed by way of alpha identifier to this schedule and may be identified in either of the following methods:
 - 1. a statement referencing the inclusion of the SLD identifying the lots to be affected, or proposed to be affected, by statutory easements and state the type of statutory easement; or
 - include the type of statutory easement in a matrix form if desired. An example matrix relevant to a building format plan is reproduced for reference.

Lots on Plan or	Statutory Easement	Service Location Diagrams
Common Property		
Common Property	Support, shelter and	C and D
	services	
Lot 20 on SP10056	Support, shelter and	
	services	
Lot 21 on SP10056	Support, shelter and	
	services	

SCHEDULE E DESCRIPTION OF LOTS ALLOCATED EXCLUSIVE USE AREAS OF COMMON PROPERTY

(EITHER)

Not applicable (or an indication that it is not applicable e.g. N/A).

(OR)

The description of the relative lot(s) and a description of the exclusive use area(s) allocated to the lot(s) should be included in the appropriate format (see Example 2 for the format). A sketch plan of the exclusive use areas in accordance with the Registrar of Titles Directions for the Preparation of Plans must also be attached.

Example 5 – New CMS for Existing Scheme – Small Schemes Module (Executed by a Sole Registered Owner – Natural Person)

QUEENSLAND TITLES REGISTRY FIRST/NEW COMMUNITY MANAGEMENT STATEMENT

Body Corporate and Community Management Act 1997

CMS Version 4 Page 1 of 3

THIS STATEMENT MUST BE LODGED TOGETHER WITH A FORM 14 GENERAL REQUEST AND IN THE CASE OF A NEW STATEMENT MUST BE LODGED WITHIN THREE (3) MONTHS OF THE DATE OF CONSENT BY THE BODY CORPORATE

Office use only
CMS LABEL NUMBER

This statement incorporates and must include the following:

Schedule A - Schedule of lot entitlements

Schedule B - Explanation of development of scheme land

Schedule C - By-laws

Schedule D - Any other details

Schedule E - Allocation of exclusive use areas

1. Name of community titles scheme

FAWLTY TOWERS COMMUNITY TITLES SCHEME 2345

2. Regulation module

STANDARD MODULE

3. Name of body corporate

BODY CORPORATE FOR FAWLTY TOWERS COMMUNITY TITLES SCHEME 2345

4. Scheme land

 Lot on Plan Description
 Title Reference

 COMMON PROPERTY OF
 FAWLTY TOWERS COMMUNITY

 TITLES SCHEME 2345
 19201331

 LOT 1 ON BUP1331
 16482001

 LOT 2 ON BUP1331
 16482002

 LOT 3 ON BUP1331
 16482003

 LOT 4 ON BUP1331
 16482004

5. *Name and address of original owner

N/A

first community management statement only

7. New CMS exemption to planning body community management statement notation (if applicable*)

Insert exemption clause (if no exemption – insert 'N/A' or 'not applicable')

Not applicable pursuant to s. 60(6) of the Body Corporate and Community Management Act 1997

*If there is no exemption or for a first community management statement (CMS), a Form 18C must be deposited with the Request to record the CMS.

N/A

8. Execution by original owner/Consent of body corporate

(seal of body corporate)

J Cleese, Chairperson/Secretary JAMES CLEESE Sole registered owner

28/12/2021

Execution Date

*Execution

*Original owner to execute for a <u>first</u> community management statement *Body corporate to execute for a <u>new</u> community management statement

Reference to plan lodged with this statement

Privacy Statement

Collection of information from this form is authorised by legislation and is used to maintain publicly searchable records. For more information see the Department's website.

SCHEDULE A SCHEDULE OF LOT ENTITLEMENTS

Lot on Plan	Contribution	Interest
Lot 1 on BUP1331	1	1
Lot 2 on BUP1331	1	1
Lot 3 on BUP1331	1	1
Lot 4 on BUP1331	1	1

TOTALS	4	4

N.B. -See [45-4120].

SCHEDULE B EXPLANATION OF THE DEVELOPMENT OF SCHEME LAND

Not applicable (or an indication that it is not applicable e.g. N/A).

SCHEDULE C BY-LAWS

(EITHER)

By-laws in Schedule 4 of the Body Corporate and Community Management Act 1997 apply to this scheme.

(OR)

N.B. If Schedule 4 of the *Body Corporate and Community Management Act 1997* does not apply or is modified, either by addition or deletion, **the full text of the by-laws applicable to this statement shall be clearly set out**. If any exclusive use areas are included in the by-laws, a reference to their allocation in Schedule E should also be included.

SCHEDULE D OTHER DETAILS REQUIRED/PERMITTED TO BE INCLUDED

(EITHER)

Not applicable (or an indication that it is not applicable e.g. N/A).

(OR)

Insert a full explanation of any other details required or permitted that are to be included in the scheme.

- N.B. If the development approval date is on or after 4 March 2003, one (1) or more services location diagrams (SLD) must be annexed by way of alpha identifier to this schedule and may be identified in either of the following methods:
 - a statement referencing the inclusion of the SLD identifying the lots to be affected, or proposed to be affected, by statutory easements and state the type of statutory easement; or
 - 2. include the type of statutory easement in a matrix form if desired. An example matrix relevant to a building format plan is reproduced for reference.

Lots on Plan or Common Property	Statutory Easement	Service Location Diagrams
Common Property	Support, shelter and services	C and D
Lot 1 on BUP1331	Support, shelter and services	
Lot 2 on BUP1331	Support, shelter and services	
Lot 3 on BUP1331	Support, shelter and services	
Lot 4 on BUP1331	Support, shelter and services	

SCHEDULE E DESCRIPTION OF LOTS ALLOCATED EXCLUSIVE USE AREAS OF COMMON PROPERTY

(EITHER)

Not applicable (or an indication that it is not applicable e.g. N/A).

(OR)

The description of the relative lot(s) and a description of the exclusive use are(s) allocated to the lot(s) should be included in the format below. A sketch plan of the exclusive use area(s) in accordance with the Registrar of Titles Directions for the Preparation of Plans must also be attached.

Example 6 – New CMS for Existing Scheme where a Plan of Resubdivision has been Recorded – Standard Module (Executed by a Sole Registered Owner – Corporation)

QUEENSLAND TITLES REGISTRY FIRST/NEW COMMUNITY MANAGEMENT STATEMENT

Body Corporate and Community Management Act 1997

CMS Version 4 Page 1 of 4

THIS STATEMENT MUST BE LODGED TOGETHER WITH A FORM 14 GENERAL REQUEST AND IN THE CASE OF A NEW STATEMENT MUST BE LODGED WITHIN THREE (3) MONTHS OF THE DATE OF CONSENT BY THE BODY CORPORATE

Office use only
CMS LABEL NUMBER

This statement incorporates and must include the following:

Schedule A - Schedule of lot entitlements

Schedule B - Explanation of development of scheme land

Schedule C - By-laws

Schedule D - Any other details

Schedule E - Allocation of exclusive use areas

1. Name of community titles scheme

FAWLTY TOWERS COMMUNITY TITLES SCHEME 2345

2. Regulation module

STANDARD MODULE

3. Name of body corporate

BODY CORPORATE FOR FAWLTY TOWERS COMMUNITY TITLES SCHEME 2345

4. Scheme land

Lot on Plan Description

Title Reference

SEE ENLARGED PANEL

5. *Name and address of original owner

N/A

Reference to plan lodged with this statement SP109001

first community management statement only

7. New CMS exemption to planning body community management statement notation (if applicable*)

Insert exemption clause (if no exemption – insert 'N/A' or 'not applicable')

Not applicable pursuant to s. 60(6) of the Body Corporate and Community Management Act 1997

*If there is no exemption or for a first community management statement (CMS), a Form 18C must be deposited with the Request to record the CMS.

8. Execution by original owner/Consent of body corporate

(seal of body corporate)

J Cleese, Chairperson/Secretary
JAMES CLEESE,
the nominee of XYZ Pty Ltd
the sole registered owner
for and on behalf of the body corporate for
Fawlty Towers Community Titles Scheme 2345

28/12/2021

Execution Date

*Execution

*Original owner to execute for a <u>first</u> community management statement *Body corporate to execute for a <u>new</u> community management statement

Privacy Statement

Collection of information from this form is authorised by legislation and is used to maintain publicly searchable records. For more information see the Department's website.

Land Title Act 1994, Land Act 1994 and Water Act 2000

EITHER Title Reference [19201331] OR FAWLTY TOWERS COMMUNITY TITLES SCHEME 2345

Scheme Land

Description of Lot	Title Reference
Common property of	
Fawlty Towers	
Community Titles	
Scheme 2345	19201331
Lot 1 on BUP1331	16482001
Lot 2 on BUP1331	16482002
Lot 3 on BUP1331	16482003
Lot 4 on BUP1331	16482004
Lot 6 on SP109001	51006010
Lot 7 on SP109001	51006011
Lot 8 on SP109001	51006012
Lot 9 on SP109001	51006013
Lot 10 on SP109001	51006014

SCHEDULE A SCHEDULE OF LOT ENTITLEMENTS

Lot on Plan	Contribution	Interest
Lot 1 on BUP1331	1	1
Lot 2 on BUP1331	1	1
Lot 3 on BUP1331	1	1
Lot 4 on BUP1331	1	1
Lot 6 on SP109001	1	1
Lot 7 on SP109001	1	1
Lot 8 on SP109001	1	1
Lot 9 on SP109001	1	1
Lot 10 on SP109001	1	1

TOTALS	9	9

N.B. – See [45-4120].

SCHEDULE B EXPLANATION OF THE DEVELOPMENT OF SCHEME LAND

Not applicable (or an indication that it is not applicable e.g. N/A).

SCHEDULE C BY-LAWS

(EITHER)

By-laws in Schedule 4 of the Body Corporate and Community Management Act 1997 apply to this scheme.

(OR)

N.B. If Schedule 4 of the *Body Corporate and Community Management Act 1997* does not apply or is modified, either by addition or deletion, **the full text of the by-laws applicable to this statement shall be clearly set out**. If any exclusive use areas are included in the by-laws, a reference to their allocation in Schedule E should also be included.

SCHEDULE D OTHER DETAILS REQUIRED/PERMITTED TO BE INCLUDED

(EITHER)

Not applicable (or an indication that it is not applicable e.g. N/A).

(OR)

Insert a full explanation of any other details required or permitted that are to be included in the scheme.

- N.B. If the development approval date is on or after 4 March 2003, one (1) or more services location diagrams (SLD) must be annexed by way of alpha identifier to this schedule and may be identified in either of the following methods:
 - 1. a statement referencing the inclusion of the SLD identifying the lots to be affected, or proposed to be affected, by statutory easements and state the type of statutory easement; or
 - include the type of statutory easement in a matrix form if desired. An example matrix relevant to a building format plan is reproduced for reference.

Lots on Plan or Common Proprty	Statutory Easement	Service Location Diagrams
Common Property	Support, shelter and services	C and D
Lot 1 on BUP1331	Support, shelter and services	
Lot 2 on BUP1331	Support, shelter and services	
Lot 3 on BUP1331	Support, shelter and services	
Lot 4 on BUP1331	Support, shelter and services	
Lot 6 on SP109001	Support, shelter and services	
Lot 7 on SP109001	Support, shelter and services	
Lot 8 on SP109001	Support, shelter and services	
Lot 9 on SP109001	Support, shelter and services	
Lot 10 on SP109001	Support, shelter and services	

SCHEDULE E DESCRIPTION OF LOTS ALLOCATED EXCLUSIVE USE AREAS OF COMMON PROPERTY

(EITHER)

Not applicable (or an indication that it is not applicable e.g. N/A).

(OR)

The description of the relative lot(s) and a description of the exclusive use are(s) allocated to the lot(s) should be included in the format below. A sketch plan of the exclusive use area(s) in accordance with the Registrar of Titles Directions for the Preparation of Plans must also be attached.

Requirements to Complete a CMS

[45-4010]

The requirements for a CMS are set out in Chapter 2 Part 6 of the BCCMA. To enable a CMS to be recorded in the Titles Registry, it must be:

- deposited with a Form 14 General Request to record First/New CMS (see part 14 for completion).
- prepared in the format of a CMS with the required Schedules A to E attached.
- if the planning body CMS notation is required (i.e. there is no exemption) deposited with a Form 18C Planning Body Community Management Statement Notation signed by the planning body.

General Comments [45-4020]

Page numbering of the statement shall commence with the CMS as page 1 of [total number of pages] and have all attached schedules identified by appropriate letters and pages numbered consecutively, securely bound, prepared and presented in the manner approved for Titles Registry forms. Where practicable, more than one schedule may be contained on the same page. However, where it is desired that a sketch plan be an integral part of the CMS, it may be international A3 size instead of international A4 size, provided it is folded to A4 size.

(Note – The requirements for a First CMS vary to that for a New CMS in items 1 and 3 to 8 below.)

Item 1 [45-4030]

Insert the name of the community titles scheme. (**FIRST CMS**) e.g. Seaview community titles scheme (**NEW CMS**) e.g. Seaview community titles scheme 1234

Item 2 [45-4040]

Insert a reference to one of the following regulation modules that is relevant to the scheme (e.g. Standard Module, Accommodation Module, Commercial Module, Small Schemes Module or Specified Two-lot Schemes Module).

Item 3 [45-4050]

Insert full name of the body corporate:

(**FIRST CMS**) e.g. body corporate for Seaview community titles scheme (**NEW CMS**) e.g. body corporate for Seaview community titles scheme 1234.

Item 4 [45-4060]

Insert the Lot on Plan and Title Reference, if known, to all the land contained in the scheme and if applicable for a **New CMS**, any lot added to the scheme.

Item 5 [45-4070]

Insert the full name and address of the original owner of the scheme land (i.e. the name of the registered owner immediately prior to registration of the plan for the scheme land) in respect of the **First CMS** only. For a **New CMS** insert 'not applicable' or 'N/A'.

Item 6 [45-4080]

Insert the number of the plan deposited with the **First CMS** or, if applicable, the number of the plan deposited with a **New CMS**. If there is no plan required for a **New CMS** insert 'not applicable'.

Item 7 [45-4090]

First CMS

For a **First CMS** – leave blank or insert 'N/A' or 'not applicable'.

A properly completed Form 18C – Planning Body Community Management Statement Notation (Form 18C) signed by an authorised officer/delegate of the planning body must be deposited with the Form 14 – General Request to record the First CMS (along with the deposited First CMS). The officer's/delegate's full name and designation must be shown.

Refer to [18-4200] to [18-4220] for the guide to completion for the Form 18C.

New CMS

For a **New CMS** where an exemption under s. 60(6) of the *Body Corporate and Community Management Act 1997* applies:

- insert the words 'Not applicable pursuant to s. 60(6) of the *Body Corporate and Community Management Act 1997*'; and
- there is no requirement for a Form 18C to be deposited with the Form 14 General Request to record the New CMS.

Alternatively, for a **New CMS** where the planning body community management statement notation is required – insert 'N/A' or 'not applicable'.

A properly completed Form 18C – Planning Body Community Management Statement Notation (Form 18C) signed by an authorised officer/delegate of the planning body must be deposited with the Form 14 – General Request to record the New CMS (along with the deposited New CMS). The officer's/delegate's full name and designation must be shown.

Refer to [18-4200] to [18-4220] for the guide to completion for the Form 18C.

Item 8 [45-4100]

Execute as required:

A **First CMS** must be dated and signed by the original registered owners of the scheme land. For further information see example 1.1 First CMS – Basic Scheme.

A **New CMS** must be dated and consented to by the body corporate and must be lodged in the Titles Registry within three (3) months of the date of consent. For further information see [45-2060] and example 1.2. New CMS – Basic Scheme.

Schedules [45-4110]

A community management statement incorporates and must include Schedules A, B, C, D and E which are explained below see [45-4120] to [45-4160]). All information relating to a schedule must appear in that schedule. The words 'See Enlarged Panel' or similar are not permitted. Schedules must appear in order in the document.

Schedule A - Schedule of Lot Entitlements

[45-4120]

Lot on Plan	Contribution	Interest
TOTALS		

The contribution schedule lot entitlement and the interest schedule lot entitlement for each lot and the aggregate totals of the contributions and interests schedules shall be shown as whole numbers only, in the above format. This format may be expanded adding additional lines and/or pages as required.

See ss. 46 to 47 of the BCCMA which sets out the application of the contribution schedule and interest schedule entitlements.

First CMS

A First Community Management Statement lodged after 14 April 2011 must address, in Schedule A, the requirements of ss. 66(1)(db) and (dc) of the BCCMA.

A statement identifying the contribution schedule deciding principle under section 46(7) of the BCCMA on which the contribution schedule lot entitlements have been decided must be inserted.

If the equality principle has been used to decide the contribution schedule lot entitlements, and the contribution schedule lot entitlements are not equal, an explanation as to why, in accordance with s. 66(1)(db)(ii) of the BCCMA, must be inserted.

If the relativity principle has been used to decide the contribution schedule lot entitlements, an explanation as to how the individual contribution schedule lot entitlements for the lots were decided in accordance with s. 66(1)(db)(iii) of the BCCMA must be inserted.

A statement identifying the market value principle under s. 46(8) of the BCCMA on which the interest schedule lot entitlements have been decided must be inserted.

If the interest schedule lot entitlements do not reflect the respective market values of the lots, an explanation as to why the interest schedule lot entitlements do not reflect the respective value of the lots in accordance with s. 66(1)(dc)(ii) of the BCCMA must be included.

New CMS

A New CMS lodged after 14 April 2011 that changes the individual contribution schedule lot entitlements or interest schedule lot entitlements for a lot, or adjusts the overall aggregate totals of the contribution schedule or the interest schedule, must address in Schedule A, the requirements of ss. 66(1)(db) and/or (dc) of the BCCMA outlined in the above paragraphs.

If another section of the BCCMA is being relied upon to decide the schedule of lot entitlements, a statement to reflect this must be inserted at Item 6 of the Form 14 and/or in Schedule A.

Schedule B – Explanation of the Development of Scheme Land

[45-4130]

This schedule should be completed in accordance with s. 66(1)(f) and (g) of the BCCMA.

Each plan or other instrument lodged relating to the scheme land shall be in accordance with the provisions set out in this schedule.

Schedule C – By-Laws [45-4140]

If the by-laws contained in Schedule 4 of the BCCMA 1997 apply, this should be stated in this schedule. If they do not apply, or are modified, the full text of the by-laws applicable should be clearly set out.

Schedule D - Any Other Required or Permitted Details (if applicable)

[45-4150]

Contained in this schedule, for example, will be details that the relevant regulation module says must or may be included in the CMS. If there are no other required or permitted details insert 'Not applicable', 'N/A' or 'Nil'.

If the development approval date is on or after 4 March 2003 one (1) or more services location diagrams (SLD) must be annexed by way of alpha identifier to this schedule and may be identified in either of the following methods:

- a statement referencing the inclusion of the SLD identifying the lots to be affected, or proposed to be affected, by statutory easements and state the type of statutory easement; or
- 2 include the type of statutory easement in a matrix form if desired (see [45-2230]).

Schedule E - Allocation of Exclusive Use Areas (If Applicable)

[45-4160]

This schedule is in addition to the by-laws under which exclusive use is allocated.

If there is a by-law under which exclusive use is allocated in Schedule C then this schedule must identify the lots affected and include the relevant sketch plans required. Sketch plans identifying exclusive use of common property should be prepared in accordance with the Registrar of Titles Directions for the Preparation of Plans. The plans are to be page numbered and are to be referred to in this schedule and marked e.g. 'sketch plan A'.

If there are no by-laws under which exclusive use is allocated in Schedule C insert 'Not applicable', 'N/A' or 'Nil'.

Sketches for New Exclusive Use Areas

[45-4170]

Sketch plans of new exclusive use areas **must** comply with the requirements of the Registrar of Titles Directions for the Preparation of Plans.

[45-4180] deleted

Guidelines for Updating Sketches of Existing Exclusive Use Areas

[45-4190]

Any sketch of **new** exclusive use areas prepared on or after 13 July 1997 must fully comply with the Registrar of Titles Directions for the Preparation of Plans.

However, sketch plans currently included with the by-laws for building units and group titles plans that were lodged before 13 July 1997, may be used as part of a New CMS at a lower standard than required by the Registrar of Titles directions for the preparation of plans provided the sketch meets the standard set out below. This relaxation of requirements applies only to schemes with exclusive use areas existing as at 13 July 1997.

While each case will be determined on the standard of the existing sketch, the following points describe the minimum requirements:

- The sketch must be to scale and no greater in size than international A3. Multiple sheet sketches are acceptable (however, see point 8 below);
- 2 It is not necessary for area to be given in square metres;
- Where an exclusive use area is fully defined by structural elements, it will be sufficient to note the sketch accordingly. A sketch may consist of a mixture of areas fully defined by structural elements and some not;
- A structural element must be sufficient to clearly define the whole of the area. The following would be some examples of structural elements that would be acceptable
 - a fence;
 - a wall, not necessarily full height;
 - posts or columns at corners;
 - corners of paths, or other such permanently fixed features.

Painted lines, coloured tiles or timber planks attached to floor or ceiling are **not** acceptable;

- Where an exclusive use area is not fully defined by structural elements, it must be fully dimensioned and located in relation to the buildings or outer lot boundaries, but it will not be necessary for bearings to be shown, unless the area is irregular. An area is considered to be irregular where it is other than rectangular;
- Where an existing sketch would be acceptable except that dimensions are missing, it shall be sufficient to add the distances to the sketch;
- If an existing sketch showing existing exclusive use areas is not acceptable in that it does not comply with the above, it is possible to photocopy the appropriate sheets of the existing plan and locate the exclusive use areas in accordance with the requirements noted above:
- When updating existing sketches, copies may be made from other than the registered plan, but it shall be the responsibility of the body corporate to ensure that the source copy agrees with the registered copy.

It is not necessary for the sketch to be at a regular scale where it has been photocopied from existing records. Where the provisions of this paragraph are utilised –

- the resulting photocopy must be clear and to a standard acceptable to the Registrar to enable imaging; and
- the scale (graphic or written) shown on the sketch shall be ruled through;
- Where all exclusive use areas on a sketch are defined by structural elements, or have no irregular boundaries, it is not necessary for the sketch to be prepared or updated by a licensed surveyor;
- Where exclusive use areas are not defined by structural elements, and are irregular, requiring their boundaries to be defined by bearings as well as distances, it is necessary for any new plan to be prepared and certified by a licensed surveyor. In these cases, the following certificate shall be affixed to the plan –

'I..., Licensed Surveyor, certify that the details shown on this sketch plan are correct.

Licensed Surveyor Date'.

Exclusive Use Areas – General

[45-4200]

If exclusive use is to be given over a part of common property that other owners could reasonably utilise in the normal course of activity, it is necessary for the area to be defined as required under the Registrar of Titles Directions for the Preparation of Plans. These cases would include car parking areas and the like.

Where an exclusive use area is to be given in a part of common property that other owners would not be able to reasonably utilise in the normal course of activity, the area may be defined by description. These cases would include, for example, signs painted on the wall of a building.

Where an exclusive use area is to be given in part of common property and it is a definitely defined entity, the entity may be defined by description. These cases would include, for example, swimming pools and tennis courts.

[45-6000] deleted

Case Law [45-7000]

Nil.

Fees [45-8000]

Fees payable to the Titles Registry are subject to an annual review. Refer to the Titles Fee Calculator available online or see the current Land Title Regulation [60-8000].

Cross References and Further Reading

[45-9000]

Part 14 – General Request

Bugden, G, Community Schemes Law and Practice, CCH, 1997 (loose-leaf service)

Bugden, G, 'Development: General Issues' (August 1997) *CLE/QUT Body Corporate and Community Management Intensive*, Seminar Paper

Bugden, G, 'Introduction to the *Body Corporate and Community Management Act 1997*' (August 1997) *CLE/QUT Body Corporate and Community Management Intensive*, Seminar Paper

Christensen, S (et al), 'Body Corporate and Community Management Act 1997 (Qld): Problems and Pitfalls in Practice' (November 1997) CLE Property Law Intensive, Seminar Paper

Christensen, S, 'Disclosure Statements: A Workshop – Questions and Answers' (August 1997) CLE/QUT Body Corporate and Community Management Intensive, Seminar Paper

Derrick, M, 'Sale of Lots in Community Titles Schemes' (July, 1997) 11/10 Australian Property Law Bulletin, pp 91-94

Gregory, S, 'Body Corporate and Community Management Act 1997 Intensive: General Issues' (August, 1997) CLE/QUT Body Corporate and Community Management Intensive, Seminar Paper

Notes in text [45-9050]

Note¹ – This part does not apply to water allocations.

Note² – This part does not apply to State land.

^{2,3}Part 49 – Water Allocations

Table of Contents

General Law[49-0000]
Water Entitlement Notice[49-0010]
Resource Operations Licence (ROL)[49-0020]
Non-Resource Operations Licence (NRL)[49-0030]
Water Allocation Register (WAR)[49-0040]
Water Allocations[49-0050]
Certificates[49-0060]
Legislation[49-1000]
Application of the Land Title Act 1994 to the Water Act 2000 ^{2,3} Application of the Land Title Act 1994 to the Water Act 2000
Reference to the registrar of titles in the Land Title Act 1994 and reference to the registrar of
water allocations in the Water Act 2000
Practice
Dealings that may not be registered[49-2000]
Dealings with an Interest in a Water Allocation[49-2010]
Subdivision of a Water Allocation[49-2020]
Amalgamation of Water Allocations[49-2030]
Change of a Water Allocation[49-2040]
Water Allocation Notice[49-2050]
Notice of Consent to Encumber Water Allocation[49-2060]
Notice of Distribution Operations Licence[49-2080]
Notice of Distribution Operations Licence
Notice of Removal of Distribution Operations Licence
Forfeiture under section 164 of the Water Act 2000[49-2090]
Case Law[49-7000]
Fees[49-8000]
Cross References and Further Reading[49-9000]
Notes in text[49-9050]

^{2, 3}Part 49 – Water Allocations

This part provides general information relating to water allocations and the Water Allocation Register (WAR). It also provides registry requirements and practice for the preparation and processing of dealings lodged in respect of water allocations that do not appear in other parts of this manual.

General Law [49-0000]

A water allocation is an entitlement created under the *Water Act 2000* which is established on commencement of a water entitlement notice (WEN) for an area. Water allocations are assets that are separate to land and may be owned and traded by non-landholders. All water allocations are registered in the Water Allocation Register (WAR). The WAR records ownership information on water allocations in a similar way in which details of land ownership are recorded in the Freehold Land Registry. The Water Act provides for a Registrar of Water Allocations who was given the responsibility of maintaining the WAR.

Water Entitlement Notice

[49-0010]

A water entitlement notice (WEN) is the statutory instrument that contains details of the existing water entitlements to be converted to water allocations, and any new water allocations to be granted, upon commencement of the WEN. It also sets out the operational mechanisms that implement the broader management provisions previously defined by a Water Plan for a catchment.

On the day a WEN commences, existing water entitlements to be converted under the WEN expire, and water allocations are granted to the holders of the expired water entitlements and recorded on the WAR. Any new allocations to be granted under the WEN are also recorded on the WAR at this time. Water allocation holders are notified of the registration.

Resource Operations Licence (ROL)

[49-0020]

A resource operations licence (ROL) is a licence granted to operators of water supply storage infrastructure such as dams or weirs.

If a water allocation is managed under a ROL (i.e. the water allocation is an entitlement to supplemented supply through water delivered from infrastructure), the ROL holder and the allocation holder must have a supply contract for the allocation. If on the day the water allocation is granted, the allocation holder and the ROL holder have not entered into a supply contract for the allocation, a standard supply contract (approved by the chief executive of the Department of Natural Resources, Mines and Energy) for the area applies.

Non-Resource Operations Licence (NRL)

[49-0030]

A water allocation not managed under a resource operations licence is commonly referred to as an un-supplemented water allocation or a 'non-resource operations licence' water allocation, i.e. NRL.

NRL water allocations are taken from un-supplemented supply, i.e. natural flow that is not dependent on water infrastructure. Un-supplemented water is managed by the Department of Natural Resources, Mines and Energy.

Water Allocation Register (WAR)

[49-0040]

Water allocations are registered in the WAR. The WAR records ownership and other information for water allocations in a similar way to which details of land ownership and dealings are recorded in the Freehold Land Register. The Registrar is only concerned with maintaining the WAR by the registration of water allocations on the commencement of a water entitlement notice and the registration of dealings with water allocations when lodged.

In addition to those aspects which normally appear on a title for freehold land, the WAR also records the following resource related elements of a water allocation:

- the location from which the water may be taken under the allocation;
- the purpose for which the water may be taken under the allocation;
- any conditions required by the chief executive to entered on the WAR;
- the nominal volume for the allocation;
- the priority group to which the allocation belongs only for allocations managed under a resource operations licence (ROL) i.e. supplemented water allocations;
- the maximum rate for taking water only for allocations not managed under a ROL (i.e. an NRL or un-supplemented water allocation);
- the flow conditions under which the water may be taken only for allocations not managed under a ROL (i.e. an NRL or un-supplemented water allocation);
- the volumetric limit only for allocations not managed under a ROL (i.e. an NRL or un-supplemented water allocation);
- the water allocation group to which the allocation belongs only for allocations not managed under a ROL (i.e. an NRL or un-supplemented water allocation).

Resource related elements are determined and administered by staff of the Department of Natural Resources, Mines and Energy responsible for water management and use. The Registrar is only concerned with the recording of resource elements on the title for the water allocation.

Searches of the WAR may be conducted in the same manner as searches for freehold land.

The forms and the requirements for the registration of many dealings in the WAR are the same as those under the *Land Title Act 1994* (s. 173 of the *Water Act 2000*). However, some dealings have further requirements. All dealings that can be registered under the Land Title Act, with the exception of those mentioned in s. 173(1) of the Water Act, may be registered in the WAR. In addition, it is also possible to change the attributes of an allocation, subdivide an allocation and amalgamate two or more allocations into one allocation.

Water Allocations [49-0050]

To enable a water allocation to be given a unique lot/plan identifier it was necessary to provide water allocations with a plan number. As it is not possible to physically survey a water allocation it was determined that with the implementation of each new water scheme all the allocations within that scheme would be allocated a common administrative plan number. The associated water allocations become 'lots' on that plan.

The plan prefix for an administrative plan is always 'AP'. As an example, for the Fitzroy scheme the plan number is AP6829, for all allocations (or 'lots'). Therefore, water allocation 40

in the Fitzroy Scheme would be described as Lot 40 on AP6829 (or 'WA on Plan' or 'Water Allocation on Plan').

Although a water allocation is described in the same manner as a lot of land, the plan is an administrative plan as mentioned earlier, and does not represent a defined physical location, or show any dimensions. Maps of the various scheme areas are available online from the Business Queensland webpage.

Each water allocation recorded in WAR will be allocated a title reference beginning with '46', e.g. 46012345.

As with land, only an entity with legal capacity may hold a water allocation or a share in a water allocation.

A search of the title will show whether the water allocation is managed under a ROL (supplemented water supply) or is a NRL (un-supplemented water supply) and the resource related elements for the allocation.

Certificates [49-0060]

A certificate (Water Allocation Dealing Certificate) by the Chief Executive of the Department of Natural Resources, Mines and Energy is required to be deposited with the following dealings lodged for registration in the WAR:

- subdivision of a water allocation;
- amalgamation of water allocations;
- change (of resource attributes) of a water allocation;
- transfer (of un-supplemented allocations);
- transmission by death (of un-supplemented allocations);
- lease (of un-supplemented allocations).

The certificate is issued by the relevant office of Department of Natural Resources, Mines and Energy which administers the Water Management Protocol in which the water allocation is located.

A certificate is valid until the date shown on the certificate or if the certificate does not show an expiry date for 40 business days, whichever occurs first. Dealings presented for lodgement must be accompanied by a valid certificate. If a certificate expires before it is deposited with a dealing lodged in the WAR a new certificate must be obtained.

Legislation [49-1000]

Application of the Land Title Act 1994 to the Water Act 2000

Under the provisions of ss. 170(1) and 173 of the Water Act, subject to the exceptions provided in ss. 170(2) and 173(1) of the Water Act, the Land Title Act applies to the registration of an interest or dealings for a water allocation on the WAR.

Under s. 173(3) of the Water Act an interest or dealing mentioned in s. 170 may be registered in a way mentioned in the Land Title Act and the Registrar of Water Allocations may exercise a power or perform an obligation of the Registrar of Titles under the Land Title Act:

- (a) as if a reference to the Registrar of Titles were a reference to the Registrar appointed under Chapter 2 Part 3 Division 4 of the Water Act; and
- (b) as if a reference to the freehold land register were a reference to the water allocation register; and
- (c) as if a reference to freehold land or land were a reference to a water allocation; and
- (d) as if a reference to a lot were a reference to a water allocation; and
- (e) as if a reference to an indefeasible title were a reference to a title; and
- (f) with any other necessary changes.

³Application of the Land Title Act 1994 to the Water Act 2000

<u>Under the provisions of the Water Act, an interest or dealing may be registered in a way mentioned in the Land Title Act, subject to some exceptions.</u>

A relevant interest or dealing may be registered in a way mentioned in the Land Title Act:

- (a) as if a reference to the freehold land register is a reference to the water allocations register; and
- (b) as if a reference to freehold land or land is a reference to a water allocation; and
- (c) as if a reference to a lot is a reference to a water allocation; and
- (d) with any other necessary changes.

Reference to the registrar of titles in the *Land Title Act 1994* and reference to the registrar of water allocations in the *Water Act 2000*

Refer to [0-8100] and [0-8300].

Practice

Dealings that may not be registered

[49-2000]

Section 173 of the *Water Act 2000* sets out how the *Land Title Act 1994* applies to the WAR. Section 173(1) prescribes which parts of the Land Title Act do not apply to the Water Act.

Consequently, the following dealing types are not capable of registration in WAR:

- Lease of part of an allocation
- Transfer of part of an allocation (other than a share)
- Transfer of Timeshares
- Transfer of Life Estates
- Easement
- Covenant

- Profit a prendre
- Application for Title by Adverse Possession
- Application for Title
- Building Management Statement
- Plan of Survey.

Dealings with an Interest in a Water Allocation

[49-2010]

Once a water allocation is created in the water allocation register, a person may lodge dealings over that water allocation and conduct searches in the same manner as for the land registry. A dealing must be registered in the WAR for it to have effect. For the purpose of registering dealings, interests and encumbrances, the water legislation makes the concept of a 'lot' in the Land Title Act 1994 the same as a 'water allocation' in the WAR. Titles Registry Forms are applicable for transactions with water allocations, and as is a somewhat similar fee structure to that applicable to freehold land. is prescribed in the Water Regulation 2016. It is also permissible to lodge a single registry form to deal with a water allocation and land tenures, e.g. the fee simple and a water allocation.

Subdivision of a Water Allocation

[49-2020]

Under s. 70 of the Water Regulation 2016 an allocation holder may subdivide an allocation into two or more smaller allocations. Before a subdivision may be registered it is necessary to obtain a Water Allocation Dealing Certificate.

A Form 14 – General Request is appropriate to record a subdivision of a water allocation. See part 14 – General Request, esp. ¶[14-2950].

Amalgamation of Water Allocations

[49-2030]

Under s. 69 of the Water Regulation 2016 an allocation holder may amalgamate two or more allocations into one. Before an amalgamation may be registered it is necessary to obtain a Water Allocation Dealing Certificate.

A Form 14 – General Request is appropriate to record an amalgamation of a water allocation. See part 14 – General Request, esp. ¶[14-2960].

Change of a Water Allocation

[49-2040]

Under s. 158 of the *Water Act 2000* an allocation holder may change the resource related elements of an allocation, for example, the purpose. Before a change of a resource related element may be registered it is necessary to obtain a Water Allocation Dealing Certificate.

A Form 14 – General Request is appropriate to record a change a resource related element of an allocation. See part 14 – General Request, esp. ¶[14-2970].

Water Allocation Notice

[49-2050]

Under s. 73(1)(b) of the *Water Act 2000* existing interest holders in a water licence may give the Chief Executive a notice in the approved form stating the interest holder intends, upon the commencement of the water entitlement notice (WEN), to take action to have the holder's

interest recorded on the WAR. The notice referred to as a Water Allocation Notice (WAN) is recorded on the water allocation register at the commencement of the WEN.

A Form 14 – General Request, prepared by departmental staff responsible for water management and use, is appropriate to record a water allocation notice. See part 52 – Administrative Advices, esp. ¶[52-0060].

Notice of Consent to Encumber Water Allocation

[49-2060]

An existing interest holder who has given notice to the Chief Executive under s. 73(1)(b) of the *Water Act 2000*, and has obtained the consent of the proposed water allocation holder to encumber the proposed water allocation with the interest mentioned in the notice may, prior to the commencement of the WEN also give the Chief Executive notice of the consent in the approved form (s. 73(1)(c) of the Water Act).

A notice under s. 73(1)(c) of the Water Act in Form W2F147 – Notice of Consent to Encumber a Water Allocation is given by the Chief Executive to the Registrar for recording. The Registrar must record the notice for the water allocation within 60 business days from the commencement of the WEN. Section 172(1)(b) of the Water Act requires that the notice must be recorded with the priority the interest mentioned in the notice had in the land registry for the land to which the interest relates as at the day the allocation is recorded.

Once the notice is recorded on the water allocation title, it has the effect of encumbering the water allocation with the interest mentioned in the notice and under s. 172(2)(b) it is taken to be a mortgage under the *Land Title Act 1994*. It is recorded on the water allocation title as a mortgage under s. 73(1)(c) Water Act.

A notice under s. 73(1)(c) of the Water Act may only be deposited:

- (a) with the consent of the mortgagor/holder of the water allocation;
- (b) before the relevant resource operations plan commences; and
- (c) if a notice under s. 73(1)(b) of the Water Act has previously been deposited.

¶[49-2070] deleted

Notice of Distribution Operations Licence

[49-2080]

Notice of Distribution Operations Licence

Some water allocations managed under a ROL also receive water via a distribution network (such as diversion works for off-stream channels). These networks are managed by a distribution operations licence (DOL) holder who authorises the distribution of water.

A water allocation managed under a DOL will have an administrative advice recorded on its title stating that the allocation is one to which a DOL applies.

Under section 155 of the *Water Act 2000*, the holder of a water allocation that a DOL applies to must, when transferring or leasing the water allocation, provide the transferee or lessee with a disclosure statement about the DOL. This disclosure statement must be provided before entering into any contract. The transferee or lessee must deposit with the appropriate Titles Registry forms an acknowledgement notice as evidence. The form W2F164 – Acknowledgement notice for water allocation to which a distribution operations licence applies – is available online.

A Form 14 – General Request is appropriate to record the notice of the existence of a licence. See part 52 – Administrative Advices, esp. ¶[52-0240].

Notice of Removal of Distribution Operations Licence

A Form 14 – General Request, prepared by departmental staff responsible for water management and use, is appropriate to record the notice of removal of a notice of a distribution operations licence. See part 52 – Administrative Advices, esp. ¶52-0240].

Forfeiture under section 164 of the Water Act 2000

[49-2090]

Under s. 164 of the Water Act the chief executive may give an allocation holder a show cause notice if the allocation holder is convicted of an offence against the Act.

If after considering any properly made submissions the chief executive is still satisfied that the allocation should be forfeited the Chief Executive may forfeit the allocation.

Section 164(4) and (5) sets out the requirements for forfeiture and if these requirements are met the chief executive must sell the allocation by public auction, public ballot or public tender (s. 164(6) Water Act).

A purchaser of an allocation in this instance takes the allocation free of all interests and any money received by the Chief Executive is applied in accordance with s. 164(7) and (8) of the Act.

Case Law [49-7000]

Nil.

Fees [49-8000]

Fees payable to the Titles Registry are subject to an annual review. Refer to the Titles Fee Calculator available online or see the current Water Regulation [60-8000].

Cross References and Further Reading

[49-9000]

Part 1 – Transfer

Part 2 – Mortgage (National Mortgage Form)

Part 11 – Caveat

Part 14 – General Request

Part 52 – Administrative Advices

Notes in text [49-9050]

Note² – This part does not apply to State land.

Note³ – This part does not apply to freehold land.

Part 50 – Corporations and Companies

Table of Contents

eneral Law	[EO 00
Purpose	-
Nature	•
Governing Legislation	•
Corporate Constitution	-
Classification	•
Capacity	-
Name and ACN	•
Control	•
Liquidation	
Administration	-
Execution of Documents	
Land Title Act 1994 and Land Act 1994	-
Corporations Act 2001 (Cth)	
Corporations (Aboriginal and Torres Strait Islander) Act 2006 (Cth)	[50-01
Foreign Company	[50-01
Disclaiming Property	[50-01
Gift	F
Deregistered Company	[50-01
¹ Company Deregistered Prior to 1 July 1962	
Company Deregistered under the Australian Securities and Investments Commission (ASIC)	
egislation	[50-10
^{2, 3} Application of the Land Title Act 1994 to the Water Act 2000	
Application of the Land Title Act 1994 to the Water Act 2000 Reference to the registrar of tit the Land Title Act 1994 and Land Act 1994 and reference to the registrar of water allocation the Water Act 2000	
actice Execution of Documents	[50.20
Incorporated Associations under the Associations Incorporation Act 1981 (Qld)	[50-20
Execution under seal	
Execution by the secretary of the Incorporated Association	[50.00
Correction of Name	
Change of Name	
Instrument or Document by Receiver or Receiver and Manager	-
Instrument or Document by Liquidator	
Instrument or Document by Administrator	-
Disclaiming Property	-
Deregistered Corporation	[50-20
¹ Company Deregistered Prior to the Companies Act 1961	
Company Deregistered under the Australian Securities and Investments Commission (ASIC)	
	[50-20
Commission (ASIC)	
Commission (ASIC) Financial Institution	[50-70
Commission (ASIC) Financial Institutionse Law	[50-70 [50-80

Part 50 – Corporations and Companies

General Law

Purpose [50-0000]

The purpose of this part is to provide guidance in respect of dealings by corporations and, more particularly, companies. This part is supplementary to and should be read in conjunction with the rest of the Manual.

This part sets out certain background information in relation to corporations, certain aspects of the law relating to corporations which are relevant to this Manual and matters of practice specific to corporations.

Nature [50-0010]

A corporation is a creature of the law. It is a separate legal entity created by persons registering the new entity with the appropriate government authority under appropriate legislation. The process of creating the new entity is called 'incorporation'.

A company is one example of a corporation or body corporate and is distinguished by the method and place of its incorporation.

A body corporate includes a company, whether incorporated by charter, statute or common law.

A company is to be distinguished from a 'corporation sole', which refers to a particular public office held by a natural person. By virtue of holding the particular office, the natural person is vested with ownership of certain property used in conjunction with that office and with the capacity to do certain things. On a change in the person holding the office, the new holder is automatically vested with such property and has the same capacities. An example of a corporation sole is the Public Trustee of Queensland.

Governing Legislation

[50-0020]

A company is registered and governed by the *Corporations Act 2001* (Cth) which commenced from 12 July 2001. This Act was made applicable to Queensland by a combination of the *Corporations (Commonwealth Powers) Act 2001, Corporations (Administrative Actions) Act 2001* and the *Corporations (Ancillary Provisions) Act 2001*. Prior to the commencement of the Corporations Act companies were registered and governed by the Corporations Law.

Corporate Constitution

[50-0030]

Prior to the *Company Law Review Act 1998* on 29 June 1998 a company had a corporate constitution, which usually consisted of two documents, its memorandum of association and its articles of association. The memorandum of association defines the nature of the company. The articles of association contain regulations for the internal government of the company. The articles of a company will usually be found in a separate document specific to the company, but they may be deemed to be certain provisions set out in an attachment to the *Corporations Law*.

Under the Company Law Review Act a company's corporate constitution may be made up of replaceable rules, a constitution or a combination of both. The replaceable rules and/or constitution contain regulations for the internal government of the company.

In relation to certain matters, the provisions of the *Corporations Law* override any provisions to the contrary found in a company's constitution. The *Corporations Law* was repealed from 12 July 2001 by the Corporations Act, however, the provisions of that Act override any provisions found in the company's constitution that are contrary to the Act.

Classification [50-0040]

Companies are classified on a number of different bases, including:

- (1) the nature of the liability of members; and
- (2) restrictions on changes of membership.

These classifications are not relevant for the purposes of this Manual.

Capacity [50-0050]

A company has the legal capacity of a natural person plus certain powers that relate specifically to companies, including the power to issue shares and debentures and to grant a floating charge over its property. Accordingly, a company has the power to hold and deal with land under the *Land Title Act 1994* a State tenure under the *Land Act 1994* where authorised or a water allocation under the *Water Act 2000*.

A company's constitution may restrict or prohibit the exercise by the company of a power. However generally, an act in breach of such restriction or prohibition will not be invalid merely because of such breach so far as it relates to parties dealing with the company.

Thus in the ordinary course, any agreement entered into by a company cannot be set aside on the grounds that the company lacked the power to enter into it.

Name and ACN [50-0060]

On registration, a company is given an Australian Company Number ('ACN'). The ACN may be adopted as the name of the company.

A company must set out its name and the words 'Australian Company Number' or 'ACN' followed by its ACN on every public document it signs or issues (s. 153 of the *Corporations Act 2001* (Cth)). A power of attorney given by or to a company should also include the name and ACN of the company.

Foreign companies registered under the Corporations Act must similarly display their Australian Registered Body Number ('ARBN') (see [50-0140]).

From 29 May 2000 a company issued with an ACN or ARBN is permitted to use the company's Australian Business Number (ABN) on any document provided that the last nine digits of the ABN are the same as the company's ACN or ARBN.

Financial institutions not registered under the Corporations Act are not required to display any identifying number on documentation.

When describing a company, certain abbreviations of words in its name are acceptable:

- (1) 'Aust' for 'Australian';
- (2) 'A.C.N' for 'Australian Company Number';

- (3) 'Co.' or 'Coy' for 'Company';
- (4) 'Ltd.' for 'Limited';
- (5) 'N.L.' for 'No Liability';
- (6) 'No.' for 'Number';
- (7) 'Pty' for 'Proprietary'; and
- (8) '&' for 'and'.

Where these abbreviations are part of a company's name, it is also acceptable to use the corresponding words in place of such abbreviations. The omission of full stops from these abbreviations is also acceptable (s. 149 of the Corporations Act).

In certain circumstances, a limited company may be licensed to omit the word 'Limited' from its name. This is where it is formed for certain charitable or community purposes (s. 150 of the Corporations Act).

A change of name by a company does not create a new legal entity and does not affect the identity, property, rights or obligations of the company or its continuity as a body corporate or render defective any legal proceedings by or against the company (s. 161 of the Corporations Act).

Control [50-0070]

The constitution of a corporation invariably delegates to the directors all the powers of management. Thus, the directors alone are specifically responsible for the management of a corporation, except in matters specifically reserved to the corporation in general meeting.

Directors of a corporation stand in a fiduciary position in relation to the company.

Directors must act collectively as a board. Certain basic rules in relation to directors' meetings exist at law, such as requirements for proper notice, quorum and a requirement to keep minutes. Further regulations are found in the company's articles.

In certain circumstances, the power of directors to manage a company are suspended or curtailed. These circumstances are set out below.

[50-0080] deleted

Liquidation [50-0090]

Where a company is being wound up as a result of the insolvency of the company or by an order of the court, or where a provisional liquidator is acting, the powers of the directors to manage the affairs of the company and to deal with the assets of the company are effectively suspended. This generally does not affect the powers of a privately appointed receiver and manager of the property of the company.

On appointment, a liquidator or provisional liquidator is required to take into his/her custody or control all the property to which the company is entitled.

A liquidator may apply for a court order directing that some or all of the property be vested in the liquidator. Upon such order being made, the property vests in the liquidator in his/her office as an official liquidator, not personally.

Administration [50-0100]

On appointment, an administrator assumes control of the business, property and affairs of a company, may sell any property of the company and can exercise any power that the company or any of its officers could exercise if the company were not under administration (s. 437A(1) of the *Corporations Act 2001* (Cth)).

The powers of other officers, including directors, a liquidator, a provisional liquidator and a receiver or receiver and manager are suspended during the course of the administration of a company, unless the administrator otherwise approves in writing (s. 437C of the Corporations Act).

A purported transaction or dealing affecting property of a company under administration is void unless it was entered into by the administrator on the company's behalf, the administrator consented to it in writing before it was entered into or it was entered into under an order of the court (s. 437D(2) of the Corporations Act).

An administrator of a company may be appointed:

- (a) by the company itself in writing if the board of directors has resolved that the company is or is likely to become insolvent and that an administrator should be appointed (s. 436A(1) of the Corporations Act);
- (b) by a liquidator in writing (s. 436B of the Corporations Act); and
- in writing by a person entitled to enforce a charge of the whole or substantially the whole of the company's property if the charge is enforceable (s. 436C of the Corporations Act).

If a deed of company arrangement commences, the original administrator's powers effectively cease and the terms of the deed of company arrangement will determine the respective powers of the company and the administrator of the deed in terms of dealing with property. The company's powers to deal with its property will be unfettered except as provided by the deed (s. 444A of the Corporations Act).

Execution of Documents

[50-0110]

A company has the power to enter into contracts and execute deeds itself and through a validly appointed agent.

In entering into a contract itself, a company must necessarily act through a person. Where a contract is entered into on behalf of a company by those charged with the conduct of the company's affairs, the contract will be regarded at law as having been entered into by the company itself, rather than through an agent.

In entering into a contract a company may, but is not required to, use its common seal. If a company chooses to execute a document under seal, the manner in which the seal is to be affixed will be governed by the company's constitution.

The Land Title Act 1994, the Land Act 1994 and the Corporations Act 2001 (Cth) contain provisions which limit the necessity for a person to enquire into the validity of the use of a common seal by a company.

Land Title Act 1994 and Land Act 1994

[50-0120]

In relation to a corporation, an instrument is validly executed if it is:

- (a) executed in a way permitted by law; or
- (b) sealed in accordance with s. 46 of the *Property Law Act 1974* (s. 161(1) of the Land Title Act or s. 310(1) of the Land Act).

Section 46 of the Property Law Act provides that where a seal purporting to be the seal of a company has been affixed to a deed and attested to by persons who purport to be the secretary, clerk or other permanent officer and a director of the company, the deed shall be deemed to have been executed under the requirements of that section and to have taken effect accordingly.

Corporations Act 2001 (Cth)

[50-0130]

In the absence of knowledge to the contrary, a person is entitled to assume that a document has been validly executed by a corporation in circumstances specified in the Corporations Act.

Examples of valid assumptions would occur if the persons executing or attesting the affixing of a common seal:

- (a) appear from returns lodged with the Australian Securities and Investments Commission to hold the positions of director and/or secretary (s. 129(2) of the Corporations Act); or
- (b) if they are held out by the company as holding such positions (s. 129(3) of the Corporations Act).

Instruments or documents lodged for registration in the registry will be accepted as validly executed by a corporation if they are executed:

- (a) in keeping with s. 46 of the *Property Law Act 1974*;
- (b) with a common seal and signed by two persons, both of whom are authorised officers of the corporation and their designations appear adjacent to their signature;
- (c) with a common seal and signed by one person who is the sole director and the sole secretary (or other authorised officer) of the corporation and that designation appears adjacent to the signature;
- (d) without a common seal and signed by two persons, both of whom are authorised officers of the corporation and their designations appear adjacent to their signature. The name and ACN or ARBN of the corporation must be shown in the execution;
- (e) without a common seal and signed by one person who is the sole director and the sole secretary (or other authorised officer) of the corporation and that designation appears adjacent to the signature. The name and ACN or ARBN of the corporation must be shown in the execution;
- (f) an attorney if the power of attorney is registered in the registry;
- (g) by its solicitor for transfers only if the company is transferee and for some requests (s. 11(1) of the *Land Title Act 1994* or s. 288(1) of the *Land Act 1994*).

Corporations (Aboriginal and Torres Strait Islander) Act 2006 (Cth) [50-0135]

The Corporations (Aboriginal and Torres Strait Islander) Act commenced on 1 July 2007 and provides for the incorporation and regulation of Aboriginal and Torres Strait Islander corporations.

Once an application for registration as a corporation has been granted, a certificate of registration is issued by the Office of the Registrar of Indigenous Corporations. The certificate of registration must be deposited with any instrument or document that will record a corporation as a registered owner or holder of an interest. For information about options for the deposit of supporting documentation see part [60-1030].

The corporation's Indigenous Corporation Number (ICN) must be inserted as part of the corporation's name on a lodged instrument or document.

An Aboriginal and Torres Strait Islander corporation with a common seal may execute a document if the seal is fixed to the document and the fixing of the seal is witnessed by:

- a) 2 directors of the corporation; or
- b) a director and a corporation secretary of the corporation; or
- c) if the corporation only has one director the sole director.

The seal must be a clear legible imprint (includes self-adhesive seals) and must include the corporation's name and ICN. The designations of the relevant officers must be included.

An Aboriginal and Torres Strait Islander corporation may execute a document without using a common seal if the document is signed by:

- a) 2 directors of the corporation; or
- b) a director and a corporation secretary (if any); or
- c) if the corporation only has one director the sole director.

The execution must include the corporation's name and ICN and the designations of the relevant officers must be included.

Foreign Company

[50-0140]

A company or other body incorporated outside Australia must not carry on business in Queensland unless it has been registered under the *Corporations Act 2001* (Cth). A foreign company is not deemed to carry on business in Queensland if it conducts an isolated transaction, creates evidence of a debt or creates a charge on property.

On registration, the foreign company is given an Australian Registered Body Number ('ARBN') (s. 601CE of the Corporations Act). There is no requirement for the ARBN to be included in the company seal.

The ARBN must appear after the name of the foreign company on every public document that the foreign company publishes, issues or signs (s. 601DE of the Corporations Act).

If a foreign company acquires an interest in land in Queensland without carrying on business and is therefore not registered and does not have an ARBN, evidence of Incorporation must be produced. Translation to English of any evidence deposited is required where applicable. If that evidence has been produced for the registration of a prior dealing, reference may be made to that dealing after the company name (eg 'evidence of incorporation deposited with Instrument No [number]').

In many instances, the execution by a foreign company under the law of the country in which it is incorporated does not conform to the requirements of s. 46(1) of the *Property Law Act 1974*. Section 127 of the Corporations Act defines the requirements for execution of documents by a

registered foreign company and s. 46(6) of the Property Law Act defines alternate acceptable modes of execution. If the mode of execution by a foreign company does not conform, then substantive evidence must be submitted in support of the mode of execution by the corporation.

For example, if the legislation of a State or country provides that the execution by the president of a corporation binds the corporation with no requirement for a seal or a sealing clause in its articles, then evidence to this effect would be required.

[50-0150] deleted

Disclaiming Property

[50-0160]

For information about disclaiming property see [14-2260].

Gift [50-0170]

Because a company is deemed to have the rights, powers and privileges of a natural person, a company would not lack the power to make a gift. However, the board of directors may not have authority to make a gift.

As regards gifts to directors, it should be noted that directors of a company stand in a special position of trust (a 'fiduciary position') in relation to the company and, in general, any benefit given by the company to a director requires the approval of the company in general meeting. If a transfer to a director is in registrable form, it is accepted that the appropriate procedures have been adhered to and it will be registered.

Deregistered Company

[50-0180]

¹Company Deregistered Prior to 1 July 1962

When a company was dissolved under s. 300 of the *Companies Act 1931*, all property and rights whatsoever vested in the Crown. See [50-2070] and part 14 – General Request, esp. [14-2300].

Company Deregistered under the Australian Securities and Investments Commission (ASIC)

When a corporation is deregistered under ss. 601AA, 601AB or 601AC of the *Corporations Act* 2001 (Cth) and there remains outstanding property in the name of the corporation, such property vests in the ASIC (s. 601AD of the Corporations Act). See [50-2070] and part 14 – General Request, esp. [14-2300].

2Legislation

[50-1000]

Application of the Land Title Act 1994 to the Water Act 2000

Under the provisions of the Water Act, the Land Title Act applies to the registration of an interest or dealings for a water allocation on the water allocations register subject to some exceptions.

A relevant interest or dealing may be registered in a way mentioned in the Land Title Act and the Registrar of Water Allocations may exercise a power or perform an obligation of the Registrar of Titles under the Land Title Act:

(a) as if a reference to the Registrar of Titles were a reference to the Registrar of Water Allocations; and

- (b) as if a reference to the freehold land register were a reference to the water allocations register; and
- (c) as if a reference to freehold land or land were a reference to a water allocation; and
- (d) as if a reference to a lot were a reference to a water allocation; and
- (e) with any other necessary changes.

^{2,3}Application of the Land Title Act 1994 to the Water Act 2000

<u>Under the provisions of the Water Act, an interest or dealing may be registered in a way mentioned in the Land Title Act, subject to some exceptions.</u>

A relevant interest or dealing may be registered in a way mentioned in the Land Title Act:

- (a) as if a reference to the freehold land register is a reference to the water allocations register; and
- (b) as if a reference to freehold land or land is a reference to a water allocation; and
- (c) as if a reference to a lot is a reference to a water allocation; and
- (d) with any other necessary changes.

Reference to the registrar of titles in the Land Title Act 1994 and Land Act 1994 and reference to the registrar of water allocations in the Water Act 2000

Refer to [0-8100] and [0-8200] and [0-8300].

Practice

Execution of Documents

[50-2000]

An instrument or document is validly executed by a corporation if it is executed in a way permitted by law or if it is sealed with the corporation's seal in accordance with s. 46 of the *Property Law Act 1974* (s. 161(1) of the *Land Title Act 1994* or s. 310(1) of the *Land Act 1994*).

Section 127 of the *Corporations Act 2001* (Cth) authorises a corporation to execute a document, including a deed, with or without affixing a common seal.

The Registrar assumes that the execution of a corporation is valid without requiring evidence in the following situations:

- 1 Execution under common seal:
 - (a) the seal must be a clear legible imprint (includes self-adhesive seals); and
 - (b) the seal must include the corporation's name and ACN; and
 - (c) be signed by two persons, both of whom are authorised officers of the corporation; or

- (d) be signed by one person who is the sole director and the sole secretary (or other authorised officer) of the corporation; and
- (e) the signatory(s) must show their designation(s) typed or printed legibly adjacent to the/their signature(s).

2 Execution not under common seal:

- (a) the name of the corporation and the ACN* must be included as part of the execution; and
- (b) be signed by two persons, both of whom are authorised officers of the corporation; or
- (c) be signed by one person who is the sole director and the sole secretary (or other authorised officer) of the corporation; and
- (d) the signatories must show their designation(s) typed or printed legibly adjacent to the/their signature(s).

*For the *National Mortgage Form* and *Priority Notice Form*, a company does not need to include its ACN/ARBN as part of its name in the relevant <u>execution panel</u> if the ACN/ARBN has already been included in the *Mortgagor Panel*, *Mortgagee Panel* or *Applicant Panel*.

An example of an execution by a corporation without a common seal and by a sole director who is also the sole secretary of the corporation could be:

A Signature Sole director and secretary

A B PTY, LTD, ACN 987 123 654

An execution by a corporation (with or without a common seal) does not require a witness in accordance with Schedule 1 of the Land Title Act or s. 73 of the Land Regulation.

A corporation or an authorised officer of the corporation may appoint an attorney. An execution by an attorney for a corporation as transferor, mortgagor, lessor, etc must be witnessed (s. 46(3) of the Property Law Act). Generally all instruments to be registered in the registry must be witnessed by a person with a qualification stated in Schedule 1 of the Land Title Act or s. 73 of the Land Regulation (e.g. justice of the peace, barrister, solicitor etc). However in exceptional circumstances, when an attorney is executing on behalf of a corporation, the Registrar will consider a submission that seeks relaxation of this requirement (s. 161(3) of the Land Title Act or s. 310(3) of the Land Act).

Where specific provision is made in the constitution, s. 46(6) of the Property Law Act validates execution by an attorney without a witness. If a document is executed in this manner, a copy of the constitution, certified by the solicitor or an authorised officer of the corporation, must be produced to the Registrar with the document to be registered. However, a conveyance executed by a corporation as attorney (with or without a common seal) is not required to be witnessed (s. 161 of the Land Title Act or s. 310 of the Land Act).

Execution by an attorney for a corporation of an instrument or document in which the company is a transferee, mortgagee, lessee, grantee, chargee, etc need not be witnessed as there is no conveyance by the company involved. This does not apply to the execution of Releases of Mortgage, Surrenders of Lease, Surrenders of Easement, Releases of Charge, etc. In those instances the corporation is the party releasing or surrendering and a conveyance is involved.

Instruments or documents that transfer to or create an interest in favour of a corporation must be executed by the corporation or a solicitor authorised by the corporation (s. 11(1) of the Land Title Act or s. 288(1) of the Land Act). If signed by a solicitor, the full name of the solicitor must be shown.

Incorporated Associations under the Associations Incorporation Act 1981 (Qld)

[50-2005]

Execution under seal

An instrument is validly executed by an incorporated association if it is executed in a way permitted by law or if it is sealed with the incorporated association's seal in accordance with s. 46 of the *Property Law Act 1974* (s. 161(1) of the *Land Title Act 1994* or s. 310(1) of the *Land Act 1994*).

For incorporated associations incorporated under the Associations Incorporation Act, the Registrar will accept an execution under seal for all Titles Registry forms. The incorporated association must affix the seal in accordance with its rules or in accordance with s. 46 of the Property Law Act.

The Registrar assumes that an execution by an incorporated association under seal is valid without requiring further evidence where the execution is carried out as follows:

- 1. a clear legible imprint of the common seal of the incorporated association which includes the registered name (with "incorporated" or "inc") is affixed; and
- 2. the document or instrument is:
 - a. signed by two members of the management committee and their designations appear printed legibly with their signatures; OR
 - b. signed by a member of the management committee and the secretary and their designations appear printed legibly with their signatures.

The execution does not need to be witnessed.

The registrar will also assume that an execution by an incorporated association under seal is valid if:

- 1. a clear legible imprint of the common seal of the incorporated association which includes the registered name (with "incorporated" or "inc") is affixed; and
- 2. the document or instrument is signed by a member of the management committee and someone authorised by the management committee and suitable designations appear printed legibly with their signatures; and
- 3. suitable evidence is provided to show that the person is authorised by the management committee (e.g. a copy of the minutes of the management committee meeting certified by the association's legal representative or secretary that details the resolution providing the person with the authority).

The execution does not need to be witnessed.

Where an incorporated association has adopted rules providing for a different procedure for affixing the common seal which is not detailed above – a copy of the adopted rules certified by the secretary or a legal representative of the association must be deposited to show that the particular method of affixing the common seal is authorised by the adopted rules.

Execution by the secretary of the Incorporated Association

The Registrar will accept an execution by the secretary of an incorporated association for Form 14 – General Requests which are only lodged to record the occurrence of another legal process such as:

- recording a vesting in an Incorporated Association (see [14-2360]); or
- the change of the name of an Incorporated Association (see [14-2030]).

The execution must include the name of the association (with "incorporated" or "inc") and the designation "secretary". The execution does not need to be witnessed.

Correction of Name

[50-2010]

Where a company is a registered owner or holder dealing with land or an interest, the name in the instrument or document should coincide with that under which it is registered. In a transfer by the company, minor discrepancies which raise no doubt as to identity can be corrected as a patent error (s. 155(3) of the *Land Title Act 1994* or s. 304(2) of the *Land Act 1994*).

These corrections may only be made if the error is:

- (a) obvious; and
- (b) will not prejudice the rights of any person.

Change of Name

[50-2020]

Where a company changes its name, the interest registered in the former name can be amended by a lodgement of a Form 14 – Request to Change Name. For the requirements for a request to change name see part 14 – General Request, esp. [14-2020] and [14-2040].

Where a company, which has changed its name, is disposing of an interest that is registered on the title in the former name the instrument or document must recite the name in the following manner:

[Current name and ACN (or ABN)] formerly [name registered on the title and ACN (or ABN)].

Evidence of the change of name must also be deposited with the instrument or document. In cases where the company name has been changed more than once, evidence that verifies each change of name must be deposited. For further information for the requirements or the deposit of supporting information see part 60 – Miscellaneous, esp. [60-1030].

Instrument or Document by Receiver or Receiver and Manager

[50-2030]

An instrument or document for execution by a corporation where a receiver has been appointed should be prepared in the name of the corporation and not in the name of the receiver. The words '(Receiver appointed)' must appear after the name of the corporation where it appears in the instrument or document. No reference to the receivership is made in the title.

Evidence of appointment of the receiver or receiver and manager must be deposited with any instrument or document executed by a receiver or receiver and manager by way of:

• a current copy of the notification of the appointment from the Australian Securities and Investments Commission (ASIC) or an approved ASIC information broker; or

• a copy of a court order making the appointment.

For more information about deposit of supporting documentation see [60-1030].

The receiver of a corporation may execute an instrument or document under the seal of the corporation (ss. 420(2)(k) and (n) of the *Corporations Act 2001* (Cth)).

Section 420(2)(q) of the Corporations Act authorises a receiver or receiver and manager to appoint an agent (attorney) to do business that he/she is unable to do or that is unreasonable to expect the receiver to do in person. Evidence of appointment of a receiver or receiver and manager must be deposited with the power of attorney. The director/s of the corporation or an attorney appointed by the corporation prior to the appointment of a receiver/manager may continue to execute instruments or documents on behalf of the corporation in relation to charged assets only with the consent of the receiver/manager. This consent may be given in a Form 18 – General Consent.

Under the Corporations Act, a liquidator or court may authorise a receiver of a corporation being wound up to carry on the corporation's business. The approval of a liquidator may be given in a *Form 18 – General Consent*.

Unless this approval by the liquidator is granted, a receiver's authority as agent of the corporation terminates. This does not, however, terminate the receiver's power to control and deal with the property in relation to which the receiver was appointed.

A receiver's authority is limited to exercising the rights of a security holder and only as agent to deal with the property that is charged by the security holder. If necessary, the receiver may use the name of the corporation to exercise these rights.

Where there are two or more receivers appointed, unless otherwise specified in the document evidencing appointment, any one of them may execute an instrument or document on behalf of the corporation.

The execution of an instrument or document by a receiver should be substantially as shown below.

SEAL (where applicable)	J N Jones
	RECEIVER/RECEIVER AND MANAGER
	John Neal Jones
	FULL NAME (TO BE PRINTED)

Where the seal of the company is not affixed the company name and ACN must be printed adjacent to the execution.

Instrument or Document by Liquidator

[50-2040]

An instrument or document to be executed by the liquidator of a corporation in liquidation should be prepared in the name of the corporation and not in the name of the liquidator. The words '(in liquidation)' must appear after the name of the corporation where it appears in the instrument or document. No reference to the winding up is made in the title.

Evidence of appointment of the liquidator must be deposited with any instrument or document executed by a liquidator by way of:

• a current copy of the notification of the appointment issued by the Australian Securities and Investments Commission (ASIC); or

a copy of a court order making the appointment.

For more information about the deposit of supporting documentation see [60-1030]. A general meeting of a corporation in liquidation may approve the retention by the directors of their powers with the consent of the liquidator. Evidence of this must be deposited with any instrument or document executed by a director.

A liquidator executes in the name of the corporation. Section 477(2)(k) of the *Corporations Act* 2001 (Cth) authorises a liquidator to appoint an agent (attorney) to do business that he/she is unable to do or that is unreasonable to expect the liquidator to do in person. Evidence of appointment of the liquidator must be deposited with the power of attorney.

An attorney appointed by the corporation prior to the appointment of the liquidator may continue to execute instruments or documents on behalf of the corporation only with the consent of the liquidator. This consent may be given in a *Form 18 – General Consent*.

A liquidator appointed in another State may execute instruments or documents for registration in Queensland. Evidence of the liquidator's appointment must be deposited as above.

If more than one liquidator is appointed by the Court, the Court shall declare whether all or any one of the persons appointed is required to execute on behalf of the corporation (s. 473(8) of the Corporations Act).

Where several liquidators are appointed under a members' voluntary winding up any one of them may execute any instrument or document, unless evidence to the contrary is provided (s. 530 of the Corporations Act).

The seal of a corporation in liquidation may be affixed by the liquidator in execution of an instrument or document (s. 477(2)(d) of the Corporations Act).

The execution of an instrument or document by a liquidator should be substantially as shown below.

SEAL (where applicable)	J N Jones
(where applicable)	LIQUIDATOR
	John Neal Jones
	FULL NAME (TO BE PRINTED)

Where the seal of the company is not affixed the company name and ACN must be printed adjacent to the execution.

Instrument or Document by Administrator

[50-2050]

Where an administrator has been appointed an instrument or document by a corporation must be prepared in the name of the corporation and not in the name of the administrator. The words '(Administrator appointed)' must appear after the name of the corporation where it appears in the instrument or document.

Evidence of appointment of the administrator must be deposited with any instrument or document executed by an administrator by way of:

- a current copy of the notification of the appointment issued by the Australian Securities and Investments Commission (ASIC); or
- a copy of a court order making the appointment.

Where a deed of company arrangement is in effect an instrument or document by a corporation must be prepared in the name of the corporation and the words '(Subject to deed of company arrangement)' must appear. No reference to appointment of an administrator or the operation of a deed of company arrangement is made in the title.

Where a deed of company arrangement has commenced, a copy of the deed must be deposited.

For more information about deposit of supporting documentation see [60-1030].

Where there are two or more administrators appointed, unless otherwise specified in the document evidencing the appointment, any one of them may execute an instrument or document on behalf of the corporation (s. 451B(2) of the *Corporations Act 2001* (Cth)).

The execution of an instrument or document by the administrator should be substantially as shown below.

SEAL	S N Blue	
(where applicable)	ADMINISTRATOR	-
	Stephen Norbert Blue	
	FULL NAME (TO BE PRINTED)	_

Where the seal of the company is not affixed the company name and ACN must be printed adjacent to the execution.

Disclaiming Property

[50-2060]

For information about disclaiming property see [14-2260].

Deregistered Corporation

[50-2070]

¹Company Deregistered Prior to the *Companies Act 1961*

Pursuant to s. 300 of the Companies Act, when a company was dissolved, all property and rights whatsoever vested in the company immediately before its dissolution shall be 'deemed to be *bona vacantia*, and shall accordingly belong to the Crown'.

When dealing with the property of a company that was deregistered prior to 1 July 1962, see part 14 – General Request, esp. [14-2300].

Company Deregistered under the Australian Securities and Investments Commission (ASIC)

When a corporation is deregistered, any assets, including real property, vest in the ASIC (s. 601AD(2) of the *Corporations Act 2001* (Cth)).

Section 601AE(2) provides that the ASIC may execute instruments or documents necessary to dispose of assets. An instrument or document that disposes of an asset of a deregistered corporation executed by the ASIC under the relevant legislation is registrable without first vesting the property in the ASIC.

If vesting of land in the ASIC is required, see part 14 – General Request, esp. [14-2300].

[50-2080] deleted

Financial Institution

[50-2090]

There is no requirement to display any ARBNs on registry forms executed by any of the following institutions:

- a society or association within the meaning of the *Cooperatives Act 1997*;
- an association within the meaning of the Associations Incorporation Act 1981;
- a society within the meaning of the *Financial Intermediaries Act 1996*.

[50-6000] deleted

Case Law [50-7000]

Nil.

Fees [50-8000]

No fees are payable under the Land Title Regulation, Land Regulation or Water Regulation relevant to this part. Refer to the relevant part for fee information.

Cross References and Further Reading

[50-9000]

Part 1 – Transfer

Part 14 – General Request

Lipton, P and Herzberg, A, *Understanding Company Law*, 4th edn, The Law Book Company Limited, 1992

Ford, HAJ, Principles of Company Law, 6th edn, Butterworths, 1992

Notes in text [50-9050]

Note ¹ – This numbered section, paragraph or statement does not apply to water allocations.

Note ² – This numbered section, paragraph or statement does not apply to State land.

Note ³ – This numbered section, paragraph or statement does not apply to freehold land.

Part 51 – Trusts

Table of Contents

General Law	[51-0000]
Types of Trusts	
No Trust Deed	
Bare Trust	[51-0010]
Deceased Estate	
Vesting Order	[51-0030]
Resulting Trust	
Constructive Trust	
Established by Deed	
Discretionary Trust	[51-0060]
Unit Trust	
Property Trust	[51-0080]
Superannuation Fund	[51-0090]
Trusts Generally	[51-0100]
The Settlor	
The Trustee	
Trustee Corporation	[51-0130]
Trustee of a Settlement	[51-0140]
Trustee of a Deceased Trustee	[51-0150]
The Settlor as Trustee	
Statutory Trustee	
Regulated Superannuation Funds	
Custodian Trustee	
Local Government Trustee	
The Beneficiary	
Trustee's Powers	
Pre Trusts Act 1973	[51-0230]
Under the Trusts Act 1973	
Dealings that May Not Come Within the Scope of Trustees' Powers under the Trusts Act 1973.	
Purchase of Land	
Sale of Land	
Lease of Land	[51-0270]
Mortgage of Land	
As Mortgagor	[51-0280]
As Mortgagee	[51-0290]
Appropriation	[51-0300]
Death of Mortgagee Trustee	[51-0310]
Surrender of Onerous Lease or Land	
Schedule of Trusts in a Form 20 – Trust Details Form	[51-0330]
Public Trustee under s. 53A of Public Curator Act 1915	
Trustee Company	[51-0350]
Associations Incorporation Act 1981	
Legislation	
^{2,3} Application of the Land Title Act 1994 to the Water Act 2000	_
Application of the Land Title Act 1994 to the Water Act 2000 Reference to the registrar of titles in the	<u> </u>
Land Title Act 1994 and Land Act 1994 and reference to the registrar of water allocations in the	
Water Act 2000 Practice	
	[54 2000]
Introduction	[31-2000]
· · ·	[51 2010]
Primary	
Secondary Disclosure of Trust	[UZUZU]
Transfer	[51_2022]
Request to Vest in Trustee under Order Made Under the <i>Trusts Act 1973</i> or Another Act	
Execution by an Attorney for an Undisclosed Trustee	
11010101 (U 11001000)	[31-2030]

Instrument or Document Required to Record a Transfer to Trustees	[51-20
Deposit of Trust Document	
Vesting in Trustees	[51-20
Instrument or Document Required to Record Vesting in Trustees	[51-20
Recording of New Trustees	[51-20
Instrument or Document Required To Record New Trustee	[51-20
Removal of Trustee without a New Appointment	[51-20
Retirement of Trustee without a New Appointment	[51-20
Death of Sole Surviving Trustee	
Second Trustee Nominated to Take After Death of First	
Dealing by Trustee	
Dual Capacity	[0121
As Mortgagor	[51-21
As Mortgagee	-
Trustee Registered Under a Transmission by Death	[0121
¹ Where Death Occurred Before 1 January 1982	[51-21
Where Death Occurred on or After 1 January 1982	
¹Trust on Deed of Grant	-
Incorporation of Association	
Change of Name of Incorporated Association	
Amalgamation of Two or More Incorporated Associations	[51-22
Incorporation of a Body Presently Holding Letters Patent under the Religious Educational and Charitable Institutions Act 1861	[51-22
Cancellation and Vesting of Property	[51-22
Property Held on Trust for Incorporated Association Prior to Incorporation	[51-22
Forms	
General Guide to Completion of Forms	[51-40
Guide to Completion of Form 14	
Item 1	[51-40
Item 2	-
^{1, 2} Freehold Description	•
^{2, 3} Water Allocation Description	
^{1, 3} State Tenure Description	
Item 3	[51-40]
Item 4	-
Item 5	-
Item 6.	-
	•
Item 7	
Guide to Completion of Form 20 – Trust Details Form	-
Title Reference	
Item 1	
Item 2	-
Item 3	-
Item 4	[51-41
Item 5	[51-41
Item 6	[51-41
Item 7	[51-41
eConveyancing	
Electronic Conveyancing and Electronic Conveyancing Document	
Scope Restrictions	
Prescribed Requirements – Trust Details Form	-
Attachments – Trust Details Form	-
Execution and Certification.	-
	-
Electronic Form	-
Approved Electronic Form	
Electronic Form Example	
Electronic Form Notes for Completion	
Fees	-
Cross References and Further Reading	[51-90
oross references and rutifier recading	[0.00

Part 51 - Trusts

General Law [51-0000]

A trust is a legally enforceable arrangement whereby a person (the trustee) holds the legal title in property (the trust property) for the benefit of another person (the beneficiary) or for the advancement of certain purposes. The key feature of any trust is the separation of the legal and beneficial ownership of the trust property. The trustee holds the legal title in the trust property, whilst the beneficiary has the beneficial ownership of the same trust property. In relation to the trust property, the trustee must act for the benefit of the beneficiary or for the specified purpose within the limits set by the rules governing the trust, which may be expressed or implied, and in any event are subject to, and in some cases supplemented by, the provisions of legislation affecting trusts, primarily the *Trusts Act 1973*.

Division 6 of Part 6 of the *Land Title Act 1994* and Chapter 6 Part 4 Division 9 of the *Land Act 1994* deal with, among other things, the registration or otherwise of trusts in the registry. Broadly, the provisions of the Act attempt to limit the circumstances in which a trustee may be registered, and regulate how the trustee may be registered on the register. Essentially, the Registrar is concerned to ensure that the register shows the legal ownership of an interest in a lot or tenure under the Land Act. The Registrar is less concerned to ensure that the beneficial interests are shown, although the Registrar may be concerned that future dealings by the trustee are authorised.

Types of Trusts

No Trust Deed

Bare Trust [51-0010]

A bare trust will arise where there is a trustee and a beneficiary, but there is no trust instrument or document setting out the terms of the trust. To ascertain the powers of the trustee, one should look to the *Trusts Act 1973*.

Deceased Estate [51-0020]

The death of a person creates a trust in which the personal representative (that is, the executor, or if there is no will or no executor able and willing to act, the administrator) is charged with the administration of the deceased estate. In addition to the powers conferred by the *Trusts Act* 1973, additional powers may be given to the trustee by the will.

Vesting Order [51-0030]

The Supreme Court has power, by virtue of s. 82 of the *Trusts Act 1973*, to vest property in a trustee on trusts for specific purposes.

Resulting Trust [51-0040]

This arises by operation of law where there is an incomplete disposition of the beneficial interest. For example, if property is settled on a trustee for the benefit of a life tenant and then for a remainderman, the legal estate will vest in the trustee with beneficial ownership in the life tenant and remainderman. But if the remainderman disclaims his entitlement, the trustee will hold the property on a resulting trust for the settlor expectant on the death of the life tenant.

Constructive Trust [51-0050]

This occurs where a trust is imposed upon a person who has control of property although there has been no actual trust intended by the parties (e.g. where a stranger has received trust property with knowledge that the trustee has acted improperly).

Established by Deed

Discretionary Trust [51-0060]

The term 'discretionary trust' is applied to many types of trusts which may have varying objects and powers. However, the common element is that the trustee has a discretion to distribute either the income or capital (*corpus*) or both within a defined class of beneficiaries.

Unit Trust [51-0070]

The beneficiaries of a unit trust (the unitholders) each hold a unit or units in the trust. The number and class of units held by a unitholder determines the extent of the entitlement of the unitholder to income and, on a winding up of the trust, to capital. As a simple example, assume a unit trust with ten unitholders each holding one unit. Each unitholder would be entitled to one-tenth of the income of the trust, and to one-tenth of the capital of the trust on winding up.

Property Trust [51-0080]

Often the term 'property trust' is used to refer to a specialised form of unit trust set up specifically for the acquisition of property. More generally, it may refer to any trust set up to acquire and hold property.

Superannuation Fund [51-0090]

Superannuation funds are trusts set up and regulated in accordance with Commonwealth legislation, primarily the *Superannuation Industry (Supervision) Act 1993* (Cth) and the *Income Tax Assessment Act 1936* (Cth). The trust deed for a superannuation fund prescribes the circumstances in which a benefit is payable to a beneficiary. Generally, the beneficiaries will be the members of the superannuation fund or the next of kin of a deceased member.

Trusts Generally [51-0100]

The only instruments or documents that may be registered to record trustees are:

- Form 5 or 5A Transmissions by Death (as personal representatives);
- Form 1 Transfer to Trustees;
- Form 14 General Request.

The Form 14 may record a transmission by bankruptcy or a vesting that gives effect to an order made under the *Trusts Act 1973* (or another Act).

Generally, there are three parties to any trust instrument or document. They are the settlor, the trustee and the beneficiary.

The settlor is the person who creates the trust. The trustee is the person in whom the legal estate vests. The beneficiary (also called the *cestui que trust*) is the person for whose benefit the trustee holds the property. The beneficiary holds the beneficial interest in the property.

The Settlor [51-0110]

Most trust deeds contain a settlor. The settlor must be a competent person. He/she must be under no legal disability:

- (a) as to age (ie he/she must be over 18);
- (b) as to soundness of mind; or
- (c) which would prevent him/her from executing a legal document.

The Trustee [51-0120]

A trustee likewise must be competent to perform the duties of his/her office and therefore cannot be under legal disability:

- (a) as to age (ie he/she must be over 18);
- (b) soundness of mind; or
- (c) which would prevent him/her from executing a legal document.

Whilst a minor could conceivably be a trustee, he/she would lack the legal capacity to execute any document pursuant to the trust. Generally speaking, any person who is capable of taking and holding a legal estate, and who is not under any disability at law, may act as trustee.

Trustee Corporation [51-0130]

A trustee corporation, by virtue of the *Trustee Companies Act 1968*, can be a trustee of any kind (including an executor). Examples are the Trust Company Limited, Perpetual Trustees Queensland Limited, National Australia Trustees Ltd and ANZ Executors and Trustee Company Limited, all of whom are authorised under this Act.

The Public Trustee of Queensland is also a trustee corporation by virtue of the *Public Trustee Act 1978* and the definition of 'trustee corporation' in the *Trusts Act 1973*.

Any corporation capable of holding land can be a trustee by virtue of the Trusts Act, but cannot be an executor unless it is a trustee company.

Trustee of a Settlement [51-0140]

The trustee of a settlement (²or the tenant for life thereunder, if such settlement was made under the repealed *Settled Land Act 1886*), is a trustee.

Trustee of a Deceased Trustee [51-0150]

A personal representative under a will, a grant of probate or letters of administration may assume the trusts of a deceased trustee, thereby becoming a trustee in the place of the deceased trustee.

The Settlor as Trustee [51-0160]

The settlor can appoint himself/herself as trustee (s. 110(1) of the *Land Title Act 1994* and s. 375 of the *Land Act 1994*), although for taxation purposes this is generally not the case. The person having power to appoint a new trustee may appoint himself/herself (s. 12(1) of the *Trusts Act 1973*).

Statutory Trustee [51-0170]

A statutory trustee is created by the *Trusts Act 1973* to cover the circumstances where a person carries out the functions of a trustee as permitted by s. 31(3) of the Trusts Act, without having actually been appointed by any instrument or document or any other Act to perform in that capacity. An example of this would be where land is devised to a deceased's widower/widow for his/her life, and then upon his/her death to his/her children, but without the actual appointment of a trustee. In this case, the widower/widow is a statutory trustee in accordance with the Trusts Act, s. 31(3) of which restricts the exercise of powers to those given by ss. 32(1)(d) or 45 unless otherwise sanctioned by the court.

Regulated Superannuation Funds

[51-0175]

Section 67(A) of the *Superannuation Industry (Supervision Act) 1993* (Cth) provides for a trustee of a regulated superannuation fund (RSF) to borrow money to acquire an asset, including real property. The borrowed money must be used to acquire an asset the RSF trustee is permitted to acquire and hold directly.

The acquirable asset is held on trust so that the RSF trustee acquires a beneficial interest in the acquirable asset.

The appointment by a RSF trustee of another party to hold the legal title in trust can be made in the usual manner, that is, a deed of trust or declaration of trust is produced in support of the transfer.

The transfer is completed as set out in [1-2000] to [1-2090] and the words 'as trustee' must be inserted after the transferee's name in Item 5 [1-2390].

The RSF trustee has a right to acquire legal ownership of the acquirable asset by making one or more payments after acquiring the beneficial interest.

Custodian Trustee [51-0180]

Custodian trustees were the creation of s. 42 of the *Public Curator Act 1915* (since repealed), but have now been extended by s. 19 of the *Trusts Act 1973*, which allows any corporation to hold land in Queensland as a custodian trustee.

Section 19(2) of the Trusts Act provides that trust property will be vested in the custodian trustee as if such trustee were the sole trustee, but the management of the trust property, and the powers and discretions exercisable by the trustee under the trusts, are vested in managing trustees as fully effectual as if there were no custodian trustee.

A custodian trustee can be appointed either by a Form 1 – Transfer to Trustees by a settlor, by a Form 1– Recording of New Trustees by existing trustees, or by an order of the court. In any case, the custodian trustee must appear in the document and the names of the managing trustees in the Schedule of Trusts or in the body of the appointment.

Any document executed by a custodian trustee must contain the written direction of the managing trustees, or a majority of them (s. 19(2)(d) of the Trusts Act) and, if they have changed since the custodian trustee's appointment, a copy of the Appointment of New Managing Trustees must be lodged with the document as evidence.

Managing trustees have the power to appoint new managing trustees, but once appointed, a custodian trustee can only have his/her trusteeship terminated, or a new custodian trustee appointed in his/her place, by the court (s. 19(3) of the Trusts Act). This section is subject to the instrument or document creating the trust.

Local Government Trustee [51-0190]

Section 116 of the *Trusts Act 1973* provides that a local government may be appointed a trustee of real or personal property, either as sole trustee or as a trustee with others and may accept and hold trust property for any charitable or public purpose, or for any purpose of recreation or other leisure-time use or occupation. The local government may act in the administration of the trust property for the purpose of and according to the trust, notwithstanding that the purpose is not a function of local government, save where, in the case of an existing trust, a contrary intention appears from the instrument or document creating the trust.

Section 117 of the Trusts Act requires that any land transferred to a local government as a sole transferee, if transferred by way of a Form 1 – Transfer, should be accompanied by a declaration by the transferor/s, or failing them an appropriate employee of the transferee, that the land is not being transferred to the local authority as a sole trustee.

[51-0200] deleted

The Beneficiary [51-0210]

The beneficiary under a trust (also called the *cestui que trust*) is the person for whose benefit the trustee holds the legal estate. The beneficiary can be a minor, an adult, an organisation such as a sporting body or a corporation.

When using a Form 20 – Trust Details Form for a schedule of trusts, if a beneficiary is a minor the date of birth must be shown in <u>Item 2 Schedule of Trusts Details</u> in the Form 20 – Trust Details Form.

There can be several beneficiaries at once, either as joint tenants or as tenants in common, but if they are created by separate deeds of settlement, Items in the Form 1 – Transfer to Trustees must identify the trust instruments or documents by name or reference. A trustee may also be one of the beneficiaries, but a **sole** trustee cannot be the **sole** beneficiary. There is no trust where there is a sole trustee who is the sole beneficiary because there is no separation of the legal and equitable interests. If a sole trustee becomes the sole beneficiary of a trust, then the legal and equitable interests merge, the trust no longer exists, and the beneficiary holds the property absolutely.

The beneficiary does not have an immediate right in relation to the property (except in the case referred to in the preceding paragraph) although he/she may have rights as against the trustee.

Trustee's Powers [51-0220]

The *Trusts Act 1973* gives wide powers to a trustee in dealing with trust property and whilst, on the face of it, there appears to be little restriction placed upon a trustee in this regard, there are nevertheless certain areas in which a trustee is not as unfettered as would appear on the surface.

The general powers of trustees in Part 4 of the Trusts Act are minimum and cannot be reduced or diminished by the trust deed (see s. 31 of the Trusts Act).

Pre *Trusts Act 1973* [51-0230]

The Act came into operation on 1 July 1973. Despite the fact that the Act did not operate before this date:

(a) where a trustee purports to sell land which was 'settled land' before the commencement of the Trusts Act, the sale must be consented to by the tenant for life (see *Re Robinson's Trusts* [1974] Qd R 243); and

(b) where a sole trustee died before the commencement of the Trusts Act, a renunciation of the Public Trustee of Queensland in favour of the personal representative of the deceased was required (s. 12 of the *Public Trustees and Executors Act 1897* (now repealed)).

Under the Trusts Act 1973

[51-0240]

The Trusts Act empowers a trustee to:

- sell the trust property or any part thereof (s. 32(1)(a));
- exchange the trust property for other property (s. 32(1)(b));
- lease the trust property (but not for a term exceeding that stated in s. 32(1)(e));
- give an option of renewal of a lease, but only if the aggregate terms of the original and renewed leases do not exceed the maximum term allowed (s. 32(3)(a));
- mortgage trust property, but only to raise money for the repair, upkeep, maintenance or renovation of same or for the improvement or development of the property (ss. 33(1)(a) and (b) and see the limitation in s. 33(1)(b));
- agree to any amendment of such a mortgage (s. 33(1)(i));
- take a first mortgage back on selling trust property for the balance of purchase money not exceeding two thirds of the purchase price (s. 36);
- 1,2 subdivide land (s. 33(1)(e));
- appropriate any part of the property towards satisfaction of any legacy payable (s. 33(1)(l));
- surrender onerous leases and, in certain circumstances, surrender onerous land to the Crown (s. 38); and
- ¹grant easements (s. 33(1)(h)).

The general powers given by ss. 32 and 33 are the minimum and apply even if lesser powers are expressed in the instrument or document creating the trust, having regard to the following exceptions:

- (a) If all the beneficiaries, not under a disability, direct the trustee in writing not to exercise a specified power, his/her authority to do so is revoked (s. 31(2) of the *Trusts Act* 1973).
- (b) Larger or additional powers can be conferred by a settlor (ss. 4(2) and (3) of the *Trusts Act* 1973).
- (c) A statutory trustee must obtain the consent of the court before exercising any of the powers given to a trustee under s. 32 of the *Trusts Act* 1973, except those conferred by s. 32(1)(d), which relate to the letting of trust property (s. 31(3) of the *Trusts Act* 1973).

Dealings that May Not Come Within the Scope of Trustees' Powers under the *Trusts Act* 1973 [51-0245]

The Registrar of Titles takes a non-intrusive approach to trusts. It is considered it is the responsibility of the trustee and their legal representative to decide that a dealing which may not

come within the scope of the trustee's powers under the Trusts Act is authorised and inform the Registrar of Titles accordingly.

Where a dealing relies on the trustee's powers in the deed of trust document or some other authority rather than authority under the Trusts Act, the dealing must be accompanied by either:

- the consent of the beneficiaries; or
- an authorising court order, or
- a letter from the trustee or on the trustee's lawyer's letterhead stating that there is sufficient authority for the transaction.

The following are some examples of transactions that would not be considered to come within the scope of the trustee's powers under the Trusts Act:

- a trustee transferring trust property to themselves in a personal capacity
- a trustee transferring trust property to a person in their personal capacity, where the consideration is a gift or a nominal amount (e.g. \$1)
- a trustee purchasing property held by themselves in a personal capacity
- a request pursuant to a deed of retirement, to remove one of two trustees who are registered proprietors of trust property
- a trustee transferring trust property to themselves as a trustee for another trust
- a trustee granting a lease of trust property for a period of more than 21 years
- a trustee granting a lease of trust property to themselves in a personal capacity
- a trustee being granted a lease by themselves in a personal capacity
- a trustee entering into a mortgage as either mortgagor or mortgagee with themselves in a personal capacity.

The above requirement is applicable to a transaction where the trust document is deposited (or referenced in a prior registered dealing) or where a Trust Details Form is deposited.

Purchase of Land [51-0250]

Section 21 of the *Trusts Act 1973* authorises a trustee to invest trust funds in the purchase of land. The purchase would be by way of a Form 1 – Transfer to Trustees with the will, instrument or document of trust or a Schedule of Trusts.

Sale of Land [51-0260]

Any transfer by a trustee under ss. 31 and 32 of the *Trusts Act 1973* does **not** need to include, in the operative clause, a statement that it is being made pursuant to these sections. It is accepted that the power is not restricted except as provided in the following paragraphs.

²The consent of a life tenant is required to a sale by a trustee, even where the land was 'settled land' before 1 July 1973.

Since the *Succession Act 1981*, which repealed the *Intestacy Act 1877*, any administrator can sell land without the consent of the beneficiaries. A personal representative under letters of

administration is deemed to be a trustee by the *Succession Act 1981* and can exercise all the powers of a trustee under the *Trusts Act 1973*.

A trustee **cannot** sell trust land to themselves, except in the following circumstances:

- where the trustee is so authorised by the instrument or document of trust; or
- where the trustee is so authorised by the consent of the court, or
- 3 where there is legislative authority to do so; or
- 4 where all beneficiaries, being *sui juris*, provide the following:
 - a consent to the transfer on a Form 18 General Consent; and
 - a declaration that sets out:
 - o their age; and
 - o that they are not under a legal disability; and
 - o that they have received or declined independent legal advice.

The Court has the power to appoint a trustee for the purpose of selling property pursuant to s. 38 of the *Property Law Act 1974*.

Lease of Land [51-0270]

Unless a greater term is authorised by the trust instrument or document, any lease granted by a trustee must not exceed 21 years (s. 32(1)(e)) of the *Trusts Act 1973*).

²Unless authorised by the trust instrument or document, any lease containing an option to renew must not have an aggregate duration that exceeds the maximum term mentioned above (s. 32(3)(a) of the Trusts Act). Similarly, any amendment that extends the term must not result in an aggregate that exceeds the maximum allowed.

Mortgage of Land

As Mortgagor [51-0280]

See Part 2 – Mortgage (National Mortgage Form) esp. [2-0050].

As Mortgagee [51-0290]

See Part 2 – Mortgage (National Mortgage Form) esp. [2-0100].

Appropriation [51-0300]

An appropriation made under s. 33(1)(1) of the *Trusts Act 1973* must be accompanied by a statutory declaration from the trustee stating:

- an appropriation has occurred in the course of administering the estate; and
- the provisions of s. 33(1)(1) of the *Trusts Act 1973* have been complied with (i.e. all persons interested in the appropriation have been notified); and
- a search of court records reveals no application has been made to the court to vary the appropriation.

An appropriation which is the subject of the service of notices is not effectual until the expiry of one month after service or such extended time as is allowed by the court.

Death of Mortgagee Trustee

[51-0310]

The correct procedure to be followed on the death of a mortgagee who holds as sole trustee as disclosed by the mortgage document is set out in [51-2080].

Surrender of Onerous Lease or Land

[51-0320]

Any surrender of an onerous lease or onerous land must include a statement that it is being done in accordance with s. 38 of the *Trusts Act 1973*.

Schedule of Trusts in a Form 20 - Trust Details Form

[51-0330]

It should be noted that the Form 20 – Trust Details Form containing the Schedule of Trusts in Item 2 is not an 'instrument or document'. The registrable 'instrument or document' is the Form 1 – Transfer to Trustees.

In the case of land to be held under a Form 1 – Transfer to Trustees for any unincorporated body or club, if the Schedule of Trusts in Item 2 of the Form 20 – Trust Details Form sets out the powers given to the trustee without reference to the rules of the club, there is no necessity to lodge a certified copy of such rules. However, if the Schedule of Trusts in Item 2 of the Form 20 – Trust Details Form simply states that the trustee is to hold in accordance with the rules of the club, then a certified copy of the rules should be produced.

Public Trustee under s. 53A of *Public Curator Act 1915*

[51-0340]

Both s. 53A and s. 53B of the Public Curator Act have been repealed. However, if any are encountered in the register, the matters set out below will apply.

When the Public Trustee of Queensland is registered as 'Trustee under s. 53A of the *Public Curator Act 1915*', the Public Trustee is administering the estate in one of the following circumstances:

- (a) the land is devised to a person but the just debts, funeral and testamentary expenses could not be satisfied without recourse to the land; or
- (b) the land is devised to a minor, an alien or a person whose whereabouts are unknown or it is not known whether he/she is alive or dead; or
- (c) having devised the land, the testator then sold it and the purchase price is unpaid.

The Public Trustee may claim transmission as trustee under s. 53A on a certificate under s. 53B. He/she has power to sell, mortgage or lease the land to discharge any debts or liabilities charged upon the testator's estate. He/she can also invoke any of the powers of a trustee under the *Trusts Act 1973*.

Trustee Company [51-0350]

By the *Trustee Companies Act 1968* those companies listed in schedule 8AA of the Corporations Regulations 2001 have been given some of the powers previously reserved solely to the Public Trustee of Queensland, in addition to the powers already exercised by them under their respective Acts.

Individuals may join with a trustee company to apply for a grant of representation or may authorise a trustee company to apply for letters of administration with the will annexed (s. 6 of the *Trustee Companies Act* 1968).

Similarly, in intestate estates, an individual entitled to a grant of representation may join with a trustee company to apply for representation, or may authorise the trustee company to apply for representation in its own name (s. 7 of the *Trustee Companies Act 1968*).

In any estate where the gross value does not exceed \$100,000 and no person has applied for administration in Queensland, the trustee company may file in the court an election to administer the estate. The trustee company is then deemed to be the executor of the will or administrator of the estate (s. 12 of the *Trustee Companies Act 1968*).

Where an administrator dies leaving part of the estate unadministered and the value does not exceed \$100,000, a trustee company may file an election to administer the property left unadministered, in lieu of applying for letters of administration *de bonis non*. It is then deemed the administrator of the estate left unadministered (s. 13 of the *Trustee Companies Act 1968*).

Section 20 of the *Trustee Companies Act 1968* permits any executor or administrator with the consent of the court to appoint a trustee company as executor or administrator in his/her place.

Legacies in favour of minors may be paid to a trustee company (s. 26 of the *Trustee Companies Act 1968*). Where land is devised to a person and the debts, liabilities, funeral or administration expenses of the testator cannot be satisfied without recourse to the land or where the land is devised to a minor, the trustee company administering the estate is entitled to have transmission entered up to it as 'trustee', and has power to mortgage the land, sell the land at public auction or for the best price obtainable thereafter, or lease the land (s. 30 of the *Trustee Companies Act 1968*). Whenever a trustee company is administering an estate, production of a certificate of appointment is all that is required as evidence of its authority (s. 39 of the *Trustee Companies Act 1968*).

A trustee company, by s. 28 of the *Trustee Companies Act 1968*, has power to sell trust land at public auction, by private contract if not sold after being offered at public auction or with the beneficiaries' consents in writing. It can also purchase land, subdivide land for the purpose of sale, exchange trust property and make appropriations.

In general, the powers in the *Trustee Companies Act 1968* approximate those in the *Public Trustee Act 1978*, and the *Trusts Act 1973* fills in any gaps.

[51-0360] deleted

Associations Incorporation Act 1981

[51-0370]

The Associations Incorporation Act 1981 permits the incorporation of certain associations, provided the requirements of the Act are satisfied. The Act defines an association as an association, society, or body that is formed or carried on for a lawful purpose. It excludes:

- an association with fewer than seven individual members;
- a corporation;
- a partnership within the meaning of the *Partnership Act 1891*;
- an industrial organisation within the meaning of the *Industrial Relations Act 1990*;
- a parents and citizens association formed under the *Education (General Provisions) Act* 1989;

- an association formed or carried on for the purpose of providing financial gain for its members;
- an association which is provided for in a special Act that:
 - incorporates:
 - (a) the association's governing body; or
 - (b) the trustees holding property for the association; or
 - provides that the association may sue or be sued, or hold property, in the name of the association or an officer of the association; or
 - otherwise specially regulates the affairs of the association;
- an association, the main purpose of which is the holding of property:
 - in which the members have a disposable interest; or
 - that the members have a right to divide between all or some of them; or
 - for use by some or all of its members or among persons claiming through, or nominated by, some or all of its members; or
 - for distribution of that property, or of the income from the property, among some or all of its members or among persons claiming through, or nominated by, some or all of its members; and
- an association which has an object of raising a fund by subscription of its members to make loans to them.

Once an application for incorporation has been granted, a certificate of incorporation is issued by the Office of Fair Trading and the association thereupon becomes a body corporate having the name shown. The association is then able to hold property in its own name. This certificate of incorporation must be deposited with any instrument or document that will record the incorporated association as a registered owner or the holder of an interest. For information about options for the deposit of supporting documentation see [60-1030].

Where an incorporated association has transitioned to a company registered under the *Corporations Act 2001*, a Form 14 – General Request to Record Change of Name must be deposited. (See [14-2035] for further information).

Legislation

[51-1000]

Application of the Land Title Act 1994 to the Water Act 2000

Under the provisions of the Water Act, the Land Title Act applies to the registration of an interest or dealings for a water allocation on the water allocations register subject to some exceptions.

A relevant interest or dealing may be registered in a way mentioned in the Land Title Act and the Registrar of Water Allocations may exercise a power or perform an obligation of the Registrar of Titles under the Land Title Act:

- (a) as if a reference to the Registrar of Titles were a reference to the Registrar of Water Allocations and
- (b) as if a reference to the freehold land register were a reference to the water allocations register; and
- (c) as if a reference to freehold land or land were a reference to a water allocation; and
- (d) as if a reference to a lot were a reference to a water allocation; and
- (e) with any other necessary changes.

^{2,3}Application of the Land Title Act 1994 to the Water Act 2000

<u>Under the provisions of the Water Act, an interest or dealing may be registered in a way mentioned in the Land Title Act, subject to some exceptions.</u>

A relevant interest or dealing may be registered in a way mentioned in the Land Title Act:

- (a) as if a reference to the freehold land register is a reference to the water allocations register; and
- (b) as if a reference to freehold land or land is a reference to a water allocation; and
- (c) as if a reference to a lot is a reference to a water allocation; and
- (d) with any other necessary changes.

Reference to the registrar of titles in the *Land Title Act 1994* and *Land Act 1994* and reference to the registrar of water allocations in the *Water Act 2000*

Refer to [0-8100] and [0-8200] and [0-8300].

Practice

Introduction [51-2000]

Generally, a trust arises when, by virtue of a deed, will or other instrument or document, the legal owner (the trustee) is bound to hold the property for the benefit of a beneficiary (often for a stated purpose).

Legislation Covering Trusts

Primary [51-2010]

- Trusts Act 1973
- Land Title Act 1994
- Land Act 1994
- Public Trustee Act 1978
- Trustee Companies Act 1968

- Succession Act 1981
- Partnership Act 1891

Secondary [51-2020]

- Local Government Act 2009
- Ambulance Service Act 1991
- Associations Incorporation Act 1981
- United Grand Lodge of Antient Free and Accepted Masons of Queensland Trustees Act 1942
- Returned & Services League of Australia (Queensland Branch) Act 1956

Disclosure of Trust

Transfer [51-2022]

It is not compulsory for a trust to be disclosed on the freehold land register however a person may only hold an interest in a State lease as trustee if a transfer of the interest to the person as trustee is registered (Section 374A of the *Land Act 1994*)

Where a trust is to be disclosed and the transferee recorded on the register in the capacity of trustee:

- (1) 'as trustee' must appear in Item 5 Transferee of the Form 1 Transfer; and
- (2) where the writing that will create the trust is the Form 1 Transfer itself an original Form 20 Trust Details Form containing the schedule of trusts must be deposited (see [1-2380]); or
- if the trust has already been created by other writing (e.g. a trust deed) either:
 - (a) an original Form 20 Trust Details Form must be deposited; or
 - (b) all document(s) that create the trust including any variation (for example, deed of retirement and appointment, deed of removal and appointment or variation of trust etc.) must be deposited; or
 - (c) in Item 5, all dealings with which the document(s) that create the trust (including any variation) were *deposited* must be referred to (see [1-2390] for examples). Please note that it is not acceptable to refer to a Form 20 Trust Details Form previously deposited with another instrument or document. A newly completed original Form 20 Trust Details Form must be deposited with each transfer.

Where a deed of trust or Form 20 – Trust Details Form is deposited and 'as trustee' does not appear in Item 5, or where 'as trustee' appears in Item 5 but the deed of trust or a Form 20 – Trust Details Form has not been deposited, the dealing will be requisitioned for clarification and amendment.

Where a registered owner is recorded on title in his/her own right but in reality holds the land as an undisclosed trustee and he/she wishes to disclose the trust using a Form 1 - Transfer:

- (1) Item 4 of the Form 1 Transfer must state words to the effect of 'to declare the trust pursuant to s. 109 of the *Land Title Act 1994*' and
- (2) 'as trustee' must appear in Item 5 Transferee of the Form 1 Transfer; and
- (3) either:
 - (a) an original Form 20 Trust Details Form must be deposited; or
 - (b) all document(s) that create the trust including any variation (for example, deed of retirement and appointment, deed of removal and appointment or variation of trust etc.) must be deposited; or
 - (c) in Item 5, all dealings with which the document(s) that create the trust (including any variation) were *deposited* must be referred to (see [1-2390] for examples). Please note that it is not acceptable to refer to a Form 20 Trust Details Form previously deposited with another instrument or document. A newly completed original Form 20 Trust Details Form must be deposited with each transfer.

For further information about options for depositing a trust document see [60-1030].

Where a trust has not previously been disclosed to the Titles Registry and a lodged transfer shows Item 4 – Consideration stating 'pursuant to a deed of retirement and appointment' or 'pursuant to a deed of removal and appointment' but the words 'as trustee' do not appear in Item 5 and a deed of trust or Form 20 – Trust Details Form is not deposited—the transferee will be recorded without reference to the trust capacity.

Request to Vest in Trustee under Order Made Under the *Trusts Act 1973* or Another Act

[51-2025]

Section 90 of the *Trusts Act 1973* states the effect of a vesting order and specifies in subsection (1A) that 'such property shall vest in the persons named as trustees or otherwise as appears from the order'. Consequently, the court order is paramount when determining the capacity in which the property is to be held. The incoming registered owner must appear on title in the capacity specified in the order, e.g. 'as trustee' or 'as statutory trustee for sale'.

If the request specifies the capacity of the incoming registered owner in the same terms as the court order then it is capable of registration, subject to the usual examination procedures.

Execution by an Attorney for an Undisclosed Trustee

[51-2027]

Where an attorney executes a Titles Registry instrument or document on behalf of a party who appears (from the face of the instrument or document or accompanying instrument or document) to be an undisclosed trustee, the power of attorney must be granted by the donor in their capacity as trustee. The dealing must be accompanied by a letter from the party (donor) or their solicitor stating to the effect:

'the instrument or document is being executed by the attorney under the authority of the donor acting in the donor's capacity as trustee of the undisclosed trust'.

Transfer to Trustees [51-2030]

For the purpose of registering a trust in the registry, a trust must generally be created in writing. However, in some instances, e.g. bare trusts, deceased estates and trusts created by court order,

the writing that creates the trust will be a Form 1 – Transfer to Trustees, an original will and a Supreme Court order, respectively.

There must be a plain intention to vest the trust property in the trustee. There must also be a beneficiary and it must be certain who the beneficiary is. This is generally apparent in the trust deed, the will or the schedule of trusts for the Form 1 – Transfer to Trustees.

Instrument or Document Required to Record a Transfer to Trustees

[51-2040]

Where the writing that will create the trust is the Form 1 – Transfer itself an original Form 20 – Trust Details Form containing the schedule of trusts in Item 2 must be deposited (see [1-2380]). The Form 20 – Trust Details Form containing the schedule of trusts is separate from the transfer instrument or document and does not form part of the Register.

Where the trust is already in existence then either:

- (a) an original Form 20 Trust Details Form must be deposited; or
- (b) all document(s) that create the trust including any variation (for example, deed of retirement and appointment, deed of removal and appointment or variation of trust etc.) must be deposited; or
- (c) in Item 5, all dealings with which the document(s) that create the trust (including any variation) were *deposited* must be referred to (see [1-2390] for examples). Please note that it is not acceptable to refer to a Form 20 Trust Details Form previously deposited with another instrument or document. A newly completed original Form 20 Trust Details Form must be deposited with each transfer.

These deposited documents are separate from the Form 1 – Transfer and do not form part of the Register.

Deposit of Trust Document

[51-2043]

Some trust documents that are deposited with a Form 1 – Transfer require a duty notation as detailed in the table below which has been prepared in conjunction with the Office of State Revenue.

For further information about the options for the documentation to be deposited with a Form 1 – Transfer to a trustee see [1-2390] and for the options for depositing a trust document see [60-1030].

Titles registry requirements for duty endorsement on deposited trust documents

Description of trust document etc.	Titles registry requirements
Trust documents evidencing the creation of a trust or superannuation fund that commenced before 1 March 2002 (i.e. subject to the repealed <i>Stamp Act 1894</i>)	A lodged dealing will be registered only if trust document has a duty endorsement
Trust document (including a superannuation fund deed and a constitution of a responsible entity for a managed investment scheme registered with the Australian Securities & Investment Commission)	*A lodged dealing will be registered whether or not trust document/deed/constitution has a duty endorsement

Description of trust document etc.	Titles registry requirements
evidencing the creation of a trust that commenced on or after 1 March 2002	
An associated document (e.g. deed of variation) varying the terms of a trust document (including a superannuation fund deed and a constitution of a responsible entity)	*A lodged dealing will be registered whether or not associated document has a duty endorsement. Note: Date of variation does not affect duty endorsement requirements
Deed of removal/retirement and appointment of trustee(s)	A lodged dealing will be registered only if deed has a duty endorsement

^{*}Visit the Office of State Revenue website for further information that can help you determine whether the document requires an endorsement.

If the original trust document has been lost or destroyed and a photocopy of sufficient quality to allow imaging is available, it may be sufficient to satisfy the responsibilities of the Registrar. The photocopy should be submitted with a statutory declaration by the person who had care and custody of the trust document detailing the circumstances of the loss of the original and any stamped duplicates, the searches undertaken to locate them and states that there have been no amendments or variations for consideration.

Minor differences between the name of the trustee shown in the trust deed and the name of the trustee shown in the lodged instrument or document (e.g. spelling) will be accepted provided the instrument or document is accompanied by a statutory declaration identifying the trustee as being one and the same person. Larger differences (e.g. a changed surname or missing or additional middle names) will require a statutory declaration identifying the trustee as being one and the same person with evidence of the correct name (e.g. a copy of a birth certificate).

Vesting in Trustees [51-2046]

A person may be registered as trustee of an interest in a lot by way of a Form 14 – Request to Vest that gives effect to an order made under the *Trusts Act 1973* or another Act.

Instrument or Document Required to Record Vesting in Trustees

[51-2049]

A Request to Vest must be in a Form 14. The vesting order made under the *Trusts Act 1973* and either an original Form 20 – Trust Details Form (see [51-4100) or all documents that state the details of the trust upon which the interest is vested must be deposited. For further information about options for depositing supporting documentation see [60-1030].

^{1, 3}A request to vest an interest in a person as trustee of a State tenure may only be registered if the person is eligible to hold the land in trust under the *Land Act 1994*.

See Part 14, esp. [14-2335].

Recording of New Trustees

[51-2050]

Section 12 of the *Trusts Act 1973* deals with the appointment of a new trustee in circumstances where a trustee (whether original, substituted, appointed by the court or otherwise):

(a) is dead; or

- (b) remains out of the State for more than one year without having properly delegated the execution of the trust; or
- (c) seeks to be discharged from all or any of the trusts or powers reposed in or conferred on him/her; or
- (d) refuses to act therein; or
- (e) is unfit to act therein; or
- (f) is incapable of acting therein; or
- (g) is a minor; or
- (h) being a corporation, has ceased to carry on business, is under official management, is in liquidation or has been dissolved.

That is, in circumstances where a trust over the property concerned (whether registered or not) is already in existence.

Instrument or Document Required To Record New Trustee

[51-2060]

When a new trustee is appointed because a trustee:

- is dead (whether or not the sole surviving trustee); or
- remains out of the State; or
- seeks to be discharged; or
- is unfit or incapable of acting; or
- is a company that:
 - has ceased to carry on business;
 - is in liquidation:
 - under official management; or
 - is dissolved, and
- the trust instrument or document nominates a person for the purpose of appointing a new trustee:

the instrument or document applicable is a Form 1 – Transfer, together with the deposit of relevant evidence. See Part 1, esp. [1-2400] to [1-2430].

In instances where two or more trustees retire and are replaced by a sole trustee (not a Trustee Corporation as defined in s. 5 of the *Trusts Act 1973*), then the authority for a sole trustee must be contained within the trust instrument (s. 12(2)(c) of the Trusts Act).

It is considered that it is the responsibility of the trustee and their legal representative to decide that a deed of trust authorises a sole trustee. The instrument or document must therefore be accompanied by a letter from the trustee or on the trustee's lawyer letterhead stating that there is sufficient authority for a sole trustee unless a Form 20 – Trust Details Form is deposited with the instrument or document. Where a Form 20 – Trust Details Form is deposited with the

instrument or document there is no requirement to deposit a letter regarding the authority for a sole trustee.

In the circumstances listed above, the person nominated for the purpose of appointing new trustees by the instrument or document (if any) creating the trust, or if there is no such person or no such person able and willing to act, then the surviving or continuing trustee or trustees for the time being, or the personal representative of the last surviving or continuing trustee, may by writing appoint a person or persons (whether or not being the person or persons exercising the power) to be a trustee or trustees in the place of the trustee first mentioned (s. 12(1) of the Trusts Act).

If the death of the last surviving trustee was before 1 July 1973, s. 12 of the *Trustees and Executors Act 1897* applies, and the renunciation of the Public Trustee under that Act should be obtained.

Removal of Trustee without a New Appointment

[51-2065]

If it is only intended to record the removal of a trustee (without the replacement of that trustee by another trustee) in any of the circumstances detailed above in [51-2060], the instrument or document applicable is:

- to record the death of the trustee (if not the last surviving trustee), a Form 4 Request to Record Death, which may include the recording of the deaths of several trustees if applicable; or
- in all other instances which do not involve a sole trustee, a Form 14 General Request.

Retirement of Trustee without a New Appointment

[51-2070]

Section 14 of the *Trusts Act 1973* allows a trustee to retire without the necessity to replace himself/herself if there remains at least two individuals or a trustee corporation to act as trustee/s.

Unless the deed of trust specifically authorises a sole trustee (not a Trustee Corporation as defined in s. 5 of the Trusts Act) to remain or a single trustee was originally appointed, then at least two trustees must administer the trust.

It is considered that it is the responsibility of the trustee and their legal representative to decide that a deed of trust authorises a sole trustee. The instrument or document must therefore be accompanied by a letter from the trustee or on the trustee's lawyer letterhead stating that there is sufficient authority for a sole trustee unless a Form 20 – Trust Details Form is deposited with the instrument or document. Where a Form 20 – Trust Details Form is deposited with the instrument or document there is no requirement to deposit a letter regarding the authority for a sole trustee.

The instrument or document required is a Form 14 – General Request to record retirement of trustee.

Death of Sole Surviving Trustee

[51-2080]

Upon the death of a sole surviving trustee, whether or not the trust is recorded in the Register, the trust property automatically vests in the Public Trustee of Queensland (s. 16(2) of the *Trusts Act 1973*).

The personal representative of the last surviving trustee can request that he/she be recorded as trustee upon deposit of evidence that he/she has notified the Public Trustee in writing in

accordance with s. 16(2)(b) of the Trusts Act. The land then vests in him/her as trustee upon the trusts recited (s. 15 of the Trusts Act).

The documentation required is a Form 1 – Transfer, together with supporting evidence (see Part 1, esp. [1-2400] to [1-2430]).

However, where the property has vested in the Public Trustee of Queensland under s. 16(2) of the Trusts Act and there is no one willing or able to appoint a new trustee, the Public Trustee may request to be recorded as trustee in the Titles Registry. In this instance a Form 1 – Transfer to vest is required to be registered. Evidence of death of the trustee must be deposited.

Lodgement fees are applicable and a duty notation is required.

Second Trustee Nominated to Take After Death of First

[51-2090]

A testator may appoint a trustee of his/her will, and specify that on the death of that trustee another person will assume the office of trustee. If the Form 5 or 5A – Transmission by Death to the first trustee is recorded in the Register and the first trustee dies, a Form 14 – General Request requesting registration of the second trustee should be lodged. Evidence of the death of the first trustee should be annexed to a declaration identifying the applicant with the second trustee named under the will deposited with the Form 5 or 5A – Transmission by Death.

There is no divesting from the Public Trustee required in this case as the deceased trustee was not the last sole surviving trustee.

[51-2100] deleted

[51-2110] deleted

Dealing by Trustee

[51-2115]

Dual Capacity

A person who holds an interest in a lot in his/her own right and who is also a trustee of an interest in another lot cannot transfer or otherwise deal with both interests in one form. Dealings must be by way of a separate form for each estate.

However, one Form 1 – Transfer is acceptable where a person in their own right purchases a share in a lot and also purchases another share as trustee, in the same lot.

[51-2120] deleted

As Mortgagor [51-2130]

See Part 2 – Mortgage (National Mortgage Form), esp. [2-0050].

As Mortgagee [51-2140]

See Part 2 – Mortgage (National Mortgage Form), esp. [2-0100].

Trustee Registered Under a Transmission by Death

¹Where Death Occurred Before 1 January 1982

[51-2150]

Previously, where the death occurred before 1 January 1982 (the date of promulgation of the *Succession Act 1981*), trustees were registered under 'old style transmissions' with certain limitations after the designation 'trustee'. For example, as 'devisee in trust', 'devisee in trust

with power of sale', 'trustee', 'trustee by implication' or 'trustee for the purpose of carrying out the terms of a contract of sale'.

In addition, the Public Curator (as he then was) was registered as 'trustee under s. 53A of the *Public Curator Act 1915*'. Since the *Public Trustee Act 1978* repealed this section, no further cases of this kind will occur unless they were executed during the currency of the former Act and have not yet been lodged.

Occasionally a will may neglect to appoint an executor as trustee or, if there is an appointment as trustee, it may neglect to direct the legal estate to the trustee, and yet the will then proceeds to give powers and set out duties to be performed by a trustee. In such cases, the trustee would have been registered as 'trustee by implication'. An entry on the Register of 'trustee by implication' must be examined in conjunction with the will.

In the case of an 'old style transmission', where the trustee is registered as 'trustee for the purpose of carrying out the terms of a contract of sale', the trustee can only execute a Form 1 – Transfer to the purchaser named in the contract. If the contract is rescinded, a new transmission in favour of the person entitled under the will should be lodged with evidence of the rescission of the contract of sale.

Where Death Occurred on or After 1 January 1982

[51-2160]

In deaths occurring on or after 1 January 1982, the 'old style' limitations on the designation 'trustee' are no longer used and the trustee is now recorded by the Form 5 or 5A – Transmission by Death as 'personal representative'.

[51-2170] to [51-2190] deleted

¹Trust on Deed of Grant

[51-2200]

When a deed of grant issues to grantees as trustees, a declaration of trust is received with the deed of grant. This is given a Dealing number after the deed of grant issues and the trustee is recorded in the Register. No fees apply. Any changes in the composition of the named trustees should be by a Form 1 – Transfer recording new trustees, accompanied by a copy of the Order in Council authorising the change.

When a deed of grant issues to trustees generally, and not individually, for public purposes and no other purpose whatsoever under s. 35 of the *Land Act 1994*, no declaration of trust is required to be lodged. An endorsement is entered in the Register, e.g. 'held upon trust, [etc]'. The Minister's written approval authorising an action must be deposited with the dealing for any dealings with the land.

Incorporation of Association

[51-2210]

The various circumstances leading to registration of an incorporated association in the registry and the necessary documentation in relation thereto are set out below.

Change of Name of Incorporated Association

[51-2220]

A Form 14 – Request to Change Name must be made by the secretary of the association and lodged with a certified copy of the certificate of registration of change of name.

Amalgamation of Two or More Incorporated Associations

[51-2230]

A Form 14 – Request to Vest in the name of the new association consequent upon amalgamation, signed by the secretary, must be made. A certified copy of the certificate of the

amalgamated association is required. The Request is exempt from transfer duty, however lodgement fees are payable.

Incorporation of a Body Presently Holding Letters Patent under the *Religious Educational and Charitable Institutions Act 1861*[51-2240]

A Form 14 – Request to Vest must be made by the secretary of the association. A certified copy of the certificate of incorporation is required as evidence. The Request is exempt from transfer duty, however lodgement fees are payable.

Cancellation and Vesting of Property

[51-2250]

Provision is also made for the cancellation of the incorporation of an association. On cancellation, the property of the association vests in the Public Trustee of Queensland on the trusts and for the purposes it was held prior to the vesting. The appropriate instrument or document would be a Form 14 – Request to Vest with a copy of the Order in Council vesting the property in the Public Trustee.

The Governor in Council may, by Order in Council, vary the trusts or purposes and/or vest the property of the association, or part thereof, in persons or other incorporated associations. A Form 14 – Request to Vest and a copy of the Order in Council is appropriate.

^{1,2}**Note**: Forms under the *Associations Incorporation Act 1981* cannot be used to incorporate a trustee who holds a deed of grant in trust for a specific purpose. An Order in Council is required.

Property Held on Trust for Incorporated Association Prior to Incorporation

[51-2260]

The Associations Incorporation Amendment Act 1995 was proclaimed to commence on 8 September 1995. Amongst the provisions proclaimed, the Act repealed Forms 7 and 8 (previously Forms 5A and 5B of the Associations Incorporations Act 1981). Those forms and a certified copy of the certificate of incorporation were previously required to record interests already held on trust for an association in the name of the association once it became incorporated.

To satisfy the requirements of the Registrar in maintaining the register as referred to in s. 24(4) of the Associations Incorporation Act, a Form 14 – General Request for recording is required to be lodged. An example of a completed request for a fictitious association is provided under the heading 'Forms'.

The Request attracts normal lodgement fees and is exempt from transfer duty. Evidence of the incorporation must be deposited with the request. Acceptable evidence is either a certified copy of the certificate of incorporation issued by the Office of Fair Trading or the original certificate of incorporation and a photocopy (which will be compared with the original and noted by the Receiving Officer as being a true copy, the noted copy being retained and the original being returned to the lodger).

Forms

General Guide to Completion of Forms

[51-4000]

For general requirements for completion of forms see part 59 – Forms.

Duty Imprint

Form 14 Version 4 Page 1 of 1

Land Title Act 1994, Land Act 1994 and Water Act 2000

Dealing Number



OFFICE USE ONLY

Privacy Statement

Collection of information from this form is authorised by legislation and is used to maintain publicly searchable records. For more information see the Department's website.

1. Nature of request

RECORDING UNDER THE ASSOCIATIONS INCORPORATION ACT 1981

Lodger (Name, address, E-mail & phone number) **Lodger Code**

JOHN WATERHEAD 24 FLATHEAD STREET SURFHAVEN QLD 4999 (07) 3456 2354

2. Lot on Plan Description

LOT 999 ON RP901999

Title Reference

50087766

3. Transferor

WILIAM SNADMAN and NORMAN BEACHCOMBER AS TRUSTEES OF THE COASTAL GOLF CLUB UNDER NOMINATION OF TRUSTEES 610655433

4. Interest

FEE SIMPLE

5. Applicant

COASTAL GOLF CLUB INCORPORATED
ADDRESS FOR SERVICE OF NOTICES TO APPLICANT: 22 REAL STREET, ASHGROVE QLD 4060

6. Request

I hereby request that: the Registrar of Titles record the interest of the above registered proprietor in the name of the applicant in accordance with s. 24 of the *Associations Incorporation Act 1981* and certify that the applicant is incorporated as evidenced by the certificate of incorporation deposited.

7. Execution by applicant

J D Surfboard

JOHN DAVID SURFBOARD Secretary, Coastal Golf Club Incorporated

31/10/2007 Execution Date

Applicant's or Solicitor's Signature

Note: A Solicitor is required to print full name if signing on behalf of the Applicant

Guide to Completion of Form 14

Item 1 [51-4010]

Insert the name of the Request, i.e. a recording under the Associations Incorporation Act 1981.

Item 2 [51-4020]

1, 2 Freehold Description

The description of the relevant lot/s should always read 'Lot [no.] on [plan reference]'. Plan references must contain the appropriate prefix (e.g. 'SP' for a survey plan, 'RP' for a registered plan, 'BUP' for a building units plan, 'GTP' for a group titles plan or the relevant letters for Crown plans). The area of the lot/s is not shown.

e.g. Lot on Plan Description

Title reference

Lot 27 on RP 204939

11223078

^{2, 3}Water Allocation Description

A water allocation should be identified as 'Water Allocation', 'Allocation' or 'WA'. All plans referring to water allocations are administrative plans. Administrative plan is abbreviated to AP as the prefix of the plan identifier.

e.g. Lot on Plan Description

Title reference

WA 27 on AP 7900

46012345

1, 3State Tenure Description

The description of the relevant State tenure should always read 'Lot [no.] on [plan reference]'. Plan references must contain the appropriate prefix (e.g. 'CP' for a crown plan).

e.g. Lot on Plan Description

Title reference

Lot 27 on CP LIV1234

40567123

Item 3 [51-4030]

The registered proprietor, holder of a water allocation or State tenure should be as shown on the current title or lease.

Item 4

[51-4040]

Insert the relevant interest, e.g. 'fee simple'.

Item 5

[51-4050]

The applicant is the incorporated association.

Item 6

[51-4060]

The Request should be substantially as shown in the example.

Item 7

[51-4070]

Execution of the Form must be by the secretary of the association (s. 24 of the *Associations Incorporation Act 1981*).

The Request is exempt from transfer duty, but normal lodgement fees apply.

QUEENSLAND TITLES REGISTRY
Land Title Act 1994, Land Act 1994
and Water Act 2000
_

1.	Authority for the Trust [] Trust Document(s) creating the Trust (e.g. Trust Deed and any amending Deed(s) or Will) [X] Schedule of Trusts (complete Item 2)
2.	Schedule of Trusts Details (only complete if "Schedule of Trusts" is selected in Item 1) It is declared that the land in Item 2 of the Form 1 – Transfer is to be held by Queensland City Council upon trust for public use and ancillary uses.
3.	Name of Trust N/A
4.	Date of Creation of Trust (leave blank if "Schedule of Trusts" is selected in Item 1) / /
5.	Beneficiaries (or if applicable – the charitable purpose of a charitable trust) N/A
6.	Trustees

7. Declaration

N/A

The Trustee states that:

- 1. the information contained in this Form 20 Trust Details Form is true and correct; and
- 2. where applicable any change in Trustee(s) is authorised by the Trust Document, the *Trusts Act 1973* or another authorising law; and
- 3. any applicable duty under the *Duties Act 2001* has been accounted for.

Where a Solicitor signs on behalf of a Trustee the Solicitor makes the above statements either from their own personal knowledge or from information supplied by the Trustee.

Signer Role	Delegated officer of Queensland City Council
Signer's Full Name	ANDREW PETER SERVANT
Signature	A Servant
Date	01 / 02 / 2018

QUEENSLAND TITLES REGISTRY Land Title Act 1994, Land Act 1994 and Water Act 2000

Title Reference [50087766]

1.	Authority for the Trust
	[] Trust Document(s) creating the Trust (e.g. Trust Deed and any amending Deed(s) or Will)
	[X] Schedule of Trusts (complete Item 2)
2.	Schedule of Trusts Details (only complete if "Schedule of Trusts" is selected in Item 1)
	William Snadman as trustee for Peter Snadman who is a minor (date of birth 20/08/2014) and Jennifer Snadman who is a minor (date of birth 8/05/2016) until they reach the age of 21.
3.	Name of Trust
	N/A
4.	Date of Creation of Trust (leave blank if "Schedule of Trusts" is selected in Item 1) / /
5.	Beneficiaries (or if applicable – the charitable purpose of a charitable trust) N/A
6.	Trustees

7. Declaration

N/A

The Trustee states that:

- 1. the information contained in this Form 20 Trust Details Form is true and correct; and
- 2. where applicable any change in Trustee(s) is authorised by the Trust Document, the *Trusts Act 1973* or another authorising law; and
- 3. any applicable duty under the Duties Act 2001 has been accounted for.

Where a Solicitor signs on behalf of a Trustee the Solicitor makes the above statements either from their own personal knowledge or from information supplied by the Trustee.

Signer Role	Trustee
Signer's Full Name	WILLIAM SNADMAN
Signature	W Snadman
Date	01 / 02 / 2018

TRUST DETAILS FORM

FORM 20 Version 2

Page 2 of 2

Title Reference [50087766 1
-------------------	-------------------

1. Authority f	for the Trust
----------------	---------------

[X] Trust Document(s) creating the Trust (e.g. Trust Deed and any amending Deed(s) or Will)

[] Schedule of Trusts (complete Item 2)

2. Schedule of Trusts Details (only complete if "Schedule of Trusts" is selected in Item 1)

3. Name of Trust

THE JONES FAMILY DISCRETIONARY TRUST

4. Date of Creation of Trust (leave blank if "Schedule of Trusts" is selected in Item 1)

20 / 12 / 2017

5. Beneficiaries (or if applicable – the charitable purpose of a charitable trust)

Defined in clause 4 of the Deed of Trust dated 20 December 2017.

6. Trustees

PETER JAMES JONES MARY SUE JONES

7. Declaration

The Trustee states that:

- 1. the information contained in this Form 20 Trust Details Form is true and correct; and
- 2. where applicable any change in Trustee(s) is authorised by the Trust Document, the *Trusts Act 1973* or another authorising law; and
- 3. any applicable duty under the Duties Act 2001 has been accounted for.

Where a Solicitor signs on behalf of a Trustee the Solicitor makes the above statements either from their own personal knowledge or from information supplied by the Trustee.

Signer Role	Solicitor
Signer's Full Name	WALTER PAUL SYKES
Signature	W Sykes
Date	01 / 02 / 2018

Guide to Completion of Form 20 – Trust Details Form

[51-4100]

Title Reference [51-4110]

Insert at least one title reference from Item 2 of the Form 1 – Transfer or other instrument.

Item 1 [51-4120]

If the trust has already been created by other writing (e.g. a trust deed) – select <u>Trust Document(s) creating the Trust</u>.

If the Form 1 – Transfer is the writing that will create the trust – select <u>Schedule of Trusts</u> and detail the schedule of trusts in Item 2.

Item 2 [51-4130]

Where <u>Schedule of Trusts</u> has been selected in Item 1 – detail the schedule of trusts. Otherwise leave blank or enter 'N/A'.

The purpose or any beneficiaries must be identified and if a beneficiary is a minor, the date of birth must be shown.

Item 3 [51-4140]

If the trust has a name – insert the name of the trust. Otherwise insert 'N/A'.

Item 4 [51-4150]

Where $\underline{\text{Trust Document(s) creating the Trust}}$ has been selected in Item 1 – insert the date that the trust was created (e.g. the date of the first trust deed or the date of death for a testamentary trust).

Where Schedule of Trusts has been selected in Item 1 – leave this field blank.

Item 5 [51-4160]

Where <u>Trust Document(s)</u> creating the <u>Trust</u> (e.g. trust deed) has been selected in Item 1, this item must provide sufficient evidence that one of the following essential elements of a trust exists:

- for a private trust (not a charitable trust) the existence of a beneficiary (other than a sole trustee as sole beneficiary) or beneficiaries; or
- for a charitable trust a charitable purpose.

Important Note: sole trustee listed as sole beneficiary

While a trustee may be one of the beneficiaries of a trust, a **sole** trustee cannot be the **sole** beneficiary (because there is no separation of the legal and equitable interests, see [51-0210]).

Therefore, this item must not be completed with a sole trustee listed as the sole beneficiary because this does not provide sufficient evidence of a properly constituted trust.

E.g. If ABC Pty Ltd is the sole trustee for the trust in Item 6 of the Trust Details Form, ABC Pty Ltd cannot also be listed as the sole beneficiary in Item 5 of the Trust Details Form.

If the sole trustee of a trust is listed as the sole beneficiary in Item 5, a requisition will be issued.

Completion

Where <u>Trust Document(s)</u> creating the <u>Trust</u> (e.g. trust deed) has been selected in Item 1:

Туре	Completion
Private trust (not a charitable trust**)	Insert the clause/reference in the Trust Document that defines the beneficiaries.*
	Example:
	Defined in clause 4 of the Trust Deed dated 1 February 2017
Charitable trust**	Detail the charitable purpose of the trust.
	No reference can be made to a clause/reference in the Trust Document.

- * There is no requirement to specifically identify the existing beneficiaries. The Titles Registry will also accept the following (if they provide sufficient evidence of a properly constituted trust):
 - the name/s of the beneficiary or beneficiaries (**Important Note: a sole trustee** cannot be listed as the sole beneficiary or a requisition will issue); or
 - if the Trust Document describes a class or classes of beneficiaries the class or classes of beneficiaries.
- ** a charitable trust is a trust that exists to benefit a purpose as opposed to a private trust that exists for the benefit of specified beneficiaries. There are four principal divisions of charitable trust:
 - the relief of poverty;
 - advancement of education;
 - advancement of religion; and
 - purposes beneficial to the community.

Where <u>Schedule of Trusts</u> has been selected in Item 1 and the purpose or beneficiaries have been identified in Item 2 – leave this item blank or enter 'N/A'.

Item 6 [51-4170]

Where $\underline{\text{Trust Document(s)}}$ creating the $\underline{\text{Trust}}$ has been selected in Item 1 – insert the current legal names of the current Trustees. Where the form is lodged with a Form 1 – Transfer the names must match the names of the Transferees in Item 5. Where $\underline{\text{Schedule of Trusts}}$ has been selected in Item 1 – leave blank or enter 'N/A'.

Item 7 [51-4180]

The form must be signed by at least one of the current Trustees or a Solicitor on behalf of one of the current Trustees.

In relation to the duty notations applicable to certain Trust Documents refer to [51-2043].

eConveyancing

[51-5000]

Electronic Conveyancing and Electronic Conveyancing Document [51-5010]

Electronic Conveyancing (or eConveyancing) is the term used to refer to the electronic preparation, lodgement, processing and registration of instruments and other documents (Electronic Conveyancing Documents) for the purposes of the *Land Title Act 1994*, *Land Act 1994* and other titling legislation. It is an alternative to the traditional 'paper based' conveyancing system which involves the manual completion, execution and lodgement of paper forms either at a Titles Registry lodgement office, by post or through eLodgement.

An Electronic Conveyancing Document is a document under the Electronic Conveyancing National Law (Queensland) (the ECNL) that is lodged electronically through an Electronic Lodgment Network (see s. 14B of the *Land Title Act 1994* and s. 7 of the ECNL).

For more information, refer to Part 62 – eConveyancing.

The terms Electronic Conveyancing and eConveyancing are used interchangeably in this Part and throughout the Land Title Practice Manual.

Scope Restrictions

[51-5100]

Refer to the <u>Titles Registry Electronic Conveyancing web page</u> for the list of transactions currently available through eConveyancing.

Prescribed Requirements – Trust Details Form

[51-5200]

Under the Participation Rules (Queensland) a Prescribed Requirement is a published requirement of the Registrar that Subscribers to an Electronic Lodgment Network are required to comply with.

Currently there are no Prescribed Requirements for a Form 20 – Trust Details Form (electronic).

Attachments – Trust Details Form

[51-5300]

Currently there is no requirement or provision for any document or evidence to be included as an attachment to a Form 20 – Trust Details Form (electronic) lodged through eConveyancing.

However, please note the requirement for an attachment to a Form 1 (electronic)* where there are more than four trustee transferees that will be recorded as trustees of the same trust (refer to [1-5300] and [1-5320]).

* Please note that the Form 20 – Trust Details Form (electronic) is not an attachment to a Form 1 (electronic). It cannot be provided as an attachment to a Form 1 (electronic) or as a separate dealing.

The Subscriber will enter the information required for the Form 20 – Trust Details Form (electronic) in the relevant fields within the Electronic Lodgment Network Operator interface and the rendered form will be included as part of the Form 1 (electronic) dealing (see [1-5300] and page 3 of Electronic Form Example 2 in [1-5620]).

Execution and Certification

[51-5400]

The requirements for digitally signing and making certifications for an Electronic Conveyancing Document are contained in the Participation Rules (Queensland).

Electronic Form [51-5600]

Approved Electronic Form

[51-5610]

A Trust Details Form that is an Electronic Conveyancing Document (an eConveyancing Trust Details Form) must be included* with a Form 1 – Transfer (electronic) to a trustee lodged through an Electronic Lodgment Network and be in the form approved by the Registrar under the Electronic Conveyancing National Law (Queensland).

* Please note that the Form 20 – Trust Details Form (electronic) is not an attachment to a Form 1 (electronic). It cannot be provided as an attachment to a Form 1 (electronic) or as a separate dealing.

The Subscriber will enter the information required for the Form 20 – Trust Details Form (electronic) in the relevant fields within the Electronic Lodgment Network Operator interface and the rendered form will be included as part of the Form 1 (electronic) dealing (see [1-5300] and page 3 of Electronic Form Example 2 in [1-5620]).

The eConveyancing Trust Details Form must be digitally signed by or for the trustee transferee/s as required by the approved form and Participation Rules.

A representation of the electronic form approved by the Registrar under s. 7 of the Electronic Conveyancing National Law (Queensland) is shown on the following page.

TRUST DETAILS FORM	
1. Authority for the Trust	
2. Schedule of Trust Details	
3. Name of Trust	
4. Date of Creation of Trust	
5. Beneficiaries	
6. Trustees	
I certify that:	
Signed by:	
For On behalf of Dated:	

Electronic Form Example

[51-5620]

Updated: <u>31 May21 June</u> 2021 51 – 33

TRUST DETAILS FORM

1. Authority for the Trust

Trust Document

2. Schedule of Trust Details

N/A

3. Name of Trust

Big City Development Trust

4. Date of Creation of Trust

05/01/2021

5. Beneficiaries

Defined in clause 4 of the Trust Deed dated 5 January 2021

6. Trustees

BIG CITY DEVELOPER PTY LTD ACN 654 987 123

I certify that:

- 1. The Certifier has taken reasonable steps to ensure that this Registry Instrument or Document is correct and compliant with relevant legislation and any Prescribed Requirement.
- 2. The Certifier has retained the evidence supporting this Registry Instrument or Document.
- The Certifier holds a properly completed Client Authorisation for the Conveyancing Transaction including this Registry Instrument or Document.
- 4. The Certifier has taken reasonable steps to verify the identity of the transferee or his, her or its administrator or attorney.

Signed by:

Ian Maurice Law For LAWHOUSE On behalf of

BIG CITY DEVELOPER PTY LTD AS TRUSTEE

Dated: 08/01/2021

Note: a Form 20 – Trust Details Form (electronic) is included in the Form 1 (electronic) dealing when it is lodged (see Part 1 esp. [1-5000] and page 3 of Electronic Form Example 2 in [1-5620]).

Electronic Form Notes for Completion

[51-5700]

Refer to the table below for notes for the completion of a Form 20 (electronic) – Trust Details Form.

Item	Notes
Item 5	A sole trustee cannot be listed as the sole beneficiary in Item 5 because this does not provide sufficient evidence of a properly constituted trust (see [51-0210] and [51-4160]).
	Example:
	If BIG CITY DEVELOPER PTY LTD ACN 654 987 123 is listed as the sole trustee for the trust in Item 6 of the Trust Details Form, BIG CITY DEVELOPER PTY LTD ACN 654 987 123 cannot also be listed as the sole beneficiary in Item 5 of the Trust Details Form.
	For instructions on the completion of Item 5, refer to [51-4160].

[51-6000] deleted

[51-7000] deleted

Fees [51-8000]

Fees payable to the Titles Registry are subject to an annual review. See the Titles fee calculator available online or the current: [60-8000].

- ¹, ²Land Title Regulation,
- ¹,³Land Regulation; and
- * 2,3Water Regulation.

Cross References and Further Reading

[51-9000]

Part 1 – Transfer, esp. [1-2380] to [1-2430]

Part 4 – Request to Record Death

Part 5, 5A, 6 – Transmission Applications

Part 14 - General Request, esp. [14-2360] to 14-2370] and [14-2380]

Part 62 – eConveyancing

Ford & Lee, Principles of the Law of Trusts, 3rd edn, Law Book Co. Ltd (loose-leaf service)

Lee, Manual of Succession Law, 3rd edn, Law Book Co. Ltd, 1991

Cooper (editor), Trusts in Action, Blackstone Press, 1995

Notes in text [51-9050]

Note ¹ – This numbered section, paragraph or statement does not apply to water allocations.

Note ² – This numbered section, paragraph or statement does not apply to State land.

Note ³ – This numbered section, paragraph or statement does not apply to freehold land.

Part 52 - Administrative Advices

Table of Contents

General Law	[52-0000]
Administrative Advices Which May Prevent Registration of Dealings	
Notice under Miscellaneous Legislation	[52-0005]
Notice of Suspension of Attorney's Powers under the Public Guardian Act 2014	
² Caveator's Notice of Action under the Land Title Act 1994	[52-0010]
² Caveatee's Notice under s. 126(2) of the Land Title Act 1994	[52-0020]
¹ Notice of Pecuniary Penalty Order under the Criminal Proceeds Confiscation Act 2002	
¹ Notice of Restraining Order under the <i>Drugs Misuse Act 1986</i>	
Registrar of Titles Noting under the Land Title Act 1994 or Land Act 1994	
Notices under the Water Act 2000	
^{2, 3} Water Allocation Notice under the Water Act 2000	[52-0060]
^{2.3} Notice of Distribution Operations Licence	[52-0065]
Notice of Appointment of Administrator under the Guardianship and Administration Act 2000	[52-0070]
² Priority Notice, Extension of Priority Notice and Withdrawal of Priority Notice under the <i>Land Title Act 1994</i>	
¹ Notice of Road Licence under the <i>Land Act 1994</i>	
Administrative Advices Which Do Not Prevent Registration of Dealing	[02 0000]
¹ Notice of Intention to Resume under the <i>Acquisition of Land Act 1967</i>	[52-0100]
¹ Notice under the <i>River Improvement Trust Act 1940</i>	
¹ Notice under the Land Valuation Act 2010	-
¹ Notice of Owner Builder Permit under the Queensland Building and Construction	[02-0110]
Commission Act 1991	[52-0120]
¹ Notice of Carbon Farming Initiative Project under the Carbon Credits (Carbon Farming	[60 0406]
Initiative) Act 2011 (Cth) ¹Notice of Contaminated Land under the Environmental Protection Act 1994	
¹ Notice of Agreement under the <i>Nature Conservation Act 1992</i>	
¹ Notice of an Enforcement Order under the <i>Nature Conservation Act 1992</i>	
¹ Notice of Site Registered under the Queensland Heritage Act 1992	
Notice of Access Right under the Sugar Industry Act 1999	
¹ Notice of Relinquishment or Cancellation of Sugar Access Right ¹ Notice under the Wet Tropics World Heritage Protection and Management Act 1993	
¹ Notices under the Coastal Protection and Management Act 1995	[32-0170]
¹Compliance Notice	[52 0190]
¹Compensation Notice	
¹ Reconfiguration Notice	-
Notices under the Vegetation Management Act 1999	[32-0200]
¹ Vegetation Management Notice	[52-0210]
¹Declared Area and Managemen Plan Notice	
¹Restoration Notice	
Notices under the Water Act 2000	[02 02 10]
2,3 Notice of Private Water Supply Agreement	[52-0230]
^{2,3} Notice of Closed Water Activity Agreement	
1.3Remedial Action Notice under the <i>Land Act 1994</i>	
1.3Change of Capabilities Notice under the <i>Land Act 1994</i>	
¹ Notice of Voluntary Environmental Agreement under the State Development and Public	[02 0200]
Works Act 1971	[52-0270]
Notices under Miscellaneous Legislation	[52-0280]
¹ Notice of Affected Area under <i>Planning (Urban Encroachment— Milton Brewery) Act</i> 2009	
¹ Notice of Compulsory Acquisition of Native Title Rights and Interests under the Acquisition of Land Act 1967	
Notice of Disclaimer of Onerous Property of a Bankrupt under the <i>Bankruptcy Act 1966</i> (Cth)	
Notice of Intention to Exercise Power of Sale in realation to Disclaimed Property	
¹ Notice of Licence Agreement under the <i>Transport Infrastructure Act 1994</i>	
¹ Notice of Pre-Acquisition Declaration under <i>Lands Acquisition Act 1989</i> (Cth)	
¹ Notice of Dedication of Low Impact Future Act under <i>Native Title Act 1993</i> (Cth)	
¹ Notice of Recreation Area Agreement under the Recreation Areas Management Act 2006	
1 Notice of Transfer under the South Fast Ougansland Water (Postructuring) Act 2007	

i

¹Notice of Transfer under the South East Queensland Water (Restructuring) Act 2007

Notice of Native Title Determination under the Native Title Act 1993 (Cth.)	1 Notice of Native Title Determination under the Native Title Act 1002 (Cth)	[52 0200
Notice of an Affected Area under the Planning Act 2016. [52-031 Notice of an Environmental Offset Protection Area under the Environmental Offsets Act 2014. [52-031 Notice of a Conduct and Compensation Agreement under the Mineral and Energy Resources (Common Provisions) Act 2014. [52-031 Notice of an Opt-Out Agreement under the Mineral and Energy Resources (Common Provisions) Act 2014. [52-032 Notice of an Opt-Out Agreement Under the Mineral and Energy Resources (Common Provisions) Act 2014. [52-033 Notice of an Enforcement Order or Interim Enforcement Order under the Planning Act 2016. [52-032 Notice of an exemption from seeking written approval to transfer under the Land Act 1994 [52-033 Legislation. [52-100 Notice of an exemption from seeking written approval to transfer under the Land Act 1994 and reference to the registrar of water allocations in the Under Act 2000 Reference to the registrar of water allocations in the Water Act 2000 [52-200 Notice of an Administrative Advice [52-201 Notice of an Administrative Advice [52-201 Notice of an Administrative Advice [52-202 Notice of Administrative Advice [52-202 Notice of Administrative Advice [52-203 Notice of Administrative Advice [52-203 Notice of Administrative Advice [52-203 Notice of Administrative Advice [52-204 Notice of Administrative Advice [52-204 Notice of Administrative Advice [52-204 Notice of Administrative Advice [52-205 Notice of Administrative	, ,	-
Notice of an Environmental Offset Protection Area under the Environmental Offsets Act 2014. 52-031 Notice of a Conduct and Compensation Agreement under the Mineral and Energy Resources (Common Provisions) Act 2014. 52-031 Notice of an Opt-Out Agreement under the Mineral and Energy Resources (Common Provisions) Act 2014. 52-032 Notice of an Enforcement Order or Interim Enforcement Order under the Planning Act 2016. 52-032 Notice of an Enforcement Order or Interim Enforcement Order under the Planning Act 2016. 52-032 Notice of an exemption from seeking written approval to transfer under the Land Act 1994 Secondary Application of the Land Title Act 1994 to the Water Act 2000 Reference to the registrar of titles in the Land Title Act 1994 and Land Act 1994 and reference to the registrar of water allocations in the Water Act 2000 Practice Administrative Advice Types 52-200 Removal of an Administrative Advice 52-201 Removal of an Administrative Advice 52-201 Removal of an Administrative Advice 52-202 Removal of an Administrative Advice 52-202 Item 1 52-403 Item 4 52-404 Item 5 52-405 Item 6 52-405 Item 7 52-405 Item 8 52-405 Item 9 52-405 Item 1 52-401 Item 9 52-405 Item 1 52-401 Item 2 52-405 Item 4 52-405 Item 6 52-405 Item 6 52-405 Item 7 52-405 Item 8 52-405 Item 9 52-405 Item 1 52-411 Item 9 52-405 Item 1 52-412 Item 1 52-412 Item 3 52-423 Item 4 52-424 Item 5 52-425 Item 6 52-426 Item 7 52-426 Item 8 52-426 Item 9 52-426 Item 1 52-421 Item 2 52-425 Item 6 52-426 Item 6 52-426 Item 7 52-426 Item 1 52-421 Item 6 52-426 Item 6 52-426 Item 1 52-421 Item 6 52-426 Item 1 52-427 Item 8 52-427 Item 9 52-427 Item 1 52-427 Item 1 52-427 Item 5 52-428 Item 6 52-428 Item 6 52-436		
Notice of a Conduct and Compensation Agreement under the Mineral and Energy Resources (Common Provisions) Act 2014. Section 1970 Section 2014 Sectio	•	-
Notice of an Opt-Out Agreement under the <i>Mineral and Energy Resources (Common Provisions) Act 2014.</i> \$**Notice of an Enforcement Order or Interim Enforcement Order under the <i>Planning Act 2016.</i> \$\text{**Notice of an exemption from seeking written approval to transfer under the <i>Land Act 1994</i>	¹ Notice of a Conduct and Compensation Agreement under the <i>Mineral and Energy Resources</i>	
1-Notice of an Enforcement Order or Interim Enforcement Order under the Planning Act 2016. [52-032 1-Notice of an exemption from seeking written approval to transfer under the Land Act 1994 [52-033 Legislation	Notice of an Opt-Out Agreement under the Mineral and Energy Resources (Common	•
1-Notice of an exemption from seeking written approval to transfer under the Land Act 1994 [52-033 [52-100 2 - Application of the Land Title Act 1994 to the Water Act 2000 Reference to the registrar of titles in the Land Title Act 1994 and Land Act 1994 and reference to the registrar of water allocations in the Water Act 2000 Recording an Administrative Advice [52-200 Removal of an Administrative Advice [52-400 Removal of an Administrativ	·	-
Legislation	· · · · · · · · · · · · · · · · · · ·	-
2-3 Application of the Land Title Act 1994 to the Water Act 2000 Reference to the registrar of titles in the Land Title Act 1994 and Land Act 1994 and reference to the registrar of water allocations in the Water Act 2000 Practice Administrative Advice Types		
Reference to the registrar of titles in the Land Title Act 1994 and Land Act 1994 and reference to the registrar of water allocations in the Water Act 2000 Practice	· ·	
the registrar of water allocations in the Water Act 2000 Practice Administrative Advice Types		
Administrative Advice Types		
Recording an Administrative Advice. [52-201 Removal of an Administrative Advice. [52-202 Forms [52-202 General Guide to Completion of Forms 14 - Request to record an administrative advice [52-400 I tem 1 [52-401 I tem 2 [52-402 I tem 3 [52-403 I tem 4 [52-404 I tem 5 [52-405] I tem 6 [52-406] I tem 7 [52-407] General Guide to Completion of Form 14 - Request to remove an administrative advice [1 tem 2 I tem 1 [52-406] I tem 2 [52-410] I tem 3 [52-410] I tem 4 [52-411 I tem 5 [52-411 I tem 6 [52-411 I tem 7 [52-416] 1-2 Guide to Completion of Form 14 for Example 1 [52-421 I tem 1 [52-422] I tem 3 [52-422] I tem 6 [52-425] I tem 7 [52-426] I tem 7 [52-426] I tem 8 [52-430]		
Removal of an Administrative Advice [52-202 Forms [52-400 General Guide to Completion of Form 14 - Request to record an administrative advice [52-400 I tem 1 [52-401 I tem 2 [52-402 I tem 3 [52-403 I tem 4 [52-404 I tem 6 [52-405 I tem 6 [52-406 I tem 7 [52-407 General Guide to Completion of Form 14 - Request to remove an administrative advice [52-407 I tem 1 [52-410 I tem 2 [52-411 I tem 3 [52-412 I tem 4 [52-413 I tem 5 [52-414 I tem 6 [52-415 I tem 7 [52-416 I tem 6 [52-412 I tem 7 [52-412 I tem 1 [52-412 I tem 2 [52-412 I tem 3 [52-422 I tem 3 [52-422 I tem 4 [52-422 I tem 3 [52-422 I tem 6 [52-428 I tem 6 [52-426 I tem 7	Administrative Advice Types	. [52-2000
Forms General Guide to Completion of Form 14 - Request to record an administrative advice Item 1 [52-401 Item 2 [52-402 Item 3 [52-403 Item 4 [52-404 Item 5 [52-404 Item 6 [52-406 Item 7 [52-407 General Guide to Completion of Form 14 - Request to remove an administrative advice [16 - 40] Item 1 [52-410 Item 2 [52-410 Item 3 [52-410 Item 4 [52-411 Item 3 [52-412 Item 4 [52-412 Item 6 [52-415 Item 7 [52-416 1-2 Guide to Completion of Form 14 for Example 1 [52-416 1-2 Guide to Completion of Form 14 for Example 1 [52-420 Item 3 [52-420 Item 4 [52-421 Item 5 [52-425 Item 6 [52-426 Item 7 [52-427 Item 8 [52-428 Item 9 [52-428 Item 1	· · · · · · · · · · · · · · · · · · ·	-
General Guide to Completion of Form 14 - Request to record an administrative advice [52-400 I tern 1 [52-401 I tern 3 [52-402 I tern 4 [52-404 I tern 5 [52-405 I tern 6 [52-406 I tern 7 [52-406 General Guide to Completion of Form 14 - Request to remove an administrative advice [52-407 I tern 1 [52-406 I tern 2 [52-410 I tern 3 [52-410 I tern 3 [52-411 I tern 3 [52-412 I tern 4 [52-414 I tern 5 [52-414 I tern 6 [52-414 I tern 7 [52-416 I 2-3 (side to Completion of Form 14 for Example 1 [52-426 I tern 1 [52-420 I tern 2 [52-422 I tern 3 [52-422 I tern 4 [52-422 I tern 5 [52-424 I tern 6 [52-425 I tern 7 [52-426 I tern 6 [52-426 I tern 7 [52-426 I tern 6 [52-428	Removal of an Administrative Advice	. [52-2020
General Guide to Completion of Form 14 - Request to record an administrative advice [52-401] Item 1 [52-402] Item 3 [52-403] Item 4 [52-404] Item 5 [52-405] Item 6 [52-406] Item 7 [52-407] General Guide to Completion of Form 14 - Request to remove an administrative advice [52-407] Item 1 [52-407] Item 2 [52-411] Item 3 [52-412] Item 4 [52-413] Item 5 [52-414] Item 6 [52-415] Item 7 [52-416] 1-2 Guide to Completion of Form 14 for Example 1 [52-426] Item 1 [52-421] Item 2 [52-422] Item 3 [52-422] Item 4 [52-424] Item 5 [52-426] Item 7 [52-426] Item 6 [52-426] Item 7 [52-427] Item 8 to be deposited [52-428] Item 9 [52-428] Item 1 [52-432] Item 3 [52-433]	· •····•	
Item 1 [52-401] Item 2 [52-402] Item 3 [52-403] Item 4 [52-404] Item 5 [52-404] Item 6 [52-406] Item 7 [52-406] General Guide to Completion of Form 14 - Request to remove an administrative advice Item 1 [52-410] Item 2 [52-411] Item 3 [52-412] Item 4 [52-413] Item 5 [52-414] Item 6 [52-414] Item 7 [52-416] 1-2 Guide to Completion of Form 14 for Example 1 [52-420] Item 1 [52-420] Item 2 [52-422] Item 3 [52-423] Item 4 [52-423] Item 5 [52-426] Item 6 [52-426] Item 6 [52-427] Item 6 [52-428] Item 1 [52-427] Item 2 [52-428] Item 3 [52-428] Item 4 [52-428] Item 5 [52-428] Item 6 [52-428] Item 1 [52-428] Item 3 [52-432] Item 4 [52-432] Item 5 [52-432]	General Guide to Completion of Forms	. [52-4000
Item 2 52-402 Item 3 52-403 Item 4 52-404 Item 6 52-406 Item 7 52-406 General Guide to Completion of Form 14 - Request to remove an administrative advice 52-407 Item 1 52-410 Item 2 52-411 Item 3 52-412 Item 4 52-414 Item 5 52-414 Item 6 52-414 Item 7 52-416 1-2 Guide to Completion of Form 14 for Example 1 52-420 Item 1 52-420 Item 2 52-421 Item 3 52-422 Item 4 52-423 Item 5 52-422 Item 3 52-422 Item 4 52-423 Item 5 52-426 Item 5 52-426 Item 6 52-426 Item 7 52-426 Item 8 52-427 Item 9 52-427 Item 1 52-430 Item 2 52-430 Item 3 52-431 Item 4	General Guide to Completion of Form 14 - Request to record an administrative advice	
Item 3	ltem 1	. [52-4010
Item 4	Item 2	. [52-4020
Item 5 52-405 Item 6 52-406 Item 7 52-407 General Guide to Completion of Form 14 - Request to remove an administrative advice 152-410 Item 1 [52-410 Item 2 [52-411 Item 3 [52-412 Item 4 [52-413 Item 5 [52-414 Item 6 [52-415 Item 7 [52-416 1-2 Guide to Completion of Form 14 for Example 1 [52-420 Item 1 [52-421 Item 2 [52-421 Item 3 [52-422 Item 3 [52-423 Item 4 [52-424 Item 5 [52-425 Item 6 [52-426 Item 7 [52-427 Item 8 [52-428 1-2 Guide to Completion of Form 14 for Example 2 [52-430 Item 1 [52-431 Item 2 [52-430 Item 3 [52-431 Item 4 [52-431 Item 3 [52-432 Item 4 [52-432 Item 3 [52-433 I	Item 3	. [52-4030
Item 6 52-406 Item 7 [52-407] General Guide to Completion of Form 14 - Request to remove an administrative advice [52-410] Item 1 [52-410] Item 2 [52-411] Item 3 [52-412] Item 4 [52-413] Item 5 [52-414] Item 6 [52-415] Item 7 [52-416] 1-2 Guide to Completion of Form 14 for Example 1 [52-420] Item 1 [52-421] Item 2 [52-422] Item 3 [52-423] Item 4 [52-424] Item 5 [52-425] Item 6 [52-428] Item 5 [52-426] Item 7 [52-426] Item 7 [52-427] Item 1 [52-430] Item 1 [52-431] Item 2 [52-432] Item 3 [52-432] Item 4 [52-432] Item 3	Item 4	. [52-4040
Item 7	Item 5	. [52-4050
General Guide to Completion of Form 14 - Request to remove an administrative advice [52-410] Item 1 [52-411] Item 3 [52-412] Item 4 [52-412] Item 5 [52-414] Item 6 [52-415] Item 7 [52-416] 1-2 Guide to Completion of Form 14 for Example 1 [52-420] Item 1 [52-421] Item 2 [52-422] Item 3 [52-422] Item 4 [52-424] Item 5 [52-425] Item 6 [52-426] Item 7 [52-427] Items to be deposited [52-428] 1/2 Guide to Completion of Form 14 for Example 2 [52-430] Item 1 [52-431] Item 2 [52-432] Item 3 [52-433] Item 4 [52-433] Item 5 [52-436] Item 5 [52-436] Item 6 [52-430] Item 7 [52-431] Item 6 [52-432] Item 7 [52-433] Item 6 [52-434] Item 7 <	Item 6	. [52-4060
Item 1 [52-410] Item 2 [52-411] Item 3 [52-412] Item 4 [52-413] Item 5 [52-414] Item 6 [52-415] Item 7 [52-416] 1-2Guide to Completion of Form 14 for Example 1 [52-420] Item 1 [52-421] Item 2 [52-422] Item 3 [52-422] Item 4 [52-424] Item 5 [52-425] Item 6 [52-426] Item 7 [52-426] Item 1 [52-427] Items to be deposited [52-428] 1-2Guide to Completion of Form 14 for Example 2 [52-428] Item 1 [52-431] Item 2 [52-432] Item 3 [52-432] Item 4 [52-433] Item 5 [52-433] Item 6 [52-434] Item 5 [52-435] Item 6 [52-436] Item 6 [52-436] Item 6 [52-436] Item 7 [52-433] Item 6 [52-436] <td>Item 7</td> <td>. [52-4070</td>	Item 7	. [52-4070
Item 2 [52-411] Item 3 [52-412] Item 4 [52-413] Item 5 [52-414] Item 6 [52-415] Item 7 [52-416] 1-2 Guide to Completion of Form 14 for Example 1 [52-420] Item 1 [52-421] Item 2 [52-422] Item 3 [52-423] Item 4 [52-424] Item 5 [52-426] Item 6 [52-426] Item 7 [52-427] Items to be deposited [52-428] 1-2 Guide to Completion of Form 14 for Example 2 [52-430] Item 1 [52-431] Item 2 [52-430] Item 3 [52-431] Item 4 [52-432] Item 3 [52-433] Item 4 [52-433] Item 5 [52-434] Item 5 [52-436] Item 6 [52-436] Item 6 [52-436] Item 6 [52-437] Item 6 [52-438] Item 7 [52-437] Item 6 [52-438]<	General Guide to Completion of Form 14 - Request to remove an administrative advice	
Item 3 [52-412] Item 4 [52-413] Item 5 [52-414] Item 6 [52-415] Item 7 [52-416] 1-2Guide to Completion of Form 14 for Example 1 [52-420] Item 1 [52-421] Item 2 [52-422] Item 3 [52-423] Item 4 [52-424] Item 5 [52-425] Item 6 [52-426] Item 7 [52-427] Items to be deposited [52-428] 1,2Guide to Completion of Form 14 for Example 2 [52-430] Item 1 [52-431] Item 2 [52-432] Item 3 [52-433] Item 4 [52-433] Item 5 [52-434] Item 5 [52-434] Item 6 [52-435] Item 6 [52-436] Item 7 [52-437] Item 6 [52-436] Item 7 [52-437] Item 6 [52-438] Item 7 [52-437] Item 8 [52-438] Item 9 [52-436] <td>Item 1</td> <td>. [52-4100</td>	Item 1	. [52-4100
Item 4 [52-413] Item 5 [52-414] Item 6 [52-415] Item 7 [52-416] 1, 2Guide to Completion of Form 14 for Example 1 [52-420] Item 1 [52-421] Item 2 [52-422] Item 3 [52-423] Item 4 [52-424] Item 5 [52-425] Item 6 [52-426] Item 7 [52-427] Items to be deposited [52-428] 1, 2Guide to Completion of Form 14 for Example 2 [52-430] Item 1 [52-431] Item 2 [52-432] Item 3 [52-433] Item 4 [52-433] Item 5 [52-436] Item 6 [52-436] Item 6 [52-436] Item 6 [52-436] Item 7 [52-436] Item 6 [52-436] Item 7 [52-436] Item 8 [52-436] Item 9 [52-436] Item 1 [52-436] Item 3 [52-436] Item 4 [52-436]<	Item 2	. [52-4110
Item 5 [52-414] Item 6 [52-415] Item 7 [52-416] 1, 2Guide to Completion of Form 14 for Example 1 [52-420] Item 1 [52-421] Item 2 [52-422] Item 3 [52-423] Item 4 [52-424] Item 5 [52-425] Item 6 [52-426] Item 7 [52-427] Items to be deposited [52-428] 1, 2Guide to Completion of Form 14 for Example 2 [52-430] Item 1 [52-431] Item 2 [52-432] Item 3 [52-433] Item 4 [52-433] Item 4 [52-433] Item 5 [52-436] Item 6 [52-436] Item 6 [52-437] Items to be deposited [52-438] Case Law [52-700] Fees [52-800]	Item 3	. [52-4120
Item 6 [52-415] Item 7 [52-416] 1, 2Guide to Completion of Form 14 for Example 1 [52-420] Item 1 [52-421] Item 2 [52-422] Item 3 [52-423] Item 4 [52-424] Item 5 [52-425] Item 6 [52-426] Item 7 [52-427] Items to be deposited [52-428] 1, 2Guide to Completion of Form 14 for Example 2 [52-430] Item 1 [52-431] Item 2 [52-432] Item 3 [52-433] Item 4 [52-433] Item 4 [52-434] Item 5 [52-436] Item 6 [52-436] Item 6 [52-437] Items to be deposited [52-438] Case Law [52-700] Fees [52-800]	Item 4	. [52-4130
Item 7 [52-416 1, 2Guide to Completion of Form 14 for Example 1 [52-420 Item 1 [52-421 Item 2 [52-422 Item 3 [52-423 Item 4 [52-424 Item 5 [52-425 Item 6 [52-426 Item 7 [52-427 Items to be deposited [52-428 1, 2Guide to Completion of Form 14 for Example 2 [52-430 Item 1 [52-431 Item 2 [52-432 Item 3 [52-433 Item 4 [52-434 Item 5 [52-436 Item 6 [52-436 Item 7 [52-436 Item 7 [52-437 Items to be deposited [52-438 Case Law [52-700 Fees [52-800	Item 5	. [52-4140
1, 2Guide to Completion of Form 14 for Example 1 [52-420 Item 1 [52-421 Item 2 [52-422 Item 3 [52-423 Item 4 [52-424 Item 5 [52-425 Item 6 [52-426 Item 7 [52-427 Items to be deposited [52-428 1, 2Guide to Completion of Form 14 for Example 2 [52-430 Item 1 [52-431 Item 2 [52-432 Item 3 [52-433 Item 4 [52-434 Item 5 [52-436 Item 6 [52-436 Item 7 [52-436 Item 7 [52-436 Item 8 [52-438 Item 9 [52-436 Item 1 [52-436 Item 2 [52-436 Item 3 [52-436 Item 4 [52-436 Item 5 [52-436 Item 6 [52-436 Item 7 [52-438 Item 8 [52-438 Item 9 [52-438 Item 9 [52-438	Item 6	. [52-4150
Item 1 [52-421] Item 2 [52-422] Item 3 [52-423] Item 4 [52-424] Item 5 [52-425] Item 6 [52-426] Item 7 [52-427] Items to be deposited [52-428] 1, 2Guide to Completion of Form 14 for Example 2 [52-430] Item 1 [52-431] Item 2 [52-432] Item 3 [52-433] Item 4 [52-434] Item 5 [52-434] Item 6 [52-436] Item 7 [52-437] Items to be deposited [52-438] Case Law [52-700] Fees [52-800]	Item 7	. [52-4160
Item 2 [52-422] Item 3 [52-423] Item 4 [52-424] Item 5 [52-425] Item 6 [52-426] Item 7 [52-427] Items to be deposited [52-428] 1, 2Guide to Completion of Form 14 for Example 2 [52-430] Item 1 [52-431] Item 2 [52-432] Item 3 [52-433] Item 4 [52-434] Item 5 [52-435] Item 6 [52-436] Item 7 [52-436] Item 8 to be deposited [52-438] Case Law [52-700] Fees [52-800]	^{1, 2} Guide to Completion of Form 14 for Example 1	. [52-4200
Item 3 [52-423] Item 4 [52-424] Item 5 [52-426] Item 7 [52-427] Items to be deposited [52-428] 1, 2Guide to Completion of Form 14 for Example 2 [52-430] Item 1 [52-431] Item 2 [52-432] Item 3 [52-433] Item 4 [52-434] Item 5 [52-435] Item 6 [52-436] Item 7 [52-437] Items to be deposited [52-438] Case Law [52-700] Fees [52-800]	Item 1	. [52-4210
Item 4 [52-424 Item 5 [52-425 Item 6 [52-426 Item 7 [52-427 Items to be deposited [52-428 1, 2Guide to Completion of Form 14 for Example 2 [52-430 Item 1 [52-431 Item 2 [52-432 Item 3 [52-433 Item 4 [52-434 Item 5 [52-436 Item 6 [52-436 Item 7 [52-437 Items to be deposited [52-438 Case Law [52-700 Fees [52-800	Item 2	. [52-4220
Item 5 [52-425] Item 6 [52-426] Item 7 [52-427] Items to be deposited [52-428] 1, 2Guide to Completion of Form 14 for Example 2 [52-430] Item 1 [52-431] Item 2 [52-432] Item 3 [52-433] Item 4 [52-434] Item 5 [52-435] Item 6 [52-436] Item 7 [52-437] Items to be deposited [52-438] Case Law [52-700] Fees [52-800]	Item 3	. [52-4230
Item 6 [52-426 Item 7 [52-427 Items to be deposited [52-428 1, 2Guide to Completion of Form 14 for Example 2 [52-430 Item 1 [52-431 Item 2 [52-432 Item 3 [52-433 Item 4 [52-434 Item 5 [52-435 Item 6 [52-436 Item 7 [52-437 Items to be deposited [52-438 Case Law [52-700 Fees [52-800	Item 4	. [52-4240
Item 7 [52-427' Items to be deposited [52-428' 1, 2Guide to Completion of Form 14 for Example 2 [52-430' Item 1 [52-431' Item 2 [52-432' Item 3 [52-433' Item 4 [52-434' Item 5 [52-435' Item 6 [52-436' Item 7 [52-437' Items to be deposited [52-438' Case Law [52-700' Fees [52-800'	Item 5	. [52-4250
Items to be deposited [52-428 1, 2Guide to Completion of Form 14 for Example 2 [52-430 Item 1 [52-431 Item 2 [52-432 Item 3 [52-433 Item 4 [52-434 Item 5 [52-435 Item 6 [52-436 Item 7 [52-437 Items to be deposited [52-438 Case Law [52-700 Fees [52-800	Item 6	. [52-4260
1, 2 Guide to Completion of Form 14 for Example 2 [52-430] Item 1 [52-431] Item 2 [52-432] Item 3 [52-433] Item 4 [52-434] Item 5 [52-435] Item 6 [52-436] Item 7 [52-437] Items to be deposited [52-438] Case Law [52-700] Fees [52-800]	Item 7	. [52-4270
Item 1 [52-431] Item 2 [52-432] Item 3 [52-433] Item 4 [52-434] Item 5 [52-436] Item 6 [52-436] Item 7 [52-437] Items to be deposited [52-438] Case Law [52-700] Fees [52-800]	Items to be deposited	. [52-4280
Item 1 [52-431] Item 2 [52-432] Item 3 [52-433] Item 4 [52-434] Item 5 [52-436] Item 6 [52-436] Item 7 [52-437] Items to be deposited [52-438] Case Law [52-700] Fees [52-800]	^{1, 2} Guide to Completion of Form 14 for Example 2	. [52-4300
Item 3 [52-433 Item 4 [52-434 Item 5 [52-436 Item 6 [52-436 Item 7 [52-437 Items to be deposited [52-438 Case Law [52-700 Fees [52-800		
Item 4 [52-434 Item 5 [52-435] Item 6 [52-436] Item 7 [52-437] Items to be deposited [52-438] Case Law [52-700] Fees [52-800]	Item 2	. [52-4320
Item 5 [52-435] Item 6 [52-436] Item 7 [52-437] Items to be deposited [52-438] Case Law [52-700] Fees [52-800]	Item 3	. [52-4330
Item 6 [52-436] Item 7 [52-437] Items to be deposited [52-438] Case Law [52-700] Fees [52-800]	Item 4	. [52-4340
Item 7 [52-437] Items to be deposited [52-438] Case Law [52-700] Fees [52-800]	Item 5	. [52-4350
Item 7 [52-437] Items to be deposited [52-438] Case Law [52-700] Fees [52-800]		•
Items to be deposited [52-438 Case Law [52-700 Fees [52-800		-
Case Law [52-700] Fees [52-800]		-
Fees	•	•
·		-
		-

Part 52 – Administrative Advices

General Law [52-0000]

An administrative advice is a noting recorded in the relevant register to provide further or miscellaneous information and particulars about land as authorised by legislation. Authority to enter these advices in the registers is contained in ss. 29 and 34 of the *Land Title Act 1994* and ss. 280 and 281 of the *Land Act 1994*. A number of other Acts also provide authority for notices to be provided to the Registrar with information or particulars for entry in the registers.

A number of Acts provide for notices to be provided to the Registrar for entry in the registers. Authority to enter advices in the registers is contained in ss. 29 and 34 of the *Land Title Act* 1994 and ss. 280 and 281 of the *Land Act* 1994.

The purpose of these notices is to advise interested parties that a matter authorised under the relevant Act exists. These notices are entered as administrative advices on the relevant title for the lot that is the subject of the notice.

The entry of an administrative advice may prevent further dealings with the land being registered. This is determined by the legislation authorising the entry of the administrative advice.

The fee payable for the deposit of a dealing to record or remove an administrative advice will apply unless there is a statutory exemption.

<u>Please note that administrative advices mentioned in this Part and throughout this Manual are</u> not an exhaustive list of all administrative advices.

Administrative Advices Which May Prevent Registration of Dealings

Notice under Miscellaneous Legislation

[52-0005]

Entered on title - ADMIN NOTING.

In some instances the legislation under which a notice of this type was entered may prevent registration of a dealing. For general information about notices under miscellaneous legislation see [52-0280].

The following notice is one example that may prevent registration of a dealing.

Notice of Suspension of Attorney's Powers under the Public Guardian Act 2014

A Notice of Suspension is given to the Registrar where the Public Guardian, under the provisions of the Public Guardian Act, temporarily suspends the powers of an attorney for a person with impaired decision making capacity (the person) and appoints the Public Trustee as attorney for financial matters for the person during the period of suspension.

A *Form 14 – General Request* with a copy of the Notice of Suspension is required to be deposited. The Notice of Suspension also contains details of the appointment of the Public Trustee as attorney. The Notice of Suspension is recorded on the relevant title.

The notice will remain on the title until the person is no longer the holder of the interest.

²Caveator's Notice of Action under the Land Title Act 1994

[52-0010]

Entered on title – NTCE OF ACTN.

Refer to Part 11 - Caveat (esp. [11-0130] for General Law, [11-2040] for Practice, Example 7 and the Guide to completion at [11-4100]).

No deposit fee is payable.

Removal

If a dealing being registered has the effect of removing a caveat from the title, the Registrar will also remove any Notice of Action that is associated with that caveat.

²Caveatee's Notice under s. 126(2) of the Land Title Act 1994

[52-0020]

Entered on title – NOTICE.

Refer to Part 11 - Caveat (esp. [11-0120] for General Law, [11-2035] for Practice, Example 6 and the Guide to completion at [11-4100]).

No deposit fee is payable.

Removal

When a dealing being registered has the effect of removing a caveat from title, the Registrar will also remove any caveatee's notice which is associated with the caveat.

¹Notice of Pecuniary Penalty Order under the *Criminal Proceeds Confiscation Act* 2002

[52-0030]

Entered on title – CONF PROFITS.

Section 197 of the Criminal Proceeds Confiscation Act authorises Queensland courts to levy pecuniary penalty orders against persons. Formerly, similar provisions were included in s. 101 of the now repealed *Crimes (Confiscation) Act 1989* (the repealed Act). Pecuniary penalty orders have the effect of charging property with the payment of money. Upon production of evidence of a penalty order from the courts, the Registrar entered an administrative advice in the register.

Section 40 of the repealed Act included authority for Queensland courts to make orders restraining dealings with property. Upon production of evidence from the court, the Registrar entered an administrative advice in the register. This practice no longer applies. The current procedure is for such orders to be filed with a caveat (see part 11, esp. [11-0066]).

¹Notice of Restraining Order under the *Drugs Misuse Act 1986*

[52-0040]

Entered on title – RESTR ORDER.

Restraining orders under the Drugs Misuse Act authorised by courts were issued with a view to impede a person from dealing with a property. Upon production of such a court order, the Registrar entered an administrative advice in the land registry.

This practice no longer applies. The current procedure is for such orders to be filed with a caveat (see part 11, esp. [11-0066]).

Registrar of Titles Noting under the Land Title Act 1994 or Land Act 1994

[52-0050]

Entered on title – RT NOTING.

Section 34 of the Land Title Act allows the Registrar to keep information that the Registrar considers necessary or desirable for the effective or efficient operation of the register. Similar provisions are also included in the Water Act, and in s. 281 of the Land Act. Such information may include information given to the Registrar by another entity.

At the discretion of the Registrar, a noting will be recorded against a title for matters that are considered pertinent to the register.

[52-0055] deleted

Notices under the Water Act 2000

^{2, 3}Water Allocation Notice under the Water Act 2000

[52-0060]

Entered on title – 73B NOTICE.

Under the provisions of the Water Act (the Act) when the chief executive of the department administering the Act prepares a water entitlement notice (WEN), the chief executive must also publish a notice stating where copies of the draft WEN are available. The public notice makes provision for existing interest holders to notify the chief executive that they intend to take action to have their interest recorded on the water allocations register (s. 73(1)(b) of the Act).

When a WEN commences, any notices which have been given to the chief executive under s. 73(1)(b) of the Act are entered by the Registrar of Water Allocations against the affected water allocation titles. Such notices remain effective until the earlier of:

- sixty business days from the date that the water allocation is recorded on the water allocation register; or
- the recording on the register of the interest mentioned in the notice.

During its currency, a notice may impede registration of dealings (s. 146A of the Act).

Removal

Notices under s. 73(1)(b) of the Act will appear on searches of affected titles for a period of one hundred days with a status of 'current', unless they are withdrawn or otherwise accounted for. The period after the expiry of sixty business days is a grace period, which is allowed for administrative purposes.

Any notice which remains on the water allocation title as current after the expiry of one hundred days from its date of lodgement will be automatically removed from title. Such notices once removed will only appear in historical searches, with a 'not current' status.

^{2.3}Notice of Distribution Operations Licence

[52-0065]

Entered on title - DIST OPS LIC

Where a distribution operations licence (DOL) applies to a water allocation, s. 153(2) of the *Water Act 2000* makes provision for the chief executive of the administering department to give notice to the Registrar that the water allocation is one to which a DOL applies. Section 1007(3) of the Act requires the Registrar to enter notices given under s. 153(2) against the titles to affected water allocations.

All transfers, transmission by death applications and leases lodged over water allocation titles the subject of a DOL must be accompanied by an acknowledgement notice (s. 170(6) Water Act).

Removal

If a water allocation is one to which a DOL no longer applies, the chief executive must notify the Registrar (s. 154(4) of the Act). The Registrar must remove the DOL notice from affected water allocations (s. 1007(4) of the Act).

Notice of Appointment of Administrator under the *Guardianship and Administration Act*[52-0070]

Entered on title - APPT ADMIN.

Tribunal Orders

Under the provisions of the Guardianship and Administration Act (the Act), the Queensland Civil and Administrative Tribunal may appoint an administrator for a matter involving an interest in land of a person with impaired decision making capacity. The administrator must notify the Registrar (s. 21 of the Act) and provide a copy of the Tribunal's order.

Subject to specific terms which may be included in the Tribunal's Order, a notice will affect transactions in the name of the person and signed during the period of the order. Documents executed during the currency of the advice will be scrutinised to ensure that they are signed by the administrator, or sanctioned by the Tribunal. The notice will remain recorded on the title until the interest is no longer held by the person.

Sections 27 and 32A of the Act provide mechanisms for notifying the Registrar of changes to the authority of appointed administrator/s.

Court Orders

Chapter 11 Part 3 of the Act also authorises Queensland's District Court and Supreme Court to appoint an administrator. The notification must be accompanied by a copy of the court issued order (see [60-1030] for information about depositing supporting documentation).

Removal

The Registrar will remove an advice under the Act from title when the interest affected is disposed of. Until such time as the interest is disposed of, any change, ending or revocation of appointment under the Act may be recorded on title if requested and the request is accompanied by a Tribunal/court order.

²Priority Notice, Extension of Priority Notice and Withdrawal of Priority Notice under the Land Title Act 1994 [52-0080]

Entered on title - PRIORITY NTC.

XTD PRTY NTC

W/D PRTY NTC

See part 23 – Priority Notice, Extension of Priority Notice and Withdrawal of Priority Notice.

¹Notice of Road Licence under the Land Act 1994

[52-0090]

Entered on title – ROAD LICENCE

Where a road licence has issued under the provisions of s. 103(1)(a) of the Land Act and it is not the subject of a registered covenant, a notation is entered on the title for the road licence and the title of the adjoining land.

Transfer

To comply with the Land Act, the road licence and the adjoining land must remain in the same ownership. Therefore, where the ownership of the adjoining land is changing (for example by a transfer, record of death or a transmission application), the following applies:

- (a) the transfer or other form must also include the details of the road licence; or
- (b) the transfer or other form must be accompanied by the appropriate form to also change the ownership of the road licence, to be registered at the same time.

See [1-2095] for information about a transfer of a road licence.

Plan of Subdivision

Where a plan of subdivision of adjoining land is lodged and the relevant title is noted with a road licence administrative advice, the following will apply.

- the noting will not prevent registration of the plan.
- the noting will be brought forward to only the new title for every lot that adjoins/abuts the road licence.
- the road licence must be allocated on the back of the plan in a similar manner as other administrative advices.

Intended lodgers should address the issue of the road licence with State Land Asset Management prior to lodging the plan, otherwise any following transfer may experience lengthy delays when lodged.

Administrative Advices Which Do Not Prevent Registration of Dealing

¹Notice of Intention to Resume under the *Acquisition of Land Act 1967*

[52-0100]

Entered on title - NOTC INT RES.

A constructing authority, within the meaning of the Acquisition of Land Act (the Act), may resume freehold land, an interest in freehold land or native title rights and interests in State land, for the purposes set out in the Schedule to the Act. The Act defines a constructing authority as the State, a local government, or a person authorised by an Act to take land for any purpose.

When a constructing authority proposes to resume, it shall serve a notice of intention to resume (NIR) upon any and every person who, to the knowledge of the constructing authority:

- (a) will be entitled to claim compensation under the Act in respect of the taking of the land concerned; or
- (b) is a mortgagee of the land (s. 7(1) of the Act).

²If the subject of the notice is freehold land or an interest in freehold land, the constructing authority shall forward a copy of the notice to the Registrar for noting on the relevant title (s. 7(4) of the Act). The notice must specify the purpose for which the land to be taken is required, and state the description of the land.

³If the subject of the notice is native title rights and interests in State land, the relevant area of the department administering the Act will forward a copy of the notice to the Registrar for noting on the title. In these cases s. 280 of the *Land Act 1994* is relied on as it provides discretionary powers for the chief executive to record anything that the chief executive considers to be recorded to ensure the registers are usable records of State Land.

Notices of intention to resume are also authorised by provisions included in the *Transport Planning and Coordination Act 1994* and the *State Development and Public Works Organisation Act 1971*. Notices under these Acts may relate to non-freehold land.

A NIR from a constructing authority (usually the Department of Transport and Main Roads or a local government) may contain preliminary information identifying the area of land that is to be taken. Typically this is a design plan and the NIR will refer to the area shown on that plan but subject to final design and survey. The first "taking of land" notice which is published in the government gazette will often also refer to the area taken as shown on the design plan. At a later date when the survey is completed, an amending "taking of land" notice is published in the government gazette. The second notice forms the basis of the resumption document lodged in the registry.

Details of the resumption, including the purpose are given in a taking of land/taking of easement notice made by the constructing authority and published in the government gazette. The notice determines the name of the constructing authority that is recorded on the title and the manner in which the taken land is to be held.

If the registered owner lodges a plan of subdivision following the deposit of an NIR the surveyor must allocate which lots are affected by the notice. The Registrar will record the NIR against the relevant titles created for those lots.

Removal

If a constructing authority amends or discontinues a resumption action, it is required to file with the land registry a notice of the amendment or discontinuance (s. 7(4A) of the Act).

The Registrar will also remove notices of intention to resume from the register when recording a resumption which fully satisfies the requirements of a constructing authority.

¹Notice under the *River Improvement Trust Act 1940*

[52-0110]

Entered on title – RIV IMP NOT.

Section 7 of the River Improvement Trust Act (the Act) authorises the creation of River Improvement Trusts as bodies corporate. The individual bodies corporate are identified and named in the regulations to the Act. Section 11 of the Act authorises a trust for a river improvement area to issue an improvement notice. The notice is in relation to river banks, and is served on the occupier and the owner of affected land.

Section 11A of the Act requires a trust to notify the Registrar that an improvement notice has been issued, or ceased to subsist or to operate.

¹Notice under the Land Valuation Act 2010

[52-0115]

Entered on title – DSI/OFFSET.

Under s. 258 of the Land Valuation Act the Valuer-General may notify the Registrar that a site improvement deduction applies to the land. If notified under this provision the Registrar will enter a noting against the relevant titles.

Under s. 282 of the Land Valuation Act the Valuer-General may notify the Registrar that an offsets allowance applies to the land. If notified under this provision the Registrar will enter a noting against the relevant titles.

A deposit fee is not applicable.

Removal

On notification by the Valuer-General, the Registrar must remove the notices under the Land Valuation Act from the register (ss. 259 and 283).

A deposit fee is not applicable.

¹Notice of Owner Builder Permit under the *Queensland Building and Construction Commission Act 1991*

[52-0120]

Entered on title - OWNER BUILDR.

Where the Queensland Building and Construction Commission (the Commission) has issued a permit to the owner of land to carry out building work, the Commission must notify the Registrar of the granting of such permit (s. 46(1) of the Act). If the Commission becomes aware that building work has been carried out by the land owner when a permit should have been, but was not obtained under s. 44 of the Act, it must also notify the Registrar of the carrying out of the building work without a permit (s. 46(2) of the Act).

Removal

Notices under s. 46(1) or (2) of the Act will be removed by the Registrar on the expiry of seven years from the initial entry in the Register (s. 46(4) of the Act) when another dealing is being registered.

¹Notice of Carbon Farming Initiative Project under the *Carbon Credits (Carbon Farming Initiative) Act 2011* (Cth) [52-0125]

Entered on title – CFI NOTING.

The Carbon Credits (Carbon Farming Initiative) Act makes provision for the administrator of a Commonwealth scheme to deposit an administrative advice to record any of the following:

- a declaration of an eligible carbon offset project;
- a variation;
- a declaration that a project is subject to a carbon maintenance program.

A deposit fee is applicable.

Item 6 should include wording to identify the specific purpose of the administrative advice.

¹Notice of Contaminated Land under the *Environmental Protection Act 1994*

[52-0130]

Entered on title – CONTAM LAND.

The Environmental Protection Act (the Act) makes provision for the administering authority to maintain various registers. One such register is the contaminated land register.

Section 379 of the Act requires the administering authority to give written notice to the Registrar of particulars of land that has been recorded in the contaminated land register.

The administering authority must also notify the Registrar when a change is made to the particulars recorded about land recorded in the contaminated land register (s. 386 of the Act).

Removal

When land is removed from the contaminated land register, the administering authority must notify the Registrar (s. 386 of the Act).

¹Notice of Agreement under the *Nature Conservation Act 1992*

[52-0140]

Entered on title – NATURE REFUGE NOTING.

Under s. 45 of the Nature Conservation Act (the Act), a land-holder and the minister administering the Act can enter into an agreement in relation to the land-holder's land.

If a conservation agreement is entered into in relation to specified private land (which is defined as land other than State land), then the chief executive of the administering authority must give the Registrar notice of the agreement (s. 134 of the Act).

A nature refuge noting will be recorded on a title in the Easements, Encumbrances and Interests schedule.

A conservation agreement that is recorded by the Registrar is binding on the landholder, the landholder's successors in title and other persons who have an interest in the title (s. 51 of the Act).

A deposit fee is not applicable.

Removal

When a conservation agreement is terminated, the chief executive must notify the Registrar (s. 134(4) of the Act). The Registrar must remove the particulars of the land from the Registrar's records (s. 134(5) of the Act).

¹Notice of an Enforcement Order under the *Nature Conservation Act 1992*

[52-0145]

Entered on title – NAT ENF ORD.

Under s. 173J of the Nature Conservation Act (the Act), the chief executive, after receiving notification under s. 173I(2) of the Act that an enforcement order has been made, must give the Registrar written notice that the order has been made (for recording in the register).

A deposit fee is not applicable.

Removal

Under s. 173L of the Act, the Registrar must remove the notice if asked to do so by the chief executive.

¹Notice of Site Registered under the *Queensland Heritage Act 1992*

[52-0150]

Entered on title – HERITAGE SITE.

Under s. 174 of the Queensland Heritage Act (the Act) the chief executive notifies the Registrar if:

• a place is entered in the Queensland heritage register as a State heritage place or an archaeological place; or

- the chief executive, under section 80 of the Act, enters into a heritage agreement that attaches to land; or
- the chief executive, under section 80(3) of the Act, changes a heritage agreement to state that it attaches to the land the subject of the agreement.

While the heritage agreement has effect and is recorded on title, the agreement is binding on the registered owner (s. 174(7) of the Act).

Removal

Section 174 of the Act provides for the Registrar to record a removal or ending if the chief executive gives notice of such removal or ending.

¹Notice of Access Right under the *Sugar Industry Act 1999*

[52-0160]

Entered on title – ACCESS RIGHT or TRAM EASE.

Where a permit to pass or cane railway easement under s. 63 of the Sugar Industry Act is granted, the grantee must give the Registrar a signed notice in the form of a request to record an administrative advice within 28 days of the grant (ss. 70(2) and 71(2) of the Sugar Industry Act).

For a **permit to pass** the notice must:

- state the permit to pass has been granted; and
- identify the parties to the permit and the land affected; and
- be accompanied by a copy of the permit to pass.

For a **cane railway easement** the notice must:

- state the cane railway easement has been granted; and
- identify the parties to the easement and the land affected.

Alternatively, a cane railway easement may be notified to the Registrar by lodging for registration a properly completed *Form 9 – Easement*.

A notice of an access right granted under a repealed Act is shown on a search of a title as 'TRAM EASE'. A notice of an access right granted under the Sugar Industry Act is shown on the title as 'ACCESS RIGHT'.

¹Notice of Relinquishment or Cancellation of Sugar Access Right

[52-0165]

Relinquishment

Where an access right is relinquished by the grantee, a request to remove the administrative advice may be lodged in the land registry. A copy of the relinquishment document must be deposited with the request (s. 70(2) or s. 71(2) of *Sugar Industry Act 1999*).

Cancellation by Agreement

Where a land-holder whose land is affected by an access right and the holder of the access right has cancelled the right by agreement under s. 72(1) of the Sugar Industry Act, a request to cancel the administrative advice may be lodged in the land registry. Evidence of the agreement must be deposited with the request.

Cancellation by Order of the Land Court

Where the Land Court makes an order to cancel a sugar access right under s. 72(2) of the Sugar Industry Act, a request to cancel the right may be lodged in the land registry. A copy of the order must be deposited with the request.

¹Notice under the Wet Tropics World Heritage Protection and Management Act 1993 [52-0170]

Entered on title – WET TROPICS.

Under the provisions of the Wet Tropics World Heritage Protection and Management Act (the Act) the Wet Tropics Management Authority (the Authority) prepares management plans for the wet tropics area and notifies the Registrar that a management plan has been approved.

Under the Act, a management plan may be noted against private land. Private land is defined as freehold land, or land held under a lease or licence under any Act.

Removal

On notification by the Authority, the Registrar must remove the particulars of the land from the registrar's records on:

- (a) the repeal of a management plan over private land, or
- (b) the removal of private land from the operation of a management plan (s. 66(4) of the Act).

¹Notices under the *Coastal Protection and Management Act 1995*

¹Compliance Notice

[52-0180]

Entered on title - COAST PROT.

Section 59 of the Coastal Protection and Management Act (the Act) authorises the chief executive of the administering authority to issue coastal protection notices in respect of land that is within declared coastal management districts. The notices direct persons associated with affected land to take specific steps to protect the land.

Section 60 of the Act further authorises the chief executive to issue tidal works notices in respect of land. The notifications are sent to persons deemed to be responsible for existing tidal works, and direct such persons to comply with requirements set out in the notice.

Written notification of the issue of either type of notice must be given to the Registrar for entry in the registry (s. 63(2) of the Act).

Removal

Once the requirements of either notice mentioned above have been complied with, the chief executive must give written notice for the removal of the earlier notice to the Registrar (s. 63(5) of the Act).

¹Compensation Notice

[52-0190]

Entered on title - COAST PROT.

Under Chapter 5 Part 1 of the Act, the owner of an interest in land may be entitled to monetary compensation if the existing use that could have been made of affected land is changed by a prohibition imposed by a coastal plan, or by the declaration of a coastal management district.

When compensation has been paid, notification of the compensation is provided to the Registrar for recording on the relevant title (s. 158 of the Act).

¹Reconfiguration Notice

[52-0200]

Entered on title – RT NOTING.

The Act provides that the chief executive of the administering authority may notify the Registrar that a development application for a reconfiguration has been made for a lot in a coastal management district. If notified under the above provision the Registrar will enter a Registrar of Titles Noting (see [52-0050]).

The Registrar will not register a plan of subdivision dealing with the reconfiguration of the lot until the chief executive has issued a development permit for the application (s. 188(6)(b) of the Act.

Removal

Where the Registrar has recorded a notice under s. 188(5) of the Act and the chief executive becomes aware that the information no longer applies or has been changed, the chief executive will notify the Registrar to update the register (s. 188(7) of the Act).

Notices under the Vegetation Management Act 1999

¹Vegetation Management Notice

[52-0210]

Entered on title – VEG NOTICE.

Under s. 70B of the Vegetation Management Act (the Act) the chief executive of the department administering the Act must give the Registrar written notice where a property map of assessable vegetation (PMAV) is made and contains a category A area.

Removal

The chief executive must give written notice to the Registrar if a PMAV is replaced. The chief executive may also ask the Registrar to remove the particulars of the PMAV if the chief executive considers it is necessary or desirable to achieve the purposes of the Act or because the particulars are no longer relevant for the land the subject of the PMAV.

The Registrar must adjust or remove the particulars shown in the register as soon as is practicable.

Notice of Declared Area and Management Plan

[52-0211]

Entered on title – VEG NOTICE.

Under s. 19K(1) of the Vegetation Management Act (the Act) the chief executive of the department administering the Act must, as soon as practicable after declaring an area to be a declared area, give the Registrar written notice of the declaration and the management plan for the declared area.

Removal

<u>Under s. 19K(5) of the Act the chief executive must give written notice to the Registrar after a declaration ends or a management plan for the land the subject of a declaration ends.</u>

The Registrar must remove the particulars shown in the register as soon as is practicable.

¹Restoration Notice [52-0215]

Entered on title – RESTORATION.

Section 54B of the Vegetation Management Act (the Act) allows the chief executive and authorised officers of the department administering the Act to issue restoration notices. A restoration notice is issued when an authorised officer reasonably believes that a person has committed a vegetation clearing offence and the matter is capable of being rectified.

If a restoration notice is issued, the chief executive must notify the Registrar that a restoration notice has been given (s. 55A(1) of the Act). The Registrar once notified must keep records showing the restoration notice has been given to a person.

A restoration notice under the Act attaches to land, and has effect in relation to each successor in title to the land (s. 55(1) of the Act).

Removal

When a restoration notice has been complied with, withdrawn or terminated, written notice must be given to the Registrar for it to be removed from the register (s. 55A(5) of the Act). Such notices should be from an authorised officer of the department administering the Act.

Notices under the Water Act 2000

[52-0220] and [52-0225] deleted

^{2,3}Notice of Private Water Supply Agreement

[52-0230]

Entered on title - WATER ADVICE.

Where a holder of land (including a lessee or licensee) has taken on self-management of water supplied to their land and entered into a written agreement under the provisions of Chapter 8 Part 4A of the Water Act (the Act) the holder who has entered into such an agreement must give the chief executive of the department administering the Act a copy of the agreement. The chief executive must give the Registrar notice of the agreement (s. 1001 of the Act).

An amendment made to a private water supply agreement may also be recorded. The Registrar is notified under s. 1003(4) of the Act.

Removal

If a private water supply agreement is cancelled, as soon as practicable after the cancellation, the parties to the agreement must give the chief executive notice of the cancellation. The chief executive must give the Registrar notice of the cancellation. The Registrar must remove the particulars of the agreement from the register (s. 1001 of the Act).

[52-0235] deleted

^{2,3}Notice of Closed Water Activity Agreement

[52-0236]

Entered on title - WATER ADVICE.

Where all registered owners of the land in an authority area have entered into a closed water activity agreement under the provisions of s. 695A of the Water Act (the Act), the chief executive of the department administering the Act must give the Registrar notice of the agreement (s. 1001(1)(b) of the Act).

Under s. 1003(5) of the Act, the Registrar must record notice of an amended agreement if asked to do so by the chief executive.

Removal

Under s. 1001(3)(c) of the Act, the Registrar must remove the notice if asked to do so by the chief executive.

[52-0240] moved to [52-0065]

^{1,3}Remedial Action Notice under the Land Act 1994

[52-0250]

Entered on title – REM ACT NOT.

Section 214 of the Land Act (the Act) allows the minister administering the Act to give a State lessee or licensee a written notice to take remedial action in respect of their land.

The department will provide notification to the Registrar that a State lessee or licensee has been given notice to take remedial action. If a lessee or licensee does not carry out the remedial action required within the time stated in the notice, the tenure may be terminated.

No fee is payable for recording or removing a remedial action notice from the register.

^{1,3}Change of Capabilities Notice under the *Land Act 1994*

[52-0260]

Entered on title - CAPB NOTICE.

The minister administering the Land Act (the Act) may, under s. 130A(1) of the Act, request the Registrar to note in the register against a lease that:

- independent assessment of the applicant's or transferee's financial and managerial capabilities has been made in relation to the lease; or
- the lease is a lease that will have a significant impact on the environment or the economic and social development of a locality, a region or the State; and involve a high level of investment, a substantial development period and lease conditions requiring extensive development.

Removal

Section 130A(9) allows the minister to remove a note made under the section if, having regard to the significant development to which the lease relates, the Minister considers its removal is appropriate.

¹Notice of Voluntary Environmental Agreement under the *State Development and Public Works Act 1971* [52-0270]

Entered on title - VOL ENV AGR.

Where the Coordinator-General has entered into a voluntary environmental agreement in relation to land under s. 76S of the State Development and Public Works Act (the Act), the Coordinator-General must give the Registrar written notice of the agreement (s. 76U(1) of the Act). An agreement in relation to land may, under s. 76T of the Act, contain terms that are binding on registered owners of land and a registered owner's successors in title.

Removal

As soon as practical after an agreement ends, the Coordinator-General must give the Registrar written notice. The Registrar must remove the particulars of the agreement from the register (s. 76U(5) of the Act).

Notices under Miscellaneous Legislation

[52-0280]

Entered on title – ADMIN NOTING.

Where an Act requires an entity or agency to notify the Registrar to enter an advice on title but there is not sufficient need to create a separate administrative advice type, an 'Administrative Notice Miscellaneous' will be used.

The following is not an exhaustive list of the miscellaneous administrative advices which may be entered:

The following are examples:

¹Notice of Affected Area under Planning (Urban Encroachment— Milton Brewery) Act 2009

Under the provisions of s. 9 of the Planning (Urban Encroachment— Milton Brewery) Act (the Act) an applicant for a development approval for land within the designated affected area must give notice to the Registrar to record a notation on the title of the affected land.

If the development application is refused the applicant must request the Registrar to remove the notice.

No fee is payable for recording or removing a notice from the register under the provision of the Act.

Note: The Act was repealed on 17 February 2012 upon enactment of the *Sustainable Planning* and *Other Legislation Amendment Act 2012*. Chapter 8A of the *Sustainable Planning Act 2009* and section 292 of the *Planning Act 2016* preserves and transitions the rights and immunities that were created pursuant to the Act in respect of the Milton Brewery and as such any recorded administrative advices will continue to be valid on affected titles.

¹Notice of Compulsory Acquisition of Native Title Rights and Interests under the Acquisition of Land Act 1967

A request to record a notation on a title that native title rights and interests have been compulsory acquired by a constructing authority (or a similar authority so authorised by an Act to compulsorily acquire land) may be lodged by the relevant area of the department administering the Acquisition of Land Act. A copy of the gazettal notice is required to be deposited with the request.

A deposit fee is not applicable.

Notice of Disclaimer of Onerous Property of a Bankrupt under the Bankruptcy Act 1966 (Cth)

Where the Registrar is notified under the provisions of s. 133(3) of the Bankruptcy Act that a trustee of a bankrupt has disclaimed onerous freehold land or a lease or a licence under the *Land Act 1994*, a noting to this effect will be made on the relevant title.

A deposit fee is not applicable.

Notice of Intention to Exercise Power of Sale in relation to Disclaimed Property

Section 84A of the *Property Law Act 1974* provides for a mortgagee of disclaimed property (on or after 25 May 2020) to exercise their power of sale over the disclaimed property. The mortgagee must provide a notice in the approved form (*PLA Form 17* – Notice of Intention to Exercise Power of Sale in Relation to Disclaimed Property – *Property Law Act 1974*, Section 84A) to the Registrar and each person who has an interest in the property.

The notice must be provided to the Registrar by way of a Form 14 accompanied by a *PLA Form* 17.

A deposit fee is applicable.

¹Notice of Licence Agreement under the Transport Infrastructure Act 1994

Where a licence is granted or there is a variation of a licence under the provisions of s. 303AB(1) of the Transport Infrastructure Act, the chief executive administering that Act must give the Registrar a written notice of the licence for recording on the title to the relevant land (s. 303AB(3) of the Transport Infrastructure Act.

A deposit fee is not applicable.

¹Notice of Pre-Acquisition Declaration under Lands Acquisition Act 1989 (Cth)

A notification may be given to the Registrar to enter a noting that a pre-acquisition declaration has been made under the provisions of s. 38 of the Lands Acquisition Act (Cth). The request must be accompanied by a copy of the pre-acquisition declaration.

A deposit fee applies.

¹Notice of Dedication of Low Impact Future Act under Native Title Act 1993 (Cth)

A notification may be given to the Registrar to enter a noting that land or water is dedicated as a low impact further act under the provisions of s. 24LA of the Native Title Act.

A deposit fee is not applicable.

¹Notice of Recreation Area Agreement under the Recreation Areas Management Act 2006

Under the provisions of s. 10 of the Recreation Areas Management Act (the Act), the chief executive after entering into a recreation area agreement must notify the Registrar to enter a noting against the relevant titles.

A deposit fee is not applicable.

Removal

On notification by the chief executive officer that the recreation area agreement is amended or cancelled, the Registrar must remove the notice from the register (s. 13(2) of the Act).

A deposit fee is not applicable.

¹Notice of Transfer under the South East Queensland Water (Restructuring) Act 2007

Where the Registrar has received notification under s. 116A(8) of the South East Queensland Water (Restructuring) Act that s. 116A applies to the land, a noting to this effect will be recorded on the relevant title. A deposit fee is applicable.

Removal

Under s. 116(9) of the South East Queensland Water (Restructuring) Act, the Registrar must cancel the notice if asked to do so by the asset owner.

A deposit fee is applicable.

¹Notice of Native Title Determination under the *Native Title Act 1993* (Cth)

[52-0290]

Entered on title – NT DETERM.

Where a native title determination has been made under the Native Title Act a request by the department administering the *Native Title (Queensland) Act 1993* is made to the Registrar to enter a noting against relevant titles.

¹Notice of Land Management Plan under the Land Act 1994

[52-0295]

Entered on title - LAND NOTICE.

Where approval of a land management plan for trust land has been given by the Minister, a notification may be given to the Registrar to enter a noting against relevant titles (s. 48 of the Land Act).

A deposit fee is not applicable.

[52-0300] deleted

¹Notice of an Affected Area under the *Planning Act 2016*

[52-0305]

Entered on title – AFF AREA NOT.

Under section 269(2) of the Planning Act (the Act), the owner of registered premises with an affected area must give notice, within 20 business days after the premises are registered under the Act, to the Registrar to record a noting against relevant titles.

Under section 271(2) of the Act, an applicant for a relevant development application within an affected area must give notice, within 20 business days after making the application, to the Registrar to record a noting against relevant titles.

A deposit fee is applicable.

Removal

On notification by the registered owner, that registration of the premises has ended, or on notification by the applicant that the relevant development application has been refused, lapsed or withdrawn, the Registrar must remove the notice from the register (s. 269(7) or s. 271(3) of the Act).

The Registrar may, if requested, remove a notice if satisfied on reasonable grounds that the registration of the premises has expired or been cancelled or that the relevant development application has been refused, lapsed or withdrawn.

A deposit fee is applicable.

¹Notice of an Environmental Offset Protection Area under the *Environmental Offsets Act* 2014 [52-0310]

Entered on title – OFFSET AREA.

Under s. 30 or 33 of the Environmental Offsets Act (the Act), the chief executive of the department administering the Act may declare that land is an environmental offset protection area.

Notice must be given to the Registrar that the declaration has been made and this information is recorded in the register (s. 31 or s. 34 of the Act).

A deposit fee is not applicable.

Removal

Under s. 34 of the Act, the Registrar must remove the notice if asked to do so by the chief executive.

¹Notice of a Conduct and Compensation Agreement under the *Mineral and Energy Resources (Common Provisions) Act 2014*

[52-0315]

Entered on title - CON COM AGMT

Where a conduct and compensation agreement (CCA) is entered into under section 83 of the Mineral and Energy Resources (Common Provisions) Act (the MERCP Act), the resource authority holder must give the Registrar a notice to record an administrative advice within 28 days of entering into the CCA (section 92(1) of the MERCP Act).

There is no requirement for a copy of the agreement to be deposited. If the applicant is acting as an agent for the resource authority holder or the current resource authority holder differs from that named in the original agreement, reference to this must be stated on the Form 14 - General Request.

Where a solicitor signs the Form 14 on behalf of the applicant, they must print their name in full adjacent to their signature. Where the applicant signs the Form 14 the details of the signatory's authority to sign on behalf of the applicant must be provided (i.e. their name, position or designation and the name of the company). If an agent is acting on behalf of the applicant they must also include reference to their authority to sign on behalf of the applicant.

Deposit fees apply and are the responsibility of the resource authority holder as the applicant.

Removal

The administrative advice must be removed in the following circumstances.

Under section 92(4), (5) and (6) of the Mineral and Energy Resources (Common Provisions) Act, the resource authority holder must give a notice to the Registrar to remove the administrative advice from the title where:

- the agreement ends, or
- the land that is the subject of the CCA is subdivided, and the CCA no longer applies to a new lot or lots created as a result of the subdivision.

Alternatively, any party to a CCA may give a notice to the Registrar to remove the administrative advice from the title (see section 92(7) of the MERCP Act). If requested to do so by a party to the agreement, and the Registrar is satisfied that the agreement has ended or is no longer relevant the Registrar must remove the administrative advice. The MERCP Act defines a party to a CCA to include the personal representatives, successors and assigns of the parties that are bound by the agreement.

A statement setting out the circumstances of the removal must be included at Item 6 of the Form 14 – General Request. The dealing number that was allocated to the administrative advice must be stated in the request.

Deposit fees are applicable.

Notice of an Opt-Out Agreement under the *Mineral and Energy Resources (Common Provisions) Act 2014* [52-0320]

Entered on title - OPT OUT AGMT

Where an opt-out agreement is entered into under section 45 of the Mineral and Energy Resources (Common Provisions) Act (MERCP Act), the resource authority holder must give the Registrar a notice to record an administrative advice within 28 days of entering into the agreement (section 92(1) of the MERCP Act).

There is no requirement for a copy of the agreement to be deposited. If the applicant is acting as an agent for the resource authority holder or the current resource authority holder differs from that named in the original agreement, reference to this must be stated on the Form 14 - General Request.

Where a solicitor signs the Form 14 on behalf of the applicant, they must print their name in full adjacent to their signature. Where the applicant signs the Form 14 the details of the signatory's authority to sign on behalf of the applicant must be provided (i.e. their name, position or designation and the name of the company). If an agent is acting on behalf of the applicant they must also include reference to their authority to sign on behalf of the applicant.

Deposit fees apply and are the responsibility of the resource authority holder as the applicant.

Removal

The administrative advice must be removed in the following circumstances.

Under sections 92(4), (5) and (6) of the Act the resource authority holder must give a notice to the Registrar to remove the administrative advice from the title where:

- the agreement ends, or
- the land that is the subject of the opt-out agreement is subdivided, and the agreement no longer applies to a new lot or lots created as a result of the subdivision.

Alternatively, any party to a CCA may give a notice to the Registrar to remove the administrative advice from the title (see section 92(7) of the MERCP Act). If requested to do so by a party to the agreement, and the Registrar is satisfied that the agreement has ended or is no longer relevant the Registrar must remove the administrative advice. The MERCP Act defines a party to a CCA to include the personal representatives, successors and assigns of the parties that are bound by the agreement.

A statement setting out the circumstances of the removal must be included at Item 6 of the Form 14 – General Request. The dealing number that was allocated to the administrative advice must be stated in the request.

Deposit fees are applicable.

^{1, 2}Notice of an Enforcement Order or Interim Enforcement Order under the *Planning Act* 2016 [52-0325]

Entered on title - PLAN ENF ORD

Chapter 5 of the the *Planning Act 2016* (the Act) provides for the making of enforcement orders including:

• in the Magistrates Court – an enforcement order (see Part 4 and s. 176 of the Act); and

- in the Planning and Environment Court
 - an enforcement order (see Part 5 and s. 180(2) of the Act); or
 - an interim enforcement order pending a decision in proceedings for an enforcement order (see Part 5 and s. 180(4) of the Act).

These orders attach to the relevant premises and bind the registered owner, successors in title and occupiers of the premises unless the relevant Court orders otherwise: (ss. 176(6) and 180(9) of the Act).

When the orders attach to premises the defendant/respondent must ask the Registrar to record the making of the order on the titles for the premises using a Form 14 – General Request (ss. 176(7), 176(11), 180(10) and 180(14) of the Act). A copy of the sealed enforcement order or interim enforcement order must be deposited with the request.

Deposit fees are applicable (ss. 176(11) and 180(14) of the Act).

See **Example 1** and the guide to completion at [52-4200].

Removal

Any person may apply to the relevant Court for a compliance order which states that an enforcement order or interim enforcement order has been complied with (ss. 176(8) and 180(11) of the Act).

If a person gives notice to the Registrar that a compliance order has been made using a Form 14 – General Request together with a copy of the sealed compliance order, the Registrar must remove the record of the enforcement order or interim enforcement order from the titles for the relevant premises (ss. 176(9), 176(11), 180(10) and 180(12) of the Act). See **Example 2** and the guide to completion at [52-4300].

Any person may also apply to the Planning and Environment Court to cancel an enforcement order or interim enforcement order (s. 181(4) of the Act). If a person gives notice to the Registrar that an order cancelling the enforcement order or interim enforcement order has been made using a Form 14 – General Request together with a copy of the sealed order, the Registrar will remove the record of the enforcement order or interim enforcement order from the titles for the relevant premises.

Deposit fees are applicable (ss. 176(11) and 180(14) of the Act).

^{1, 3}Notice of an exemption from seeking written approval to transfer under the *Land Act 1994*[52-0330]

Entered on title – EXEMPT CONS

The transfer process for state leases in the *Land Act 1994* (s. 322AA) has been amended to introduce an exemption for certain leaseholders.

When transferring a state lease, eligible leaseholders will be exempt from seeking approval from the Department of Natural Resources, Mines and Energy prior to lodging their transfer with the Titles Registry.

The exemption also applies to transfers of subleases and transfers of sub subleases of exempt leases. The exemption does not apply to parties who are a mortgagee in possession, a mortgagee exercising power of sale or an appointed receiver/manager.

Legislation [52-1000]

^{2,3}Application of the Land Title Act 1994 to the Water Act 2000

<u>Under the provisions of the Water Act, an interest or dealing may be registered in a way mentioned in the Land Title Act, subject to some exceptions.</u>

A relevant interest or dealing may be registered in a way mentioned in the Land Title Act:

- (a) as if a reference to the freehold land register is a reference to the water allocations register; and
- (b) as if a reference to freehold land or land is a reference to a water allocation; and
- (c) as if a reference to a lot is a reference to a water allocation; and
- (d) with any other necessary changes.

^{2,3}Application of the Land Title Act 1994 to the Water Act 2000

Under the provisions of the Water Act, the Land Title Act applies to the registration of an interest or dealing for a water allocation on the water allocations register subject to some exceptions.

A relevant interest or dealing may be registered in a way mentioned in the Land Title Act and the Registrar of Water Allocations may exercise a power or perform an obligation of the Registrar of Titles under the Land Title Act:

- (a) as if a reference to the Registrar of Titles were a reference to the Registrar of Water Allocations: and
- (b) as if a reference to the freehold land register were a reference to the water allocations register; and
- (c) as if a reference to freehold land or land were a reference to a water allocation; and
- (d) as if a reference to a lot were a reference to a water allocation; and
- (e) with any other necessary changes.

Reference to the registrar of titles in the Land Title Act 1994 and Land Act 1994 and reference to the registrar of water allocations in the Water Act 2000

Refer to [0-8100] and [0-8200] and [0-8300].

Practice

Administrative Advice Types

[52-2000]

A list of the administrative advices which at present are recorded in the Automated Titles System is set out below. The list is referenced under the entry which appears on a printed title search:

- 2, 373B NOTICE (Water Allocation Notice under the *Water Act 2000*), see [52-0060] WAN
- ¹ACCESS RIGHT (Access Right under the Sugar Industry Acts), see [52-0160] SAR
- **ADMIN NOTING** (Notice under miscellaneous legislation), see [52-0005] and [52-0280] **ANM**
- **AFF AREA NOT** (Notice of an affected area under the *Planning Act 2016*), see [52-0305] **AAN**
- **APPT ADMIN** (Appointment of Administrator Notification under the *Guardianship* and Administration Act 2000), see [52-0070] **APA**
- 1, 3CAPB NOTICE (Change of Capabilities Notice under the *Land Act 1994*), see [52-0260] CCN
- CFI NOTING (Notice of Carbon Farming Initiative project under the *Carbon Credits* (*Carbon Farming Initiative*) Act 2011 (Cth)), see [52-0125] CFI
- COAST PROT (Notice under the *Coastal Protection and Management Act 1995*), see [52-0180 to 52-0200] CPN
- CON COM AGMT (Conduct and Compensation Agreement under the *Mineral and Energy Resources (Common Provisions) Act 2014*), see [52-0315] CDC
- CONF PROFITS (Order under the *Criminal Proceeds Confiscation Act* 2002/Pecuniary Penalty Order), see [52-0030] CPR
- CONTAM LAND (Notice of contaminated land under the *Environmental Protection Act 1994*), see [52-0130] CLN
- 2,3**DIST OPS LIC** (Notice of a Distribution Operations Licence under the *Water Act* 2000), see [52-0065] **DOL**
- DSI/ OFFSET (Notice under the Land Valuation Act 2010), see [52-0115] LVA
- **HERITAGE SITE** (Site registered under the *Queensland Heritage Act 1992*), see [52-0150] **HRS**
- 1,3**EXEMPT CONS** (Exemption from Consent under the *Land Act 1994*), see [52-0330] **EXC**
- 1, 3LAND NOTICE (Land Management Plan under the *Land Act 1994*), see [52-0295] LMP
- NATURE ENFORCEMENT ORDER (Enforcement order under the *Nature Conservation Act 1992*), see [52-0145] **NEO**
- NATURE REFUGE NOTING (Agreement under the *Nature Conservation Act 1992*), see [52-0140]
- NOTC INT RES (Notice of Intention to Resume under the *Acquisition of Land Act* 1967), see [52-0100] NIR
- 2NOTICE (Caveatee's Notice under the Land Title Act 1994), see [52-0020] NOT

- 2NTCE OF ACTN (Lodgement of Caveator's Notice of Action under *Land Title Act* 1994), see [52-0010] NOA
- NT DETERM (Notice of Native Title Determination under the *Native Title Act 1993* (Cth)), see [52-0290] NTD
- **OFFSET AREA** (Notice under the *Environmental Offsets Act 2014*), see [52-0310] **EOA**
- OPT OUT AGMT (Opt-Out Agreement under the *Mineral and Energy Resources* (*Common Provisions*) Act 2014), see [52-0320] OPA
- OWNER BUILDR (Owner Builder Permit under the *Queensland Building and Construction Commission Act 1991*), see [52-0120] OBN
- 1, 2**PLAN ENF ORD** (Enforcement Order or Interim Enforcement Order under the *Planning Act 2016*), see [52-0325] **PAE**
- 2PRIORITY NTC (Priority Notice under the *Land Title Act 1994*), see [52-0080] PNN
- 1, 3REM ACT NOT (Remedial Action Notice under the *Land Act 1994*), see [52-0250] RAN
- **RESTORATION** (Restoration Notice under the *Vegetation Management Act 1999*), see [52-0215] **COM**
- **RESTR ORDER** (Restraining Order under the *Drugs Misuse Act 1986*), see [52-0040] **RSO**
- RIV IMP NOT (Notice under the *River Improvement Trust Act 1940*), see [52-0110] RIT
- **ROAD LICENCE** (Notice of Road Licence under the *Land Act 1994*), see [52-0090] **RDL**
- **RT NOTING** (Registrar of Titles Noting under *the Land Title Act 1994*), see [52-0050] Registrar of Titles Noting under *the Land Title Act 1994* **RTN**
- TRAM EASE (Access Right under the Sugar Industry Acts), see [52-0160] STE
- IVEG NOTICE (Vegetation Management Notice or Notice of Declared Area and Management Plan under the Vegetation Management Act 1999), see [52-0210] and [52-0211] VMN
- **VOL ENV AGR** (Voluntary Environmental Agreement under the *State Development and Public Works Act 1971*), see [52-0270] **VEA**
- 2W/D PRTY NTC (Withdrawal of Priority Notice under the *Land Title Act 1994*), see [52-0080] PNW
- WATER ADVICE (Water Act Advice under the *Water Act 2000*), see [52-0230]; [52-0236] and [52-0240] WAA
- **WET TROPICS** (Notice under the *Wet Tropics World Heritage Protection and Management Act 1993*), see [52-0170] **WTN**

• 2XTD PRTY NTC (Extension of Priority Notice under the *Land Title Act 1994*), see [52-0080] – PNE

Note – Enquiries relating to an administrative advice should be directed to the relevant authority or department administering the legislation or issuing the notice.

The registry will not provide any further detail other than that disclosed on the notice.

Recording an Administrative Advice

[52-2010]

Where a notice is to be given to the Registrar under the provisions of an Act a *Form 14 – General Request* must be lodged, unless another form is appropriate, for example a *Priority Notice Form*. The form must identify all lots the subject of the notice and details of the legislative authority. Where required, the request must be accompanied by any relevant supporting documentation. On lodgement, the notice is allocated a dealing number and entered against the relevant title/s.

Administrative advices for notices of action, caveatee's notices, and notices of appointment of an administrator under the *Guardianship and Administration Act 2000* may be entered by or on behalf of the person taking the action.

<u>Certain administrative advices are entered by or on behalf of the person taking action. Examples of these include, but are not limited to:</u>

- notices to the Registrar by a Caveator pursuant to s. 126(4)(b) of the *Land Title Act*1994 (Caveator's Notice of Action)
- notices to the Registrar by a Caveatee pursuant to s. 126(2) of the Land Title Act 1994
 (Caveatee's Notice to Registrar)
- notices of appointment of an administrator under the Guardianship and Administration
 Act 2000
- notices of a Conduct and Compensation Agreement under the *Mineral and Energy**Resources (Common Provisions) Act 2014
- notices of an Opt-Out Agreement under the Mineral and Energy Resources (Common Provisions) Act 2014
- notices of an Enforcement Order or Interim Enforcement Order under the *Planning Act* 2016

All oOther administrative advices must be entered by or on behalf of the relevant government department, agency or statutory authority or another entity authorised under the relevant legislation.

A duty notation is not required but a deposit fee applies unless there is a statutory <u>or other</u> exemption.

Removal of an Administrative Advice

[52-2020]

An administrative advice may only be removed by the lodgement of a Form 14 – Request to remove administrative advice, unless otherwise provided for by legislation. An authorised delegate of the authority that lodged the original administrative advice notice must execute the Form 14. Where necessary, supporting evidence must also be deposited.

The dealing number that was allocated to the administrative advice must be stated in the request.

A duty notation is not required but a deposit fee applies unless there is a statutory exemption.

Forms

General Guide to Completion of Forms

[52-4000]

For general requirements for completion of forms see part 59.

Land Title Act 1994, Land Act 1994 and Water Act 2000

GENERAL REQUEST

Duty Imprint

FORM 14 Version 4 Page 1 of 1

Dealing Number



FFICE USE ONLY

Privacy Statement

Collection of information from this form is authorised by legislation and is used to maintain publicly searchable records. For more information see the Department's website.

1. Nature of request

Lodger (Name, address, E-mail & phone number) Lodger

Code

ADMINISTRATIVE ADVICE

Queensland Building and Construction Commission 22 Montague Road West End Qld 4101

mail@qbcc.com.au 1300 272 272

Lot on Plan Description

Title Reference

16072084

LOT 3 ON RP24687

3. Registered Proprietor/State Lessee

WAYNE ROBERT DERN LINDA ANN DERN

Interest

NOT APPLICABLE

5. Applicant

QUEENSLAND BUILDING AND CONSTRUCTION COMMISSION

6. Request

I hereby request that: a notation be made pursuant to ss. 46(1) and 46(2) of the Queensland Building and Construction Commission Act 1991, an Owner Builder Permit has been issued in relation to the land described above

File reference v 2.5/20478675.doc.

7. Execution by applicant

B Mayberry BRIAN WILLIAM MAYBERRY FOR GENERAL MANAGER

7/9/2007

Execution Date Applicant's or Solicitor's Signature

.....

Note: A Solicitor is required to print full name if signing on behalf of the Applicant

General Guide to Completion of Form 14 - Request to record an administrative advice

Item 1 [52-4010]

Insert nature of request, i.e. 'administrative advice'.

Item 2 [52-4020]

Each lot the subject of the notice must be fully identified with a lot on plan description and a title reference.

1, 2Freehold Description

The description of the relevant lot/s should always read 'Lot [no.] on [plan reference]'. Plan references must contain the appropriate prefix (e.g. 'SP' for a survey plan, 'RP' for a registered plan, 'BUP' for a building units plan, 'GTP' for a group titles plan or the relevant letters for Crown plans). The area of the lot/s is not shown.

e.g. Lot on Plan Description

Title reference

Lot 27 on RP 204939 11223078

^{2, 3}Water Allocation Description

A water allocation should be identified as 'Water Allocation', 'Allocation' or 'WA'. All plans referring to water allocations are administrative plans. Administrative plan is abbreviated to AP as the prefix of the plan identifier.

e.g. Lot on Plan Description

Title reference

WA 27 on AP 7900

46012345

1, 3State Tenure Description

The description of the relevant State tenure should always read 'Lot [no.] on [plan reference]'. Plan references must contain the appropriate prefix (e.g. 'CP' for a crown plan).

e.g. Lot on Plan Description

Title reference

Lot 27 on CP LIV1234

40567123

Item 3 [52-4030]

Insert full name of registered proprietor/holder. However, where the name is considered not relevant to the notice, 'Not Applicable' may be inserted provided approval has been given by the Registrar prior to lodgement or a written submission stating the reasons, is deposited with the form.

Item 4 [52-4040]

Insert interest – fee simple, water allocation or State leasehold. Not Applicable may also be inserted.

Item 5 [52-4050]

Insert full name of applicant.

Updated: 31 May21 June 2021

Item 6 [52-4060]

Insert full details of the request including reference to the provisions of relevant authorising legislation.

Item 7 [52-4070]

Complete and execute where indicated.

Updated: <u>31 May21 June</u> 2021 52–27

Land Title Act 1994, Land Act 1994 and Water Act 2000

Dealing Number



DFFICE USE ONLY

Collection of information from this form is authorised by legislation and is used to maintain publicly searchable records. For more information see the Department's website.

1. Nature of request

Lodger (Name, address, E-mail & phone number) Lodger

Code

REMOVAL OF ADMINISTRATIVE ADVICE

Queensland Building and Construction Commission 22 Montague Road West End Qld 4101 mail@qbcc.com.au

1300 272 272

2. Lot on Plan Description

Title Reference

LOT 3 ON RP24687

16072084

3. Registered Proprietor/State Lessee

WAYNE ROBERT DERN LINDA ANN DERN

4. Interest

NOT APPLICABLE

5. Applicant

QUEENSLAND BUILDING AND CONSTRUCTION COMMISSION

6. Request

I hereby request that: Pursuant to s. 46 of the Queensland Building and Construction Commission Act 1991 the administrative advice recorded on the above title under dealing number 960123456 be removed.

File reference v 2.5/20478675.doc.

7. Execution by applicant

B Mayberry BRIAN WILLIAM MAYBERRY FOR GENERAL MANAGER 7/9/2007

Execution Date

Applicant's or Solicitor's Signature

Note: A Solicitor is required to print full name if signing on behalf of the Applicant

General Guide to Completion of Form 14 - Request to remove an administrative advice

Item 1 [52-4100]

Insert nature of request, i.e. 'removal of an administrative advice'.

Item 2 [52-4110]

Each lot the subject of the notice must be fully identified with a lot on plan description and a title reference.

1, 2 Freehold Description

The description of the relevant lot/s should always read 'Lot [no.] on [plan reference]'. Plan references must contain the appropriate prefix (e.g. 'SP' for a survey plan, 'RP' for a registered plan, 'BUP' for a building units plan, 'GTP' for a group titles plan or the relevant letters for Crown plans). The area of the lot/s is not shown.

e.g. Lot on Plan Description Title reference Lot 27 on RP 204939 11223078

^{2, 3}Water Allocation Description

A water allocation should be identified as 'Water Allocation', 'Allocation' or 'WA'. All plans referring to water allocations are administrative plans. Administrative plan is abbreviated to AP as the prefix of the plan identifier.

e.g.	Lot on Plan Description	Title reference
	WA 27 on AP 7900	46012345

1, 3State Tenure Description

The description of the relevant State tenure should always read 'Lot [no.] on [plan reference]'. Plan references must contain the appropriate prefix (e.g. 'CP' for a crown plan).

e.g.	Lot on Plan Description	Title reference
	Lot 27 on CP LIV1234	40567123

Item 3 [52-4120]

Insert full name of registered proprietor/holder. However, where the name is considered not relevant to the notice, 'Not Applicable' may be inserted provided approval has been given by the Registrar prior to lodgement or a written submission stating the reasons, is deposited with the form.

Item 4 [52-4130]

Insert interest – fee simple, water allocation or State leasehold. Not Applicable may also be inserted.

Item 5 [52-4140]

Insert full name of applicant.

Item 6 [52-4150]

Insert full details of the request including reference to the provisions of relevant authorising legislation and the dealing number of the administrative advice to be removed.

Item 7 [52-4160]

Complete and execute where indicated.

Example 1 – Request to record an Enforcement Order or Interim Enforcement Order under the Planning Act 2016

QUEENSLAND TITLES REGISTRY

GENERAL REQUEST

Duty Imprint

FORM 14 Version 4 Page 1 of 1

Land Title Act 1994, Land Act 1994 and Water Act 2000

OFFICE USE ONLY

Privacy Statement

Collection of information from this form is authorised by legislation and is used to maintain publicly searchable records. For more information see the Department's website.

Dealing Number

1. Nature of request

Lodger (Name, address, E-mail & phone number) Lodger Code

Peter Mayberry
2 Fields Poad

2 Fields Road West End Qld 4101 pmayberry@fields.com.au 3012 5205

2. Lot on Plan Description

ADMINISTRATIVE ADVICE

LOT 1 ON RP24687

LOT 2 ON RP24687

LOT 3 ON RP24687

Title Reference

16072082

16072083

16072084

3. Registered Proprietor/State Lessee

NOT APPLICABLE

4. Interest

NOT APPLICABLE

5. Applicant

PETER MAYBERRY

6. Request

I hereby request that: pursuant to s. 176(7) or s. 180(10) of the Planning Act 2016 the Registrar record the making of the attached enforcement order/interim enforcement order against the land described in item 2.

7. Execution by applicant

21/01/2019

Execution Date

P Mayberry

Applicant's or Solicitor's Signature

Note: A Solicitor is required to print full name if signing on behalf of the Applicant

NOTE: Items to be deposited:

a copy of the sealed Enforcement Order or Interim Enforcement Order

^{1, 2}Guide to Completion of Form 14 for Example 1

[52-4200]

Item 1 [52-4210]

Insert nature of request, i.e. 'administrative advice'.

Item 2 [52-4220]

Insert the lot on plan description and title reference for the relevant premises to which the order has attached in accordance with the Enforcement Order or Interim Enforcement Order.

The description of the relevant lot/s should always read 'Lot [no.] on [plan reference]'. Plan references must contain the appropriate prefix (e.g. 'SP' for a survey plan, 'RP' for a registered plan, 'BUP' for a building units plan, 'GTP' for a group titles plan or the relevant letters for Crown plans). The area of the lot/s is not shown.

e.g. Lot on Plan Description

Title reference

Lot 27 on RP 204939 11223078

Item 3 [52-4230]

Insert 'Not Applicable' or 'N/A'.

Item 4 [52-4240]

Insert 'Not Applicable' or 'N/A'.

Item 5 [52-4250]

Insert the full name of the applicant (the defendant or respondent named in the enforcement order or interim enforcement order).

Item 6 [52-4260]

Insert:

"I hereby request that: pursuant to s. 176(7) or s. 180(10) of the Planning Act 2016 the Registrar record the making of the attached enforcement order/interim enforcement order against the land described in item 2."

Item 7 [52-4270]

Complete and execute where indicated.

Items to be deposited

[52-4280]

A copy of the sealed enforcement order or interim enforcement order must be deposited with the Form 14.

Example 2 – Request to remove a record of an Enforcement Order or Interim Enforcement Order under the *Planning Act 2016* on the basis of a compliance order

QUEENSLAND TITLES REGISTRY

GENERAL REQUEST

FORM 14 Version 4

Land Title Act 1994, Land Act 1994 and Water Act 2000

Duty Imprint

Page 1 of 1

Dealing Number



OFFICE USE ONLY

Privacy Statement

Collection of information from this form is authorised by legislation and is used to maintain publicly searchable records. For more information see the Department's website.

1. Nature of request

Lodger (Name, address, E-mail & phone number) Lodger

Code

REMOVAL OF ADMINISTRATIVE ADVICE

Peter Mayberry 2 Fields Road West End Qld 4101 pmayberry@fields.com.au 3012 5205

 Z. Lot on Plan Description
 Title Reference

 LOT 1 ON RP24687
 16072082

 LOT 2 ON RP24687
 16072083

 LOT 3 ON RP24687
 16072084

3. Registered Proprietor/State Lessee

NOT APPLICABLE

4. Interest

NOT APPLICABLE

5. Applicant

PETER MAYBERRY

6. Request

I hereby request that: pursuant to s. 176(9) or 180(12) of the Planning Act 2016 the Registrar receive notice of the making of the attached compliance order and remove the administrative advice recording the making of the enforcement order/interim enforcement order with the dealing number 712345678 from the land described in item 2.

7. Execution by applicant

21/01/2019

Execution Date

P Mayberry

Applicant's or Solicitor's Signature

Note: A Solicitor is required to print full name if signing on behalf of the Applicant

NOTE: Items to be deposited:

• a copy of the sealed Compliance Order.

^{1, 2}Guide to Completion of Form 14 for Example 2

[52-4300]

Item 1 [52-4310]

Insert nature of request, i.e. 'removal of an administrative advice'.

Item 2 [52-4320]

Insert the lot on plan description and title reference for the relevant premises for which the enforcement order or interim enforcement order has been complied with under the compliance order.

The description of the relevant lot/s should always read 'Lot [no.] on [plan reference]'. Plan references must contain the appropriate prefix (e.g. 'SP' for a survey plan, 'RP' for a registered plan, 'BUP' for a building units plan, 'GTP' for a group titles plan or the relevant letters for Crown plans). The area of the lot/s is not shown.

e.g. Lot on Plan Description

Title reference

Lot 27 on RP 204939 11223078

Item 3 [52-4330]

Insert 'Not Applicable' or 'N/A'.

Item 4 [52-4340]

Insert 'Not Applicable' or 'N/A'.

Item 5 [52-4350]

Insert the full name(s) of the applicant(s).

Item 6 [52-4360]

Insert:

"I hereby request that: pursuant to s. 176(9) or s. 180(12) of the *Planning Act 2016* the Registrar receive notice of the making of the attached compliance order and remove the administrative advice recording the making of the enforcement order/interim enforcement order with the dealing number [DEALING NUMBER] from the land described in item 2."

The dealing number of each administrative advice that records the relevant enforcement order or interim enforcement order must be included.

Item 7 [52-4370]

Complete and execute where indicated.

Items to be deposited

[52-4380]

A copy of the sealed compliance order must be deposited with the Form 14.

Case Law [52-7000]

Nil.

Fees [52-8000]

Fees payable to the Titles Registry are subject to an annual review. Refer to the Titles Fee Calculator available online or see the current: [60-8000].

- 1,2 Land Title Regulation;
- 1,3Land Regulation; and
- 2,3 Water Regulation.

Cross References and Further Reading

[52-9000]

Part 49 – Water Allocations

Notes in text [52-9050]

Note¹ – This numbered section, paragraph or statement does not apply to water allocations.

Note² – This numbered section, paragraph or statement does not apply to State land.

Note³ – This numbered section, paragraph or statement does not apply to freehold land.

Part 59 – Forms

Table of Contents

General Law	[60,000]
eConveyancing	
Legislation	. [59-1000]
^{2, 3} Application of the Land Title Act 1994 to the Water Act 2000	
Application of the Land Title Act 1994 to the Water Act 2000	
Reference to the Chief Executive in the Land Act 1994 Reference to the registrar of titles in the	
Land Title Act 1994 and Land Act 1994 and reference to the registrar of water allocations in the	
Water Act 2000	
Practice	
General Requirements for Titles Registry Forms	
Items/Panels	
Interests	. [59-2020]
Shares in an Interest	
Dealing with Different Interest Types Lodger	[50 2020]
Amending Lodger details	. [59-2050]
Alterations and Minor Corrections to Titles Registry Forms	[59-2040]
General	. [00 2040]
Alterations or Minor Corrections Made Before Lodgement	
Alterations Made Before Lodgement	
Minor Corrections Made Before Lodgement	
Alterations or Minor Corrections Made After Lodgement	
Alterations Made After Lodgement	
Minor Corrections Made After Lodgement	
Statement by Authorised Person	
Annexures	. [59-2050]
Binding	
Current Forms	. [59-4000]
Chronological List of Dates of Effect – Based on Date of Signing of the Particular Form/Version	
List of Forms	
Paper Forms	
Electronic Conveyancing (electronic) Forms	_
Cross References and Further Reading	
Notes in text	. [59-9050]

Part 59 - Forms

General Law [59-0000]

Section 194 of the *Land Title Act 1994* and s. 444 of the *Land Act 1994* provide that the Chief Executive of the Department administering the Act may approve Forms required to be lodged in the Titles Registry.

Section 7 of the Electronic Conveyancing National Law (Queensland) provides for forms to be lodged electronically under that Law, to be approved by the Registrar.

Section 10 of the Land Title Act and s. 286 of the Land Act provide that a lodged form must be in the appropriate form and comply with the directions of the Registrar about how the form is completed and how information is to be included in or given with the form.

eConveyancing

[59-0010]

eConveyancing or Electronic Conveyancing is the term used to refer to the electronic preparation, lodgement, processing and registration of instruments and other documents (Electronic Conveyancing Documents) for the purposes of the *Land Title Act 1994*, *Land Act 1994* and other titling legislation. It is an alternative to the traditional 'paper based' conveyancing system which involves the manual completion, execution and lodgement of paper forms either at a Titles Registry lodgement office, by post or through eLodgement.

An Electronic Conveyancing Document is a document under the Electronic Conveyancing National Law (Queensland) (the ECNL) that is lodged electronically through an Electronic Lodgment Network (see s. 14B of the *Land Title Act 1994* and s. 7 of the ECNL).

A document that is lodged as an Electronic Conveyancing Document will have a label that is burnt into the image (similar to an eLodged document) and can be identified on the image of the document by the Office code of the relevant Electronic Lodgment Network Operator (e.g. "PX" for PEXA or "SY" for Sympli).

For more information refer to Part 62 – eConveyancing.

Legislation

[59-1000]

Application of the Land Title Act 1994 to the Water Act 2000

Under the provisions of the Water Act, the Land Title Act applies to the registration of an interest or dealings for a water allocation on the water allocations register subject to some exceptions.

A relevant interest or dealing may be registered in a way mentioned in the Land Title Act and the Registrar of Water Allocations may exercise a power or perform an obligation of the Registrar of Titles under the Land Title Act:

- (a) as if a reference to the Registrar of Titles were a reference to the Registrar of Water Allocations; and
- (b) as if a reference to the freehold land register were a reference to the water allocations register; and

- (c) as if a reference to freehold land or land were a reference to a water allocation; and
- (d) as if a reference to a lot were a reference to a water allocation; and
- (e) with any other necessary changes.

^{2,3}Application of the Land Title Act 1994 to the Water Act 2000

<u>Under the provisions of the Water Act, an interest or dealing may be registered in a way</u> mentioned in the Land Title Act, subject to some exceptions.

A relevant interest or dealing may be registered in a way mentioned in the Land Title Act:

- (a) as if a reference to the freehold land register is a reference to the water allocations register; and
- (b) as if a reference to freehold land or land is a reference to a water allocation; and
- (c) as if a reference to a lot is a reference to a water allocation; and
- (d) with any other necessary changes.

^{1,3}Reference to the Chief Executive in the Land Act 1994

The functions of the Chief Executive under the Land Act relating to the keeping of Registers are carried out by the Registrar of Titles under delegation given under s. 393 of that Act.

Reference to the registrar of titles in the Land Title Act 1994 and Land

Act 1994 and reference to the registrar of water allocations in the Water

Act 2000

Refer to [0-8100] and [0-8200] and [0-8300].

Practice

General Requirements for Titles Registry Forms

[59-2000]

A form (other than a plan of survey) must meet <u>titles registry.the</u> requirements<u>. of the Land Title</u> Regulation 2015.

With the exception of the National Mortgage Form, Priority Notice, Withdrawal of Priority Notice and Extension of Priority Notice, there must be margins free from printing and writing of not less than 10mm on all sides of the form.

Leave a space of not less than 35mm from the top edge of the form to accommodate any duty notation and dealing label.

The form must be clearly printed (in dense blue or black ink) on one side of the sheet only and be produced in a way that is permanent and allows reproduction to the satisfaction of the Registrar in a print size no smaller than 1.8mm (10 point). An electronic form that is produced by a firm must retain the Arial font (or a similar font acceptable to the Registrar) and other formatting embedded within fields of the original file obtained from the department's web site.

The whole of the Form, whether printed or processed, must appear on one side of one sheet only. Panels may be contracted or expanded to assist with this requirement, but **no panel may be removed** (i.e., the item must be shown in full even if not used).

Forms must not be folded.

A Titles Registry Form that has obviously been transmitted electronically (e.g. by facsimile) and presented for lodgement may be accepted provided all the following criteria are met:

- all signatures are originally signed and dated on the form lodged; and
- the form is presented on plain white paper (ie, sensitised or coloured paper is not acceptable); and
- the completed form presented meets the quality standards of Titles Registry Forms.

An Australian company name must in all circumstances be followed by its Australian Company Number, whether acquiring or disposing of an interest.

An acronym must not be used if it is not in common use as it may be unclear to a person conducting a search of the public register. For example, ATF is not acceptable in place of "as trustee for" or "as trustee", however ACN may be used in place of Australian Company Number and JP may be used in place of Justice of the Peace.

Items/Panels [59-2010]

All panels or numbered Items are to be completed, or if not applicable, to be either ruled through diagonally or marked N/A. (No panel/item is to be removed.)

Only in circumstances where there is insufficient space to include the necessary information in any item in any form, a Form 20 – Enlarged Panel may be used. For further information see Part 20 – Schedule, Enlarged Panel, Additional Page, Declaration, or Standard Terms Document.

Optional Items marked * # to be deleted must be ruled through if they do not apply in a particular form. Initialling is not required for these deletions.

Fields within Items for parties acquiring interests should be used to record Given Name, Surname and Tenancy.

The full given name/s and surname/s of each individual must be shown.

Interests [59-2020]

Shares in an Interest

An interest that is less than the whole (i.e. share) must be shown as a fraction and not expressed as a proportion or percentage, e.g.:

1/2 is acceptable, but 1:2 or 50% is not.

In cases where more than one share is involved, fractions must have a common denominator, e.g.:

6/12, 2/12, 1/12, 3/12.

Dealing with Different Interest Types

The Registrar will allow one form to be used for multiple interest types provided:

- the parties in the transaction are the same for each interest; and
- the interests are either all of a primary nature or all of a secondary nature. For example a single transfer from A to B of a freehold lot and a State lease is acceptable as both interests are considered primary. However, a transfer from A to B of a freehold lot and transfer from A to B of a freehold lease (interest of a secondary nature) are not acceptable in a single form.

Where a single form is inadvertently prepared with primary and secondary interests, the form may be lodged only with prior approval of the Registrar.

Where a single form is used for multiple secondary interests separate lodgement fees will apply to each secondary interest as if each secondary interest was being dealt with in a separate form. Refer to the Titles Fee Calculator available online for more information.

Lodger [59-2030]

The lodger details must contain the minimum information necessary for positive identification and contact by mail, electronic mail and telephone. However, in extenuating circumstances the Registrar may approve this panel to remain uncompleted, if requested in writing prior to lodgement and there is a substantive reason.

The lodger code (if applicable) should always be shown.

Amending Lodger details

Only the lodger of the instrument or document can request a change to the lodger details. The request must be made before the dealing is registered. Lodger details can be changed by sending the request using our online enquiry form or by email or letter.

Alterations and Minor Corrections to Titles Registry Forms

[59-2040]

General

In this part the following applies:

Alteration means change to some detail which may alter the nature and effect of the instrument or document or is of a substantial nature—for example:

- adding or deleting a lot;
- adding or deleting a party;
- adding or deleting an interest;
- adding or deleting a middle name of a party;
- changing a title reference other than by one digit or a transposition of two digits;
- inserting or changing the tenancy or shares of parties.

Minor correction means a change to correct a minor error—for example, a correction of:

- a digit or a transposition of two digits in a title reference;
- a digit or a transposition of two digits in a plan number;
- the spelling of part of the name of an individual or corporation;
- a digit or a transposition of two digits in an Australian Company Number.

An *alteration* or a *minor correction* must be made in the following manner:

- a deletion must be ruled through and not erased or obliterated by painting over;
- any addition must be clearly printed in the correct item.

Titles registry forms do not include the following:

- Form 21 Survey Plan (Main Plan);
- Form 21A Survey Plan (Additional Sheet)
- Form 21B Survey Plan (Administration Sheet)
- Form 24 Property Information (Transfer);
- Form 24A Property Information (Transmission Application);
- Form 25 Foreign Ownership Information;
- Form CMS (Community Management Statement); or
- Power of Attorney instrument.

Section 5(4) of the Land Title Regulation 2015 requires eEach party and each witness to a Titles Registry form tomust initial any alteration. However, as the Registrar has discretion under s. 10 of the Land Title Act 1994 to waive a requirement relating to a form where it is considered reasonable to do so, the Registrar will not usually require a witness to initial a change to a form. The witness will be required to initial an alteration where it may impact on their responsibilities under s. 162 of the Land Title Act or s. 311 of the Land Act 1994. It is advisable to have the alteration initialled by the witness if there is doubt on whether or not the alteration impacts on the witness's responsibilities.

The Registrar may require further evidence to substantiate who has made an alteration or a minor correction to an instrument or document and the nature of their authority.

If there is doubt on whether a change is considered an alteration or a minor correction, it is advisable to have the changes made in accordance with the practice for an alteration.

Alterations or Minor Corrections Made Before Lodgement

The following applies whether the alteration or minor correction was made before or after execution.

Alterations Made Before Lodgement

An alteration made to a form before lodgement must be initialled by:

- each party to the form who executed the document—except where the change is of no consequence to a party, then that party's initial is not required, for example inserting or changing the tenancy of transferees would not require the transferor's initials.

 Note: A solicitor who signed on behalf of a party is not a party to the form; or
- a person authorised to alter the instrument or document—provided that a statement about the alteration is deposited with the instrument or document when lodged (see below).

Minor Corrections Made Before Lodgement

A minor correction made before lodgement must be initialled by at least:

- one of the parties to the form who executed the document; or
- a solicitor for one of the parties; or
- another person authorised to make a minor correction to the instrument or document in this case, a statement about the minor correction must be deposited with the instrument or document when lodged (see below).

Alterations or Minor Corrections Made After Lodgement

Alterations Made After Lodgement

The practice stated above for *alterations* made before lodgement, also applies to *alterations* made to an instrument or document after lodgement, that is, where a dealing is under requisition. However, additional requirements apply to:

- adding a party—the following are required:
 - The additional party must execute the instrument or document; and
 - the lodger must provide a letter requesting that the dealing be withdrawn and relodged under s. 159 of the *Land Title Act 1994* or s. 308 of the *Land Act 1994*.
- withdrawing a lot or an interest from the instrument or document before the dealing is registered—the lodger must also provide a letter requesting that the dealing be withdrawn only so far as relates to the lot/interest
- adding a lot or an interest to an instrument or document before the dealing is registered—the following are required:
 - the instrument or document must be re-executed by all parties—if the instrument or document is unable to be re-executed a written submission, supported by a statutory declaration stating the facts, must be deposited; and
 - any additional lodgement fee for extra lot/interest must be paid; and
 - the lodger must provide a letter requesting that the dealing be withdrawn and relodged under s. 159 of the Land Title Act or s. 308 of the Land Act.

Minor Corrections Made After Lodgement

The practice stated above for *minor corrections* made before lodgement, also applies to *minor corrections* made to an instrument or document after lodgement, that is, where a dealing is under requisition.

Statement by Authorised Person

A statement providing information about an *alteration* or a *minor correction* that is required to be deposited with an instrument or document may be made by:

- a solicitor for either party to the instrument or document; or
- at least one person who was authorised to make changes.

The statement must include:

- the title reference and the form number/name; and
- the name of the authorised person/s and the name of their firm, institution or settlement agency; and
- the details of the alteration and/or minor correction; and
- the name of the party represented where the statement is signed by a solicitor; and
- the signature of the person/s who made the statement.

A pro forma Form 20 – Schedule with relevant blank fields is shown below and is available on the department's web site.

Title reference:
Form being altered or corrected:
Name of authorised person or solicitor:
Name of authorised person's firm or employer (legal practice, commercial lender or settlement agency):
Item/s being altered or corrected:
Details of alteration or correction:
Party represented (where signed by solicitor):
Authorised person's or Solicitor's Signature

The statement may be on either letterhead or a Form 20 – Schedule, if the authorised person is a solicitor or an employee (whether authorised directly or by chain of authority) of a legal practice, a commercial lender or a settlement agency.

If the authorised person is not one of the above, the statement must be on a Form 20 – Schedule.

Annexures [59-2050]

An annexure (for example a declaration, an enlarged panel or a schedule) must be prepared on a Form 20 and form part of the completed Titles Registry form. Other documentation (for example an original will, certificate of death, Form 24 – Property Information (Transfer),

Form 25 – Foreign Ownership) accompanying the Titles Registry form are only deposited with the form.

For further information see part 20 – Schedule, Enlarged Panel, Additional Page, Declaration, or Standard Terms Document.

Binding [59-2060]

The form and its supporting documents may be bound with one staple at the top left corner. An original will must not be stapled or otherwise attached to another document including by a paper clip.

[59-2070] deleted

Current Forms

[59-4000]

Chronological List of Dates of Effect – Based on Date of Signing of the Particular Form/Version

1 September 1986	_	Real Property Act Panel Forms commenced
1 May 1992	_	Form 100s commenced
24 April 1994	_	Land Title Act forms commenced (Real Property Act repealed)
1 August 1994	_	Real Property Act forms no longer acceptable
24 October 1994	-	Land Title Act Version 2 forms commenced
1 December 1994	_	Forms executed in Version 1 not acceptable
6 February 1995	-	Form 23 Version 1 (Settlement Notice) commenced
30 October 1995	-	Form 24 Version 1, Form 23 Version 2 and Version 3 of Forms 1, 4, 5, 6, 7, 13 and 18 commenced
1 January 1996	-	Common Form 100, Version 1 of Form 23 and Version 2 of Forms 1, 4, 5, 6, 7, 13, 18 are no longer acceptable
12 July 1997	-	Version 4 of Form 13, Version 2 of Form 21and Version 1 of Forms 21A, 29 to 34 and CMS commenced
13 September 1997	-	Form 21 Version 1 no longer acceptable
1 December 1997	-	Form 13 Version 3 no longer acceptable
18 February 2000	-	Form 7 Version 4 commenced
1 July 2000	-	Form 7 Version 3 no longer acceptable
1 September 2002	-	Form 24 Version 2 commenced
1 September 2003	-	Version 2 of Forms 20, 25, 29 to 34 and CMS, Version 3 of Forms 2, 3, 5A, 8 to 12, 14 to 17, 19, 23 and 24, Version 4 of Forms 1, 4, 5, 6 and 18, Version 5 of Forms 7 and 13 commence
1 December 2003	-	Version 1 of Forms 20, 25, 29 to 34 and CMS, Version 2 of Forms 2, 3, 5A, 8 to 12, 14 to 17, 19, 23 and 24, Version 3 of Forms 1, 4, 5, 6 and 18, Version 4 of Forms 7 and 13 no longer acceptable
1 April 2006	-	Version 4 of Form 5A, Version 5 of Forms 5 and 6 commence
1 July 2007	-	Version 1 of Form 24A, Version 3 of Forms 25, 29 to 34 and CMS, Version 4 of Forms 2, 3, 8 to 12, 14 to 17, 19, 23 and 24, Version 5 of Forms 1, 4, 5A and 18, Version 6 of Forms 5 to 7 and 13 commence
1 October 2007	-	Versions of forms prior to those that commenced 1 July 2007 no longer acceptable
10 October 2011	-	Form 24 Version 5 and Form 24A Version 2 commenced
1 March 2012	_	Version 4 of Form 24 and Version 1 of Form 24A no longer acceptable
14 December 2012	-	Version 3 of Form 21 and Version 1 of Forms 36, 37, 38 and 38A commenced.
10 May 2013	_	Version 6 of Form 5A, Version 7 of Form 6 and Version 5 of Form 23 commenced.
31 May 2013	-	Version 1 of Forms 39 and 40 commenced.

27 September 2013	_	Version 1 of Forms 41 and 42 commenced
11 December 2013	_	Version 1 of Form 2 (Electronic) and Form 3 (Electronic) commenced.
21 March 2014	_	Version 4 of Form 25 commenced
1 July 2014	_	Version 6 of Form 24 commenced
25 May 2015	-	Version 1 of Form 11 (Electronic), Form 14 (Electronic) and Form 23 (Electronic) commenced
1 December 2015	-	Version 4 of Form 21, Version 1 of Form 21B, Version 2 of Form 38 and Version 1 of Form 38B commenced
1 December 2015	-	County and Parish fields removed from Forms 1,2,3,4,5,5A,6,7,8,9,10,11,12,13,14,15, 17,18,19,23,29,30,31,32,33,34,36,37,39,40,41,42 and Form CMS
21 March 2016	_	Version 7 of Form 24 and Version 3 of Form 24A commenced
29 May 2017	_	National Mortgage Form (NMF) commenced
30 June 2017	-	Form 38, Form 38A and Form 38B no longer used following the decommissioning of the eSurvey system
17 July 2017	-	Version 7 of Form 5A and Version 8 of Form 6 commenced
18 September 2017	-	Version 8 of Form 24 commenced
16 October 2017 (1 January 2018)	-	Version 1 of Priority Notice Form approved (accepted for deposit from 1 January 2018)
16 October 2017 (1 January 2018)	-	Version 1 of Extension of Priority Notice Form approved (accepted for deposit from 1 January 2018)
16 October 2017 (1 January 2018)	-	Version 1 of Withdrawal of Priority Notice Form approved (accepted for deposit from 1 January 2018)
1 January 2018	-	Form 23 Version 1 (Settlement Notice) no longer accepted for deposit irrespective of when signed (replaced with Priority Notice mechanism)
		Version 1 of Priority Notice Form (electronic) accepted for deposit
		Version 1 of Extension of Priority Notice Form (electronic) accepted for deposit
		Version 1 of Withdrawal of Priority Notice Form (electronic) accepted for deposit
5 March 2018	-	Form 2 – Mortgage (version 4) forms executed by all parties after this date no longer accepted (forms executed by at least one party prior to this date still accepted)
24 April 2018	-	Version 1 of Form 5 Transmission Application by Personal Representative (electronic) approved
		Version 1 of Form 20 Trust Details Form (electronic) approved
27 April 2018	-	Version 7 of Form 5 and Version 8 of Form 5A commenced
30 September 2018	_	Version 6 of Form 5 and Version 7 of Form 5A no longer accepted
1 October 2019	-	Form 17, Form 19 and Form 22 no longer used following the discontinuance of Paper Certificates of Title
24 April 2020	-	Version 1 of Form 18A Registered Owners/Lessees Consent to Survey Plan and Version 1 of Form 18B Planning Body Approval of Survey Plan commenced
24 April 2020	-	Version 2 of Form 21B commenced
8 June 2020	-	Version 1 of Form 21Z (Plan Cover Sheet) commenced
1 July 2020	-	Version 7 of Form 13 and Version 5 of Form 25 commenced
30 November 2020	-	Version 4 of CMS commenced
		Version 1 of Form 18C Planning Body Community Management Statement Notation commenced
4.1		Version 2 of Form 21Z commenced.
1 January 2021	_	Version 6 of Form 13 executed by all parties after this date no longer accepted (forms executed by at least one party on or before this date still accepted)
		Version 4 of Form 25 signed after this date no longer accepted (forms signed on or before this date still accepted)
28 February 2021	-	Version 3 of CMS signed after this date no longer accepted (forms signed on or before this date still accepted)
		Version 1 of Form 21Z no longer accepted for deposit after this date.

List of Forms

Paper Forms

Form 1	Version 5	Transfer
Form 3	Version 4	Release of Mortgage
Form 4	Version 5	Request to Record Death
Form 5	Version 7	Transmission Application by Personal Representative (Grant in Queensland or Queensland recognised grant)
Form 5A	Version 8	Transmission Application by Personal Representative (No Grant in Queensland or no Queensland recognised grant)
Form 6	Version 8	Transmission Application for Registration as Devisee/Legatee
Form 7	Version 6	Lease/Sub-Lease
Form 8	Version 4	Surrender of Lease
Form 9	Version 4	Easement
Form 10	Version 4	Surrender of Easement
Form 11	Version 4	Caveat
Form 12	Version 4	Request to Register Writ/Warrant of Execution
Form 13	Version 7	Amendment
Form 14	Version 4	General Request
Form 15	Version 4	Request to Amalgamate
Form 16	Version 4	Request to Register Power of Attorney/Revocation of Power of Attorney
Form 18	Version 5	General Consent
Form 18A	Version 1	Registered Owners/Lessees Consent to Survey Plan
Form 18B	Version 1	Planning Body Approval of Survey Plan
Form 18C	Version 1	Planning Body Community Management Statement Notation
Form 20	Version 2	Schedule/Enlarged Panel/Additional Page/Declaration
Form 21	Version 4	Survey Plan (Main Plan)
Form 21A	Version 1	Survey Plan (Additional Sheet)
Form 21B	Version 2	Survey Plan (Administration Sheet)
Form 21Z	Version 2	Plan Cover Sheet
Form 24	Version 8	Property Information (Transfer)
Form 24A	Version 3	Property Information (Transmission Application)
Form 25	Version 5	Foreign Ownership Information
Form 29	Version 3	Profit a prendre
Form 30	Version 3	Mortgage Priority
Form 31	Version 3	Covenant
Form 32	Version 3	Building Management Statement
Form 33	Version 3	Release of Covenant/Profit a prendre
Form 34	Version 3	Extinguishment of Building Management Statement
Form 36	Version 1	Carbon Abatement Interest
Form 37	Version 1	Surrender of Carbon Abatement Interest
Form 39	Version 1	High-density Development Easement
Form 40	Version 1	Surrender of High-density Development Easement

Form 41	Version 1	Indigenous Cultural Interest
Form 42	Version 1	Surrender of Indigenous Cultural Interest
CMS	Version 4	Format for Community Management Statement
NMF	Version 1.5	National Mortgage Form
PNN	Version 1	Priority Notice Form
PNE	Version 1	Extension of Priority Notice Form
PNW	Version 1	Withdrawal of Priority Notice Form

Electronic Conveyancing (electronic) Forms

Form 1	Version 2	Transfer (electronic)
Form 3	Version 2	Release of Mortgage (electronic)
Form 5	Version 1	Transmission Application by Personal Representative (electronic)
Form 11	Version 2	Caveat (electronic)
Form 14	Version 1	General Request (electronic)
Form 20	Version 1	Trust Details Form (electronic)
Form 24	Version 3	Property Information (Transfer) (electronic)
Form 25	Version 2	Foreign Ownership Information (electronic)
NMF	Version 1.5	Mortgage Form (electronic)
PNN	Version 1	Priority Notice Form (electronic)
PNE	Version 1	Extension of Priority Notice Form (electronic)
PNW	Version 1	Withdrawal of Priority Notice Form (electronic)

Cross References and Further Reading

[59-9000]

Part 62 – eConveyancing.

Notes in text [59-9050]

Note¹ – This numbered section, paragraph or statement does not apply to water allocations.

Note² – This numbered section, paragraph or statement does not apply to State land.

Note³ – This numbered section, paragraph or statement does not apply to freehold land.

Part 60 - Miscellaneous

Table of Contents

Application of the Land Title Act 1994 to the Water Act 2000	
Reference to the registrar of titles in the Land Title Act 1994 and Land Act 1994 and reference to	
the registrar of water allocations in the Water Act 2000	
1-3Reference to the Chief Executive in the Land Act 1994	
Requisitions	100 0000
General Law	[60-0000
Requisition pursuant to s. 156(1) of the <i>Land Title Act 1994</i> or s. 305(1) of the <i>Land Act 1994</i> Electronic conveyancing document	
Requisition pursuant to s. 156(7) of the <i>Land Title Act 1994</i> or s. 305(7) of the <i>Land Act 1994</i>	
Practice	[60-0030
Requisition of a caveat or writ or warrant of execution	
Fee for a Requisition	[60-0040
The Registrar's Powers of Correction	
General Law	100 0050
Error in Lodged Instrument or Document	-
Error in the Register	-
Practice	[60-0090
Standard Terms Document	100 000
General Law	-
Practice	[60-0097
Nithdrawing an Instrument or Document	
General Law	ICO 0400
Withdrawing Lodged Instrument or Document Prior to Registration	
Withdrawing or Cancelling Registered Standard Terms Document	[60-0110
Practice Withdrawing Lodged Instrument or Decument Prior to Registration	[60 0450
Withdrawing Lodged Instrument or Document Prior to Registration	[00-0150
maging Instruments or Documents Practice	[60 0460
The Registrar's Power of Inquiry	[00-0100
General Law	[60 0170
Declarations	[00-0170
Practice	160-0260
Compensation	[00 0200
1, 2General Law	[60-0720
Public Notice – Advertising	[00 0720
General Law	[60-0760
Practice	•
Statutory Exemption from Lodgement Fees	
Overpayment of Fees	-
Franslation of Instrument or Document in Foreign Language	-
Deposit of Supporting Documentation	
Options for Deposit	•
Options for a Lodger other than an eLodger	
Options for a Lodger that is an eLodger	
Certification by Qualified Witness	
Endorsement on a copy of single-page document is as follows:	
Endorsement on a copy of a multi-page document is as follows:	
Sensitive or Confidential Information in supporting documentation	
Dealing with or Disposing of an Interest Held by the State	[60-1040
^{1, 2} Disposing of freehold land	
^{1, 2} Dealing with freehold land	
1, 3Unallocated State land (USL)	
Fees	[60-8000



Part 60 - Miscellaneous

Legislation

^{2,3}Application of the Land Title Act 1994 to the Water Act 2000

Under the provisions of the Water Act, an interest or dealing may be registered in a way mentioned in the Land Title Act, subject to some exceptions.

A relevant interest or dealing may be registered in a way mentioned in the Land Title Act:

- (a) as if a reference to the freehold land register is a reference to the water allocations register; and
- (b) as if a reference to freehold land or land is a reference to a water allocation; and
- (c) as if a reference to a lot is a reference to a water allocation; and
- (d) with any other necessary changes.

Application of the Land Title Act 1994 to the Water Act 2000

Under the provisions of the Water Act, the Land Title Act applies to the registration of an interest or dealings for a water allocation on the water allocations register subject to some exceptions.

A relevant interest or dealing may be registered in a way mentioned in the Land Title Act and the Registrar of Water Allocations may exercise a power or perform an obligation of the Registrar of Titles under the Land Title Act:

- (a) as if a reference to the Registrar of Titles were a reference to the Registrar of Water Allocations; and
- (b) as if a reference to the freehold land register were a reference to the water allocations register; and
- (c) as if a reference to freehold land or land were a reference to a water allocation; and
- (d) as if a reference to a lot were a reference to a water allocation; and
- (e) with any other necessary changes.

1,3 Reference to the Chief Executive in the Land Act 1994

The functions of the Chief Executive under the Land Act relating to the keeping of registers are carried out by the Registrar of Titles under delegation given under s. 393 of that Act.

Reference to the registrar of titles in the Land Title Act 1994 and Land Act 1994 and reference to the registrar of water allocations in the Water Act 2000

Refer to [0-8100] and [0-8200] and [0-8300].

Requisitions

General Law [60-0000]

Requisition pursuant to s. 156(1) of the Land Title Act 1994 or s. 305(1) of the Land Act 1994

The Registrar may, by written notice (the 'requisition'), require a person who has lodged an instrument or other document (or another person who reasonably appears to the Registrar to be relevantly associated with the instrument or other document) to re-execute, complete or correct the instrument or document, or to provide specific information (s. 156(1) of the Land Title Act or s. 305(1) of the Land Act).

If the requisition is not complied with within the time specified in the requisition or as extended by the Registrar, the instrument or document may be rejected with a consequent loss of priority (ss. 157(1) and (2) of the Land Title Act or ss. 306(1) and (2) of the Land Act). It is at the Registrar's discretion whether the time to comply with the requisition will be extended (s. 156(4) of the Land Title Act or s. 305(4) of the Land Act).

A rejected instrument or document other than an electronic conveyancing document (see below) may be relodged after the requisition has been complied with (s. 157(6) of the Land Title Act or s. 306(6) of the Land Act).

Electronic conveyancing document

Refer to [62-4000].

Requisition pursuant to s. 156(7) of the Land Title Act 1994 or s. 305(7) of the Land Act 1994

The Registrar also has the power to give a written notice (also a 'requisition') to a person who has lodged an instrument or other document (or another person who reasonably appears to the Registrar to be relevantly associated with the instrument or other document) where the Registrar is satisfied that:

- the instrument or document is not capable of registration; and
- the reason the instrument or document is not capable of registration is not a matter for which a requisition may be given under s. 156(1) of the Land Title Act or s. 305(1) of the Land Act.

The requisition will state that the instrument or document is not capable of registration and why it is not capable of registration (s. 156(7) of the *Land Title Act 1994* or s. 305(7) of the *Land Act 1994*).

Practice [60-0030]

All documentation is returned to the lodger of the instrument or document that has been requisitioned. When the instrument or document is to be returned to the registry all the documentation originally lodged and any additional documentation requisitioned for must be deposited.

If an instrument or document that has been returned to the lodger is lost or misplaced, the lodger must seek the approval of the Registrar to use a copy that has been certified by the Registrar in place of the original. The request for approval must be made in writing and once approval is granted, the lodger can order and use a certified copy of the instrument or document from the Titles Registry in place of the original. The regulated prescribed fee for a certified copy is payable.

The details of a requisition will only be disclosed by the Registrar to a person to whom the requisition was issued.

Usually, the time to comply with the requisition in the first instance will be eight weeks, however, the requisition period for caveats and priority notices will usually be four weeks. All requests for extension must be in writing and contain substantive reasons including:

- the details of actions being undertaken to comply with the requisition; and
- the reasons inhibiting the lodger or other parties from complying with the requisition within the prescribed time.

Where an instrument or document is to be rejected all instruments or documents dependent on registration of the rejected instrument or document will also be rejected.

If an instrument or document is rejected, the fees that have already been paid for lodging the instrument or document are forfeited. The lodgement fee payable on relodgement of an instrument or a document is set out in s. 157A6 of the Land Title Regulation 2015 Land Title Act 1994, s. 87-306A of the Land Regulation 2020 Land Act 1994, or s. 130-1013CC of the Water Regulation 2016 Water Act 2000.

Requisition of a caveat or writ or warrant of execution

If a caveat or writ or warrant of execution is requisitioned pursuant to s. 156(1) of the *Land Title Act 1994* or s. 305(1) of the *Land Act 1994* and the requisition is not complied with by the end of the period stated in the requisition, a notice of intention to reject is generally given by the Registrar, allowing seven days for the lodger to respond to the rejection (see part 11 – Caveat, esp. [11-2100] and part 12 – Writ or Warrant of Execution, esp. [12-2110]).

Fee for a Requisition

[60-0040]

Every requisition that is issued attracts the prescribed fee unless there is a statutory exemption applicable to the lodger or the transaction. The legislative authority for the exemption may be required to be provided.

Fees payable to the Titles Registry are subject to an annual review. See the current:

- 1, 2 Land Title Regulation;
- 2,3 Water Regulation; or
- Land Regulation.

The Registrar's Powers of Correction

General Law

Error in Lodged Instrument or Document

[60-0050]

The Registrar may correct an obvious error in:

- a lodged plan of survey (s. 155(1) of the *Land Title Act 1994* or s. 304(1) of the *Land Act 1994*) by:
 - a) drawing a line through the error without making the original words illegible; and

- b) writing in the correct information; and
- c) dating and initialling the correction.

or

• a lodged instrument or document (s. 155(2) of the Land Title Act or s. 304(1) of the Land Act) by making the correction under the provisions of s. 155(2)(b) of the Land Title Act or s. 304(1)(b) of the Land Act. That is, the error is treated as if there was no error, an electronic notation is made in the register and the face of the instrument or document is left as it was lodged.

An obvious error may only be corrected if the Registrar is satisfied that the instrument or document is incorrect and the rights of a person will not be prejudiced (s. 155(3) of the Land Title Act or s. 304(2) of the Land Act). An instrument or document so corrected has effect as if the error had not been made (s. 155(4) of the Land Title Act or s. 304(3) of the Land Act).

Note: an error in an instrument will not be considered an obvious error if the face of the instrument or document may, in the future, lead to ambiguity, even though it may at the time of examination appear to be an obvious error within the meaning of the above provisions. For example, it would be unclear from the face of a registered mortgage which property the mortgage applies to where the mortgage shows an erroneous title reference (even if there is only one incorrect digit) and this was treated as an obvious error.

Error in the Register

The Registrar may correct an error in the register or an instrument or document forming part of the register if satisfied that the Register is incorrect and the rights of a holder of an interest recorded in the register would not be prejudiced (ss. 15(1), (2) and (5) of the *Land Title Act* 1994 or ss. 291(1) and (2) of the *Land Act* 1994).

²If the holder of an interest recorded in the register has acquired or dealt with the interest with actual or constructive knowledge that the register was incorrect, then the rights of that holder are not prejudiced (s. 15(8) of the Land Title Act).

^{2, 3}Section 151 of the *Water Act 2000* allows the Registrar to make any necessary corrections to the name of an existing water entitlement holder if it has been recorded incorrectly when a water allocation has been created.

The Registrar may correct an error in the Register, whether or not the correction will prejudice the rights of the holder of an interest recorded in the register, only if:

- the register to be corrected is the freehold land register or leasehold land register and the correction is to show, in relation to a lot, an easement the particulars of which have been omitted from or misdescribed in the register; or
- the Supreme Court has ordered the correction under s. 26 of the Land Title Act.

Upon making the correction, the Registrar must record the state of the Register before the correction and the time, date and circumstances of the correction (s. 15(6) of the Land Title Act or s. 291(3) of the Land Act). The Register so corrected has the same effect as if the error had not been made (s. 15(7) of the Land Title Act or s. 291(4) of the Land Act).

The Registrar only corrects errors that the Titles Registry has made. The Registrar does not use this section to correct errors that are the result of errors made in the preparation of registered instruments or documents, except pursuant to a court order.

[60-0060]

Practice [60-0090]

The examiner may register an instrument or document that contains an error, provided the error is obvious and there is no ambiguity. An internal dealing note is entered against the instrument or document to indicate the error did not impede registration of the instrument or document. If the intent is not clear, the lodger will be requisitioned to resolve the matter.

- ^{2,3}In the case of a water allocation where an administrative error has occurred that caused the name to be recorded incorrectly when a water allocation was created the Registrar will require information to show that the correction will not prejudice the rights of the holder of an interest in the water allocation. This information may be in the form of a consent from an interest holder, such as a mortgagee, and evidence that the Resource Operations Licence (ROL) holder has been consulted where the water allocation is managed under a ROL. The Registrar also requires a statutory declaration signed by the Director Water Allocations that includes:
- facts that caused the change to be requested;
- facts regarding consultation with registered interest holders, where appropriate; and
- facts regarding consultation with existing allocation holders, where appropriate.

If it is determined from evidence produced that an incorrect entry has been made in the register, the Registrar may prepare and lodge an internal dealing to effect a correction, provided the correction does not prejudice any party.

Standard Terms Document

General Law [60-0095]

Many instruments or documents require the inclusion of covenants, e.g. leases, mortgages, and easements etc. which are generally incorporated in the instrument or document by a Form 20 – Schedule.

If a class of instrument or document has a standard set of covenants, a standard terms document may be lodged and registered.

Any subsequent instruments or documents may then refer to the dealing number of the standard terms document in lieu of including covenants, however, a schedule may be included in the instrument or document to insert additional terms if required.

Practice [60-0097]

A standard terms document may be used to define the provisions that are treated as the terms that relate to an instrument or document.

A standard terms document must be lodged for registration with a Form 14 – General Request.

A standard terms document may be amended by lodging a further standard terms document, however, additional terms may be incorporated in an instrument or document by also including a schedule.

If there is a conflict between the provisions in the schedule to the instrument or document and the standard terms document, the instrument or document will prevail (s. 171(2) of the *Land Title Act 1994* and s. 320(2) of the *Land Act 1994*).

No lodgement fees or duty are payable.

For information on withdrawal or cancellation of a registered standard terms document, see [60-0110].

Withdrawing an Instrument or Document

General Law

Withdrawing Lodged Instrument or Document Prior to Registration

[60-0100]

The Registrar may withdraw an instrument or document or permit an instrument or document to be withdrawn if satisfied that:

- a) the instrument or document will not give effect to intention expressed in it or a related instrument or document because of the order in which the instrument or document has been lodged in relation to other instruments or documents; or
- b) the instrument or document should not have been lodged (s. 159(1) of the *Land Title Act 1994* or s. 308(1) of the *Land Act 1994*).

An instrument or document so withdrawn, unless it is of a type that should not have been lodged, remains in the registry (s. 159(2) of the Land Title Act or s. 308(2) of the Land Act). The Registrar may relodge an instrument or document that has been withdrawn by the Registrar and may, on the written application of the lodger, relodge an instrument or document that the Registrar has permitted to be withdrawn (ss. 159(3) and (4) of the Land Title Act or ss. 308(3) and (4) of the Land Act).

Except in the case of plans of subdivision, an instrument or document that is withdrawn from registration loses its priority and is taken to have been lodged on the date and at the time endorsed on it by the Registrar at the time of its relodgement (ss. 159(5) and (6) of the Land Title Act or s. 308(5) of the Land Act).

Withdrawing or Cancelling Registered Standard Terms Document

[60-0110]

On application of the lodger, the Registrar may withdraw a registered standard terms document as defined in s. 168 of the *Land Title Act 1994* (s. 172(1) of the Land Title Act) or s. 317 of the *Land Act 1994* (s. 321(1) of the Land Act).

After giving one month's notice in the Gazette, the Registrar may cancel a registered standard terms document lodged by the Registrar (s. 172(2) of the Land Title Act or s. 321(1) of the Land Act).

The Registrar must keep, and if asked produce for inspection, a copy of a standard terms document cancelled or withdrawn pursuant to s. 172 of the Land Title Act (s. 172(3) of the Land Title Act) or s. 321 of the Land Act (s. 321(3) of the Land Act). Withdrawal or cancellation of a standard terms document does not affect an instrument that is already registered or one that is executed within seven days after its withdrawal or cancellation (s. 172(4) of the Land Title Act or s. 321(4) of the Land Act).

Practice

Withdrawing Lodged Instrument or Document Prior to Registration

[60-0150]

A request under s. 159 of the *Land Title Act 1994* or s. 308 of the *Land Act 1994* by a lodger to withdraw an unregistered instrument or document is made in writing and not by another document.

-The lodgement fees paid on a lodged instrument or document that has not been registered and is withdrawn, are forfeited, other than any additional fee paid under Item 3 of Schedule 1Part 2 of the Land Title Regulation 2015 Queensland Future Fund (Titles Registry) Act 2021 for a transfer of fee simple. An administrative fee will be deducted from any fees refunded.

For the requirements for withdrawing an unregistered Caveat see part 11 – Caveat, esp. [11-2070] or for withdrawing an unregistered Warrant of Execution see part 12 – Request to Register Writ or Warrant of Execution, esp. [12-2100].

The requirements for removing a lot/interest from a lodged instrument or document are in [59-2040].

Imaging Instruments or Documents

Practice [60-0160]

An electronic image is held permanently of each instrument or document (and associated documentation) lodged in the registry since July 1998.

Section 166 of the *Land Title Act 1994* or s. 315 of the *Land Act 1994* authorises the Registrar to destroy an original instrument or document, in accordance with the State Archivist's standards. However, original wills are not destroyed.

Retrieval of registered instruments or documents not already imaged requires the original to be imaged. This is normally processed within three business days.

²The Registrar's Power of Inquiry

General Law [60-0170]

The Registrar has the power to hold an inquiry to decide whether the Register should be corrected, to consider whether a person has:

- (a) fraudulently or wrongfully obtained, kept or procured an instrument affecting land in the Register; or
- (b) procured a particular in the Register or an endorsement on an instrument affecting land (s. 19 of the *Land Title Act 1994*).

The Registrar also has power to hold an inquiry in circumstances prescribed by regulation under s. 19(e) of the Land Title Act. No such circumstances, nor procedural rules for such inquiries as contemplated by s. 21(2) of the Land Title Act, have been prescribed.

When conducting such inquiries, the Registrar:

- must observe natural justice;
- must act as quickly and with as little formality and technicality as is consistent with a fair and proper consideration of the issues;
- is not bound by the rules of evidence;

may inform himself/herself in any way he/she considers appropriate;

• may decide the procedures to be followed at the inquiry;

- may act in the absence of a person who has been given reasonable notice;
- may receive evidence on oath or affirmation or by statutory declaration;
- may adjourn the inquiry;
- may disregard a defect, error or insufficiency in a document;
- may permit or refuse to permit a person to be represented at the inquiry; and
- may administer an oath or affirmation to a person appearing as a witness before the inquiry (ss. 20, 21 and 22 of the Land Title Act).

A person may be required, by written notice given by the Registrar, to attend an inquiry as a witness to give evidence or to produce specific documents or things (ss. 23(1) and (2) of the Land Title Act). Witnesses required to appear before an inquiry are entitled to witness fees (s. 23(3) of the Land Title Act).

Witnesses may commit an offence by:

- not attending without reasonable excuse;
- not continuing to attend without reasonable excuse;
- failing to take an oath or make an affirmation as required by the Registrar;
- failing, without reasonable excuse, to answer a question asked by the Registrar; and
- failing, without reasonable excuse, to produce a document or thing (ss. 24(1) and (2) of the Land Title Act).

In any of the above circumstances, the Registrar may apply to the Supreme Court for an order to compel the person to comply with the notice or requirement and the Supreme Court may make any order to assist the Registrar as the Supreme Court considers appropriate (s. 25 of the Land Title Act). A person may fail to answer a question or produce a document or thing if doing so would tend to incriminate that person (s. 24(3) of the Land Title Act).

Declarations

Practice [60-0260]

When a statutory declaration is required with a form under the *Land Title Act 1994*, *Land Act 1994* or *Water Act 2000*, it may be made on a Form 20 – Declaration.

The Registrar will accept a statutory declaration taken by the following-

- (a) a person authorised by the *Oaths Act 1867* (Qld) to take a declaration, even if taken outside Queensland, provided the declaration is in the form provided for by that Act, for example:
 - a justice of the peace, a commissioner for declarations or a notary public under the law of the State, the Commonwealth or another State; or
 - a lawyer; or
 - a conveyancer, or

- another person authorised to administer an oath under the law of Queensland; or
- *another person authorised to administer an oath under the law of the Commonwealth or another State, for example:
 - an Australian Consular Officer or authorised employee under the *Australian Consular Officers' Notarial Powers and Evidence Act 1946* (Qld).
 - *To clarify, persons who are not authorised by law of the Commonwealth or another State to administer an oath (for example, take a sworn affidavit) must not take a statutory declaration on a form under the *Oaths Act 1867*.
- (b) a person authorised to take a declaration by an Act of another State, the Commonwealth or another country provided the declaration complies with the relevant law, for example:
 - one of the various classes of persons authorised under the *Oaths and Affirmations Act 2018* (Vic) and the declaration is taken on the relevant form under that legislation;
 - one of the various classes of persons authorised under the *Oaths, Affidavits and Statutory Declarations Act 2005* (WA) and the declaration is taken on the relevant form under that legislation;
 - one of the various classes of persons authorised under the *Statutory Declarations Act 1959* (Cth) and the declaration is taken on the relevant form under that legislation.
- (c) a notary public.
- (d) another person if the lodger substantiates the authority of the person to take declarations in another jurisdiction by providing a reference to the authorising legislation and the declaration is taken on the relevant form under that legislation.

The above also applies to the declarations contained in Forms 5A and 6 – Transmission Applications.

Where there is insufficient space on the declaration for all declarants to execute on the same page as the declaration, separate declarations must be completed and executed.

Where a declaration is made on the wrong form a statutory declaration in the proper form may be required. For example a Victorian police officer incorrectly takes a declaration on the form under the *Oaths Act 1867* (Qld) rather than the form under the *Evidence (Miscellaneous Provisions) Act 1958* (Vic).

It is not appropriate to amend a statutory declaration after execution by the declarant. If further matters are required to be declared, a supplementary statutory declaration should be made.

Where a statutory declaration is made by an attorney for a person who is a party to an instrument or a document, the declaration must be made by the attorney in their own right, under the attorney's own name and the statement of facts declared to must be based on the attorney's own knowledge and belief. The declaration must also state the attorney is an attorney for the party. The power of attorney must be registered before the instrument or document to which the declaration relates may be registered.

[60-0280] to [60-0350] deleted
Witnesses to Executions – General Law [60-0360] moved to [61-1000]

Witnesses to Executions – Practice [60-0390] moved to [61-2000] [60-0710] deleted

Compensation

^{1, 2}General Law [60-0720]

In certain circumstances a person is entitled to be indemnified by the State if that person is deprived of an interest in a lot or suffers loss. The circumstances are set out in ss. 188, 188A and 189A of the *Land Title Act 1994*.

Circumstances in which there is no entitlement to compensation are set out in ss. 188AA and 189 of the Land Title Act.

Pursuant to s. 190 of the Land Title Act, the State has a right of subrogation against any other person in relation to the deprivation or loss. However, if the State receives an amount greater than that paid to the claimant, the difference must be paid to the claimant less the State's costs.

Public Notice – Advertising

General Law [60-0760]

The Registrar, under s. 18 of the *Land Title Act 1994*, by written notice, may require an applicant to give public notice before doing any of the following things:

- ²register a transmission application
- 1, 2 register a person as an adverse possessor.

^{1,3}The Chief Executive, under s. 294(1) and (2) of the *Land Act 1994*, by written notice, may require an applicant to give public notice before registering a transmission application. The Chief Executive has delegated all responsibility relating to administration under Chapter 6 of the Land Act to the Registrar.

There is no stipulation in the above Acts as to the manner or vehicle for publication. If the Registrar determines that public notice is warranted, the content, time and place of advertisements will be specified in the notice given (s. 18(4) of the Land Title Act or s. 294(3) of the Land Act).

The applicant must satisfy the Registrar that the Registrar's requirements as to public notice have been met (s. 18(5) of the Land Title Act). A person claiming an interest in a lot may lodge a caveat pursuant to s. 122(1)(a) of the Land Title Act or s. 294(4) of the Land Act.

In addition to the Registrar requiring public notice to be given in the above circumstances, the court may order that a person advertise in a specified form, content or way where an application is made that a named person be registered as a proprietor of a lot (s. 114 of the Land Title Act).

Practice [60-0830]

Registry staff will prepare a written notice to the lodger requiring the applicant to give public notice usually within one calendar month of the date of the notice. The registry notice specifies what must be included in the public notice and how and when the public notice is to be published. All advertising is done by and at the expense of the applicant.

To satisfy the Registrar that the public notice has been given, the applicant must provide a tear sheet of the newspaper. A tear sheet must, as well as displaying the advertisement, show the name of the newspaper and the date of publication. No affidavit or statutory declaration confirming that the notice was advertised is required. Where the newspaper provides a tear sheet by e-mail to the lodger, that email may be attached to an email by the lodger and forwarded to the registry. The dealing number and the position of the notice on the tear sheet (e.g. column 2 notice 6) should be included in the e-mail.

[60-0840] to [60-0890] deleted

Statutory Exemption from Lodgement Fees

[60-0892]

An instrument or document may only be exempted from the payment of lodgement or deposit fees where the exemption is authorised by an Act or Regulation. It must be noted that just because a legislative provision for an exemption exists the exemption may not extend to all instruments or documents in a transaction.

For the purpose of this practice, lodgement fees include all fees payable when an instrument or document is lodged or deposited. Where an instrument or document is exempt from payment of a lodgement fee it is also exempt from payment of a requisition fee.

Due to the extent of legislation, an exemption will only be considered if reference to the authorising provision is provided:

- A by a letter; or
- B on the face of the submitted document where the form permits for example in item 6 of Form 14 General Request.

Some examples where a letter is required are:

- a plan of survey signed by the registered owner, subdividing a lot as part of a transaction to transfer to the State of Queensland, by agreement, part of a former lot, and not accompanied by a transfer to the State
- a document under the *Criminal Proceeds Confiscation Act 2002* to give effect to a Queensland or an interstate forfeiture or restraining order
- a transfer to an entity with the privileges and immunity of the State

Reference to instruments or documents lodged previously without payment of a fee is not a basis for considering an exemption.

The above requirement may be waived in cases where the Registrar is reasonably satisfied that a document is part of a common transaction and the face of the document provides information sufficient to readily identify that a legislative exemption exists.

Examples:

- a transfer pursuant to an order made under the provisions of the *Family Law Act 1975* (Cth) provided this is clearly stated in item 4.
- a transfer where the transferee is 'The State of Queensland'

However, to facilitate timely lodgement processing and registration of instruments or documents that may come within the above scope, a letter may still be provided.

Examples where there is an Exemption from Lodgement Fees

Example A

Under s. 6(7) (a) or (b) 167A of the Land Title Regulation 2015 Land Title Act 1994 or s. 316A-87(5)(a) or (b) of the Land Regulation 2020 Land Act 1994 a fee is not payable for the lodgement and registration of:

- an acquisition by the State of any interest in land; or
- the release or surrender by the State of an interest in land, other than a fee simple interest.

Under Schedule 1, Item 6 of the Land Title Regulation 2015 or Schedule 6, Item 17 of the Land Regulation 2020 of the *Queensland Future Fund (Titles Registry) Act 2021* a fee is not payable for:

the deposit or removal of an administrative advice by the State.

An acquisition by the State mentioned in s. 6(7167A) of the Land Title Regulation 2015 Land Title Act or s. 316A of the Land Act 87(5) of the Land Regulation 2020 includes:

- a resumption or an absolute surrender of land; and
- the taking by agreement or a resumption of an easement.

<u>Under s. 1013CD of the Water Act 2000</u> a fee is not payable for the lodgement and registration of:

- a transfer to the State of a water allocation; or
- the acquisition or lease of a water allocation by the State.

The above provisions extend to an entity that has the privileges and immunity of the State (for example, the Coordinator-General) and also includes instruments or documents that are considered an integral part of the transaction, for example:

- a notice of intention to resume or a plan of subdivision for an acquisition action; or
- a plan of survey for a lease of part of the land.

However, the above provisions do not provide an exemption from fees payable on a plan of survey or another instrument or document for any purpose lodged by the State where the State is already the registered proprietor.

Section 6(7)167A of the Land Title Regulation 2015Act and s. 87(5)316A of the Land Regulation 2020Act and s. 1013CD of the Water Act do not apply to similar instruments or documents involving a local government.

Example B

Under the provisions of s. 90(1) of the *Family Law Act 1975* (Cth) instruments or documents executed for the purpose of, or in accordance with an order made under Part VIII are not subject to any duty or charge under any law of a State or Territory. Similar provisions exist also in Part VIIIA and Part VIIIAB.

These provisions give complete exemption from all fees for any instrument or document to give effect to an order or a financial agreement made under the abovementioned parts of the *Family Law Act 1975* (Cth). For example, if the order or agreement also states 'the property is to be refinanced' the exemption would extend to a release of the existing mortgage and to a new mortgage.

Example C

Under the provisions of s. 154(a) of the *State Penalties Enforcement Act 1999* no fee is payable by the State Penalties Enforcement Registry for lodging any order or instrument or document under that Act or any instrument or document lodged to transfer property to the State under the Act.

Example D

The provisions of s. 114 of the Commonwealth Constitution prohibit a State, without the consent of the Parliament of the Commonwealth, from imposing any tax on property of any kind belonging to the Commonwealth.

The above provision exempts the Commonwealth from the payment of only the additional fee specified in <u>Schedule 1 Part 2 of the *Queensland Future Fund (Titles Registry) Act* <u>2021</u>Schedule 1 item 3 of the <u>Land Title Regulation 2015</u>. All other lodgement fees for a transfer or another instrument or document, and requisition fees, must be paid.</u>

Overpayment of Fees

[60-0895]

When a person lodges instruments or documents in the registry they are expected to pay the correct regulated prescribed fee at the time of lodgement. Where a previously prepared cheque is presented for an amount which is not the same as the assessed fee, the Registrar may refuse to accept the instrument/s or document/s for lodgement.

However, where due to extenuating circumstances, a lodger wishes to complete the lodgement by presenting a previously prepared cheque that exceeds the assessed fee and the Registrar agrees to accept the incorrect amount; an administrative charge will be deducted from the overpaid amount. The lodger must complete and sign a form acknowledging payment of the administrative charge. A refund of the remaining amount overpaid will only be given, if requested in writing by the lodger.

Where a paid fee is subsequently found to be in excess of the sum of the <u>regulated prescribed</u> fees (overcharge by the <u>departmenttitles registry</u>), the refund of the full amount in excess of the <u>regulated prescribed</u> fees will be made on request by the lodger.

Where an Electronic Lodger pays an amount for lodgement of a document that exceeds the <u>regulated prescribed</u> fees, a refund will only be given if requested in writing. An administrative fee may be deducted from the overpaid amount.

Execution of Instruments or Documents [60-0900] moved to [61-3000]

Execution by Public Trustee [60-0910] moved to [61-3100]

Execution by Local Government – General Law [60-0920] moved to [61-3210]

Execution by Local Government – Practice [60-0970] moved to [61-3220]

Execution by Local Government – Practice – Style of Local Government Name [60-0980] moved to [61-3230] [60-0990] deleted

Execution by Local Government – Practice – Local Government Reform [60-1000] moved to [61-3240]
[60-1010] deleted

Translation of Instrument or Document in Foreign Language [60-1020]

Translations of supporting documentation or parts of instruments or documents (including any details relating to witnessing) from another language to English will be considered on the merits of the competency of the person who made the translation.

Translations of supporting documentation must be of the complete document and not merely an extract of some relevant details.

Translators considered acceptable include, for example:

- a person who holds an accreditation or a qualification (for example by the National Accreditation Authority for Translators and Interpreters Ltd (NAATI)) to make translations; or
- a person of ethnic origin who was educated in their country of origin, migrated to Australia and continued to study in the English language may well be competent to translate from their native language to English.

The following is required to be provided with the original document and translation.

- A for an accredited/qualified translator:
 - a statement explaining or evidence of (stamp) their accreditation/qualification;
 and
 - a statement that clearly identifies the document being translated and that the entire document was translated. For example, 'I have translated the entire document appearing as attachment 'A' into the English language, which translation appears as attachment 'B'.
- B for a non-accredited or non-qualified person, a statutory declaration that includes statements about the following:
 - the basis of his/her competency; and
 - the circumstances under which his/her competency was acquired; and
 - the identity of the document being translated. For example, 'I have translated the entire document appearing as attachment 'A' into the English language, which translation appears as attachment 'B'.

For information about depositing supporting documentation see [60-1030].

Deposit of Supporting Documentation

[60-1030]

In many instances it is necessary for documentary evidence to be deposited to support an instrument or document. Each instrument or document submitted for lodgement must be complete regarding its supporting documentation. The following are some examples of evidence that may be required:

a death certificate issued by the Registry of Births, Deaths and Marriages with a Form 4
 Request to Record of Death or with a Form 5A or Form 6 – Transmission Application;

- (b) a birth certificate or marriage certificate issued by the Registry of Births, Deaths and Marriages with a Form 14 General Request to Change Name;
- a grant of representation issued by the Supreme Court of Queensland with a Form 5 or 6
 Transmission Application;
- (d) a search from the Australian Securities and Investments Commission;
- (e) a trust deed and other trust documentation with a Form 1 Transfer to Trustees;
- (f) a sealed order made by a court with a Form 1 Transfer or with a Form 14 General Request;
- (g) the court proceeding sealed by the court with a Form 14 General Request notifying the Registrar of a commencement of a court action (for example an Originating Application or Claim and Statement of Claim);
- (h) a writ of execution/enforcement warrant with a Form 12 Request to Register Writ/Warrant of Execution;
- (i) a contract of sale or an agreement with a Form 1 Transfer.

For information about the requirements for a certified copy of a power of attorney under s. 14 or s. 45 of the *Powers of Attorney Act 1998* for deposit with a Form 16 – Request to Register Power of Attorney see [16-0195].

Where a contract of sale or an agreement is required to be deposited only to support the calculation of the lodgement fee for a Form 1 – Transfer, a photocopy without certification will also be acceptable.

Where a will of a deceased is required (for example with a Form 5A or Form 6 – Transmission Application) the original will must be deposited. An original will is retained in the Titles Registry.

Options for Deposit

The options below are available to lodgers when depositing documentation, which is **not** an original will, a power of attorney, or a revocation of a power of attorney.

*Office copy means the actual certificate or document issued from the issuing agency and certified or otherwise authenticated by the agency where this is the agency's practice. Office copy includes an order or court proceeding of the Federal Circuit Court of Australia or Family Court of Australia which has been stamped or sealed electronically and downloaded from the Commonwealth Courts portal.

A good quality photocopy produced from the original, must meet the following criteria:

- it must be of sufficient quality to allow for subsequent reproduction or imaging;
- it must be on one side of A4 paper only; and
- it must not have black marks, including along the top, bottom or sides, as a result of photocopying or facsimile processes.

Options for a Lodger other than an eLodger

- 1. a good quality photocopy of the original office copy* (or other original documentation) submitted with the original documentation for comparison with the photocopy by a Titles Registry officer. The original documentation will be returned immediately to the lodger; or
- 2. a good quality photocopy of the original office copy* (or other original documentation) that has been properly certified as a true copy of the original; or
- 3. the appropriate item of a form may provide a reference to a prior lodged instrument/s or document/s (other than an instrument or document rejected under s. 157 of the *Land Title Act 1994* or s. 306 of the *Land Act 1994* or an instrument or document withdrawn before registration under s. 159(2) of the Land Title Act or s. 308(2) of the Land Act) with which the documentation was deposited (the reference may be provided in a supplementary letter instead of in the form); or
- 4. the original office copy* (or other original documentation) may be deposited. However, this option is not available for a document creating or amending a trust (e.g. deed of trust).

 Note: The original evidence deposited will not be returned.

The certification of a copy of an electronically stamped or sealed order or court proceeding should include words to the effect that:

- it is a true and correct copy of an electronic order or court proceeding made by the applicable court on the applicable date; and
- the electronic order or court proceeding was downloaded from the relevant portal.

Options for a Lodger that is an eLodger

An eLodger may deposit supporting documentation by:

- scanning one of the copies listed below; and
- entering an appropriate message (dealing note) against the relevant instrument or document, for example 'ORIGINAL TRUST DEED SIGHTED P/COPY DEPOSITED' or 'CERTIFIED COPY OF ORIGINAL TRUST DEED DEPOSITED'.
- 1. a good quality photocopy that an employee of the eLodging firm has compared with the original office copy* (or other original documentation); or
- 2. a good quality photocopy of an original office copy* (or other original documentation) where the photocopy is properly certified as a true copy of the original; or
- 3. the original office copy* (or other original documentation).

Alternatively the form may, in the appropriate item, provide a reference to a prior lodged instrument/s or document/s (other than an instrument or document rejected under s. 157 of the *Land Title Act 1994* or a an instrument or document withdrawn before registration under s. 159(2) of the Land Title Act) with which the documentation was deposited (the reference may be provided in a supplementary letter instead of in the form).

Certification by Qualified Witness

For a copy mentioned in item (2) above to be properly certified, a qualified witness mentioned in Schedule 1 of the *Land Title Act 1994* or s. 73 of the Land Regulation 2020, who is not a party to the lodged document, must sign a certification clause to the effect that the document is

an identical copy of the original, which has been sighted by them. The clause must contain information necessary to clearly identify the signatory; for example, a Justice of the Peace (Qualified) must legibly print their full name or registration number while a solicitor must legibly print their full name. The completed clause must be on the face of the copy and comply with regulatory requirements that provide for forms to be able to be reproduced by photocopy.

The following certifications are provided as a guide for documents other than a certified copy of a general power of attorney made under s. 14 of the *Powers of Attorney Act 1998* or a certified copy of an enduring power of attorney made under s. 45 of the Powers of Attorney Act (see [16-0195] for certifications of powers of attorney).

Endorsement on a copy of single-page document is as follows:

This is to certify that this is a true copy of the original, which I have sighted.

Date
Signed
Full name (or registration number, if applicable)
Title/Qualification

Endorsement on a copy of a multi-page document is as follows:

If the original document has more than one page the witness must either (a) certify each page or (b) sign or initial each page, number the page as 1 of 40, 2 of 40 and so on (if the pages are not already numbered) and make the following certification on the last page:

This is to certify that this [number of pages]-page document (each page of which I have numbered and signed) is a true copy of the original [number of pages]-page document that I have sighted.

Date Signed Full name (or registration number, if applicable) Title/Qualification

Sensitive or Confidential Information in supporting documentation

A party to an instrument or document or their solicitor may request that the Registrar suppress in the public register, certain sensitive or confidential information deposited to support an instrument or document. Only sensitive or confidential information not directly relevant to examination or other processing of the instrument or document may be approved for suppression.

The Registrar's discretion to suppress sensitive and confidential information is generally exercised to suppress personal information. Requests made to suppress information on grounds of commercial sensitivity will not generally be approved.

Some examples of the type of sensitive and confidential information which the Registrar may suppress are:

- a person's medical or health information;
- details of minor children contained in agreements or orders made under the *Family Law Act 1975* (Cth);
- a person's bank account details.

Some examples of information that will <u>not</u> be suppressed are:

- names of registered owners or holders of an interest and other information required for the register because of the operation of s. 28 and s. 35(1)(a) of the *Land Title Act 1994* or s. 278 and s. 284(1)(a) of the *Land Act 1994*;
- address of a person or party in an instrument under the Land Title Act or document under the Land Act as a requirement of the form or law e.g. an applicant in a Form 14 or request to record death or a caveator in a caveat;
- the amount paid or details of other consideration as required under s. 61(1)(c) of the Land Title Act;
- any part of a will or a grant of representation.

A request to suppress sensitive or confidential information must be made in writing to the Registrar <u>before</u> the instrument or document is lodged and must contain substantive reasons for the suppression.

If supporting documentation must be deposited to satisfy a requisition, a request to suppress sensitive and confidential information must be made in writing to the Registrar before the supporting documentation is deposited. In both cases, the requesting party must allow a reasonable timeframe before lodgement for the request to be considered and responded to. To clarify, a request will not be considered if it is made immediately before lodgement.

The following must be provided with the request:

- a copy of the completed instrument or document;
- a complete copy of the supporting documentation; and
- a copy of the supporting documentation that otherwise complies with requirements for deposit, with the relevant information removed.

The request must be addressed to the Registrar and together with supporting documents must:

- be sent by email to <u>Titlesinfo@titlesqld.com.audnrme.qld.gov.au</u>; or
- be sent by post to GPO Box 1401, Brisbane QLD 4001; or
- be deposited by hand on Level 11 at 53 Albert Street Brisbane QLD 4000. The request must be contained in a sealed envelope and clearly marked as a request to the Registrar and not for lodgement.

The information may be removed by either:

- removing pages; or
- overlaying text with white paper before photocopying; or
- obliteration by black marking pen, if the information is in only one or two lines.

Where approval is given, the letter or email of approval must be deposited with the instrument or document at time of lodgement. If approved while the instrument or document is under requisition, the letter or email of approval must be deposited with the instrument or document when returned from requisition.

All supporting documentation deposited with a lodged dealing, including the letter or email of approval, will be imaged and form part of the publicly searchable registers.

Dealing with or Disposing of an Interest Held by the State

^{1, 2}Disposing of freehold land

Where government controlled land or interest in land is being disposed of, the following will be acceptable:

- the form shows, in the relevant item, The State of Queensland in the same style name recorded on title; or
- the form shows, in the relevant item, 'The State of Queensland (represented by [current name of department] formerly [previous name of department])'. Because of a Machinery of Government change, a former department name shown on title is not current; or
- the form shows, in the relevant item, 'The State of Queensland (represented by [current name of department] and the title shows the style name as 'The State of Queensland' without the name of the representing department.

However, it is not acceptable where the title shows 'The State of Queensland (represented by [name of department])' and the form shows another style or departmental name but without the words 'formerly [previous name of department]'. This may indicate there has been a transfer of administrative responsibility without being recorded on title. The style name shown on title must first be changed by lodging and registering a Form 14 – General request to change the administrative details (department representing the State). (See [14-2420]).

1, 2 Dealing with freehold land

Where government controlled land or interest in land is being dealt with (e.g. plan of subdivision, lease or easement) and the interest is remaining in the control of the government, the style name of The State of Queensland shown on title must be the same as that shown in a lodged an instrument. In these instances, a Form 14 – General request to change the administrative details shown on title (department representing the State or Act) must be lodged prior to registration of the lodged instrument/s. (See [14-2420]).

1, 3Unallocated State land (USL)

Where USL is recorded in the style name of:

- 'The State of Queensland'; or
- 'The State of Queensland (represented by [name of department])';

the style name may be changed to:

- 'The State of Queensland (represented by [name of new or different department])'; or
- 'The State of Queensland (represented by [name of department] [name of Act])'

by lodging and registering a Form 14 – General request to change the administrative details shown on title. (See [14-2420]).

60–20

Verification of Identity Standard [60-2000] moved to [61-2700]

Fees [60-8000]

Section 12 of the *Queensland Future Fund (Titles Registry) Act 2021* authorises the Titles Registry to collect fees for titles registry functions performed under a titles registry Act.

<u>Fees payable to the Titles Registry are subject to an annual review. Refer to the Titles Fee Calculator available online.</u>

Cross References and Further Reading

[60-9000]

Part 62 – eConveyancing.

Notes in text [60-9050]

- Note ¹ This numbered section, paragraph or statement does not apply to water allocations.
- Note ² This numbered section, paragraph or statement does not apply to State land.
- Note ³ This numbered section, paragraph or statement does not apply to freehold land.